

rangement of an anti-friction roller frame, D, in combination with the foot piece, C, so as to reduce friction, and prevent the binding of the foot piece against the tower.

In the annexed figure, the crane is shown as standing upon a float, so that it may be conveniently moved from one locality to another, placed alongside of steamers, &c. The pyramidal tower frame or frame work, B, is used in place of the ordinary vertical post. The tower terminates in a spindle or point, E. The jib, A, with its several braces and parts, is supported vertically on the top of the tower by means of a cast-iron or other metal cap orsocket, G, which fits upon the spindle, E. The spindle, E, is made hollow, for the cranerope, G or chain to pass through it to the barrel. which, with its gearing for winding the rope, may be arranged within the tower or at one side, and may be operated by hand, horse. o steam power. The barrel and gearing are not represented, as they need not differ from those of other cranes. The traveler, C, is suspended from jib, A, by means of back-stays, A".

These braces are spread apart considerably at their bases, thus balancing the traveler, C, equally, obviating its tendency to trip out sidewise, giving it free suspension from the apex of the tower, exempting it from vertical or lateral binding, &c.

together, and capable of being strengthened in To prevent the bearings of the small fricevery part to almost any extent by mere ention rollers against which the traveler, C, largement of parts. Much care appears to presses, from being crushed, they are arranged

rings are backed by an iron band on the tower, pressure is received on the top of the tower, sign for one of these cranes, which is to be and all the lateral or horizontal stress against D, is such a manner that the faces of the roll- its side, while the structure of the crane is

ers will rest and travel on the back band. The such as to meet these strains most perfectly. rollers, so that their journals are wholly re- | iron foundries, forges, &c., by making the | December 25th, 1855. English tower from 20 to 30 feet high, and about 6 patents have also been secured. feet diameter at the base, of boiler-iron, from jib and its load; for this purpose a stationary | 1-4 to 3-8 in. thick, secured to masonry at the base, independent of the roof, or any other in a rack on the tower. Two men, only, are support; or a tower may be formed of 5-inch required to move the jib with its weight plank staved up and hooped; or with barrels, arranged so as to take up the shrinkage of timber.

> Similar sizes may also be used with great advantage on docks, for lifting cargoes of all kinds, machinery, &c.

The invention combines strength, safety, and have been exercised to use the strength of durability, with economy of use and construc- in our columns ; to these we will give attenon a circular frame, D, which is composed of timber to the best possible advantage in the tion. It is capable of employment on a large tion in our next number.

two open rings encircling the tower. The way of tension and compression. All vertical or small scale. Our engraving shows the decapable of lifting 150 tuns.

Mr. B. J. Burnett, of the Novelty Iron Works, New York City, is the inventor, and This plan for a crane may be adopted in will give any further information. Patented and

> Two locomotives have been built at Mason & Co's. Works, Taunton, Mass., for the railroad on the Isthmus of Suez, Egypt. They are stated to be built in the most superb manner; they weigh 25 tuns each, and have furnaces for burning coke.

### Electro Chemical Baths.

We have received several communications on this subject, in answer to Dr. Smith's commurication which appeared a few weeks ago

and the friction rollers are hung in the frame,

traveler, C, also presses against the face of the

lieved, and cannot be crushed. This arrange-


ment permits the easy swinging around of the

winch and gearing, G, is employed, working

This crane is simple in its construction, be-

ing a combination of a few member which act

around.



322

[Reported Officially for the Scientific American.] LIST OF PATENT CLAIMS Issued from the United States Patent, Office

FOR THE WEEK ENDING JUNE 11, 1856. HAND PEGGING-WM. W. Batchelder, of New York City: I claim the attachment of the knife to the plunger and the arrangement of the upper groove in regard to shutting off communication between the trough and the and thing on communication between the trough and the peg receiver, substantially as described. I also claim the combination of the vibrating foot piece with the lower end of the machine operated by means o the wedge, o, and spring, I, substantially as specified.

HYDRO-STEAM ERGINE-Wm. Baxter, of Newark, N. J. 1 claim the method substantially as described, of im-parting rotary motion to a wheel so for wheels by the pres-sure of steam or other equivalent expanded gas, acting alternately on the opposite one of two columns of water or other liquid connected together to cause the said water by such alternate action to pass through and impel the wheel or wheels, as set forth.

HARNESS TRACE COUPLINGS.—Chas. K. Bradford. of Lynn, Mass. : 1 claim the combination of the india rubber plug or spring friction bearer. B, with the tenon button and its locking case, the same being made to operate therewith substantially as specified. I also claim arranging in the locking case and trans-versely of its entering slot, the safety recesses, o, the same being for the purpose as specified.

ROTARY PUMPS—John Broughton, of Chicago, Ill.: I claim a rotary pump composed of a rotary eccentric pis-toa, working within an oscillating barrel with any ar-rangement of inlet and outlet passages, substantially as set forth.

CUTTING FLOUR MILL—Jonathan Burdge, of Cincin-nati, Ohio 1 do not claim adjustable knives for the pur-pole of grinding grain, nor furrows cut in the grinding suriaces of mills, nor do 1 claim, simply, the arrangement of opposite grinding surfaces, so that their teeth or cutters cannot be brought into contact, as such devices have been

of opposite grinding surfaces so that their teeth or cutters cannot be brought into contact, as such devices have been used before. I claim iorming the surface of the cutter head with cen-tral and peripheral ledges, d, and a plane or level de-pression, h, between them, equal in width to the cutters and in depth to the depth of cut required, for the purpose or easily setting the cutters all to an exact and unitorm hight, and of preventing the possibility of their being brought into contact with the counter plate above, and also for the purpose of preventing the escape of meal or par-ticles of grann at the periphery, substantially as described. I also claim the notches or nicks, pp, in the ledge, e, of the cutter head, and the notches, q, in the ledge or sur-face, i, of the counter plate, and gradually widen-ing or flaring outwards when the two sets are arranged in combination so as to cross each other, and thus mutually stare e which may have a tendency to adhere to the op-posite surfaces of the ledges, substantially as set forth. I also claim the peculiar construction and arrangement of the counter plate, substantially as set of the. The cutter exist with being and the same plane, and ep-phories of a conical concavity, m, in its under side, the lower edges of a did concal concavity, m, in the purpose with the surrounding surface, f, when combined with the surrounding surface, f, when combined with the surrounding surface, f, when combined with the voter of the conter per-surface in the near the propose specified.

specified REED BOARDS FOR MELODEONS-Jeremiah Carhart, of New York City I Claim, first, the means whereby the reciprocating motion with variable stroke is communica-ted to the frame, D, viz., the segment, R, which gears into the shaft, M, the pulleys, N N, on the shaft, M, and the shaft, M, on the pluleys, N N, on the shaft, M, and the shaft, M, usubtantially as described. Second, I claim the dogs, F F, constructed substantially as shown and for the purpose specified. Third, I claim giving the lateral feed motion to the frame, E, by means of the rack, 5, and pawl, 3, when said pawl is actuated by the bars, T U, and roller, 4, ar-ranged substantially as shown and described. HEAR BLOCKS OF SAW MILLS-JOHN M. Carlisle, of

Tanged substantially as snown and described. If EAD BLOOKS OF SAW MILLS—John M. Carlisle, of Williamston Springs, S. C. : I claim attaching or con-necting the cariage, C, to an end ess chain or belt by means of an arm. T, arranged as shown, so that it will ac-tuate at each end of the stroke of the cariage, a slide. I, having a pawl, J, attached, which, by means of suitable gearing, as shown, moves or sets the log to the saw, where-by the ited movement of the cariage, and also the set-ting movement of the log are rendered automatic or self-acting, as described.

WATER-PROOF PERCUSSION CAPS.—James Chatta way, of Hamden Co., Mass. I claim the application to percussion caps of a fusible alloy which will melt with-out exploding the powder, as described, using for that purpose the aforesaid metallic compound, or any other substantially the same, and which will produce the in-tended effect.

tended effect. STEAM PRESSURE GAUGES—S. W. Brown, of Lowell, Mass. I claim the combination of the rigid radial arms, P P, with the flexible and elastic disk or surface. It, for covering the joints of these radial arms steam tight when yielding or moving by the force of steam or water to cor-rec.ly indicate the pressure thereoi, the radial arms, P P, being fitted so as to operate so close to each other as to prevent the surface. R, from bagging, essentially in the manner and for the purpose set forth.

SHUTTER OPERATOR—Hiram Collins, of Salisbury, Mass., I claim opening and closing the blind or shutter, B, by means of the inclined or oblique rod, C, which passes through the stilles of the casing, and having its low-er or outer end bent and fitted within a socket, b, at-tached to the lower part of the shutter or blind, the rod and blind being secured at desired points by means of the pin, g, in the knob, D, substantially as shown and de-scribed.

scribed. Солтике Сьотн Wiтн Ранкт—Daniel Cushing, of Wheeling, Va. : I claim the arrangement of the several rollers and belts, as described, wherein I make use of the friction of the cloth on the roller. A, for the purpose of giving the necessary tension and movement of said cloth, when in combination with the meaner described, and in the delivery of the cloth when conted, substantially in the manner and for the purpose set forth. I also claim the arrangement of the hanging frame G, constructed substantially in the manner described, for the purpose of receiving the cloth for drying, thereby operation. Rugnume two Poweners Poweners

RUBBING AND POLISHING PAINTED CLOTH.—Daniel Cushing, of Wheeling, Va. i Claim the mechanism con-s ructed and operating substantially in the manner de-scriled, for the purpose of rubbing painted or enameled cloth.

CLEANING INDIA RUBBER—A. G. Day, of Seymour Conn. I claim the exhaustion of the noxious gases fron the crudeindia rubber, and its subsequent treatment fo the purpose of cleansing and purifying it, as set forth.

PockET-Book-J. C. Dickinson and Robt. Bate, of Hudson, Mich.: We claim the plate, B, with hooks, d, attached, the plate being secured at one side of the pock-et book, and used with or without the sliding plate, C, substantially as and for the purpose specified.

SEALING PRESERVE CANS-C. E. Russell, of St. Louis, Mo. : I claim the combination of the spring ring, E. and groove, G. or its equivalent, in the manner described and for the purposes specified.

No. Al

SV DE

SHEARS FOR SHEET METAL-H. C. Dole, of Adrian, Mich.: I claim the employment of pitman j k, levers and eccentric wheels, N H, constructed as described, for op-erating the blades, C D, in conn ction with the adjusta-ble gauge, Q, in the manner and for the purpose set forth

Die gauge, Q. in the manner and for the purpose set forth. DOUBLE ACTING STEAM PUMPS-R. B. Gorsuch, of New York City: I disclaim effecting a connection be-tween the water on both sides of the piston or plunger, or between either end of the pump, cylinder, and the forc-ing main above the force valves, except throngh said valves in the ordinary action of the machine, at any time or for any purposes whatever. Neither do I claim operating the steam valve in direct acting steam pumps by a secondary piston, as they have been used in various combinations for that purpose. But I claim the secondary piston, e, in combination with the pump cylinder, depending for its action upon the elastic balance chamber, S, and the reverse motion of the pump plunger combined or either separately for attaining the end in view substantially as described, and for the purpose set forth. THREE-WHELED CARRIAGES FOR CHILDREN-J.H.

THRES-WHEELED CARILAGES FOR CHILDREN-J. H. Gould, of New York City: I claim the curved arms, B B, resting upon the arms or bars, A A, forming a support for the body of the carriage, and terminating in sockets both in front and back, for the reception of the arms, C C, D, for the purpose of premitting the carriage to be both drawn and pushed from either the back or front posi-tion.

TOD. TODLFOR WATCHMAKERS-WIM. Hart, of Maysville, Wis. I claim having the jaw, C, attached to the upper part of the leg, A, of the calipers and the jaw, D, con-nected to the upper part of the leg, A', by links, d, the jaw, D, having a shank, b, attached to it, the shank pass-ing through a slot in the leg, A, and bearing against a pring, c, and the shank, b, having a road, f, attached to it, which rod passes through a hollow screw, e, which is attached to the jaw, C, the screw, e, having a nut, E, up-on it, substantially as shown and for the purpose specified.

THRASHING MACHINES-WM. Holmes, of Brooklyn, N. Y. i Claim the use of a series of cams, H, constructed and arranged as described, for the purpose of operating the beating levers, D, by revolving in the curves, I I, or their equivalent, and striking both arms of each of the levers, D, in rapid succession, giving to the downward motion of the longer arm or beater, a quick whipping stroke, the whole arranged and operating substantially as specified. stroke, the specified.;

GUTTA PERCHA—James Reynolds, of New York City. I claim the combination of the rotary forcing apparatus, consisting of a cam, E, for forcing out the sliding piston, D D, arranged entirely within the rotating head, C C, of the frame, c c, with a passage or passages within the ro-tating head which carries the said pistons providing for leakage, substantially as and for the purposes described.

FIRE ENGINES-David Russell, of Lockport, N.Y.: I FIRE ENGINES-David Russell, of Lockport, N. Y. : I disclaim the several elements composing my engine. se-parately considered. I claim the arrangement of the series of pumps with the circular train way, and the mechanical devices ac-tuating the pistons, substantially as and for the purposes set forth.

setiorin. SHIPS' SAFES-Wm. Mount Storm, of New York City. I claim, first, the combination of the receptacle or sheath, B, open at the bottom and at is top open to the upper deck, with the (independently water tight) double shelled buoy, C, having within it again the independently water-tight deposit chamber, for valuables, said chamber being accessible from the exterior by a water-tight door closing and clamping, for that purpose, on an elastic seating, &c., substantially as described. Second, I claim the buoy, the tube, flag, and float, Z Z', for the purpose explained.

for the purpose explained. STICKING PINS-J. B. Terry, of Hartford, Conn. : First, I claim the movable conductor or conductors with notches for the head to hold the pins and push them into the crimp portion of the paper. Second, I claim the movable notched cross bar to cor-respond with the notches in the conductors, and the mov-able plate or its equivalent, to hold the pins in their prop-er place, while the pins are thrust to their place by the conductor. Third, I claim the combination of the movable conduc-tor or conductors, the apparatus for changing the position of the points of the pins, and holding the same with the clamp or jaws which hold the paper while the pins are thrust through. B. B. Constructors, WE, B. Schemen of Clamplerd

R. R. CAR WHEELS-Wm, R. Thomson, of Cleveland, Ohio: I do not claim forming the hubs of car wheels in sections, and welding said sections together irrespective of the peculiar form of the sides of said sections or butts, as described.

as described. I claim havinr the butts made the entire length of the hub, and the sides of the butts inclined, curved, or made in zig-zag form, so that they form, when placed together, dovetail joints, for the purpose of preventing any lateral movement of the butts, and to insure the perfect welding of the same at all points of contact, whereby a solid and perfect hub is obtained.

REGISTERS AND VENTILATORS—E. A. Tuttle, of Wil-liamsburgh, N. Y., I claim the combination of the leaves or valves, B B, and the center piece, F F, connected to-gether in working order at ihe points, S S, substantially as described.

BOLF FOR SHUTTERS-Philip Warner, of Lancaster, Pa.: I do not claim a bolt as attached to a plate by clips with a flanged plate catch. But I claim two corresponding silver-plated metal flang-ed plates, in combination with a silver plated knob at-tached to an inside bolt, having on the reverse or inside of the plates, corresponding clips in which the bolt oper-ates, said bolt and clips to be flited to a mortise in a win-dow shutter, for the purpose of presenting a neat silver plate on each shutter to hidd the bolt, and completely protect if from the weather, substantially as described.

GOVERNOR FOR STEAM ENGINES—Marshal Wheeler. GoVERNOR FOR STEAM ENGINES—Marshal Wheeler. of Honesdale, Pa. 1 claim the pressure piston working in an offset chamber, placed between the throttle and the engine cylinder, and combined with the throttle valve, said pressure piston being made to act against a spring which simultaneously closes it, and the throttle valve, and which yields in proportion to the resistance upon the engine piston, and opens the throttle valve.

ponding degree, substantially as set forth. REAPING AND MOWING MACHINES-G. W. N. Yost, of Pittsburg, Pa. I do not claim giving an abrupt and inter-mittent reciprocating motion to the cutter bar of grain and grass harvesters. But I claim the described operating mechanism, or its equivalent, to produce an abrupt and intermittent recip-rocating motion, in combination with the inclined edged cutters, D, and the straight edged cutters, E, whereby I obtain the shear and chop blow, substantially as and for the purpose set forth.

ROTARY EXCAVATOR—Daniel Judd, of Hinsdale, N. Y.: I claim the cylindrical form of the excavator, so formed in combination with the wheels, windlass and frame, that the load bears on its center, and rotates when being raised, and also when being discharged, substantial-ly as described.

ly as described. ATTACHING HORSES TO VEHICLES—Geo. B. Kaign, of Lumberton, N. J.: I claim supporting and controlling the ends of vehicle shafts, A. A', by means of the loops or tugs, b', secured to the hames, B B, making the breeching consisting of the band, E, and the adjustable holders, e e or their equivalents, a permanent, and adjustable holders, e, o D. D', together at the back end of the said shafts, so as to bear against and move on the pulleys, a s, in ac-cordance with the forward motions of the horse, the whole being arranged and operating together substantially as described and set forth, and for the purpose of dispensing with the usual saddle, belly bands, crupper, breech sup-porting straps and whilffetree, and thus facilitating in con-necting and disconnecting horses from vehicles, as de-scribed.

SEEDING MACHINES-C. O. Luce, of Freeport, Ill., I do not claim, separately, the distributing wheels, I I, for they have been previously used. But I claim the distributing wheels, I I, in combination with the slides or valves, N N O O, arranged and opera-ting as shown for the purpose specified.

CORN SIMULTING Purpose spectruct. CORN SIMULTERS-DEnerger Morrison, of Franklin, N. H. : I claim the arrangement of the two toothed trunca-ted feed cones, R. R, for both revolving and feeding down the ears of corn in such manner that the toothed shelling wheel, Y, will remove all the corn from the cob during such revolving, essentially in the manner and for the pur-pose set forth.

CARRIAGES—R.W. Benedict, of BrFant, N. Y.: I claim the combination of the springs, E, with the springs, F, and concomitant parts, in such a manner that the tor-sional motion of the body shall affect the spring, F, as de-scribed.

CUTTING STRINGS—George Blanchard, of New York City: I claim the internal and slanting arrangement of one or more knives inside the cup, the knife or knives be-ing so arranged in the cup, that when the cup is put over the cork and turned, that the strings are immediately cut and the cork safely received in the top of the cup.

PLATFORM SUPPORTERS—C. E. Flagg, of Shelburne, Mass. : I claim the improved platform supporter or com-bination of the fastening bar, A, the slide bar, G, the bear-er, E, and the strut, F, as applied together, and to be used substantially in manner and for the purpose specified.

**POTATO** DIGGERS-A. L. Grinne & J. Z. Williams, of Willet, Wis. : We claim the two rakes, G G, attached to the frames, F F, the frames being hung on the shaft, B, which is connected to the frame, A, and the handle, H, of the frames passing through the side pieces of the frame, A, substantially as shown for the purpose specified.

SEED PLANTERS-P. B. Green, of Chicago, Ill., and E. A. Kennedy, of Newark, Ill.: We claim the seed slide, b, in combination with the foot, A, side springs, h, and catches, l, arranged and operating in the manner and for the purpose set forth.

SEED PLANTERS-George A. Meacham, of New York City: I claim, first, a machine for planting corn, con-structed so, as to be applied to and operated by the foot, substantially as set forth. Second, the employment of the self-adjusting step, G, applied in connection with the plunger and slide, E, seed tube or box, A B D, and flexible seed conductor, C, sub-stantially as and for the purpose set forth.

Sturfing Horse Collars - H. G. Robertson, of Greenville, Tenn.: I claim in combination with and specified relation to the movement of the reciprocating plunger or stuffing rod. C, the intermittently reciprocat-ing mechanical feed formed by the bearded rack or toothed slide, c, and retaining fingers, d, operating to-gether simultaneously in reverse directions within the hopper, essentially as and for the purposes set forth.

STRAW CUTTERS—Thomas Wiles, of Somerset, Ohio : I claim the feed and discharge bottom, B, in combination with the reciprocating knife projection, p, arranged and operating as and for the purpose specified.

BRESCH-LOADING FIRE-ARM-Henry Gross, of Tiffin, Ohio: I am aware that breech-loading fire-arms have been constructed in which the chamber is drawn back and elevated, and then thrown down and moved forward by means of the lever and cam attachment and other analogous devices. These constructions I expressly dis-claim, as where they are used the force of the explosion is either brought upon the pin on which the breech turns or is resisted by a surface on one side of the axis of the breech.

or is resisted by a surface on one side of the axis of the breech. I claim the breech piece, I, and eccentric lever, B, working together as described, in combination with the breech seat, F, to which the axis of the breech is normal at the time of discharge, whereby the pin around which the breech turns is relieved, and loosening from recoil prevented.

SABOT FOR ROTATING SHOT AND SHELL-Wm. W., Hubbell, of Philadelphia, Pa.: I claim the construction of wooden sabot, substantially as described, adapted to relieve the friction of, and easily rotate the smooth spherical shot or shell of the common diameter, conse-quent weight, form, and extent of windage and bearing of its weight on the bore out of its usual size of smooth bored cannon under the conditions, as described.

BEDSTEADS--WM. Huntress, of South Berwick, Me. : I do not claim the cords, slats, windlasses, or any of the parts, when used in the manner in which they have be-fore been used. But I claim the pins, P P, when placed in the under-side near each end of the slats and interlaced with the cords, as described.

ATTACHING PADS TO SADDLE TREES-James Ives, of Mount Carmel, Conn.: I do not claim a hinged self-ad-justing pad, as such a device was patented Feb. 5th, 1547, by Pope & Frasier. I claim the peculiar construction of hinge joint de-scribed and shown, for connecting the pad to the tree, substantially as set forth.

OPERATING HEAD BLOCKS OF SAW MILLS-Joseph Kurtzeman, of Lancaster, Ohio . I claim connecting the dogs, O C, to the shaft, H, by means of the racks, a, and gearing, E F G, in combination with a toothed wheel, o, having the hollow hub or geared rim, b, attached, the wheel being placed loosely on the shaft, L, which is pro-vided with the pawl, N, Substantially as described, for the purpose specified.

WHEELWRIGHT'S MACHINERV-A. S. Macomber, of Bennington, Vt. I claims the jaws, E, operated by the screws, H. worm wheels, F, and connecting rods, G, one pair of jaws being attached to an adjustable, bar B', the above parts being arranged as shown, for the 1 urpose specified.

DIE STOCK FOR CUTTING SCREWS-Patrick McGlew, of Waterford, N.Y.: I claim the arrangement of one or more dies within a circular two-way ratchet, which is moved by adjustable pawls, as described, to secure the advantages specified.

ROTARY SHINGLE MACHINE—Jason Palmiter, of Jamestown, N.Y.: I claim placing a series of carriares, J, on the sides or faces of a polygonal wheel, G, and giving said carriages the proper feed motion by means of the racks, K, pinions, M, ratchets, N, and sliding bar, O, with pawls, b, attached, the above parts being arranged as shown, and in connection with the circular saw, C, substantially as described, for the purpose specified.

REPAIRING CIRCULAR SAW TEFH-M. L. Parry, of Galveston, Texas: I claim the top or mandrel, E, fitted within an adjustable socket, e, which is attached to an arm, D, the arm being secured to the frame, A, the above parts being arranged as shown for the purpose specified. The parts being arranged as shown for the purpose specified. JAPANNING PINS\_John I, Howe and Truman Piper, (assignors to the Howe Manufacturing Company,) of Derby, Conn. . We claim dipping a portion of the length of the pin in the compound, whils inserted in a sheet of paper and with one end downward, and then subjecting them to the baking operation, substantially as described, in combination with the second dipping and baking in the reversed direction, to japan the remaining portion, sub-stantially as and for the purpose specified. And we also claim controlling the pin during the pro-cess, substantially as described, by sticking the pins into the sheet of paper through holes in a plate of metal, or equivalent substance, the said holes being of sufficient size for the free passage of the shanks or harrels of the pins, but not for the heads, so that after the first dipping and baking, by reversing the place and pulling off the second dipping and baking, as set forth. Conserve the the day ways Lucien U. Allen (or in the sheet of paper through holes) the sheet of paper in the pins will hang by their heads for the second dipping and baking, as set forth.

CASTING CAR WHEELS-Lucien H. Allen, (assign imself and E. M. Ivens.) of Tamagua, Pa.: I claim himself and E. M. Ivens.) of Tamagua, Pa.: I claim pass ing a volume of steam through the eye of a cast meta wheel, whilst the periphery is in the chill, whereby th contraction of the wheel as it cools is realized, in the manner substantially as and for the purposes set forth. etal

REFEATING FIRE-ARMS—Alexander Hall, (assignor to himself and James G. Caldwell.) of New York City : I claim the ring of chambers having a single spoke extend-ing from its inner periphery to its hub, so that said ring may turn on a center support, make almost an entire rev-olution, and pass freely and truly through the mortise in the breech, where its chambers are in succession brought opposite, or in line with the bore of the gun, substantial-ly as described.

ly as described. I also claim so combining the bolt, e, with the ring of chambers as that it may be detached from its catch, and the ring turned to bring the next chamber in line by the hand which supports the gun, and without changing the hand from its supporting position, substantially as set for the forth.

ICE CREAM FREEZERS-Joseph Parrisett, of Indian apolis, Ind.; I claim the spiral scraper, D, in combina tion with the drop catches, c and d, for the purpose c regulating the movement of the can and scraper in the relation to each other, as set forth, when arranged sub stantially in the manner described.

MAKING GUTTA PERCHA TUBING-James Reynolds, of New York City : I claim constructing the mandrel with a joint, as described, and for the purpose as spe-cific the second se

STICKING PINS-John I. Howe and Truman Piper, (assignors to the Howe Manufacturing Company.) of Derby, Conn. : We claim in combination with a guide, groove or grooves, and a follower, substantially as speci-fied, the employment of a sliding frame for holding and shifting the sheet of paper, substantially as described, that the pins may be properly spaced and inserted in the sheet of paper, at right angles or nearly so with its surface, as set forth.

set forth. And we also claim, in combination with the guide groove or grooves, follower, and holding and shifting frame, substantially as and for the purpose specified, the employment of a perforated plate, substantially such as described, and interposed between the guide groove or grooves and the sheet of paper held in the frame, that the pins may be inserted simultaneously in the plate and in the sheet of paper, as set forth.

ATTACHING TEETH TO SIGLLE BARS OF HARVEST-ERS-J, C. and J., C. Pluche, of Cape Vincent, N. Y., We claim attaching the teeth, D, of the sickle to the bar, C, by the cleats, c, secured to the back ends of the teeth, the cleats being fitted in a groove, b, in the bar, C, sub-stantially as shown and described.

SOUNDING WHISTLES FOR FOG SIGNALS-Rufus Por-ter, of Washington, D. C. : I claim the combination of vertical cylinders, or their equivalents, and whistles at-tached thereto, for the purpose of having loud sounds produced by the undulation of waves or swells, substanti ally as described.

MFTAL BEAMS-Joshua K. Ingalls, of Brooklyn, N. Y. (assignor to M. H. Howell, of New York City: I am aware that a wrought iron beam has been made with wrought iron corrugated web, said corrugations resisting compression in the direction of their length. I do not therefore claim that. But I claim, first, the corrugated web when cast with or upon the top flanch and arranged with the bottom flanch or tie, in such manner as to afford flexibility to the cast portion of the beam, to accommodate its action to the tension of the wrought portion, in the manner set forth. Second, I claim the tapering form of the corrugations in their hight, which eyes a right line where the web at-

forth. Second, I claim the tapering form of the corrugations in their hight, which gives a right line where the web at-taches to the top flanch, with which it acts in resisting corrugations, and which increases the breadth of said corrugations, and consequently the flexibility of the web where it touches the bottom flanch or tie with which it where it touches the bottom flanch or tie with which it acts in resisting extension.

RE-ISSUE

RE-ISSUE SELF-SEALING PRESERVE CANS-Robert Arthur, of Philadelphia, Pa. Patent dated Jan. 2d, 1856 ; I claim the employment of elastic packing, arranged in and re-tained by a groove of an acute form, or whose sides are in close proximity, in the manner and for the purpose described.

### Railway Law

A recent law passed by the Legislature of Iowa, provides "That trains shall come to a full stop on approaching crossings, under a penalty of \$500 for non-observance, half of which sum goes to the informer. And in case that life or property should be destroyed by violation of the act, the penalty is double the value of the property so destroyed, and for every life lost, from \$10,000 to \$50,000, to be recovered by the representatives of the deceased, and to go to the widow and children, if there be any, or if there be not, then to the heirs of the deceased."

This law appears to be unnecessarily stringent. We do not exactly see the justice of paying a man double the valuation of his property. If his actual loss is made good, that is enough.

Neither do we perceive the wisdom of enriching the heirs of persons who are accidentally killed on railroads. Where a man who has a family dependent upon him, is killed, through negligence of the railroad corporation, it is well, perhaps, to require that the family shall be supported at the expense of the company.

One of the greatest blessings of our country is its railroads. It is unwise to hamper their operations by unreasonable and foolish laws.

### A Steamboat Burned.

On the 10th inst., the steamboat City of Newark was burned down while on her passage from Newark to this city. The fire was first noticed in the boiler room, and the flames spread so rapidly that before the steamers Achilles and Thomas Hunt, which were in its vicinity, could reach the burning vessel, several passengers were scorched, and three ladies were drowned in an attempt to escape. There was the greatest consternation among the passengers, most of them being ladies, and by the rush to get into the life-boats, two were capsized, in one of which were the three ladies said to be drowned. Another account states that none were drowned -that all were saved. We hope no lives were lost, but were it not for the near proximity of the tug steamer Achilles, which left a ship it had in tow and immediately flew to relieve the panic-stricken passengers, there can be no doubt but a great number of lives would have been lost. This accident was undoubtedly caused by carelessness on the part of the firemen, or a defective construction of the boiler room. We hope the case will receive a full investigation.

### Great Strike of Miners.

By recent accounts from Europe, we learn that forty thousand miners were said to be on a strike in the West of Scotland. Strikes for wages are the most absurd means that can be employed by operatives to attain their objects. They always end in disaster to the working men.

### (For the Scientific American.) The Sun.-No. 1.

The sun, that vast illuminator, which imparts to us the light of day, and by his varying position in the sphere of the heavens, sways our annual seasons, bringing summer and winter alternately, is a stupendous globe, the center of our beautiful planetary world. It is separated from our globe by an immense interval; but this distance, great as it appears, is not immeasurable. If two observers, separated by a considerable distance on the earth's surface, view the sun at the same instant of time, his apparent place in the celestial sphere will not be exactly the same for both; but could his exact position for each station be ascertained, they would disagree by a few seconds of an arc. This difference in his apparent position, as seen from separate stations on the earth, is called his parallax. When he is observed in the horizon of one observer, and in the zenith of the other, at the same time, the difference in his apparent places is termed his horizontal parallax. The horizontal parallax of the sun, then, is the angle subtended by the earth's radius at his distance. Having ascertained the horizontal parallax of the solar orb, in the right-angled triangle made by the earth's radius as a base, and the two right lines drawn from the center of the sun to its extremities, we have one side-the earth's semi-diameter,—and the opposite angle, the parallax, given to determine the perpendicular, or distance of the sun from the earth's center. From the formulas of trigonometry, we find that in the right-angled triangle, the tangent of the angle opposite to the base, is to the radius as the base line is to the perpendicular. Applying this to the case under consideration, we find that as the tangent of the sun's horizontal parallax is to radius, so is the semi-diameter of the earth, to the distance of the sun from her center. It is very important that we should know the true distance separating us from the sun, within a small fraction of the whole; for upon the assumed value of this distance depends our determinations of the magnitude of the system in general. The mean equatorial horizontal parallax of this luminary has been determined very accurately from observations of the transit of the planet Venus across her disk in the year 1769. Its value deduced from these observations, is 8".5776, which gives us about 24047 terrestrial semi-diameters, or, more exactly, 95,298,260 miles for the mean distance of the earth from the sun. We may safely affirm that we know our distance from the solar orb within less than a third of a million miles, or onethree-hundredth part of the wnole.

Knowing the distance of a body, we have only to ascertain its apparent diameterin angular measurement, to compute its real linear diameter; for the angle subtended by any assumed measure of length, is always inversely as its distance from the vertex. The mean apparent diameter of the sun is found to be 32'. Now, as the equatorial diameter of the earth placed at the sun's mean distance would subtend an angle of 17".1552, or twice the horizontal parallax of that luminary, by dividing 32 by 17 1552, we obtain 111.92, nearly, for the real diameter of the solar orb, the earth being taken equal to unity. The equatorial diameter of the earth being nearly 7926 miles, we ascertain that the enormous globe of the sun has a linear diameter of no less than 887,076 miles. The volumes of spheres are to one another as the cubes of their diameters; hence, (diameter of earth)<sup>3</sup>: (diameter of sun)<sup>3</sup>: : (volume of earth) : (volume of sun); from which, by substituting the numerical quantity, we determine the bulk of that the luminous coating of the sun, whatthe solar orb to be that of the earth as 1,401,910  $\,$ is to 1.

What an immense globe our central luminary is! Fourteen hundred globes of the size of our seemingly great terrestrial sphere, would not make up the volume of this one. He is about 28,000,000 times as large as the planet Mercury; 1000 times as large as Jupiter, which is by far the most voluminous of the planets; and has nearly 600 times the volume of all the planets, both primary and secondary, of the solar system, taken together. The whole diameter of the lunar orbit is but a little more than one half of the solar orb, so that

能复3

one-sixth of the solidity of the sun. In fact, 15th of March, 1758; and more recently M. he is as large as the whole universe was once thought to be.

The mass of the sun is found to be above 355,000 times that of the earth; in other words, as a collection of matter, he has 355,000 times the weight of the earth; but, as we have seen, his volume exceeds her's in the much greater proportion of 1,400,000 times; hence, as the densities of bodies are to one another as their masses divided by their volumes, the sun's mean density can be no more than about 0.25: that of the earth being equal to unity. The matter of which the sun is composed, then, has a mean weight only one-fourth as great as that of the earth's constituent material, or is but a little more than one-third heavier than water. The forces of gravity on the surface of spheres are directly as their masses, and inversely as the squares of their radii which are the respective distances from their centers of attraction. By making the necessary calculations, we ascertain that a pound of matter on the earth, would, if removed to the surface of the sun, exert a pressure towards the center of that luminary equal to that of 28 pounds on our planet. Could a terrestrial inhabitant, weighing 150 pounds at home, be transported to the surface of the sun, he would be attracted towards the center of solar gravity with a force equal to that of 4200 pounds on the earth. He would be literally crushed beneath his own weight; but could he for a moment sustain this enormous pressure of more than two tuns' weight without inconvenience, he would be unable to move agglomerations of matter about him, several times less in mass than those he could tumble about with ease at home.

The surface of the sun, in the field of a telscope of adequate power, appears like an extensive luminous ocean. It has not the same degree of luminosity however, over the whole surface; on the other hand, large dark or black spots are frequently observed in the luminous rea, as well as innumerable small ones or kind of mottlings scattered over his whole disk, and also others much brighter than the general field. The dark spots are sometimes called macula, and the small bright ones faculæ or luculi. The most interesting and conspicuous phenomena of the solar disk are its dark spots, which are frequently observable, having very large areas. The disk of the sun rarely appears to be without more or less of these spots, and sometimes many of them are perceived at the same time.

These spots which appear perfectly black in their interior, have a surrounding border or penumbra less dark than their central nucleus. Their penumbral border, which has generally the form of the enclosed black portion, is sometimes of a considerable breadth. Several dark spots are occasionally observed in the same penumbral area, some of which are of a considerable magnitude and others maller. The solar spots are not permanent objects on his disk; for when watched from day to day, they are found to be almost constantly changing their dimensions; sometime expanding out so as to occupy much larger areas, and again contracting, and finally disappearing altogether. When they thus disappear, the central nucleus always shrinks up to mere point or line, and then vanishes previous to the contracting penumbral border, which closes up, after a like manner, in its turn. Occasionally two or more spots break into one another and become a single one; and one has been observed to become divided into several. From these changes it is inferred ever may be its nature, has a great mobility among its particles. The number and size of the solar spots are very various. The smallest space that can be seen on the solar face as a visible area, with the most powerful telescopes, has a linear diameter of 460 miles, occupying a second of angular measurement. Large spots have not only been frequently observed with telescopic instruments, but on several occasions, it is recorded, that they have been perceived by the naked eye. Spots have been seen having linear diameters of 16,000, 22,000, 45,000, and even 77,000 miles

for its circumference, it would have only about | observed one 45,000 miles in extent, on the | in the interstices, and on the outside of the Schwabe has perceived several solar spots without telescopic aid. One of these observed in June, 1843, must have had a diameter of 77,000 miles. Could the planet Saturn be placed on the surface of the sun he would cover an area no larger than that of such a solar spot; although the volume of this planet is 800 times that of the earth. Groups of spots in common penumbra frequently occupy much larger areas. A group has been observed having a linear diameter of nearly 150,000 miles. Sir John Herschel saw a cluster of spots, at the Cape of Good Hope, in the latter part of March, 1837, which he calculated to comprise an area of 3,680,000,000 square miles.

### STILLMAN MASTERMAN. [For the Scientific American.]

**Restoring Fruit Trees Barked by Mice.** It is not as extensively known as it ought to be, that young fruit trees can be restored to full life and vigor after the bark has been

stripped off all around their stock by mice. Last winter being unusually long, and severely cold weather, and the ground covered with snow for several months, it was evident, as soon as the snow had disappeared, that these little pests had made sad destruction among the shrubbery and young fruit trees generally.

In a little orchard of thirty trees which I had planted, of the best selected fruit, and had cultivated and trained with much care for six years, until they were beginning to bear, I discovered in the spring that the bark was completely stripped off nine trees, all around the stocks close to the ground, varying in width from three to six inches. I at once banked the earth around them, so as to protect the exposed wood from the weather. In the course of six weeks after, when the uninjured trees were beginning to put ont their leaves, I concluded to try an experiment and to endeavor to restore those trees that were injured; four of them I operated upon in this way: I took a straight limb, of an inch in diameter, from an older tree, and cut off pieces of such a length as to reach the sound bark above and below the injured part. I then split off slabs of about three-eights of an inch thick, with the bark-being careful not to injure the bark. These I fitted nicely into the stocks of the trees-the ends of the girdled bark fitting close, so that the connection was formed and the sap conveyed past the injured parts.

The other five trees were so badly stripped that it required strips of from six to eight inches in length to form the connections.-These I treated differently. I took young sprouts of less than half an inch thick, beveled the ends, and then raised the bark of the trees with a sharp instrument, and inserted the ends of the sprouts in the incision, and then applied plenty of grafting wax to the injured parts. When this was done, I again banked the earth around them, and applied plenty of water to moisten it well. In less than a week the buds were perceptibly swollen; they afterwards put out leaves, blossomed, and the young fruit bids fair to come to perfection. They are all flourishing equally well with the others, and no person could tell from their appearance they had been injured in any way.

To save the trouble of thus doctoring trees, it would be well to apply tar, or any other preparation that would be offensive to the mice about the roots of trees at the approach of winter.

#### SAMUEL L. DENNY. Penningtonville, Chester Co., Pa.

### How and Where Gold is Found.

The most productive auriferous quartz veins in California appear in hills of what is called "the secondary formation," and run from north-west to north-east. Some of these veins have a diameter varying from four to ten feet, and the vein is generally a solid mass. The smaller veins, which run in various other directions, and connect with the main leads, furnish the most of the gold for the placers. In the large veins the gold is found in small scales or octahedrons, closely connected with and according to the observations of some, of the quartz; and in the small veins the gold if a globe was formed having the moon's orbit a greater extent than any of these. Mayer appears in large solid masses on the surface, cise, and Diet.

quartz. These smaller veins ordinarily contain clay, accompanied by gravel, iron, and arsenic, and in these materials gold is found free from quartz. United with quartz, the gold takes irregular forms, sometimes crystalline, and the auriferous pieces are usually surrounded with clay; this quartz is almost invariably accompanied by oxyd of iron and pyrites.

The solid veins can only be quarried with difficulty, and contain the gold intimately united with the quartz. In the smaller veins the pieces of quartz hang together, but can be broken apart by a light blow. It frequently happens that in a vein not more than ten or thirty inches wide, several divisions are found, each of which is separate and solid in a perpendicular line. The perpendicular spaces between are filled with clay, which is often rich in gold.

Experience has shown that gold is generally found in quartz veins which lie near the surface of the earth; and that the gold loses in quantity and quality as the vein recedes from the surface.

In those quartz veins which have a horizontal direction, and which are found entirely isolated from other veins, large amounts of gold have been found. But these veins are very rare.

Meat and Vegetables In an elaborate paper by Dr. Londe, of the Imperial Academy of Medicine, Paris, recently read before its members, he lays it down as a fundamental principle in the philosophy of diet, that the use of fresh meat daily, is necessary to the health of the working classes, although he admits that persons leading a comparatively idle life may do very well on fish, poultry, and other lighter forms of nourishment. In support of his opinion he produces a number of conclusive facts; the following is one: In 1841, the Rouen Railway Co., of France, having conceded the making of their line to English engineers, the latter brought over a band of English laborers, who performed one-third more work daily than could be got out of the French laborers. The latter were put upon a meat diet, similar to that of the English workmen, and in a short time were able to accomplish the same amount of labor.

### Mental Condition of the Horse.

In a very interesting essay on "Body and Mind," in the last number of the Edinburgh Review, it is stated that many of the mental conditions of the human being are also observable in some of the lower animals. They sleep, they dream, they become insane. They have variations in temper. The horse will weep like his master, and the big tears course as rapidly down his cheeks, from grief or pain. In the disease rabies, the mental character of the horse is wonderfully changed. If before the disease he was good-tempered and attached to his groom, he will recognize his former friend, and seek his caresses during the intervals between the paroxysms of fury, and he will press his head against his bosom, and with a piteous look gaze upon him, as if beseeching relief from the dreadful malady. Yet in an instant his whole conduct will change into furious madness and singular treachery He labors under an intense feeling to destroy; and there appears to be a desire for mischief for its own sake.

### Real Spirit Gas.

The New England Spiritualist states that under the direction of spirits, a new gas machine has recently been constructed in Boston, which will manufacture illuminating gas to eclipse all others ever brought before the pub lic.

This is, indeed, good news; too good, we fear to be true, The "spirits" have long been celebrated for their abundant manufacture of gas. But, unfortunately, it has always been of a bad quality. So bad, that it has befuddled some of our most intelligent men, ob scuring rather than illuminating their intellects.

The celebrated Dumoulin remarked on hi death bed, that he would leave behind him three distinguished physicians-Water, Exer-

# Rew Inventions.

324

**Preventing Boiler Explosion** We have received a letter on this subject from Mr. Wm. K. Lewis, of the firm of Lewis & Brothers, Broad street, Boston, in which he states that "Clarke's Patent Self-Regulating Water Feed," and "Amsterdam's Fusible Plug," placed on a boiler will prevent explosions. "The feed supply will always work sure," he says, "if the engine is working, and the pump in good order." But if from any cause, the water should fall below the proper line, "the fusible plug will melt, and the steam escape through a tube into the fire-box and extinguish the fire." He recommends these safety apparatus for every boiler. The water feed apparatus has been attached to his boiler for several months, and it has never failed to perform its duty in a single instance..

In a recent number of the London Engineer, a new safety valve for boilers is described, and it appears to be a safety improvement. A small cylinder, occupying the place of the common safety valve, is bolted to the top of the boiler, and it has a small flange on its top, carrying a standard on which is secured the end of a lever working on a pin. In the small cylinder there is a packed piston, having its rod connected to the lever mentioned, a short distance from its jointed end. This lever is extended horizontally forward, and its other end secured to a spring balance there is a small chamber in which there is a plunger valve inserted in a vertical tube pass ing down to the bottom of the boiler and open to the water. The rod of the valve is also connected to the lever mentioned. This valve covers the mouth of a bent tube, which passes down into the fire box. The spring balance is set at the pressure to be carried-60 or 80 lbs.-and the valve then covers the tube leading into the furnace. Whenever the pressure in the boiler on the small piston exceeds that at which the spring holds it down the piston will rise, and also the valve which covers the mouth of the tube leading to the furnace. The superincumbent pressure of the steam then forces the water in the boiler through the tube into the furnace, and extinguishes the fire.

This apparatus differs from Amsterdam's fusible plug. The latter extinguishes the fire, when the heat of the boiler is increased by a deficiency of water: the former, when the pressure of the steam is increased.

### Self-regulating Wind Mill.

Our engraving illustrates an improvement in Wind Mills, invented by Mr. James N. Brewster, of Princeton, N. J., for which application has been made for a patent. The improvement consists in a mode of regulating the angle of the sails or wings, so that if the wind increases in force and exceeds a given pressure, the wings will change position and present less resistance, thereby escaping injury.

The wings, A, are pivoted to their arms, B The hub, C, is hollow, its inner end being provided with a pinion, D. E is a rod passing through the center of hub, C, and terminating at its front or outer end in arms, F' Each of these arms is connected by means of links, G, with the corner of one of the wings


The wings are not hung with the arms, B directly in their centers, but, a little on one side; when the wind blows, the tendency of the wings is to open back, draw the arms and rod, E, inward, in the direction of the arrow.

The inner end of E terminates in a point, which bears against another rod, H, which is supported in bearings, I; the crank part of rod H is connected by means of a cord, with weight J, the tendency of the meeting being to move slide H in direction of its arrow. The weight, J, is, in this manner, opposed to the pressure of the wind; when the latter exceeds the resistance offered by the weight, the wings will open and allow the current to pass by. A wind mill of this construction may be exposed to the violence of a hurricane, but its speed will not increase beyond a given number of revolutions. Weight J acts like the weight on safety valve, and only permits the accumulation of power up to a certain mark. K is a


cog wheel that receives and transfers the cog wheel, M, brings the arms, A, around so is not in use the handle is turned backwards power derived from D. L is a small auxiliaas to face the wind ry wind wheel which takes the place of the It will be observed that this wind mill is common vane or tail, and, by acting on the very simple in its parts, not likely to become

Scientific American.

### IMPROVED SELF-REGULATING WIND MILLS.



disordered, and economical of manufacture. | use; every improvement in them is a public It strikes us as an excellent invention. Self- benefit. Address the inventor for further inacting wind mills are coming extensively into formation.



New Rotary Pump.

Our engraving illustrates an improvement crank. in pumps of a rather novel character. No piston or valves of any kind are employed. The arrow it presses the rubber tube, forces out invention consists of a coil of india rubber the water in front, at A', and thus produces a pipe, A, placed within a metallic ring, B. The vacuum behind, which the water fills as suction necessary to raise the water is pro- fast as the roller advances. Cam G presses the duced by compressing the rubber by means of roller, C, up against the rubber tube, B; the attached to bearings, D, in the arms, F, on pressure given to roller, C. When the pump fuse them unless they conform to the rule.

shaft, E, rotary motion being given by the

As the roller revolves in the direction of the roller, C, against the ring, B. The roller is set screws, H, serve to adjust the degree of

from the direction of the arrow, which at once presents the lower side of the cam to the set screws, H, and thus removes the pressure of roller, C, upon the elastic tube.

This is both a suction and force pump. It is extremely simple in construction, said to be very durable, and to possess, among others, the following advantages :---

It is not liable to get out of repair, and in case it should, it can be repaired by any one who can use a screw-driver. It has no valves, and can be used in pumping any kind of liquid substance, and can be put up easily without the aid of a plumber; it discharges the water after use, so that it will not freeze in winter; it can be put in the house if the well is out of doors, while the chain pump must be put directly over the well; it is a fire-engine for every house, although only costing about the same as an ordinary suction pump; being rotary, it can be easily driven by power. It is not affected by steam or any kind of acids, and will stand any climate. Messrs. George Denison and D. S Mcnamara are the inventors of the described improvements in this apparatus, for which application has been made for a patent. A part of the invention was patented to Denison & Bradley, April 17th, 1855. Foreign patents are in process of being secured. For further information apply to Asa Farr, Jr, No. 55 Cliff st., New York City.

### Softening Hard Water.

In many parts of our country, the waters of the wells, springs, and some of the creeks. contain carbonate of lime (chalk) in solution, which makes them what is termed hard. There are also other substances in the water, such as sulphate of lime and the carbonate of magnesia—the latter prevailing in many parts of Ohio, &c.-but the carbonate of lime is the most common salt. An alkali like soda or potash renders water soft, but this is simply by neutralizing the carbonic acid in the water. We suppose that few persons are aware of an acid being the cause of all hardness of water, but such is the case. Such water curdles soap, and renders it unsuitable for washing, for supplying steam boilers, and when it is in excess it cannot be healthy as a beverage. A cheap and simple method of softening hard water, by the use of a little quicklime, according to Prof. Clark's process, discovered by him about fifteen years ago, was described in a former volume of the SCIENTIFIC AMERICAN, and has been of great value to many of our readers. As we now have many new subscribers, to whom the information must also be very useful, and as Prof. Clark has recently read a paper on the subject before the London Society of Arts, we give his process as follows in his own language:

"Supposing it was a moderate quantity of well water from the chalk strata around London that we had to soften, say 400 gallons. This quantity would contain 1 lb. of chalk, and would fill a vessel four feet square. We would then proceed by taking 9 oz. of burnt lime, made from soft upper chalk; and first slack it into a hydrate, by adding a little water. When this is done, we would put the slacked lime into the vessel where we intend to soften; then gradually add some of the water in order to form lime water. For this purpose, at least forty gallons are necessary, but we may add water gradually till we have added thrice as much as this; afterwards, we may add the water more freely, taking care to mix intimately the water and the lime water, or lime. Or we might previously form saturated lime water, which is very easy to form, d then make use of this lime water of lime, putting in the lime water first, and adding the water to be softened. The proportion in this case would be one bulk of lime water to ten bulks of the hard water.

The manufacture of locomotives has been commenced at Rome, Ga., by Messrs. Noble. The Georgia railroad managers are models of sagacity, prudence, and honesty. The roads are all owned in the State, and free from debt.

Models must not exceed 12 'inches in any of their dimensions. Inventors must be very careful to observe is, as the P.O. is sure to re-

### Scientific American.

### NEW-YORK, JUNE 21, 1856.

American Inventive Genius and Patent Laws Up to the present week, no less than about twenty-three thousand American patents have been issued, averaging three hundred and sixty-two annually since the first general patent law was enacted in February, 1793. It has proved a blessing to our country, that soon after the Federal Government was formed, the great and wise men then at its head-Washington, Jefferson, Hamilton, and othersadopted measures to give an impetus to the inventive genius of our people by the passage of a patent law. Jefferson, who had a great taste for mechanical inventions, was then at the head of the Patent Board, and was very liberal in encouraging inventors. His farreaching sagacity saw, in the future, his native country-then weak in power, and far behind in the arts-rising gradually into inventive grandeur and greatness, unsurpassed, if not unequalled, by any empire or kingdom. And were he now to awake from the tomb, he would perhaps exult more at the great improvements invented by his countrymen, and which have been fostered by the Institution which he founded, than any other of the acts of his life. Since then, the fame of American inventive genius has passed into a general proverb; while, before that period, our manufactures were rude, and our inventions, could almost be written with a cypher. Then our agricultural implements were either imported or copied from foreign models, now they lead the world. Our reaping machines and thrashers, are the admiration of Europe, and they reap the fields and tribulate the grain of Gaul and Albion.

The invention of the cotton gin has made an American product the clothing king of mankind. The steamboat has proved a civilizer of nations; and the American telegraph is fast banding all men in a community of interests. We might go on and specify invention after invention of our people, until we filled several columns, but our readers do not require us to be thus particular.

Our mind was directed to this subject by seeing "No. 15,000,"- (the number granted since the re-organization of the Patent Office, in 1836,) on a patent issued this week, and we have but thus briefly glanced at the subject, to put us all in remembrance of what our Patent Laws have done for our country. Most of those American inventions which now cause the hearts of our citizens to exult with honest national pride, never would have come to light but for the encouragement given to inventors by our patent laws. And since the present patent code-which is but the old one amended-came into existence in 1836, affording greater security in obtaining patents, improvements have increased in a greater ratio than before. The laws which fostered so many good and useful inventions, and warmed them into existence, form a noble private interests are not likely to suffer national fabric. We do not say it is perfect, but it would be a sad thing for our country if it were uprooted and subverted by such a substitute as the new Patent Bill lately introduced into the Senate. Our people will never permit such a national calamity to occur.

#### American Life Boats and Military Wagons in Europe.

Major Vincent Eyre, of the Bengal Artillery, recently delivered a lecture in the United Service Institution. London, on Francis' Metallic Boats and Military Wagons, in which he passed a very high eulogium on their qualities and utility. Capt. Bevis, R. N., had experimented with one of the boats, and pitched it from a considerable hight upon a stone pavement, in Liverpool, where it was rolled by several men, and then battered with hammers, to damage it, but all in vain. It was afterwards set afloat, and with four men pulling, run against a stone pier several times, but suffered no further injury than a few dents and bruises. Capt. Bevis then made a most favorable report on it to the Admiralty Board.

brought before the British Ordinance Department by Col. Tulloch, R. A., and experimented with at Woolwich. It was first placed in the water with the whole of its running gear attached, weighing 700 cwt., and sixteen men got into it, weighing 2500 cwt., which brought it within one foot of the top. They tried to upset it, but could not. Many other experiments were tried, and all with astonishing success. These wagons were also favorably reported on to the British Government chief officials, but so stupid were they, that no notice was taken of them. This was not the case, Major Evre said, with the French Emperor. He had heard of the favorable reports on their qualities made to the British Government. sent for Mr. Francis, examined his models, had experiments made in his presence, and at once ordered the establishment of a factory to build both the Life Boats and Military Wagons to supply the army and navy of France; and the British Government will soon, from necessity, be compelled to adopt them also.

We are now supplying the Army of England with American rifles, and we will, no doubt, soon be supplying it with American Military Wagons, and her Navy with American Life Boats.

As many of our readers may not be acquainted with the construction of these famous Life Boats, a description of them will be both instructive and interesting.

A thin sheet of galvanized iron, or copper, of the full half size of a boat, from stem to stern, is placed between two great dies of the proper form, and subjected to an enormous pressure by a hydraulic press. The sheet of metal is thus pressed into the shape of half a boat, and is corrugated fore and aft. The two opposite halves of the boat are thus first made, then rivetted together, and the boat is complete. It is to the corrugations of the metal that these boats owe their great strength, for they have no framework-no ribs, no timbers. The body of the Military Wagon is constructed on the same principle, and is water-tight, enabling it to float over rivers, transport guns, and form pontoon bridges. A factory for building such boats of all sizes has been in successful operation for some years, in the vicinity of New York, and from it has gone forth those boats and wagons which have astonished the best military and naval men of France and England, and opened their eyes to the inventive genius and "go-a-head" spirit of Brother Jonathan.

Patents The official report of claims of patents granted last week embraces a large number of inventions. Nineteen patents, or more than one-third of the whole number, were obtained through the Scientific American Patent Agency.

We propose to publish, from time to time, reports of the sales of patents, and we should be glad to have our readers lend us their aid. Whenever they hear of the sale of a patent right or portions thereof on terms of any importance, we should be glad to have them report the fact to us for publication, that is, if thereby.

We believe that the publication of such reports has a tendency to increase the public confidence in good inventions, and also to lessen the difficulties of inventors in engaging the assistance of capitalists.

#### Accidents from Lightning, and Volatile Fluid Explosions

Mr. E. Merriam, of Brooklyn, is a valuable man to the community. He is a great observer of natural phenomena, and a recorder of useful statistics. He has kept a record of deaths and accidents from the use of camphene and kindred articles for the purpose of illumination, since 1850, inclusive. From that time to the present 169 persons have been killed, and 279 wounded. He has also kept a record of those killed by lightning for the past 14 years. During that period this record gives an aggregate of 750 deaths by lightning on land, only one person being killed in a building furnished with lightning conductors.

Early Wheat.

New wheat of excellent quality has been One of Francis' Military Wagons was also brought into the market at Augusta, Ga.

Notes on Patented Inventions.-No. 10. India Rubber Manufactures .--- Caoutchouc, also called gum elastic and india rubber, is produced from the syringe tree of South America. The substance was first brought to Europe in 1735 by some French astronomers, who were sent to Brazil to make astronomical observations. It is found abundantly in Para, Brazil, and Quito, and has recently been found in Asia. Considerable quantities of it are now obtained in Java, Penang, Singapore, and Assam. In some places hundreds of miles are covered with the trees. The caoutchouc oozes out of them in the form of a milky juice. The sap of the tree is laid on a mold in successive layers, which are allowed to dry, and are formed into bottles and cakes, in which form it is exported. The natives of South America make boots, syringes, and tubes of it. The tubes are used as torches; they burn with a good light, and emit but little odor.-According to Faraday, its composition is, Carbon, 87.2, hydrogen, 12.8-a hydro carbon. It melts when exposed to a heat of 248°. is resolved into vapor at 600°, and may be condensed into the liquid caoutchousine.

On page 118, this volume, SCIENTIFIC AMER-ICAN, there is an article on this subject by Chevalier Claussen, in which he describes the india rubber tree as belonging to the same species as that which produces gutta percha, and that compounds of the same nature may be made by mixing starch and gluten with tannin and some resinous substance.-Caoutchouc is dissolved in ether, in sulphuret of carbon, in warm naphtha, turpentine, and rectified empyreumatic oils. It is also soluble in many of the fixed oils. Alcohol will precipitate the caoutchouc in a pure milky form from an ether solution.

In 1770, a cubic inch of india rubber was sold in London for 75 cents, to rub out pencil marks. It was not used to make water-proof fabrics until about the year 1800. These were first invented by Charles Mackintosh, of Glasgow, who applied a naphtha solution of it to the surfaces of two pieces of cloth, then laid them together, passed them between rollers, and thus cemented them together. A "Macintosh" was the name applied for many years to a water-proof coat. Dr. Ure, although well aware of Mr. Macintosh's invention, coldly passes it over in his Dictionary. It is supposed that personal feeling was the cause of this, as Dr. Thomson and Ure were once rival chemists in Glasgow, and Macintosh was the friend and pupil of the former. The fabrics of Macintosh had a most disagreeable smell, still he was the first person who established india rubber manufactures in Britain, and perhaps the world. He afterwards removed his factory to Manchester, England. Various kinds of goods made of india rubber soon afterwards began to be manufactured in England, but they were all decidedly objectionable to use, until the grand discovery of sulphurization was made; for this, the world is indebted to an American inventor.

This substance, or rather, compounds of it, is now manufactured into so many articles of beauty and usefulness, that it forms an object of no small wonder to witness the rapidity with which such manufactures have sprung into existence.

The first American patent for india rubber manufactures only dates back to 1831. It was granted to George H. Richards, of Washington, D. C. He claimed obtaining the india rubber in its native fluid state (the juice from the tree) and applying it to articles to render them water-proof. In 1834, Patrick Mackie. of New York, secured a patent for covering ropes for railroad inclined planes with india rubber. Such ropes had been in use in England before that date. He also obtained a patent in March, 1836, for dissolving india rubber in naphtha and sulphate of zinc. This appears to be the first patent taken out for mixing a sulphate with india rubber.

In January, 1835, George D. Cooper, of New York, obtained a patent for covering ships, and houses (under the shingles) with sheets of india rubber, to prevent leakage. This invention has been proposed a thousand times since. In October, 1835, Wm. Atkinson, of New York, was granted a patent for cutting india rubber in a paper cutting machine preparatory to dissolving it.

In August, 1836, E. M. Chaffee, of Roxbury, Mass., obtained his important patent for softening india rubber, and applying it to cloths without dissolving it, by pressing it between heated rollers. This was a great improvement for cheapening the manufacture.

In June, the succeeding year, 1837, Charles Goodyear, of New York, received the first patent for depriving such goods of their stickiness, by washing their surfaces with an acid metal solution, such as copper dissolved in strong nitric acid. This was applied to the surfaces of the fabrics, and after it had acted on them for a certain period it was washed out The specification states that this rendered india rubber fabrics capable of resisting solar and artificial heat at the ordinary atmospheric temperature, and that they might be washed afterwards in turpentine, and not rendered tackey. In the same patent the use of lime combined with india rubber was also claimed for bleaching the material and rendering it white.

In December, 1837, Stephen C. Smith, of New York, obtained the first American patent for the manufacture of india rubber boots, shoes, and overshoes. It simply embraced covering leather boots and shoes with a thin sheet of india rubber cemented with a solution of the same substance; they were not vulcanized.

In July the succeeding year, 1838, Charles Goodyear was granted a patent for the same kind of manufactures—boots, shoes, &c. They differed from Smith's boots and shoes in being wholly made of gum elastic and fibrous material, and were tanned or cured by the metallic nitric acid solution, according to his patent of June, 1837. These shoes were, no doubt, a very great improvement upon those made under Mr. Smith's patent.

In February, 1839, a patent was granted to Charles Goodyear, as the assignee of of Nathaniel Hayward, of Woburn, Mass., for combining india rubber with sulphur. The sulphur is described in the specification as being mixed with the oil of turpentine, in which the india rubber was dissolved, (about a tea spoonful of the flour of sulphur to the pound of india rubber,) or it might be mixed with the pulpy mass when rendered plastic by heated rollers, or by pressing it into sheets of rubber when soft. The fabrics thus made were afterwards to be submitted to the process of Mr. Goodyear, namely, the action of a metalized acid, as already described, for removing the odor of the sulphur. None of these processes of curing or tanning india rubber embraces what is now understood by the term vulcanizing, which consists in submitting a compound of sulphur and india rubber to a high degree of steam heat. In 1839, neither Goodyear nor Hayward had discovered this. The application of the steam heat to sulphur rubber compounds is claimed as an English discovery. We do not know whether a compound of the sulphate of zinc and india rubber has ever been submitted to the vulcanizing process of steam heat, but we think such a compound so treated, would produce vulcanized india rubber. If so, then Patrick Mackie has not received sufficient credit for his invention, as he obtained the first American patent for use of a sulphate mixed with india rubber. Hayward, who made the valuable discovery of india rubber sulphurization does not receive credit for it, but C. Goodyear, the assignee. Dr. Ure, in his Dictionary, ascribes it to him and so does the public. The patent has expired; an extension was refused while Mr. Hodges was Commissioner of Patents.

In 1841, C. B. Rogers and E Arnold, assignees of N. Chaffee, secured a patent for manufacturing india rubber balls. The claim embraces the peculiar method of making such balls hollow.

The same subject to be continued next week.

### Recent American Patents.

Improvement in Saw Mills.-By John M. Carlisle, Williamston Springs, S. C.-This is an improvement for moving the carriage, or feeding the log up to the saw; also for setting the log. The mechanism which effects these changes is self-operating, and thus much of the labor of attendants is saved.

Machine for Slotting Reed Boards of Melodems.—By Jeremiah Carhart, of New York.—The

which the vibrating metallic tongues or reeds are placed. The reed board is slotted for each reed. The slots are all of different sizes. varying regularly with the sound to be produced.

This invention consists of a self-acting machine. It cuts the slots in the reed board at the proper distance apart, varies the length of the slots, and does the whole work with unerring precision. The impovement is applicable to various other kinds of slotted work. Mr. Carhart is the inventor of several highly ingenious and valuable improvements in machinery for manufacturing musical instruments. The firm of which he is a member, Messrs. Carhart & Needham, are extensive manufacturers of melodeons.

Novel Seed Planter .- By Geo. A. Meacham, of New York City .- This is a seed planting contrivance which is attached to the heel of one's boot, and is so arranged, that by the act of walking, the grain is dropped and planted in the ground. The seed is contained in a belt worn around the waist. A flexible tube conducts the seed down to the planting apparatus. Farmers may henceforth dispense with their cumbersome planting machinery. To plant their crops they will only need to slip on a pair of these magic boots, and leisurely stalk over the soil. Horses' feet may be supplied with shoes of the same sort, and the animals become thus converted into fourlegged, self-moving, seed planters. Verily, the march of improvement is onward !

Improvement in Harness Pads.-By James Ives, of Mount Carmel, Conn.-Consists in a peculiar construction of hinge joint, whereby the journal of the pad can be confined in the bearings of the tree without the aid of a pin This is a simple and utile contrivance.

Manufacture of Gutta Percha Tubes.-By James Reynolds, of New York City .- After the percha is cast into tubes, they require to be drawn over a mandrel and through a die, in order to equalize the thickness of the material, harden it, &c.

This invention consists in a bulb-headed mandrel employed in combination with a stationary die of peculiar form. It also consists in certain means of providing for the convenient and speedy introduction of the mandrel to a long piece of tubing, and the ready introduction of the tubing to the die.

Hub Clamp.-By A. S. Macomber, of Bennington, Vt.-Consists in clamping the hub during the tenoning operation, upon a suitable bed, by means of jaws attached by pivots to bars. One of these bars is adjustable. The jaws are operated by means of worm wheels, screws, and connecting rods, arranged so that the hub may be quickly clamped and again released, at pleasure.

Improved Rotary Pump.-By John Broughton, of Chicago, Ill.-The distinguishing characteristic of this pump is, that it is composed of a solid eccentric piston fitted within a barrel, which barrel has an oscillating movement derived from the rotary movement of the piston. The piston, by its rotation, combined with the oscillation of the barrel, is caused to move reciprocally towards and from each end of the barrel, and thereby, without the aid of valves, alternately to form a vacuum to draw water through a suitable inlet, and force it out again through a suitable outlet.

New Tool for Watchmakers and others .- By William Hart, of Mayville, Wis .- This is a neat and curious combination tool, so formed that when arranged in one position it may be used as a hand vise, in another, as a pair of callipers, and in another, as pair of plyers.

Blind Opener.-By Hiram Collins, of Salisbury, Mass.- his is a contrivance for opening and closing window blinds from the inside of an apartment, without raising the window. On the window frame, within, there is an ornamental knob, by turning which, in one direction, the blind opens, and in the other, it closes. Nothing can be more convenient. The operation is effected by means of a rod, which extends from the knob in a downward oblique direction, through the frame to the blind; the end of the rod is here bent up into a hook shape and enters the blind. This is a very simple and effective invention for the purpose.

O. Dickinson and Robert Bate, of Hudson, few hourr in a tank containing the liquor. mouth, Eng., gives an account of the means

small sharp hooks to the outside of the pocket book, so that if a rogue attempts to steal the purse the hooks will catch in the cloth and defeat the trick. Genius has, in all ages, proved herself superior to villainy. This example of her supremacy is the very latest.

Improvement in the Manufacture of Gutta Percha.-By James Reynolds, of New York City.—This invention is for covering telegraph wires with gutta percha, making ropes, &c. It is a rotary force pump of peculiar construction, so arranged as to draw in the gutta percha when heated to a liquid state, and then force it out through suitable dies. The machine operates with a uniform forcing movement, and is so arranged that it cannot become clogged up with the percha.

Head Block for Saw Mills .- By J. Kurtseman, of Lancaster, O.-Consists in operating the dogs and head block from one and the same shaft, by means of gearing arranged so that the head block may be adjusted to set the log properly to the saw, and the dogs also adjusted at the same time, the parts being all self-acting.

Improvement in Car Wheels.-By Wm. R Thomson, of Cleveland, Ohio.-The inner ends of the spokes, where they meet together in the center, are enlarged or clubbed, so as to form a hub; they are also made to dovetail firmly together. Thus arranged, they are placed in the fire, heated, and firmly welded at the center. Great strength and solidity is thus obtained.

Shingle Machine .- By Jason Palmiter, of Jamestown, N. Y.-In this improvement there is a large wheel, the surface of which is angular or polygonal in form. The blocks of wood, from which the shingles are to be cut, are fastened to carriages on these polygonal surfaces, and revolve with the large wheel. The blocks, as they revolve, are carried against a circular saw, which cuts off the shingles. There is a self-acting arrangement for feeding the blocks.

Potato Digger.-By Amos L. Grinnell and John Z. Williams, of Willet, Wis.- Consists of a series of iron prongs or forks pivoted together like a pair of scissors or oyster rakes. The prongs are open when thrust into the ground, but in the act of pulling them out, their lower ends come together, and the potatoes are thus lifted from the hill.

Implement for Drawing the Teeth of Circular Saws.-By M. L. Parry, of Galveston, Tex.-Consists in having an adjustable stop or mandrel fitted in the upper part of an adjustable arm. Said arm is attached to the frame in which the saw arbor is fitted, and so arranged that the stop or mandrel may be introduced between the teeth of the saw, so as to form a rest or anvil on which to hammer the saw.

Improvement in Harvesters .- By J. C. Pluche and L. C. Pluche, of Cape Vincent, N. Y .--Consists in dove-tailing the teeth to the sickle bar, so as to give additional strength. The back ends of the teeth are furnished with cleets, and the sickle bar is grooved to receive said cleets. The cleets and groove are made in dove-tail form. Thus the teeth are firmly secured to the sickle bar, and may be readily attached or detached for sharpening or repair.

Seed Planter.-By C. O. Luce, of Freeport, Ill.—The seed is sown by centrifugal action. It is introduced into the center of wheelshaving hollow arms, like a turbine water wheel. The improvements consists in the employment of valves placed in the conveying tubes, and used in connection with the distributing wheels whereby the discharge of grain during the lated.

### **Recent Foreign Inventions**

Hardening the Surface of Porous Stones. W. A. Gilbee, of Paris, has secured a patent for impregnating porous stone with a silicate of potash, which, when dried, renders the stones hard and of a glassy surface. The solution is first applied at a strength of 7 degs. Baume's hydrometer—and finished with liquor of 12°. Care is taken not to stop up the pores of the stone suddenly; therefore, for some stones, the solution is applied at first by sprink-Novel Improvement in Pocket Books.-By J. | ling, then finished by steeping the stones for a

reed board, in melodeons, is that portion upon Mich.-Consists in attaching a number of After being saturated, the stones are dried in he adopted for taking a photograph of the an oven heated up to 300° Fah. The stones are also heated and thoroughly dried before being operated upon. The silicate of potash is formed by dissolving pure white sand in a strong potash lye-it is soluble glass.

> Machine for Blacking Boots .- F. Ayckbourn, of London, has invented a machine for the foregoing named purpose. It is made of a framework of wood, with concave brushes on spindles surrounding a step on which the boot is placed. A trough containing blacking is set beside each brush to supply it, but which are moved out of reach by touching a rod when sufficient blacking is put on. The brushes are made to do their work of blacking and polishing, by simply turning a crank handle, by a person while standing. He has but to place his booted foot on a step and turn a crank, and by a few whirlabouts, his boot from a muddy brown hue, will be developed into a black shining mirror.

Winding Silk from Cocoons.-R. A. Brooman, (Editor of the London Mechanics Magazine, has taken out a patent for some foreign inventor, for winding silk freely off cocoons, which appears to be a good improvement. A neutralizing agent to the stickiness of the silk, is applied, which permits the various fibers to be easily wound upon bobbins, by removing their adhesiveness. This agent consists of alcohol, or glycerine, water, or oil mixed with ox gall. It is applied in the water in which the cocoons are generally placed for winding, or in any other suitable manner.

Hoof and Horn Dust for Manure.-William A. V. Macduff, of Scotland, dries horns and hoofs slowly, until they are brittle, in a heated or close chamber, and then grinds them into dust between rollers, or between stones, and uses the product for manure, either alone or mixed with bone dust. This manure is rich in nitrogenized matter, but it cannot be produced cheap. Macduff has obtained a patent for a manure for which which it will be very difficult to find material enough.

New Construction of the Cornish Pumping Engine.—Cornish mine owners, by rewards and premiums, have brought out those improvements which have given the Cornish Engine its high character for economy in the consumption of coal; and yet there are one or two evils connected with its operations, which, up to the present time, have never been surmounted, and continually involve great expense. The steam in the Cornish engine simply raises a heavy plunger, which then descends by its own gravity, (single strokes,) and with a terrible velocity when the stroke is long. Appliances are therefore necessary to obviate the evils of great concussions, and besides, the engine has to be set on a mass of solid masonry of a considerable hight in order to withstand the shocks.

W. Fairbairn, of Manchester, Eng., has recently introduced a new engine for pumping purposes, which, from an entirely novel form of construction of some of the arrangements, thoroughly obviates the expense of high buildings and massive masonry. In place of the single working beam above the cylinder, there are two placed below, one on each side the engine, resting on a platform level with the ground, and in some instances below the mouth of the pit. In case the engine should miss a stroke through an accident in the pit, the shock is received upon a massive oak transverse spring beam, which passes under the cylinder, and rests upon the foundations of the engine house on each side. A corresponding spring beam is fixed in the pit, to receive the fall of the pump rods, whenever they happen to pass beyond the limits of the stroke in their descent. This modification in the arrangement has the advantage of making the foundations sustain the weight and shocks of the engine direct, and causes a great saving in the original cost. The principle of the engine itself presents no material difference from those of ordinary construction, and the arrangement is compact, simple, and effective; it is worked by double beat valves, and is so arranged as to cut off the steam at any part of the stroke.

Photography under Water.-In the Journal of the Society of Arts, W. Thompson, of Wey-

bottom of the sea, in Weymouth Bay, at a depth of three fathoms. It appears that the camera was placed in a box, with a plateglass front, and a movable shutter to be drawn up when the camera was sunk to the bottom. The camera being focussed in this box on land for objects in the foreground, at about ten yards or other suitable distance, was let down from a boat to the bottom of the sea, carrying with it the collodion plate, prepared in the ordinary way. When at the bottom the shutter of the box was raised, and the plate was thus exposed for about ten minutes. The box was then drawn into the boat, and the image developed in the usual manner. A view was thus taken of the rocks and weeds lying at the bottom of the bay. Mr. Thompson anticipates that it will be a ready and inexpensive means of arriving at a knowledge of the condition of piers, bridges, piles, structures, and rocks under water.

### The Prejudices of Tradesmen.

A very common opinion, existing among all classes of tradesmen, is, that a person not practically acquainted with any certain branch of mechanical art, is incapable of improving it. Such opinions have been the means of fixing trade prejudices in the minds of practical mechanics not at all times creditable to their general intelligence and good sense. Thus, while lately reading some accounts of the transactions of the old "Society of Mechanics and Tradesmen," in this city, the very discreditable record is left to make posterity sneer at the exclusiveness of its ancient members, viz., that Robert Fulton applied to be admitted a member and was *refused*, because he was not a practical mechanic. We believe this prejudice is not so exclusive, as it was in bygone years, and it is becoming less so every year. So many excellent improvements have lately been made by persons not practically engaged in the trades to which their inventions related, that they have extorted general admiration as real practical men, by the practical usefulness of their improvements.

In conversation, recently, with a very ingenious and intelligent molder, respecting some very desirable improvements required in his trade, he stated that in all likelihood, they would be invented by persons not practically engaged in the trade, and the reason he gave for this opinion was a very good one. " Those engaged in the trade," he said, "being educated to certain methods of operating, were less likely to devise entirely original improvements." This opinion, however, cannot be taken as a rule, but such results have occurred many times to our knowledge. In what we have said, we wish to inculcate the lesson, that trade prejudices, oftentimes, do injury to very worthy men, and should therefore be eschewed Robert Fulton was an amateur artist, but he could sketch and devise machinery, and he had original qualities of mind, without which the mere mechanical skill of hand, would never advance science or art a single step; and yet he was refused to be recognized as a practical mechanic by a New York Association, although he laid the foundation of that mechanic art for which New York is more distinguished than any other, namely, constructing steamboats.

### To Take Ink Stains out of Linen.

There are various chemicals, capable of extracting ink stains from linen, but the most simple and convenient, when the stain is comparatively fresh, is the juice of lemons, applied to the spots, then washed out with warm water. Some use common salt with the lemon juice, but this is of no use unless the salt is decomposed by the citric acid of the lemon uniting with the soda of the salt, thereby setting its chlorine free, which is a most powerful bleaching agent.

Lemon juice was long used (and is by some vet) by straw hat bleachers, for removing iron stains from leghorn hats, but oxalic acid has nearly superseded it The latter is much superior but is dangerous to keep in families where there are children, as it is a poison. Muriatic acid (old spirit of salt) is a more powerful extracter of ink stains than either citric or oxalic acids, but it is unsafe in the hands of others than experts.

### 326

#### TO CORRESPONDENTS.

E. I. M., of Ohio.-A great many plans have been pro jected to construct "common road engines," some of which have been put in practice, and, after a short trial, abandoned. An individual in this city, with more zeal than wisdom, has undertaken to demonstrate the fasibility of a plan, which thus far meets with little favor from those who are thoroughly posted up in regard to this subject. It has even been proposed to establish a line of steam carriages on the principal thorough fares of this city. This is, of course, a ridiculous absurdity, and is scouted by sensible men. We consider it impracticable to carry out the system on common roads. We do not doubt that carriages can be made to operate; this has been already done, but not with success. We advise you to drop your meditations on this subject, as we believe you will meet with disappointment.

O. C., rf Pa.-You will perceive by the number on this paper that the volume will close in eleven weeks. We do not accredit traveling agents to solicit subscribers. In stead of this system-which has never worked well with us-we offer a series of Cash Premiums for the largest lists of subscribers. We shall, undoubtedly, pursue this system on the coming volume, and it is a good time for ou to begin to prepare your lists. We hope there will be a general movement among our readers to enter upon the competition for our prizes.

E. C. C., of La.-It is a little singular that a should have been issued in England for identically the same process as you describe, and at about the same time. The English inventor claims the method of hardening fatty or oily substances, by subjecting them to the action of a small proportion of sulphur or phosphorus at a high temperature. We are not aware that any patent has been issued here, and if you can ante-date the foreign patentee you can secure the invention.

J. E., of Pa.-We cannot perceive any advantage to be obtained in the use of syphon spouts to conduct water to a horizontal wheel. Your plan is new, but inferior to common methods. No power to propel a vessel could be obtained by your syphon tube passing from the bow to the stern of the vessel, for the velocity of the water and that of the ship will be just equal.

E. S. W., of Ill.-It has been proposed to us a number of times to condense air in huge cylinders by windmills and store its power for use. The plan would be difficult to carry out, and also expensive. It would be better to use the windmill to pump water from a low to a higher level reservoir; but this also is an old proposition, and would be expensive to carry out. J. McK., of N. Y.—If you get Smees' work on Electro-

Metallurgy, it will give you the information respecting plating. It is published by John Wiley, this city.

O. R. E., of Pa.—You have not stated your question, in relation to injecting a gallon of water into a heated boiler, with sufficient clearness to enable us to give you a precise

N. N., of .-You do not seem to be aware of the fact that it has been attempted to navigate balloons by sails, and taking advantage of different currents of air.

P. W., of Mass.—You have been anticipated in your in vention by the patent granted by the English Govern ment to Sir James Murray, of Dublin, for improvement in deodorizing cod liver oil so as to render it more agree able to use. This patent was granted in 1853, and has be come void under the law, he having neglected to pay the "Third Year" duty upon it of £50.

H. H. R., of Texas-We are not acquainted with the person nor the work of Wyman the ventriloquist. Gutta percha composition for belts is made of black lead mixed with that substance. It is not sold as a compound. A file

with two shanks is not new. G. H. L., of Scipio-Mr. W---- obtained a patent in March, 1855, for a stump puller. We do not see anything wrong in his circular.

A. H. N., of Me.-Address R. A. Vervalen, of Haver straw, N. Y., respecting the brick machines. We cannot tell why your circular saws are so far behind others in the quantity of work they execute. Perhaps it is owing to the quality of the timber. Your oak may be hard, knotty, or twisted. We hope that fortune will once more smile upon your efforts, and like Job, your latter days be most prosperous and happy. A. B., of —.-You will find all that we know of the

subject in the articles now publishing relating to india rubber

E. B. M., of Miss -Mr. Wise has published a work the history and practice of aeronautics. It is published by J. A. Speel, Philadelphia. If you write to the author at Lancaster, Pa., he will give you the information abou It requires about a cubic foot of gas to raise an ounce We hope you have made a good discovery.

H. H. A., of Ill.-Brewster's Optics is the best work with which we are acquainted, but it does not give such full information on the construction of optical instruments as yould enable you to manufacture them.

S. Crump, Pittsford, N. Y., wishes to purchase a Jac quard loom J. N. P., of Va.-A hand seed sower such as is described

in your letter of the 9th, does not cover anything new of patentable. We have had a model of essentially the same thing in our office. We cannot, therefore, advise

you to make the application. C. F. B. E., of —...You had better not send you sketch to us for preservation. Your best course is to preserve it among your papers. As you did not furnish your residence we could not write to you.

John B. Bell, of Shelbyville, Ky., is respectfully in-formed that we are not engaged in the sale of clover harvesters. Will some of our readers be so kind as to Be ulars about this machine, as will be useful for him to

know. E. H. B., of --Your sketch certainly does not illu trate the moon's supposed rotation and revolution with the same face presented to the earth, but quite the re-

R. J., of N. Y.-You cannot obtain any advantage from the use of a syphon in drawing water to drive a wheel. C. W. J., of C. W.-You are much mistaken if you suppose that any saving of fuel can be effected by the use of high pressure steam. You can use a more compact

engine, that is the only object gained. A. McD., of Tenn.-It is easier to color cotton than flax but the same drugs and processes are employed for both. E. P. W., of Ohio-We have seen it stated in almost every paper in our country that some wheat obtained from unwrapping a mummy 3,000 old retained its vital

principle, and when sown yielded a good crop. The tatement appears improbable, but it may be true.

J. B. W., of Ohio-James Hughes, Cambridge City, Ind., is the patentee of a hominy mill; you had better ad-dress him upon the subject. \$2 received. J. C., of Ohio-You can procure melodeon reeds of

Carhart & Needham, of this city. We could not explain to you intelligibly how to make them. J. B. P., of Ind.-The offer of \$10,000 for the best mar ble sawing machine was made by Mr. Manly, and the

Patent Agent, in Washington, who told you that it was only a trick of ours, uttered a falsehood, and he knew to be one when he made it. You will oblige us by giving the Agent's name. H. T., of R. I.—The wood of the willow tree is the bes

for making clogs, or wooden shoes. It is light and tough You should cut it down in the fall, and dry it well before using it.

E. D. & G. D., of Mass.-We will re-publish your vertisement in the same number in which the engraving appears. We hope to get your engraving in next week. H. C. R., of Pa.—We received your model about three appears.

weeks since, and as there was no name on it, nor any accompanying explanation, we could get no clue whatever to its origin. Inventors would save themselves and us much trouble and annoyance if they would always at-tach their names and residence to their models. They can be marked with ink, but it is better to attach a card to them. This is easily done, and should never be over looked. We have examined your invention with care, and we are obliged to inform you that it does not embrace anything novel. Paddlesarranged with cranks to be oper ated upon by an eccentric, whereby they are made to enter and leave the water in a vertical position, are well known In Vol. 5, of the Sci. Am. we published an engraving of the samething. If you can gain access to that volume you will find several engravings of paddle wheels, which may be interesting to you. We are out of that volume.

J. A. W., of N. C.-H. Schlarbaum, No. 290 Broadway, is the person to whom you refer as the manufacturer of model steam engines.

Moneyreceived at the SCIENTIFIC AMERICAN Office on account of Patent Office business for the week ending Saturday, June 14, 1856 :-

J. H., of Ind., \$55; J. A., of Tenn., \$25; G. & H., of Ill., \$45; A. W. B., of Iowa, \$50; J. H., of S. C., \$100; G. W. LaB. & Co., of N. J., \$250; H. & A., of Mis, \$20; S. E. H., of N. Y., \$55; P. A., of N. J., \$10; N. M., of N. Y., \$50; J. A., of London, \$100; S. & B., of Wis, \$30; J. Mc A., ofGa., \$50; S. & B., of Mich., \$25; J. & B., of N. Y., \$250; B. I., of N. Y., \$250; B. M., of Pa., \$30; M. L. P., 5200; B. 1., of N. 1., 520(j. a., of Yan, 30); M. D. 1., of Texas, 225; M. & N., of Conn., \$25; A. & B. N., of N. Y., \$10; E. T. H., of Pa., \$25; C. S. P., of Conn., \$30; J. P. & Co., of Conn., \$60; H. H. C., of Pa., \$25; J. B., of III., \$25; F. A., of Conn., \$500 D. F. K., of VL, \$45; J. A. S., of Tenn., \$15; D. C. W., of Pa., \$30; A. O. B., of A. S., of Tehn., \$15; J. C. W., of Fa., \$50; A. O. B., of Ky., \$30; G. L., of N. Y., \$50; M. O. C., of C. W., \$500; W. S., of Wis., \$30; H. A., of III., \$52; A. G. B., of Ct., \$30; R. E., of N. Y., \$25; J. R. P. of N. Y., \$500; J. W. R., of Me,, \$25; E. D. C., of Mich., \$30; J. H. G., of N C., \$35; J. K., Jr., of N. J., \$25; T. G. B., of N. Y., \$30 J. G. B., of N. Y., \$15: F. J. F., of N. Y., \$25; J. F. H. of N.Y., \$20.

Specifications and drawings belonging to parties with the following initials have been forwarded to the Patent Office during the week ending Saturday, June 14 :-

Office during the week ending Saturday, June 14:--J. A., of Tenn.; G. & H., of Ill.; W. G. C., of O.; A. W. B., of Iowa; C. & T., of Wis.; J. K., Jr., of N. J.; H. L. & Co., of Pa.; T. G. B., of N. Y.; W. F., of Mass.; J. G. B., of N. Y.; M. L. P., of Tex; W. & N., of Conn.; F. J. F., of N. Y.; B. & P., of Ind.; J. B., of Ill.; **M**. H. C., of Pa.; J. F. H., of N. Y.; D. F. K., of Vt.; J. E. C., of Me.; R. E., of N. Y.; N. M., of N. Y., (2 cases); J. W.R., of N.C.

### Important Items.

TO THE UNFORTUNATE-We are no longer able to sup ply the following back numbers of the present volume Nos. 6, 12, 14, 15, 17, 18, 19, 21, 22, 23, 24, 25, 27, 28 29, 30, 34, 35, and 37. Such numbers as we have to furnish, are gratuitously supplied to such sub scribers as failed to receive them; and we would take occasion to state, that any person failing to receive their paper regularly, will confer a favor by notifying us of the fact. Missing numbers should be ordered early, to insure their receipt. as an entire edition is often exhausted within ten days after the date of pub lication.

MODELS—We shall esteem it a great favor if inventor. will always attach their names to such models as they send us. It will save us much trouble, and prevent the liability of their\_being mislaid

PATENT CLAIMS—Persons desiring the claim of any invention which has been patented within fourteen years can obtain a copy by addressing a letter to this office stating the name of the patentee, and date of paten when known, and enclosing \$1 as fees for copying.

RECEIPTS—When money is paid at the office for subscrip tion, a receipt for it will always be given ; but when sub scribers remit their money by mail, they may consider the arrival of the first paper a bona fide acknowledg

#### ment of the receipt of their funds.

### Literary Notices.

LONDON QUARTERLY REVIEW-This excellent review for the present quarter contains eight very fine essays.-The first is on British Family Histories, and is very in-teresting. A review of the Haldanes-two rich and pious brothers, who, it may truly be said, sold all they had and devoted it to the cause of Christianity-is the nolest essay in this number. Published by L. Scott & Co., No.54 Gold st.

		Тег	ns of A	dvert	isin	<b>g</b> .			
4	lines,	for each	insertion	4 -	-	•	-	\$1	
8	••	"	"		•	-	-	\$2	
12	••	"	**	•		-		\$3	
16	"	••	•	•	-		-	\$4	
neithe umns	er can at an y	engravin price,	ceeding l gs be inse nents mus	erted	in tł	ne ad	verti	sing col	
ing.									

**BOILER INCRUSTATIONS PREVENTED** A simple and cheap condenser manufactured by wm. Burdon, 102 Front st., Brocklyn, will take every par-ticles of lime or salt out of the water, rendering it as pure as Croton, before entering the boiler. Persons in want of such machines will please state what the bore and stroke of the engines are, and what kind of water is to be used. 41 tf

### **IMPORTANT TO INVENT-**

IMPORTANT TO INVENT-ORS.
The UNDERSIGNED having had Tray years' practical experience in soliciting PATENTS in this ind foreign countries, beg to give notice that they continue to offer their services to all who may desire to secure Patents at home or abroad.
Over three thousand Letters Patent have been issued, where patents at home or abroad.
Over three thousand Letters Patent have been issued, where patents at home or abroad.
An able corps of Engineers, Examiners, Draughtsmen, and Specification writers are in constant employment, which renders us able to prepared a just office, and solic to prepare applications on the shortest notice, while the experience of a long practice, and facilities which few others posses, we are able to inventors in regard to the patentability of inventions placed before us for examination.
Trivate consultations respecting the patentability of inventions are heldfree of charge, with inventors, at our office, irong 9.4. M. Parties residing at a distance are informed that it is generally unnecessary for hem to incur the expense of attending in person, as all the steps necessary to secure a patent can be arranged by letter. A rough sketch and description of the improvement should be first forwarded, which we will examine.
Models and fees can be sent with safety from any part of the country by express. In this respect New York is more accessible than any other city in our country.
Trudition to the advantages which the long experience ond year endition to the solution which are noticed, at the proper indexing the patents present of the sent free of postage to making an application.
More of the yatent solution will be sent free of postage to making an application.
More accessible than any other city in our country.
Trudition to the advantages which the long experience and yate attribution will be sent free of postage to inventors, they are informed that all inventions patents for the yatenet obtained by Americans in f

Office 123 Fulton street, New York. MPORTANT TO INVENTORS AND PAT-entees-The subscriber who has (being an inventor nons located in our principal cities in the Middle States where inventors and patentees might show and self their useful machines, &c., is now determined to wait no longer for others to start this enterprise, and has, therefore, thrown open one or two of his splendid largerooms con-nected with his Agricultural Implement Warehouse, Fifth and Chestnut sts., Philadelphia, to all persons who may wish to show new and useful inventions to the world free of charge. The undersigned is connected with the furm of Bradfield, Gillingham & Co. His warehouse he is locating permanently at Fifth and Chestnut sts., and these rooms for exhibition shall remain open constantly to inventors, and as the Great National Agricultural Fair comes off at Philadelphia this f.il, inventors must see that this will be a rare opportunity to exhibit their inventions in these rooms, as visitors will be there from all parts of the Union. CHARLES BRADFIELD. 1\*

the Union. CHARLES BRADFIELD. 1\* CAUTION-Notice is hereby given that the under-signed members of the firm of Harrington, Willson & Shuey have this day (June 2d, 1356) instituted legal proceedings in the Court of Common Pleas, within and for Montgomery County, Ohio, against their co-partner, John R. Harrington, to enforce articles of co-partnership between them, to compel the conveyance to said firm by said Harrington of a patent right issued to him during the week ending April 1st, 1356, on Machinery for Making Carpet Lining, Wadding, &c., and to restrain said Har-rington from disposing of said patent, or any interest un-der it to other persons. The public is therefore warned the puchases ofsaid legal proceeding will be in fraud of the rights of the undersiged, and at the peril of persons so purchasing. JESSK A. WILLSON. } I\*

**IMPROVED SUN SHADE**—The undersigned, pat-entee of this article, which was illustrated in the first number of the present volume of the Sor. As., has ap-pointed C. & J. Davis, New York, general agents for the manufacture and sale of the same. All orders for sun-shades and applications for agencies must be addressed to them at New York. S. N. CAMPBELL. 41 2\*

Patent Hand Corn Planter for sale, the cheapest, lightest, and most durable now in use, five thousand sold this spring. Single machines sent by express free of charge on the receipt of \$5. Descriptive circulars sent on application. A lew traveling or local agents, well recommended, can find employment. Address, D. W. HUGHES, New London, Missouri.

**50** STEAM ENGINES—From 3 to 40-horse power also portable engines and boilers; they are first class engines, and will be sold cheap for cash. WM. BURDON, 102 Front st., Brooklyn. 41 tf

GOLD QUARTZ MILLS of the most improved con-than any machine now in use, and costs much less. WM BURDON, 102 Front st., Brooklyn. 41 tf

**1,0000** YOUNG MEN of small means can abroad. Profits certain-no "chance." Jusiness new easy useful, honorable. Apply (inclosing astamp) to Box No. 533, Detroit, Mich.

DORTABLE STEAM ENGINES.-S. C. HILLS, **PARAMETER STRATE EXAMPLES -**S. C. HILLS, No. 12 Plattst., N. Y., offers for sale these Engines, with Boilers, Pumps, Heaters, etc., all complete, and very compact, from 2 to 10 horse power, suitable for print-ers, carpenters, farmers, planters, &c. A 2 1-2 horse can be seen in store, it occupies a space 5 by 3 feet, weighs 500 lbs., price \$240; other sizes in proportion. 27 e3w

CLOCKS for Churches, Court Houses, &c. Regula-tors and time pieces for jewelers, railroads, offices, &c. Also glass dials of any size for illuminating, and other kinds manufactured and warranted by the subscriber.-JOHN SHERRY, Oakland Works, Sag Harbor, N.Y. 37 12 eow

THE MORELAND MORTISING MACHINE Umpart, —The patentee, Mr. Moreland, has associ-ated himself in partnership with a number of gentlemen in this city, and the Company are now engaged in the manufacture of his Patent Boring and Morilsing Ma-chines: and after the listh of June next they will be pre-pared to furnish machines of the best quality, being made of iron and steel, and are extremely strong, heavy, sim-ple, durable, and not liable to get out of order. This ma chine is well adapted for railroad car building, reaping and thrashing machines, also for wagon and carriage hulus of øvery description. It works two chisels, that act in-dependent of each other, which can be set to give the re-quired taper to the mortise to suit the spoke, no trimming being mecessary. The manufacture of this machine has quired taper to the mortise to suit the spoke, no trimming being necessary. The manufacture of this machine has been retarded by Mr. Moreland losing all his machines, tools, patterns, &c., by fire, orders and communciations relative to said machine, from April 4, 1855, have not been received by proper parties. All communications to receive attention should now be addressed to the Moreland Mortising Machine Co., Adrian, Mich. 40 3\*4

WANTED-A partner with a capital of \$3000 or \$4,000 in cash or machinery, to manufacture agri-cultural imp lements. I will furnish two valuable patents of my own invention. well tested. For further informa-tionaddress D. W. HUGHES, New London, Mo. 402\*

Manufactus D: will ochical, it is the boladoi, it is the manufacturers and dealers in all kinds of wood working machinery, such as Daniel Gray & Wood's Tim-ber Planing Farrow, improved Cylinder Planer, with tapering matchers, Power and Foot Mortising Horizo ntal and Vertical Boring, Temoning, Sash and Cornice mold-ing and Hub Mortising Machines, Spoke Lathes, Scroll Saws (Wright's patent), also a large double Tenoning Machine, capable of making one or more tenous at the Grist Mills, &c. Also Fosters' and Buck & Co's, patent Presses for making Fosters' Artificial Granite Building Block.

ACHINE BELTING, Steam Packing, Engine Hose—The superiority of these articles manufac tured of vulcanized rubber is established. Every belt will be warranted upperior to leather, at one-third less price. The Steam Packing is made in every variety, and warranted to stand 300 deg. of heat. The hose never needs oiling, and is warranted to stand any required pres-sure ; together with all varieties of rubber adapted to mechanical purposes. Directions, prices, &c., can be ob-tained by mail or otherwise at our warehouse. New York Belting and Packing Co., John H. Cheever, Treas-urer, No. 6 Dey St., N. Y. 43 4\*

TREAT WESTERN MACHINERY AND PAT-ENT AGENCY—The undersigned have established a house for the sale of machinery and patent rights at No. 64 Randolph St., Chicago, Ill. 38 10# RICHARDS, ELLSWORTH & CO.

STONE SA WING MACHINE—The patent for a superior machiae for sawing stone in taper slabs posts, monume nts, &c., is now offered low for cash, or its equivalent. For particulars, address (post-paid) A. F WARD, Patentee, Louisville, Ky. 37 5\*

BOILER FLUES-All sizes and any length prompt-by furnished by JAMES O. MORSE & CO., No. 79 John st., N. Y. 37 3mos

ROUGHT-IRON PIPE\_Plain, also galvanized inside and outside, sold at wholesale by JAMES O. MORSE & CO., No. 79 John st., N. Y. 37 3mos

FORBES & BOND, Artists, 89 Nassau st, N.Y., Me chanical and general Draughtsmen on wood stone &

THE NEW YORK DAILY SUN for \$2 a year. The miracle of the present age is accomplished by the Publisher of the present age is accomplished by the Publisher of the New York Sun, in furnishing sub-scribers in clubs of thirty or more with the daily paper by mail for \$2 a year. The Sun commenced in EX3; is the oldest, as well as the cheapest of all the chenp daily new sippers. It contains the latest news to be had ly tel-egraph, mail, or express—Is independent on all subjects, and has for its platform "Common Sense." Club rates-payable in advance, 5 copies one year \$1650; 10 copies \$30; 15 copies \$4125; 21 copies \$50; 25 copies \$50; 25, 30 copies \$60. Single copies \$4 a year. Papers to be sent in one wrapper, and only by mail, and to be directed to one person only. The postage on the Daily Sun within the State of New York is only 78 cents per year, and only \$156 to any other part of the United States, Specimen copies sent gratis on application. Leiters (always post paid) to be directed to MOSES S. BEACH, Sun Office, New York City. 37 tf

SCHENCK MACHINERY DEPOT-163 Green-Planers, Drills, Steam Engines, Woodworth's Patent Planing Machines, Belting, &c., in great Variety, Tools furnished of any size, to order, and of the best quality. 23 16\* A. L. AOKERMAN, Proprietor.

TAIL'S CELEBRATED FORTABLE STEAM Engines and Saw Mills, Bogardus' Horsepowers, Smut Machines, Saw and Grist Mill irons and Gearing, Saw Gumbers, Ratchet Drills, Sc. Orders for light and heavy forging and castings executed with dispatch. LOGAN & LIDGEKWOOD, 13 ly\* 9 Gold st., N.Y.

VERTICAL STEAM INGINE and Boiler for Sale at a bargain. The Engine is nearly new and well finished. The cylinder is y inches; the fly wheel is a band wheel 5 feet in diameter, face 14 inches, turned off, weight 1350 lbs. The boiler is 20 feet long, 42 inches n diameter, 1 flue 17 inches, well braced wrought-iron heads, it is very strong, and has been in use aboatsix months; is about 15-horse power. Cost \$1200, will be sold or \$675 cash; delivered on ship board. Apply to MUNN & CO., at this office.

ACHINISTS' TOOLS.—Meriden Machine Co have on hand at their New York Office, 15 Gold street, a great variety of Machinist Tools, Hand and Power Punching Presses, Forcing Pumps, Machine Helt-ing, &c., all of the best quality. Factory West Meriden, Com. 22 13\*

**1CONT 1CONT 1CONT** 

FILMER & CO., Electrotypers, and Manufacturers of Electrotype Materials, 128 Fulton st., N. Y. Mold-ing Presses, Batteries, Cases, Backing Pans, Shaving Ma-chines, Metal Kettles, Planes, Blocks, Building Irons, etc., etc., on hand, or furnished at short notice, and at moder-ate charges. Adams' Improved batteries and black-lead machines also for sale. 23 tf

PATENT ALARM WHISTLE-For Speaking Pipes. The right of a limited number of the Southern States, of this valuable patent, for sale on reasonable terms. Apply to W. OSTRANDER, No. 57 Ann street N.Y. 29 13

Control of the second s

A the supreme Court of the U. S., at the Term of 1853 and 1854, having decided that the patent granted to Nich olas G. Norcross, of date Feb, 12, 1850, for a Rotary Pla ning Machine for Planing Boards and Planks 1 : not an infringement of the Woodworth Patent. Rights to use the N. G. Norcross's patented machine can be purchased on application to N. G. NORCROSS, 200 Eroadway, New York.

2019 Broadway, New York. 2019 Broadway, New York. Office for sale of rights at 208 Broadway, New York Boston, 27 State street, and Lowell, Mass, 19 6m\*

GRAIN MILLS-EDWARD HARRISON, of New manufacturing to order, a great variety of his approved Flour and Grain Mills, including Bolting Machinery, Ele-vators, complete with Mills ready for use. Orders advauors, complete with Allis ready for use. Orders ad-dressed as above to the patentee, who is the exclusive manufacturer, will be supplied with the latest improve-ments. Cut sent to applications, and all mills warranted to give satisfaction. 2011

Planers, Engine and Hand Lathes, Drills, Bolt Cut-ters, Gear Cutters, Chucks, &c., on hand and finishing. These Tools are of superior quality, and are for sale low for cash or approved paper. For cuts giving full descrip-tion and prices, address, "New Haven Manufacturing Co New Haven, Conn. 19 tf

ARRISON'S 30 INCH GRAIN MILLS-Ia-test Patent. - A supply constantly on hand. Price \$200. Address New Haven Manufacturing Co., New Haven, Conn.

P. N. FITZGERALD, Counsellor at Law-P. N. FITZGERALD, Counsellor at Law-late Principal Examiner in the U. S. Patent Of-fice-has removed from Washington, D. C. to the city of New York, 271 Broadway, (corner of Chambers St.) As heretofore, his practice is confined to Patent Cases, which he will prosecute or defend, as counsel, before the Su-preme and Circuit Courts of the United States, also before the Patent Office, or the Judges having jurisdiction of sp-peals therefrom. 29 lamit ction of ap. 29 lamtf

Science and Art.

328

The Use of the Eyes. The proper adjustment of the light is very important to the close reader and student. Alternations of light and darkness distress weak eyes, and debilitate those which are sound. The sudden transition from dark to light rooms, the degree of light in the study room, the manner in which the light falls upon the page, are all important considerations, though apparently trifling in themselves. Too little light debilitates the eye and compels over-action, while too much dazzles and confuses, and causes a morbid sensibility of the organ. The student should not, after sitting in the dark to meditate, suddenly commence his studies. There should be sufficient light to see easily. The light should be equally distributed, and not reflected or concentrated. The practice of wearing green shades is bad, unless there is a deficiency in the prominency of the eyes or a peculiar weakness of the sight. Reading or writing by twilight or moonlight, and looking at lightning, are attended with danger to the sight. Sitting in front of a window with a book on the knees, sitting with the back directly to any open window, and permitting strong light to fall immediately upon the paper, holding a candle between the eye and book, are all practices likely to debilitate the sight. The light should fall obliquely from above, over the left shoulder.

Color of Paper for Reading and Writing. Many afflicted with weak eyes, suppose that writing on white paper strains the eyes more than paper of a green or blue color. They also suppose that books printed with black ink on a white ground, are more difficult to read than if the paper were colored green or light blue. This notion is a mistaken one Chevreul, in his great work on color, states that black and white contrasted, as black letters on a white ground, are the most favorable to distinct vision. He says, "black letters upon a white ground present the maximum of contrast of tone, and the reading is made in a perfectly distinct manner, without fatigue, by suffused daylight." Gray tinted paper is the most unfavorable to distinct vision, tor printing on. Next to white paper, on which to print black characters, light yellow and light green are the best colors for distinct vision—the green paper is better than the yellow for reading by candle light, but the latter is the best for reading by day.

### What England is Worth.

The material wealth of England is set down in value at £1,447,000,000. Its cultivated soil is valued at £1,700,000,000, its mines at  $\pounds 120,000,000$ , its dwellings and factories at  $\pounds 450,000,000$ , agricultural implements, live stock, and manufactured goods each over  $\pounds 200,000,000$ , and its mercantile shipping at £40,000,0000.

We have seen the above paragraph in a number of our exchanges, but it is no criterian of England's wealth. The only true wealth of nations is "industry wisely directed." The most fertile soils and the richest mines would be but barren wastes without labor.

### Curing Baldness.

In an old number of the Foreign Medical Journal, it is stated that baldness had been cured by using a liquid of good brandy poured upon sulphate of copper. The solution was applied to the bald parts once per day. The hair began to grow in a week after the first application. We give this for what it is worth. It may be suitable to particular, bu not general cases.

The steamer, U. T. Cushing, has left Philadelphia, for a voyage to Chicago, Ill. She goes up the St. Lawrence and through the Lakes-an extraordinary voyage.

### Steam Power Done For.


'The London Morning Chronicle announces that a great experiment was recently tried at Vincennes, in the presence of Gen. Lahitte and the officers of the fort. The Chronicle says :-"The secret of compressing and governing electricity is at length discovered, and that power may therefore now be considered as the omical for manufacture.

mortar was fired by the inventor at the rate of skim the water like a bird, and to fear neither a hundred shots a minute-without flashing, storm nor hurricane. The inventor has alsmoke, or noise. The same power can, it | ready petitioned for a line of steamers from seems, be adapted to every system of mechanical L'Orient to Norfolk, in the United States, invention, and is destined to supersede steam, which passage he promises to accomplish in requiring neither machinery nor combustion. | forty-eight hours.!"

sole motive henceforward to be used. A small | A vessel propelled by this power is said to

Just think of it; skimming over the ocean at the rate of sixty-two miles per hour. Gen. Lahitte, you are the man for America if you can do this. But although Jonathan is almost a disbeliever in impossibilities, he must plead incredulity in the above until the General makes his first voyage.

### **GRAIN SEPARATORS.**



Improved Grain Separator.

The principal novelties in the inventoni herewith illustrated, consist in the construction of the chaffscreener, and in a new method of rubbing out the grain from such heads as happen to pass through the thrashing cylinder without being wholly separated.

The grain is fed into the thrashing cylinder, A, in the usual manner, and the straw traverses up the endless carrier, B, and falls off, as shown, while the chaff and grain pass on to the screen, C. This screen is covered with tongued ribs, made of sheet metal. The tongues, C', are slightly bent up, and are larger at their base than at their points; consequently, when the customary shaking motion is given to the screen, the chaff and heads will advance in direction of the arrow, while the grain sifts through and falls upon screen D, down which it rolls into a receiving box at E.

The light chaff is blown off from screen C, and from other parts of the apparatus, during the various stages of the operation, by means of a fan at F, which sends its blast through all the screens, and effectually cleanse the grain. The unthrashed heads, stones, etc., fall from screen C down to screen G, and the heads are thoroughly rubbed by the toothed rubber, G', until the grain separates; the chaff is blown away, but the stones, weeds, heavy chaff, &c., roll out from trough, H, while the clean grain falls down through tube I into receiver E. A screen (not shown) is placed over trough H, on to which the stones fall, the grain passing through the screen into tube I. From the receiving box, E, the grain fect of cleanliness upon man, that it extends is raised by elevators, J, and passes down over screen K, thoroughly cleaned and separated, into measures or bags, ready for market. The required vibration of the screens is accomplished by means of rods, M N, &c. Springs are employed to relieve the shock of the vibrations.

The method of rubbing unthrashed heads is good, as it saves the complication and expense involved when mechanism is employed to carry the grain, stones, weeds, &c., back to the thrashing cylinder for re-working. This separator is strong and compact in all its parts, certain and thorough in operation, econ-

to choke up, and if the chaff screen breaks, partly imposed to pay a national debt. they are not easily repaired. In this machine these objections do not exist; owing to the nature of the construction, the straw, chaff, and grain are rapidly carried away, so that no choking can take place; any of the tongued ribs of the chaff screen may be replaced without trouble.

On a recent trial, we are informed that one of these machines thrashed and delivered the clean grain at the rate of two bushels per minute, or over 1000 bushels per diem; it was also driven with less power than other machines. Price from \$300 to \$320 complete; power required, eight horses. Mr. Alfred Belchamber, of Ripley, Ohio, is the inventor, of whom further information may be obtained. Patent applied for.

### Effects of Cleanliness.

Count Rumford, the celebrated practical philosopher, whose writings have been of greater value to mankind than the abstruse speculations of a host of metaphysicians, thus describes the advantages of cleanliness :-

"With what care and attention do the feathered race wash themselves, and put their plumage in order; and how perfectly neat, clean, and elegant they do appear. Among the beasts of the field, we find that those which are the most cleanly are generally the most gay and cheerful, or are distinguished by a certain air of tranquility and contentment, and singing birds are always remarkable for the neatness of their plumage. So great is the efeven to his moral character. Virtue never dwelt long with filth; nor do I believe there ever was a person scrupulously attentive to cleanless who was a consummate villian."

### Convention Respecting Guano.

A Convention of Agriculturists met at the Smithsonian Institute on the 10th inst., to hold consultations about obtaining guano at a less cost. Were it not for the enormous tax imposed upon every tun of it by the Peruvian Government, its cost would be comparatively low. This tax should be reduced, and our government is endeavoring to induce the Peruvians to do so. But we are afraid that this

Many of the ordinary separators are liable | will not be easily brought about, as the tax is



Inventors, and Manufacturers

### ELEVENTH YEAR PROSPECTUS OF THE

### SCIENTIFIC AMERICAN.

This work differs materially from other publications being an ILLUSTRATED PERIODICAL, devoted chiefly to the promulgation of information relating to the vaious Mechanic and Chemic Arts, Industrial Manufactures, Agriculture, Patents, Inventions, Engineering, Millwork, and all interests which the light of PRACTICALSCIENCE is calculated to advance.

Every number of the SCIENTIFIC AMERICAN ontains Eight Large Pages, of reading, abundantly illus trated with ENGRAVINGS,-all of them engraved ex pressly for this publication. REPORTS OF U. S. PATENTS granted are also pub-

lished every week, including Official Copies of all the PATENT CLAIMS. These Claims are published in the Scientific American in advance of all other pa-

This publication differsentirely from the magazines and papers which flood the country. It is a Weekly Journal of ART, SCIENCE, and MECHANICS,—having for its object the advancement of the interests of MECHANICS, MANUFACTURERS, and INVENTORS. Each number is illustrated with from Five to Ten Original Engra vings of new MECHANICAL INVENTIONS; nearly al of the best inventions which are patented at Washington being illustrated in the SCIENTIFIC AMERICAN. The SCIENTIFIC AMERICAN is the most popular journal of the kind ever published, and of more importance to the interest of MECHANICS and INVENTORS than any thing they could possibly obtain! To Farmers it is also particularly useful, as it will apprise them of all  $A_{g}$ . ncultural Improvements, instruct them in various Me al Trades, &c. &c.

TERMS :-\$2 a-year ; \$1 for half a year, Southern, Western, Canada Money, or Post Office Stamps taken at their par value for subscriptions. Let

ters should be directed (invariably post-paid) to MUNN & CO.,

### 128 Fultonstreet, New York

CLUB RATES.		- 11
Five Copiesfor Six Months,	84	
Ten Copies for Six Months, -	88	Con Con
Ten Copies for Twelve Months,	\$15	8
Fifteen Copies for Twelve Months,	822	2
Twenty Copies for Twelve Months,	828	1
		Long