

Digitized by the Internet Archive in 2010 with funding from Research Library, The Getty Research Institute





A

TREATISE


O N

CARRIAGES.

IN TWO VOLUMES.

VOLUME I.

Entered at Stationer's-Hall.



TREATISE

O N

CARRIAGES;

COACHES, CHARIOTS, PHAETONS, CURRICLES, GIGS, WHISKIES, &c.

TOGETHER WITH THEIR PROPER

HARNESS.

IN WHICH


THE FAIR PRICES OF EVERY ARTICLE ARE ACCURATELY STATED.

By WILLIAM FELTON, COACHMAKER,
No. 36, LEATHER-LANE, HOLBORN.
And No. 254, OXFORD-STREET, NEAR GROSVENOR-SQUARE.

LONDON:

PRINTED FOR AND SOLD BY THE AUTHOR;

AND BY J. DEBRETT, PICCADILLY; R. FAULDER, NEW BOND-STREET; J. EGERTON, WHITEHALL; J. WHITE, FLEET-STREET; W. RICHARDSON, CORNHILL; A. JAMESON, LONG-ACRE; AND ALL OTHER BOOKSELLERS IN GREAT BRITAIN AND IRELAND.



ADVERTISEMENT.

THE nature of the subject here treated of, does not require any great share of literary abilities, otherwise the Author is not vain enough to have attempted it: his education and profession effectually debar him from any pretensions in that way; and he therefore hopes, that any inaccuracies in point of style will be overlooked, and if he has expressed himself so as to be understood, is all he aims at.

 $A_{\mathfrak{S}}$

As the Author understood that a number of the Coachmakers, on hearing of his intended publication, had declared their disapprobation of it in very pointed terms, and as he pretends not to any ability in his profession superior to that of other tradesmen, he was willing to submit his various statements to their consideration; and, with that view, wrote a Letter to twelve of those whom he considered as the principal in the trade, from whom, however, he did not receive any answer, but which, it is hoped, will sufficiently justify the Author with the Public from having the least intention to injure the fair trader.

COPY OF THE LETTER

ABOVE REFERRED TO.

SIR,

I TAKE the liberty of acquainting you, that I have completed for the press (which soon will be published) A Treatise on Carriages and Harness: But conceiving that this may be considered as an attempt to injure the trade, I can assure you I have no such intention; and, to satisfy you that I have not, I am ready to submit the different prices I mean to publish, to the consideration of any candid and respectable person whom the trade may chuse to nominate; and if I shall be satisfied that these prices are not sair both to the trade and the employer, I am willing they should be corrected.

I have fent this notice to twelve, whom I consider as the principal of the profession—and, if they chuse to appoint any one to meet me on the business, I have no doubt that every thing will be adjusted to the general satisfaction.

I am, Sir, &c.

(Signed) WILLIAM FELTON.

.

CONTENTS.

| Introdu | CTORY OBSER | VATIONS | 7 | - | Page Xvii |
|----------|-----------------|--------------|-------------------|---------|--------------|
| Buildin | è ∸ | _ | - | _ | 1 |
| Снар. І. | BODIES | - | - | • | 5 |
| | Chariot or Post | -Chaise Boo | ly | - | 8 |
| | Coach Body | | - | | 19 |
| | Landau or Lan | daulet Body | r | • | 22 |
| | Landaulet or D | emi-Landa | ı Body | - | 25 |
| .11 | , PHAETON, | CURRICI | LE, OR | CHAIS | E |
| | BODIES | • | - | - | 27 |
| | Gig Body | - | • | • | 29 |
| | Half-pannel or | Whiskey Bo | dy | - | 32 |
| | Value of | Bodies in th | neir nak e | d state | 34 |
| | | | | | CHAP. |

CONTENTS.

| AAP. III. FOUR-WHEELED CARRIAGES | | Page |
|---|------------------|------|
| Perch Carriage - | - | |
| Crane-neck Carriage - | - | 43 |
| | | 53 |
| IV. TWO-WHEELED CARRIAGES | | 58 |
| Price of Carriages - | ÷ | 65 |
| Carving—Observations - | - | 68 |
| V. IRON-WORK | - | 79 |
| Springs - • | ·_ | 71 |
| Coach and Chariot Springs | - | 73 |
| Double Springs | | 74 |
| Gig Springs | • | ib |
| Long-tail Phaeton Springs - | 1 ^m 1 | 75 |
| Scroll Spring | • | ib. |
| Grasshopper or Double Elbow Springs | | 76 |
| Single Elbow Spring . | 3 | ib |
| Loop Spring | - | 77 |
| French-horn Spring - | • | ib. |
| Worm or Spiral Spring . | • | 78 |
| Spring Jack | • | ib. |
| Price of Springs, &c. | | 79 |
| Axletrees - ? | - | 81 |
| Axletree-Boxes | - | 82 |
| Common Axletree and Box . | - | . 84 |
| Patent Anti-attrition Axletreee and Box | | 85 |
| Patent Cylinder Axletree and Box | - | 87 |
| New Pattern Cylinder Axletree and Box | | 89 |
| | | 3.7 |

| | CONTENTS. | x |
|------|--|------------|
| HAP. | New Pattern Axletree, with double Case Box | Page 90 |
| | Price of Axletrees | 92 |
| | Cranes | 94 |
| | Stays | 95 |
| | Plates | 98 |
| | Sockets or Caps | 101 |
| | Hoops and Clips | 102 |
| | Bolts, Nuts, and Screws | 103 |
| | Rings, Staples, Loops, and Shackles | 105 |
| | Joints and Props | 107 |
| | Steps | 108 |
| | VI. WHEELS | 109 |
| | The Patent, or Bent-Timber Wheel | 113 |
| | Price of Wheels | 114 |
| | Boots or Budgets | 115 |
| | Price of Boots and Budgets . | 119 |
| | VII. PLATFORMS, OR RAISED HIND AN | D |
| | FORE ENDS, AND BLOCKS | 120 |
| | Raifed Hind Ends, Pump Handles, and Sho | rt |
| | Blocks | 121 |
| | Raifed Fore Ends or Fore Blocks . | 122 |
| | Spring Blocks | ib. |
| | Cushions and Standards | 123 |
| | Price of Raised Hind and Fore Ends, &c. | 124 |
| | VIII. COACH-BOXES | 125 |
| | Standard Coach-Box | 126 |
| | Salisbury Coach-Box | ib. |
| | | Iron |


| | , | | | |
|-------|-------------------------|--------------------|-----------|-------|
| CHAP. | | | | Page |
| | Iron Coach-Box | - | • | 127 |
| | Travelling Coach-Box | | - | 128 |
| | Chaife Coach-Box | | | 129 |
| | The Coach-Box Seat a | and Cradle | • 1 | 130 |
| | Price of Coach-Bo | ixes, Seats, an | d Cradles | 131 |
| | TRIMMINGS . | | | 132 |
| | Price of Laces | • | • | 134 |
| | Fringes | 1. 3 | - | 135 |
| | Price of Fringes | • | • | 136 |
| | Holders and Strings | - | - | ib. |
| | Price of ditto | | _ | 1 39 |
| | IXTHE LININGS A | ND INSI D E | FURNIT | URE |
| | OF BODIES. | - | - ' | 140 |
| | Squabs, Curtain | s, Venetian-Bli | inds, &c. | |
| | Quantity of Materials t | ased for Lining | gs 4 | 150 |
| | Price of Linings | - | _ | 151 |
| | Price of Infide Fu | rniture . | | 152 |
| | X. HAMMERCLOTHS | 3 - | | 153 |
| | Oil-skin Hammercloths | _ | - | 154 |
| | Price of Hammerc | loths | - | 157 |
| | XI. PLATED, BRASS | , AND COM | POSITIO | N |
| | METAL FURNI | TURE FOR | BODIES | 159 |
| | Door Plates - | _ | _ | 160 |
| | Door Hinges . | | _ | ib. |
| | Door Locks and Handle | es - | _ | 161 |
| | Private I ocks - | _ | _ | ib. |
| | Dove-tailed Ketches | _ | _ | 162 |
| | | | | Glafs |
| | | | | ~ |

| CONTENTS. | | xii i |
|------------------------------------|--------|--------------|
| Glass Rollers = - | _ | Page 162 |
| Buttons or Studs | | |
| | - | 163 |
| Price of each - | | ib. |
| Plating | _ | 164 |
| Brass and Coloured Metal Furniture | | 166 |
| Mouldings or Beads - | | 167 |
| Price of Mouldings, and Scroll a | nd Tip | Or- |
| naments – | - | 169 |
| Frames | | ib. |
| Price of Frames | | 171 |
| Head Plates | | ib. |
| Price of Head Plates | - | 173 |
| Real and Sham Joints | | 174 |
| Price of Real and Sham Joints | - | 175 |
| Body Leops | | ib• |
| Price of Body Loops | | 176 |
| Pole Hook | | ib. |
| Price of Pole Hooks . | | 177 |
| Buckles | | ib. |
| Price of Buckles . | | 173 |
| Check-Brace Rings and Door-Handl | es | ib. |
| Price of Check-Brace Rings | | |
| Handles - | _ | 179 |
| Wheel Hoops | _ | ib. |
| Price of Wheel Hoops | _ | 180 |
| • | - | 1 80 |
| XII. LAMPS – – | - | 181 |
| Price of Lamps - | - | 183 |
| | R | eflectors |

CHAP.

| AP. Reflectors for | Lamps | - | 2 | Page 185 |
|--------------------|--------------|------------|----------|-------------|
| XIII. STEPS | - | _ | - | 187 |
| Infide Folding | r-Steps | _ | _ | ib. |
| Step-Plates an | - | _ | _ | 188 |
| Outside Chais | • | | _ | ib. |
| Hanging Step | • | _ | _ | 189 |
| Price of | | - | _ | ib. |
| XIV. PAINTI | NG, VAR | NISHING | , &c. | 191 |
| Ground Color | urs | _ | _ | 192 |
| Picking Out | - | _ | - | 193 |
| Varnishing | _ | | - | ib. |
| Japanning . | | - | - | 195 |
| Herald and O | rnament Pa | inting | - | ib. |
| Prices of | Painting Bo | dies and C | arriages | 200 |
| Prices of | Herald and | Ornament | Painting | 201 |
| XV. CHAISE H | HEADS, W | INGS, KN | EE-BOC | TS, |
| AND D | ASHING : | LEATHE | RS | 202 |
| Chaise Heads | _ | | _ | ib. |
| Wings | - | | - | 204 |
| Knee-Boots or | Aprons | _ | _ | 205 |
| Dashing or Sp | lashing Leas | thers | - | 206 |
| Price of | Heads, W | ings, Knee | -Boots a | nd |
| Dashin | g-Leathers | _ | - | 207 |
| XVI. BRACES | , POLE-PI | ECES, & | с. | 210 |
| Main Braces | _ | - | - | ib. |
| Collar Braces | - | - , | - | 2 I I |
| Check Braces | • | _ | • | ib. |
| | | | | Safe |

| | CONTENTS. | | xv |
|-------|---------------------------------|-------|------|
| CHAP. | | | Page |
| | Safe Braces | - | 212 |
| | Pole Pieces | - | ib. |
| | Price of Braces and Pole-Pieces | - | 213 |
| | XVII. TRAVELLING CONVENIES | NCIES | 215 |
| | Trunks | - | 216 |
| | Infide Straps and Laths - | - | ib. |
| | Trunk Covers | - | 217 |
| | Trunk Straps and Belts - | - | ib. |
| | Imperials | - | 218 |
| | Cap and Hat-Boxes - | - | 219 |
| | Wells | - | 220 |
| | Splinters, or Splinter-Bars | - | ib. |
| | Drag-Chains and Staff - | - | 221 |
| | Oiled Covers to the Body - | • | 222 |
| | Springs Cording - | - | ib. |
| | Tool Budget | | 223 |
| | Price of Travelling Requisites | - | 224 |
| | XVIII. HANGING OF BODIES | _ | 226 |



INTRODUCTION.

THE Art of COACHMAKING, within this last half century has arrived to a very high degree of perfection, with respect both to the beauty, strength, and elegance of the machine: the confequence has been, an increasing demand for that comfortable conveyance, which, besides its common utility, has now, in the higher circles of life, become a distinguishing mark of the taste and rank of the proprietor.

b

The

The superior excellence of English workmanship, in the construction of carriages, has not only been the occasion of a very great increase in their number among the inhabitants of this country, but the exportation of them to foreign nations, in time of peace, is become a considerable and profitable branch of British commerce.

The coach and coach-harness makers, though professions of a very different nature, are yet so connected and privileged by each other to follow either or both trades, that more than a third part of the present master coach-builders are in fact only harness-makers, whose judgment in the construction of a carriage can go little further than that of a shoemaker; yet these professors, aided and supported by the coachmakers, have always opposed, and still continue to oppose,

pose, every other tradesman concerned in the manufacture of the principal materials of which a carriage is composed, such as wheelwrights, smiths, painters, carvers, joiners, &c. either of whose judgment must far exceed that of harness-makers; and many of whom possess a knowledge little inferior to the professed builder himself.

But thus united, they strenuously oppose every new adventurer in the trade, though ever so well qualified, if not bred a harness or coachmaker, and connected with them in this association. They (the associators) have been pleased to dignify themselves with the title of *Brights*, and to bestow upon their rivals the opprobrious epithet of *Blacks*.

This conduct has an evident tendency to a monopoly, and, of consequence, is a b 2 discou-

discouragement to the ingenious and enterprising tradesman, whose talents might otherwise raise him to eminence in the profession.

The coachmaker, as is generally underflood, is no doubt the principal in the bufiness, being the person who makes the wood-work: but there are very few professions wherein a greater number of artifans are necessarily employed; fuch as those already mentioned, as well as several others. From the capacity of each of these to execute their work in a neat and fubstantial manner, the credit of the coachmaker principally arises: he ought therefore to be well acquainted with the theory of all the different branches appertaining to coach-building—for without fuch knowledge, he will prove but a fuperficial tradesman.

The gentlemen whose fituation in the world enables them to keep carriages, have hitherto been unavoidably deprived of the means of acquiring fuch a knowledge of the manner of building and repairing them, as would enable them to judge when any attempt is made to impose upon them, either in the original price charged for a new carriage, fuch as their fancy and inclination may lead them to make choice of, or in the necessary expence that may be requifite to repair the damages it may have fustained by time or accident. It is therefore intended to exhibit to public view, fuch a diffinct account, not only of the original price of the carriage, and the repairs that may be necessary, but also of the separate prices of the different component parts thereof, as will enable any person effectually to detect or guard against imposition. It is therefore prefumed, that this Treatife

b 3 will

will be of equal advantage to the gentleman who builds a carriage, as the House-builder's Price-book has, by experience proved to be to him who builds a house; and as there are many more gentlemen who amuse themselves in getting carriages built than in building houses, the utility of this Treatife will be more general. For if a gentleman wishes to contract with the builder, for a carriage fuitable to his own taste, in elegance, beauty, and convenience, he will now, by attending to the prices here given, have it in his power to afcertain the price he should allow, without the least risk of being imposed upon.

It frequently happens, that gentlemen, when they get a new carriage built, or have their old one repaired, are difappointed both in the appearance and conveniencies

veniencies of it. This arifes from the orders not being given in terms fufficiently explicit; an inconvenience that will be effectually removed by the Glossary, and an attentive observation of the Plates given in this Treatise; and the tradesman can have no excuse for not excuting his orders agreeable to the directions of his employer.

Another unpleasant circumstance, arifing from gentlemen not being previously able to stipulate for a certain price, is, that when the bill is presented, though the prices should be fairly charged, yet they are apt to conceive themselves imposed upon, as the amount may exceed what they expected. This frequently occasions litigations at law; and those who may pay their bills without resorting to this disagreeable method, yet retain, though perhaps erroneously, an opinion

that the prices are exorbitant; the confequence is, the tradefman fuffers in his reputation, and, perhaps, lofes his cuftomer.

Carriages frequently get out of repair, from the ignorance or inattention of the coachman, whose peculiar province it is to watch over the least injury the carriage may sustain, and, by an immediate application of the proper remedy, to prevent the extraordinary expence that must ensue, by suffering the injury to remain for any considerable space of time unrepaired; besides, many gentlemen are imposed upon by the misrepresentations of their coachmen, who too commonly attribute the consequence of their own neglect to the insufficiency of the carriage.

A practice has been introduced, and for a long time continued, that the gentlemen

tlemen of the whip receive douceurs from the tradefmen employed in building or repairing of carriages, no doubt with the original intention of encouraging the coachman to take good care of the carriage, and preferve his interest with his employer. It is very likely, the zeal and activity of the coachman will, in a great degree, be proportionate to the encouragement given him: very extravagant expectations are formed by many; which, if not complied with, are fure to draw the refentment of the disappointed coachman upon the tradefman; and, if complied with, he has no other method of reimbursing himself for this very unfair transaction, than by charging an exorbitant price for his workmanship; so that ultimately his employer fuffers a manifest injury.

If the coachman be honest, attentive to his master's interest, and a tolerable judge of his bufinefs, he will difcover when any repair is necessary; and, in some measure, to what extent that repair ought to be carried; but, if fwayed by finister motives, and the tradefman should happen to be of the fame complexion, a wide field opens for collusion between the two, and the proprietor is fure of being egregioufly imposed upon; especially, as coachmakers' bills are generally given in technical terms, not understood by their employers. However, the Gloffary annexed will give a full explanation of them, and enable the proprietor to detect any fraud attempted to be put upon him by this collusion.

It is also an important part of the coachman's duty, to be careful in preserving the strength and beauty of the carriage under

under his care. That his master may be enabled to judge whether or not he executes this part of his duty in a proper manner, the time a carriage should last, and the expences for repairing it, are afcertained; and, that it may not proceed from ignorance, particular DIRECTIONS will be given in this Treatife, how the preservatives for the different parts of the carriage are to be applied, fo as effectually to prevent damage by the ignorance, or imposition by the artifice, of the coachman; and that, without a gentleman descending, in the least degree, to any thing unbecoming his fituation in life.

This Treatife is not intended, nor can it, by any means, injure the fair and honest trader, but will rather be of advantage to him, in so far as he may charge such prices as are fair and reasonable, without the the risk of suspicion; and his employer will always have it in his power to have recourse to a regular fair-stated price, either for building or repairing. It will, however, prove an effectual check upon the fraudulent and designing, by whom the Author expects to be calumniated.

It often happens that tradefmen, in straitened circumstances, are induced, for prompt payment, to work upon very low terms, and even, upon urgent occasions, are tempted to perform work at a losing price; while others, whose circumstances enable them to give long credit, charge very extravagant prices on that account. A comparison, therefore, of the different prices charged by two tradesmen, under these circumstances, might mislead a superficial observer; but a proper attention to the charges that are made, under the circumstances alluded to, will enable

enable the proprietor to form a proper judgment, upon the whole, whether he is fairly charged; the length of credit being a material object in varying the charge that must be considered.

There is little doubt but exceptions will be taken to the prices and regulations here laid down, by fome tradefmen who may refuse to abide by them; but gentlemen will be relieved from this difficulty, as there are many respectable tradesmen who will be very happy to be employed upon the terms, which are fuch as will enable them to pay a liberal price to every artificer concerned in the business. and to live respectably themselves; it must necessarily be presumed, that the author is well warranted in his calculations, as it involves his own interest, as well as that of others of the same profession, and who, for prompt payment, can afford

afford a discount of five per cent, at least.

It may happen, that defigning tradefmen, when they find they can so easily be detected in any overcharge they make, in order to elude detection, may give other names than those commonly used in the Trade (and of which an explanation is given in the Glossary annexed) to some of the articles charged in their bill; in such cases, gentlemen may have recourse to any tradesman in whom they can conside; or to the Author of this Treatise, who will be very happy to receive any commands the public may please to fayour him with.

ERRATA

Omitted in Page 158.

Oil-skin hammercloth

| Common | Painted | Patent | L. s. d. | L.



TREATISE, &c.

ON BUILDING OF CARRIAGES.

THAT carriages should always be built adapted to the different places for which they are destined, is a rule invariably necessary to be attended to, for town, country, or continent; not, however, to such extremity as to prevent their use in either situation, but to accommodate them as nearly as possible to each, as a much greater stress is laid upon the carriage in drawing over stones and channels, than on a smooth road. This makes it absolutely necessary to build stronger for the town, than if intended

for the country only, owing to the general goodness of our roads: it is also necessary to build stronger for the continent than even for the town, as the badness of their roads obliges them to use fix horses to what, on a well-made road, two would draw with equal facility.

The construction of every carriage should be as light as the nature of the place it is destined for, and its necessary work, will possibly admit; it is folly in the extreme to add a constant oppression, by additional weight to the horses, as the pleasure of conveyance arises from expedition and ease, which cannot be essentially in a cumbersome, heavy carriage, besides the unpleasant sensation of toiling the cattle unnecessarily.

With regard to accelerating the motion of carriages by mechanical powers, nothing new has yet been effected worth much notice. However fanguine the inventors of those wheel-boxes, for which they have obtained patents, may be, the only advantage, superior to the common, is their containing oil; which will be more fully noticed in its place. A light carriage and sleet horses exceed every invention of this kind.

A false opinion pervades the mind of many people, which is, to build strong, regarding the durability of the carriage in preference to the preservation of the horses. Superior strength is effected only by addition in weight of materials;

and many builders, regardless of any thing but their own credit, are ever imposing heavy durable work, by which they establish to themselves the character of substantial, good workmen.

The principal merit lies in building as light as possible, yet so as sufficiently to secure from danger; what a light carriage may lose by wearing a shorter time than a heavy one, is more than compensated by the preservation of the cattle. It is also reasonable to suppose, that the heavier the carriage is, the greater the wear will be on the wheels, and a consequent loss thereby.

Although, in the Glossary, the technical terms that are made use of by the coachmaker are explained, yet this Treatise will be much assisted by a descriptive representation on plates—1st, of the naked framings, or skeletons; 2dly, of the materials with which they are finished; 3dly, of the articles for convenience occasionally used; and 4thly, of the carriage in the finished state.

As it would be too prolix to represent the great number of carriages that are finished in so many different ways, it will be sufficient to describe two of each sort, according to the present mode that carriages are built—representing, first, the timbers, or skeleton, thereof, for information concerning the different parts, regulated to a half-inch scale, reckoning a half-inch to the foot.

One circumflance, unless particularly noticed, will tend much to perplex in reading this Treatife, viz. the meaning and application of the word Carriage. In the usual meaning of the word among coachmakers, it is the lower fystem, on which the body, containing the paffengers, is fixed or fuspended, and to which the wheels are placed: though, fpeaking generally of coaches, chariots, phaetons, &c. they are properly called carriages of fuch descriptions; but as the word Carriage will be frequently used in both fenses, that which partially fignifies the lower fystem only, will be printed in Italics; that in the general meaning of the word, in common letter with the rest. As all forts of carriages are divided into two parts, viz. Bodies and Carriages, they will be treated of feparately—beginning, first, with the timber-work, which is the entire province of the coachmaker, and on which a great dependence lies, as to the fufficiency of workmanship.

CHAP. I.

ON BODIES IN GENERAL.

THERE are few mechanical structures executed with a greater nicety than this, it being the receptacle of paffengers. The principal attention of the proprietor is fixed on the proper finishing of this part, so as best to answer the purposes of convenience and shew. The form of structure depends much on fancy; the fize is proportioned to the intention of its use, and regulated by the width of the feat and the height of the roof; and the finishing executed agreeable to the conditions of contract. Its timbers for the framings should be of a particularly dry ash, executed with great exactness through the whole; the pannels are of a foft, straight-grained mahogany, fmoothed to a fine furface, and fitted or fixed in prepared grooves, or bradded on the furfaces of the framing; the infides are well fecured by glueing, blockings, and canvafs, to the pannels; the roof and lining, or inner parts, are made of deal boardings.

Вз

As no parts of the framing of the body, if well executed, are likely to fail by use, a reparation, in consequence of bruises and other accidents, is all that is to be expected. The pannels generally suffer most injury, either from excessive heat, or bad quality of timber; and great attention is required in selecting good boards for this purpose, which, if not extraordinarily dry, are suffer to fail, by drawing from the grooves, bulging, or cracking, if confined; but though the timbers are good, if the carriage is exposed to any excess of hot weather, it is a great chance but they will sly; but no discredit ought to attach to the builder from that circumstance.

The first summer a carriage is used will prove the sufficiency of the pannels. So soon as they begin to start from the grooves, as they mostly will in some degree, the builder should examine, and relieve them, where confined, to prevent cracking. A little drawing from the grooves is to be expected, and is of no material consequence; but if they crack, it will always be a visible slaw.

As fufficient room in the body makes the feats comfortable, it should be the first object; and the width of the body ought to be in proportion to the number it is meant to contain. Open bodies have this advantage, that three can fit with tolerable ease on the same length of seat as would only

only accommodate two in a confined one. A fullfized feat for a close body to contain three, is from four feet to four feet one or two inches; that of an open body, from three feet four, to three This fize is fufficient for feet five or fix inches. two in the close, and from two feet seven inches, to two feet eight or ten inches, in the open bodies. The width acrofs the feats is never regular, as the shape of the body proportions it: but as the usual fize of both close and open is from fourteen to eighteen inches, the height of the feat from the bottom is, in general, fourteen inches; and from the feat upwards, to the roof, from three feet fix inches, to three feet nine inches; the cushions not included.

For the advantage of height, it frequently becomes convenient to make the feat moveable. This is only necessary to give freedom to extraordinary head-dresses. Few people rise above three feet from the feat; fo that, allowing two inches for the cushions, there is left in the clear, without the head dress, from four to seven inches.

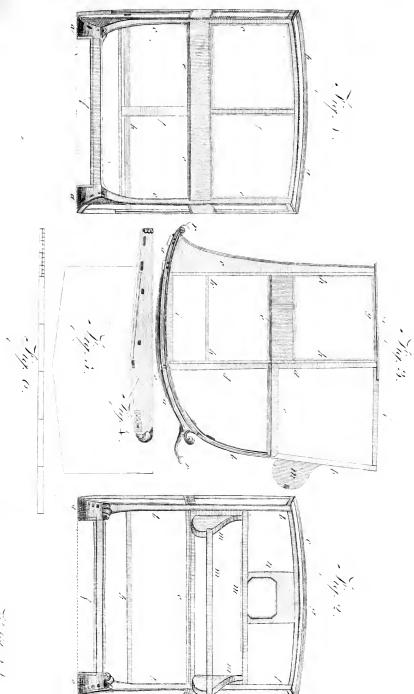
As the intention of its use should regulate the fize of the body, fo should the fize of the body the strength and weight of the carriage; and it is for want of attention to this particular, that the absurdity of a heavy carriage to a small body, and a light carriage to a large one, may be fre-B 4 quently

quently observed: the consequence, besides the appearance, is, that the heavy body sooner injures the light carriage, while, on the other hand, the heavy carriage is an unnecessary incumbrance. In this the builder's judgment must regulate him, agreeable to the fize of the body, which should only be contracted end-ways, by which the side view, so essential to the beauty of the carriage, is preserved.


SECT. 1.

A CHARIOT OR POST-CHAISE BODY.

THESE bodies differ not in the least from each other. The occasion for their use only alters their name: by the addition of a coach-box to the carriage part, they are called Chariots; the post-chaise being intended for road-work, and the chariot for town use. If intended for post-work only, the materials are somewhat lighter than those of a town carriage; but, when alternately used, sufficiency must be observed. The width of the seat, as before observed, regulates the size or strength of the body. The framings are not required so strong for one or two, as for three persons. If generally used for three, the length of the seat should be from sour feet to



Willam 21



four feet one or two inches; but if only for a third paffenger occasionally, three feet eight inches will be sufficient, with a feat to draw out from the centre. The fize might be reduced, but the appearance would be hurt by it, as a sull body looks best.

In this fort of bodies, a greater width is allowed for the front than for the back of the feat, to make it more commodious for the elbows; and the door lights, or windows, are frequently contracted on the feat-fide, that passengers may be more secure from outward observation, and, at the same time, have a sufficient view from within. The advantage of lightness, also, renders these bodies preserable to any other; but the mode of sinishing them depends more upon fancy than others.

To many of the readers of this work, it may be unnecessary to give such a description of the method of framing. To others, more curious, and particularly to those of the trade who are not sufficiently informed, it may prove of no small advantage. As the representations on the plates are drawn to an accurate scale, it would be superfluous to mention any thing surther of the sizes. That which has already been given concerning the seats, &c. for the inside, is presumed sufficient for general notice. Every part of the framing is distinguished by name; and the letters against

each will be a reference to the different descriptions afterwards given.

Fig. 1, 2, and 3, are the front, back, and fide views, shewing the joints, and the method of framing the separate timbers, previous to putting in the pannels or boardings.

Fig. 4. is the top, or inside representation of the main timber or bottom side-piece, which likewise shews the side-cant, also the grooves and mortices, in which the other timbers are fixed.

Fig. 5, exhibits the angle lines of the body.

Fig. 6, is a half-inch scale of the whole reprefentation.

- A. The bottom fide, which is the effential or main timber of the whole, as all the rest principally depend on it. It is of a compass make, and forms the bottom line. In it are the standing corner, and fore pillars tenoned, and the steps are bolted on the top. The bottom boards are confined hereto by the affistance of a rocker, which is sirmly fixed to the inside. It is also rabbetted from the fore to the standing pillar, for the bottom of the door to lap in, and grooved from the standing to the corner pillars to receive the pannels. The ends are mostly ornamented with a scroll; but sometimes, according to fashion, are lest equal with the joints, shewing no ornament.
- B. The corner pillar, is compassed on the lower part, and forms the main line or sweep of the body,

body. It is fpliced or tenoned in the bottom fide, grooved in the fide and back from the bottom joint to the middle rails to receive the pannels, morticed at the middle and top to receive the middle and quarter-rails, rabbetted between each for the quarter-boardings, or reduced, if meant for pannels, to lap thereon.

C. The fore pillar, is tenoned also in the bottom side with a double tenon. It entirely shapes the front; and, sideways, it forms a pannel, ten inches at bottom, diminishing upwards. The original surface is sunk, leaving a moulding only at the corner: on this pillar the door hangs, where it is rabbetted to keep out the air. The inside is boxed, or grooved, in separate partitions, for the glasses, shutters, &c. to slide in; morticed in the middle and top for the front top and middle rails, and grooved in front for the pannels.

D. The standing, or perpendicular pillar, tenoned in the bottom side and top rails, is one of the main pillars of the body for strength. It supports the roof in the middle, is rabbetted on the inside for the shutting side of the door, reduced at the lower part for the side or quarter pannels to lap on, which are fixed by bradding thereto. The upper part from the middle is propared the same way as the upper part of the corner pillars; and in this the seat-rails are also tenoned.

E. The middle rails, which divide the pannels from the upper quarters, are grooved on the bottom edge to receive the pannels, and rabbetted on the top for the boarding or pannels. They are diffinguished by the fituation in which they are placed; those on the fide, by elbow rails; those in the doors, by middle door rails; and those in the front and back, by back and front rails: the elbow rails only are lapped, and that in the standing pillars; the others are all tenoned in the different pillars. Those rails which form the bottom of the light, or windows, have a fmall fence referved behind, over which the glasses, &c. are placed when up, and prevents water from paffing into the grooves: they are also left broad, and funk from the original furface, leaving a moulding on the top and bottom of the outer edges, forming a distinct pannel, on which mostly the crests are painted; these are frequently called door-flyles.

F. The two bottom bars, are the most effential end-framings, and are tenoned in the ends and the bottom sides; the hind one is rabbetted on the top edge, to receive the pannel, which is secured to it by a batten nailed on the inside; the bottom is grooved to receive the boardings, which also are nailed to it; it divides the pannel from the bottom, and is moulded on the outside. The

fore

fore bar is left level with the bottom furface of the groove in the fore pillar, that the pannel may be bradded on it; a moulding, or batten, is put upon the pannel, fo as to form or imitate the rest of the framings; the bottom is rabbetted for the boardings, which are also nailed therein.

G. The roof-rails are compassed to the intended shape of the roof, and are denominated as follows: those on the fides are called top quarterrails, which are tenoned in the corner and flanding pillars, rabbetted also on the bottom edges for the boarding or pannels; the door-case rails are what form the top casing to the door, morticed on the flanding pillars, and its whole fubflance lapped fome length on the quarter-rails, to which they are strongly screwed. The back and front roof-rails are properly fo called: the back-rail is tenoned in the corner pillars, and rabbetted at the bottom edge for the boardings or pannel; the rabbet in the middle is funk deeper, to receive the board for the octagon or back light, which is made therein. The front roof-rail is tenoned in the fore pillars, and is a framing for the light, the middle of which is deeply grooved out from the bottom, which receives the top of the glass frames and shutters when put up; this, with the doorcase rails, has cornice-pieces nailed on, after the leather on the roof is fixed, which conveys the water from the lights or windows.

H. The door pillars, of a separate framing from the body, morticed at the two ends and middle for the rails; the one fide is grooved in separate partitions, for the glaffes and flutters to flide in; the other fide is rabbetted, to answer the rabbets of the standing pillars, as they shut in each other, and, thus formed, exclude both water and air; the outlides, from the bottom of the middle rails downwards, are reduced to the thickness of the moulding and pannel, the same as the standing pillars, as upon the door pillars the pannel is fixed, and a brass plate is screwed to the fide of each with a double rabbet: the one laps on the door pannel, the other on the quarter pannel, and rifes a little above their furface; those pillars are hung with three brass or iron hinges on the fore pillars, and have a box-lock fixed on the opposite pillar, which bolts in the standing pillar; the insides of the door pillars are rabbetted to receive the boardings, which form a case for the glasses, &c.

I. The door top and bottom rails, are tenoned in the door pillars; the top rail, with the addition of an infide piece, forms a top groove for the glass, &c.; the bottom is framed level with the reduced surface of the door pillar, for the pannel to brad against; it is sitted in the large rabbet of the bottom side; and on the bottom is

fixed a fingle rabbetted plate, which laps upon, and preserves the pannels.

K. The fore and back feat-rails; the fore feat-rail is tenoned in the standing pillars; the back one is lapped, and screwed on the corner pillar, on a level with each other; on these the boards are nailed which form the seat.

L. The front or middle pillar, lapped and ferewed on the middle and top rails, and is grooved the same way as the side of the fore pillars, with partitions for the glasses, &c.

M. The fword-case, so called from its length and convenience for carrying swords or sticks, and, on account of its prominence from the back, is sometimes called a boodge; the ends are made of thick boards, shaped as described, and screwed on the sides of the corner pillars: on the upper part is a rail fixed in the back of the corner pillars, for the boarding to nail against; to which also the octagon-piece is fixed: a rail or batten crosses the two projections, to strengthen the board on the bend.

N. The back-light piece, which is a thick board, out of which the back-light is formed in a fquare, an octagon, or oval-shape, which is rabbetted for the glass, and, on the edges, for the boards, screwed in the two uppermost rails.

O. The rockers, are two strong boards firmly screwed or nailed to the inner part of the bot-

tom fide piece, from which it descends farthest in the middle, and the descent gradually diminishes to both the extremities: on the bottom of these rockers the bottom boards are nailed; their use is to give depth from the seat, without affecting the external appearance of the body.

- P. The compass-rails, called hoop-sticks, five or fix in number, shaped to the intended form of the roof, and screwed on the top of the side roof-rails; on these the roof-boards are nailed.
- Q. The rest-piece for the glasses, on which they fall when let down; they are screwed at the bottom of the grooves, and against which the lining-boards are nailed.
- R. The body-loops, which are of iron-work, are fixed on the bottom fide-ends with bolts or fcrews, by which the whole body is supported by the braces.

This is the complete frame-work of a chariot or post-chaise body. The following description is of the body complete, with its pannels and boardings; but as the upper parts are variously finished, it will be necessary to make some obfervations on the difference.

The upper parts, except the roofs, are generally called upper quarters, that is, fide and back quarters. The usual mode of finishing these, is by filling the vacancy with deal boardings, firmly battened

battened on the infide, and covering the furface with leather, tightly strained on, and nailed at the infide edges; over which a moulding goes, and is sewed at the outside edges, making a welt, or is nailed in a prepared rabbet, and covered also with mouldings. Other quarters have the vacancy, the pillars, and rails, covered with a pannel or mahogany board, finely smoothed on the outside. The leathered surface is the most secure: the pannel surface look and the strain but the brads, with which they are contined, and the other nailings of the head-plates, mouldings, &c. occasion them frequently to split.

The fword-case is prepared in the same manner as the quarters, either with a leather or mahogany surface.

As the prefent is an improved method of putting in the lower fide pannels in a rounded form, they are thus represented. It adds confiderably to the fullness of the fide, and exhibits the painting thereon to a much greater advantage: this is done by the door and standing pillars being left full on the outsides, and reduced by rounding them towards the bottom.

The infide work, where the glaffes are contained in the front and doors, is only lined or cafed with boardings, and nailed in rabbets on those pillars which form the lights or windows: the other infide work is battening, blocking, and

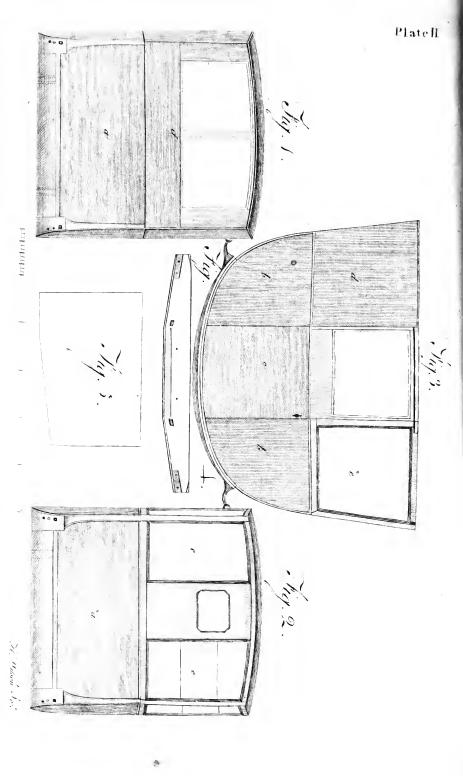
Vor. I. C glueing

glueing of canvass, along the edges, and across the grain of the pannels, which glueing very much preserves and strengthens them. The blocking is also a material affistance to the strength, which is done by a half-square, cut across, or angle-ways, cutting it also in short lengths, and glueing the square sides against the pannel and its framing.

The battens are long, thin pieces of board, placed across the grain of the wood, bradded, or fecured by blocks, or canvass, in order to strengthen or support those parts to which they are applied.

The infide work, after being thus finished, should be immediately painted all over, except the seats, and in particular the door and front pannels, before the lining-boards are fixed in, so as to expose no timber to the air uncovered with paint, as the air materially affects it, particularly the wide boards, or pannels, as they swell in wet, and shrink in dry, seasons: a proper attention, in this particular, is indispensably necessary.





SECT. 2.

ON COACH BODIES.

THE accommodation in this body makes it more convenient for large families, being, for the most part, capable of holding six persons occasionally; but as the fize of the body affects the weight of the whole machine, the proprietor has only to proportion it to the number he wishes it to contain; the difference of this from the chariot is only in the length, by the addition of a feat fide; and as every part of the framing bears the same name in both, it is unnecessary to repeat it, but only to observe, that the coach has no fore pillar as the chariot has.

PLATE II.

Fig. 1, 2, and 3, shew the two ends, or front and back, and the fide view of a coach or chariot body, with its pannels, or boardings, in the framing, and the usual method of placing the grain of the wood. The lower pannels are all fixed in grooves; the upper pannels, or boardings, are bradded on the flat furface, or in prepared rabbets: the fword-case, being an addition depending on choice only, is omitted in this representation, for the purpose of shewing the different methods of framing.

Fig. 1, is the fore end, flewing the method of

pannelling the quarters; and

Fig. 2, the hind parts of the body, shewing the method of boarding the quarters. The one side of the back is left with the vacancy, on purpose to shew the rabbets for the boardings; and the other side represented with the boardings nailed in the rabbets.

Fig. 3, is the fide view, shewing the upper quarters, the one end boarded, and the other pannelled.

Fig. 4, is the top view of the bottom fidepiece, shewing the mortices for the standing pillars, the rabbet for the door bottom and the end grooves, wherein the corner pillars are spliced.

Fig. 5, is the half angle of the fide, shewing one-fourth of the fize within the body, divided at half the extent of the fide and ends.

- A. The two end pannels, which are diffinguished into back and fore; the grain of the wood they are composed of is placed length-ways, and is bent by a process of heating by fire.
- B. The quarter pannels, fixed in the grooves of the bottom fide corner-pillars and clbow rail, and bradded on the standing pillars.

C. The

- C. The door pannels, fixed in the grooves of the middle door rails, or styles, bradded on the door pillars and door bottom; on which also small brass mouldings are lapped, which screw on to the sides and bottom of the door.
- D. The upper pannels, bradded on to the upper parts of the corner and standing pillars, and to the elbow and top quarter rails, which are rabbetted down to the substance of the pannel, within about half an inch of the outer edges; the mouldings are afterwards fixed over the joints.
- E. The upper quarters, boarded for the purpose of being covered with leather: the pillars and rails are rabbetted about half an inch on the inside edges, for the deal boards to be nailed in.
- F. The bottom, which is of strong deal boarding, nailed across to the rockers, and are tongued in each other to exclude the air.
- G. The battens, made of wood or thin iron plates, which cross the boards, and are nailed also to the two bottom bars.
- H. The roof boardings, which are of thin deals, nailed the long way of the body, and across the hoop-sticks, to which they are also nailed, and prepared smooth for the leather.


SECT. 3.

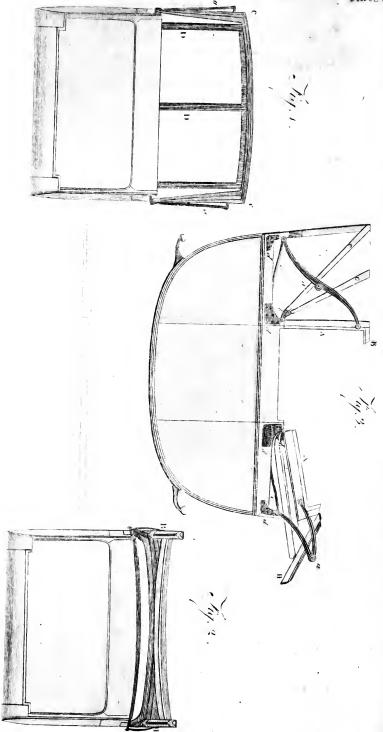
LANDAU, OR LANDAULET, BODIES.

THESE kinds of bodies differ nothing in shape from those last mentioned. The landau is the coach, the landaulet the chariot form; so called from the method of opening at the top, which gives the advantage of air and view to the passengers. The top of the whole, from the middle, throws open at pleasure.

These bodies not being assisted by the connected strength of the upper framings, it becomes necessary to make the lower parts of stronger materials, and even to be assisted with strong iron-work, which so increases their weight as to make them objectionable; and this, together with their expence, has almost annihilated the use of them.

The upper parts of these bodies lose much of their appearance, in comparison with those of fixed roofs, as they are covered with loofe, oiled leather; that cannot be japanned, and, by being exposed to the weather, contract, and look ill, after being a little time in use; and, now that almost every gentleman is master of the whip, other open carriages are substituted in their place. Many persons, however, are yet partial





M. 11/4 11.1.

partial to those carriages; for the information of whom, therefore, an exact representation of them is here exhibited. The difference, except in the additional strength of timbers, is only from the middle rails upward, to which height the doors only open; but as mistakes might frequently happen by attempting to open the doors with the glass or shutters up, it is usual to add a springbolt on that side of the door which shuts; so that when either the glass or shutter is up, it cannot possibly be opened.

PLATE III.


LANDAU BODY.

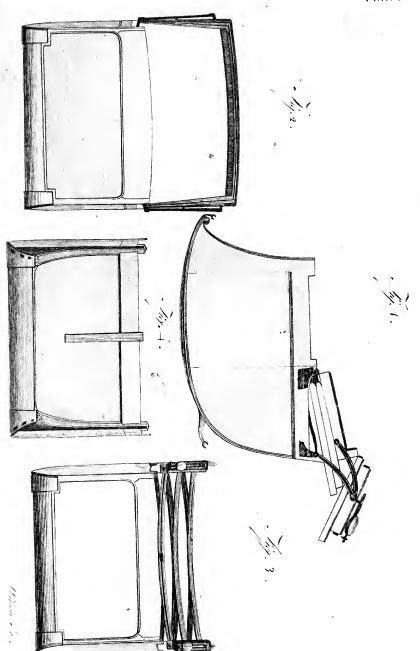
Fig. 1, 2, and 3, the front, fide, and back views of a landau; the front part shewing the head when fixed, and the back shewing it when down, with the iron-work on, and the usual method of framing these forts of bodies. The woodwork is described on the plates by capitals, the iron-work by small letters.

A. The standing pillar, which, above the joint, forms the door and standing pillar in one solid piece, and framed in the top rails, to which the sixture for the joint at the top is made fast.

C 4 B. The

- B. The door-case and door-top rails, imitated in one piece: it is strongly framed to the standing pillar, and divided in two places; between them the joints towards the front are secured with a double angle, so that, when shut, they shall not shift from each other.
- C. The expanding timbers, or hoops, which fupport the leather, are fixed to the neck-plates, and fupported by a strong Manchester tape, called web: the front and back hoop-sticks are formed of the front and back top-rails: there are four hoop-sticks to the middle, or over the doorlights, fixed on the top-rails, two of which unite at the opening joints, on which the fasteners are fixed, to confine the head when up.
- D. The front-light pillars, which fall with the rest of the fore-end, jointed as described.
- a. The iron-joints, which are mostly plated with filver, and fixed on props.
- b. The neck-plates, by which the head is fixed up or let down, firmly ferewed to the flats, and by which the hoops expand.
- c. The flay, which strengthens the side of the body against the strain of the joint.
- d. The plates fixed across the joints of the elbow-rails and pillars, to strengthem them.





LANDAULET, OR DEMI-LANDAU BODY.

THE difference of this body from that of the landau is very simple: it has no division on the roof, but opens all from the fore part, and throws down behind; whereas the other has two, and opens nearly in the middle of the roof. The usual method of opening these landaulet bodies, is to throw up the roof from the front, and to turn it backwards, throwing the front part forwards; but in this case, the lamps must always be taken off, and laid by.

A better method is to fix the joint on the top, instead of the middle of the fore pillar, and to turn it up on the inside of the top-case rails, which it turns back upon, and falls with the roof, preserving the lamps undisturbed, as represented in the plate. The description—the former chapter explains what further is necessary to be known in this, which, assisted by the following representation, will prove sufficient information concerning the demi-landau.

PLATE IV.

Four views of the demi-landau, being an addition of a back, which it represents when up, and

and which also serves for the landau back, the former plate only shewing the back when down.

Fig. 1, The fide view, flewing the method by which the roof is turned back, with the lamps on.

Fig. 2, The back, with a fixed top.

Fig. 3, The back, with the top struck down.

Fig. 4, The front, when the top is struck back, with the middle pillars, or partition-piece, turned on the front, which is prevented from touching the pannel by the knuckle of the hinge.

CHAP.

CHAP. II.

PHAETON, CURRICLE, OR CHAISE BODIES.

THESE bodies have a great variety of forms, and are distinguished by their shape, of which the principal are, the step-piece, the tub-bottom, the chair-back, or the half-pannelled bodies: and the carriage, with which they are respectively connected, is called partly by their names, such as the step-piece phaeton, the tub-bottom chaise, the chair-back curricle, or the half-pannel whiskey carriage, &c.

In these open bodies, no one general rule is obferved in building, they being mostly formed to the fancy of the proprietor. Those intended for one-horse carriages are, for the most part, light; the length of the seat is generally adapted for two persons only: those for two-horse carriages are generally built of somewhat stronger timbers, and are more roomy.—The method of hanging these bodies depends much on fancy, or a conception of ease; and some bodies are not hung at all, but fixed on the shafts of their carriage, depending entirely for their ease on the springs which are fixed underneath.

Meads to those open bodies are exceedingly convenient in this changeable climate. Some are permanently fixed, and others are made to take off occasionally: but the addition to their weight, and the expence of the heads, frequently render them objectionable, particularly to the very light fort of carriages; in phaetons or curricles, however, drawn by two horses, the objection of weight is done away by the sufficient power of draught.

It would be superstuous here to represent, in the skeleton framing, the great variety of these kinds of bodies. Their different forms are all represented in their finished state in the second volume of this work; and as there is a great similarity in the method of framing them, a representation of two, in which the greatest difference lies, will be sufficient for the whole—the one, a chair-back body, for gig or curricle, which hangs by braces—the other, a simple, half-pannel whiskey, which sixes on the shafts. The former is represented with a head, and the latter with wings only: the head is also represented in the two shapes in which they are used, viz. the square, and the round, or waggon-top form.

The framing, the pannels, and the infide work, are all prepared and fixed to each other in nearly the fame manner as the bodies last described, only

only lefs, and differently shaped: the separate parts of the framing are also called by the same name, agreeable to their situations.

SECT. 1.

THE GIG BODY.

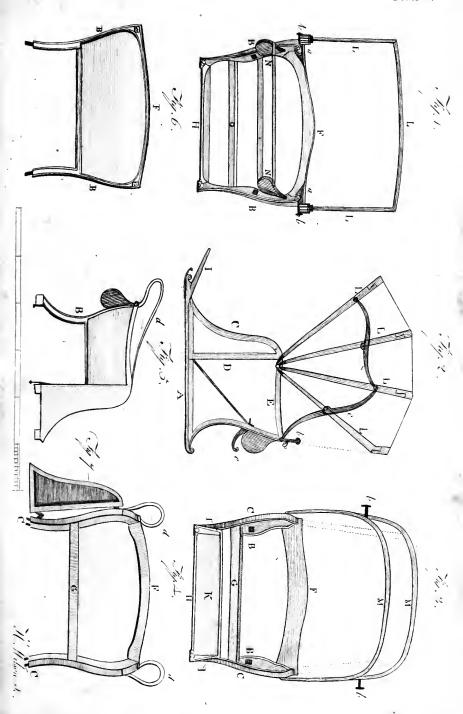
THIS kind of body is principally used on a curricle or handsome chaife carriage. The hind loops are fixed through the middle back of the corner pillars, by which it hangs: the method of hanging at the fore part varies, according to the fancy of the builder, or the fituation of the body. The fide pannels may entirely fill the space between the two pillars; but, agreeable to the prefent mode of building, the fide is divided at the standing pillar by a door, or an imitation thereof, preferving the same shape; but, in either case, whether sham or real door, it projects above the furface of the pannel. The fize of the body varies according to the purpofes for which it is intended, but, in general, measures from two feet ten inches to three feet two inches on the feat.

PLATE V.

Fig. 1, 2, and 3, The front, back, and side view of a gig body, in the framing only.

- A. The bottom fide, in which is framed the pillars and brackets.
- B. The corner pillars, left with a fwell to flrengthen and support the loop by which the body hangs, tenoned in the top or elbow rails, and bottom side.
- C. The fore pillar, tenoned in the bottom fide, and lapped in the elbow rails.
- D. The standing pillar, tenoned in the bottom fide and elbow rails.
- E. The elbow rails, morticed on the corner and flanding pillar, and lapped on the fore pillar; on these rails the wings and head are fixed to the side.
- F. The back rail, tenoned in the corner pillar, and lapped on the elbow rail, to which it is fcrewed: on this the pannel brads, and the back of the head is fixed.
- G. The front and back feat rails, forewed on the corner pillar, and tenoned in the standing pillar.
- H. The bottom bars, tenoned in the bottom fide: the pannel brads on the hind one, and the foot-board laps on the fore one, to which it is forewed.

I. The





- I. The brackets, tenoned in the ends of the bottom fides: their use is to support the footboard, in which it is grooved, and screwed from the outside.
- K. The foot-board, fixed in the brackets and on the bottom bar.
- L. The flats and hoop-sticks, or the timberwork for a square head to support the leather. The side-pieces are called slats, which are separated and fixed by iron-work, and hung on a centre pin, or bolt, to the elbow-rails. The top or roof pieces are called hoop-sticks, which are lapped, nailed, and securely canvassed to the slats, and are placed at proper distances from each other, by means of strong Manchester tape, called girth-webbing, which is nailed to the back rails and to each hoop-stick. On the outsides of the front and third slat, the fixtures or props for the joints are screwed, by means of which the head is put up or let down.
- M. The round or waggon-shaped head, the hoop-sticks and slats of which are more curved, are lapped in each other, screwed, and canvassed firmly together: their use and manner of operation is exactly the same as the square heads, of which this, at present, takes the precedence in point of fashion.
- N. The fword-case, made the same as the one described in Plate 1.

SECT. 2.

HALF-PANNEL OR WHISKEY BODIES.

HALF-pannel bodies are frequently of the fame shape as the whole, only the pannels terminate at the seat rail. Lightness in the appearance is the reason for making bodies in this manner, which is seldom made to those of any other shape but that of the tub-bottom. The only difference in these bodies, is their having middle rails framed in the pillars for the pannels to be fixed into, and from the middle rails are open; the bottom-sides, the hind-bar, and pillars, from the middle, are moulded all round, to lighten their appearance.

The common half pannel bodies are those framed on the shafts or timbers of the carriage, and have no bottom-sides or foot-board thereto, the foot-boards being fixed to the same timbers or shafts as the body, and are simply framed, as described in Plate 5, Fig. 4, 5, and 6, being the front, back, and side views of a half-pannel whiskey, or chair, with the pannels in the framings, and without a sword-case.

If any of those bodies are made with real doors to open, the fore pillars are not framed to the elbow-rail or bottom-side, but to an additional side-

piece, which hangs by hinges upon the standing pillar, having a piece framed across the bottom, with a small pannel bradded thereon, the surface of which projects above the other pannel, and is japanned in the same manner as the quarter or upper parts of a coach. When these doors are used, the bottom side, from the standing pillar, must be plated with iron, to afford the necessary support to the sore pillar.

- Fig. 7. A real door, hung to the whifkey body, the vacancy on the outfide being covered with pannel or leather. The iron-work is marked with small letters, with the intention of shewing the method of fixing it.
- a. The iron frame, on which a head is made, when intended to be taken off occasionally, having the props for the joints and flats thereon.
- b. The props for the joints, on which they are screwed.
- c. The joints, by which the head is fet up or let down at pleafure.
- d. The wings, being iron frames, which are covered with strong leather when a head is not used.
- e. The body-loop, which is bolted through the framing, having an iron stay in the inside, to support or preserve the strength of the pillar, when the body hangs in this manner.

SECT. 3.

THE VALUE OF BODIES,

IN THEIR NAKED STATE.

TO afcertain the value of bodies and carriages feparately, in their unfinished state, may, by some, be condemned as an injustice to the trade, and unprofitable to the public; as it may appear that those persons to whom this subject is addressed, would be sufficiently informed, if the value and description of the various carriages only, with their additional requisites in their completed state, were to be published. This is certainly all that many would desire, but it would not convey a sufficient information to those gentlemen who chuse to speculate in building their own way; and as impartiality between the public and the trade ought to be regarded, no information should be withheld.

The profits to the trade are here proportioned in the same manner as every other article in the Treatise, and no disadvantage can be complained of, except that of making the public too well acquainted. One material circumstance, in vindication of the necessity of inserting the prices, is the occasion some gentlemen have to change the body, or carriage part, of that which they immediately

mediately occupy, for one of a different shape, or to supply the place of an old one; and as the various methods of sinishing every fort are added progressively in this Treatise, the expence of such alterations, any way completed, may be more easily ascertained.

As the stuffing on the inside of bodies, and the covering with leather on the outside, are not to be mentioned hereaster; that matter, with the necessary iron-work, such as loops, locks, hinges, handles, and door-plates, also the value of carving them, will be included in the price stated for each. When thus far sinished, it will be considered as a rule to proceed by, and every other article, such as lining, painting, and plating, will be added. Whether the quarters and sword-case, either of coach or chariot, are covered with leather, or made of mahogany only, it makes no material difference in the expence, but those generally prove the best that are covered with leather.

| A chariot body made plain, covered with leather on the roof and quarters, stuffed or prepared on the inside for the lining; the carving and necessary iron-work included, as before men- | £ | \$. | d. | |
|---|----|-----|----|--|
| tioned | 25 | 0 | 0 | |
| The door-lights contracted on the fides | 2 | 0 | 0 | |
| The body made with round fides, agreeable to | | | | |
| the present fashion | 1 | 0 | 0 | |
| D a | Α | coa | ch | |

| A coach body, plain leathered on the outfid and stuffed on the inside, the carving and iro | | £· | s. | 4. |
|---|---|----|----|----|
| work included | | 30 | 0 | 0 |
| Round fides to ditto, extra | _ | 2 | 0 | 0 |
| A sword-case to either coach or chariot | _ | 2 | 10 | 0 |

When carriages are built for hot countries, the bodies are mostly made with lights or windows in the sides and back, to contain blinds and glasses, in the same manner as when they are placed in the door or front, which increases the price of building as follows:

| | | | £. | 5. | d. |
|--------------------------|--------|------|----|----|----|
| A pair of fide-lights to | either | | 3 | 10 | 0 |
| A large back light | | | 2 | 0 | 0 |
| Ditto, divided | | | 2 | 15 | 0 |

The landau or demi-landau cannot have any of the extras mentioned in the coach or chariot, except the round fides. Though none of the bodies are reprefented in the plates with the leather on, its value in this, as in the last, is included with the wood, iron-work, and carving; and the inside is also prepared for the lining, &c.—The extra quantity of workmanship, the increase of iron-work, and difference of leather and putting it on, make the material difference in the price of those bodies from the others. The only difference besides, which is but trisling, is in the trimming or putting in the lining, and which is hereaster particularly noticed

A landau

| A landau body, with the leather, and iron-work, | £. | ٤. | d. |
|---|----|----|----|
| or the infide stuffing, &c. thereto | 46 | 0 | 0 |
| A landaulet, or demi-landau body, as above | | | |
| | | | |

The round sides the same as formerly stated.

Chaise bodies, being of many different forms, their prices are likewise various; but, owing to their general simplicity, the difference in their prices is not material. The principal extras, which may be added or omitted to any, are the doors and the sword-cases. The heads, kneeflaps, and wings, are not included in the prices, but are only represented, to shew the method of making the wood and fixing the iron-work, but are hereaster stated and sully explained under separate heads.


The expence of caning, and that of pannelling, the half-formed bodies, is the fame in either. The difference principally lies in the painting or lining, which is afterwards mentioned: the following articles are included in the prices here stated, viz. all the necessary iron-work, such as loops and stays; the insides prepared for the lining, and the framings moulded the same as on the other bodies. No leather is wanting, except to the sword-case, and the real or sham doors, which, like the quarters of a coach, may be either leathered or pannelled. This being considered a rule, the different methods of finishing may be

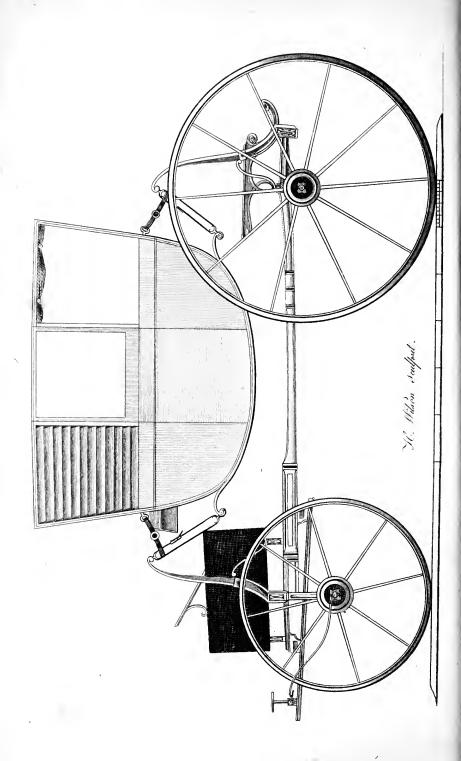
THE VALUE OF BODIES.

38

known, by referring to the separate chapters on lining, painting, plating, heads, wings, knee-flaps, &c.

| | ₹,• | 5. | a. |
|--|-----|----|----|
| A step-piece, or half-shaped body | 8 | 10 | 0 |
| A gig body, which hangs from the pillars — | 7 | 0 | 0 |
| A common bell, or tub-bottom shaped chaise, | | | |
| which hangs from the bottom corners - | 6 | 10 | 0 |
| A grashopper or three quarter pannel chaise body | 6 | 6 | 0 |
| A whiskey or chair body | 5 | 5 | 0 |
| Doors to open on the fides to either of those bodies | 2 | ٥ | 0 |
| Sham doors to the fides of either — — | 0 | 15 | 0 |
| A sword-case, or boodge, to any of them - | 1 | 10 | 0 |
| A drop feat-box to any of the half-pannel bodies, | | | |
| fixed on the feat-rail | 0 | 7 | 6 |





CHAP. III.

FOUR-WHEELED CARRIAGES.

HOUGH, as before observed, by the term Carriage is generally understood a carriage complete, yet its meaning is frequently confined to the under part only, on which the body is placed. It is the carriage which bears the stress of the whole machine, and much depends on its fufficiency. It should be well proportioned in its ftrength, according to the weight it is meant to support, always allowing rather an over proportion, than running the risk of acci-A proper application of the iron-work, to support the pressure, is a material thing to be attended to; and great care should be taken that no flaws be permitted to pass. The timbers, which are of ash, should be of young trees of the strongest kind, free from all kinds of knots, and perfectly feafoned before used; and, as many parts of the framing are obliged to be curved, it is best to select such timbers as are grown to the shape.

The

The workmanship of a carriage must be particularly firm, and not partially strained in any part, as it is to bear much racking in its use. The timbers throughout are lightened or reduced, for the sake of external appearance, assisted also with moulding edges, and carving in some small degree, which greatly helps to ornament the whole.

All four-wheeled carriages are divided into two parts—the upper and under carriage. The upper is the main one, on which the body is hung; the under carriage is the conductor, and turns by means of a lever, called a pole, acting on a centre pin, called a perch-bolt. The hind wheels are placed on the upper part; the fore wheels on the under.

There are two forts of four-wheeled carriages—the perch and crane-neck, in which there is a material difference in the building and properties: but this does not affect the bodies, as they will hang equally on either. The perch carriage is of the most simple construction, and considerably lighter than the crane-neck; and as the width of the streets in this metropolis gives every advantage to their use in turning, they are the most general. The crane-neck carriage has such the superiority for convenience and elegance, and every grand or state equipage is this ay built; but the weight of the cranes, and the additional

additional strength of materials necessary for their support, make them considerably heavier than the others; but their ease and safety in turning in narrow, confined places, and also their strength, render them indispensably necessary for foreign countries.

The track in which the wheels of every carriage are to run, is generally the same, except when intended for particular roads, where waggons and other heavy carriages are principally used; they leave very deep ruts, in which light carriages must likewise go.

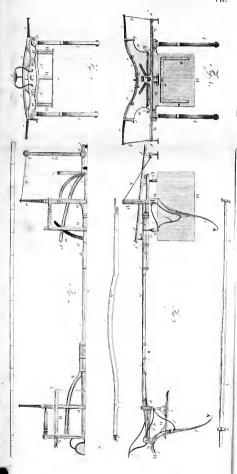
All four-wheeled carriages should have the hind and fore wheels regulated to roll in the same track; the ordinary width of the wheels is four feet eight or ten inches; that of waggons or carts generally measure five feet two inches; to which chaife wheels, being principally intended for the country, are adapted. It is immaterial to what width wheels are fet, if used for running upon stones; but on marshy roads, if their exactness is not attended to, the draught is confiderably increafed. The different heights of hind and fore wheels make also a difference in the length of their axletrees, agreeable to the proportion they bear to one another: the fore wheel has the longest axletree, by one or two inches between the shoulders.

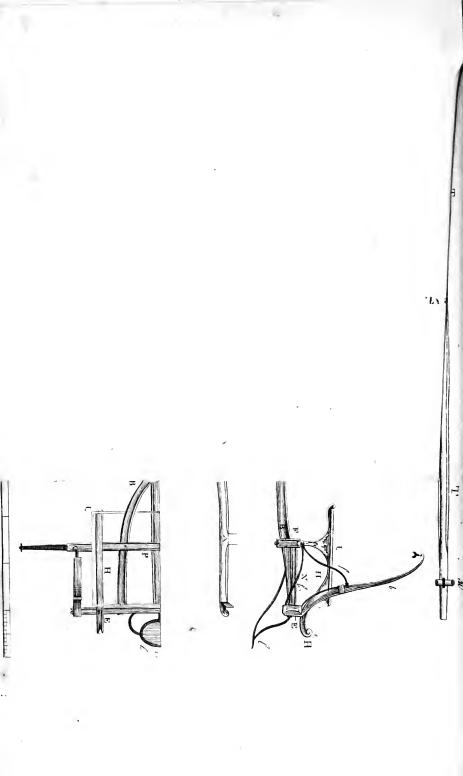
The

The length of the carriage is regulated by the fize or length of the body it is intended to carry, but always takes its measure from the two centres of the hind and fore axletrees. In general, a perch carriage measures nine feet two inches for a chariot, and nine feet eight inches for a coach: a crane-neck carriage, on account of the bow for the wheels to pass under, measures, for a chariot, nine feet fix inches-for a coach, ten feet.

In phaetons, the variety being fo great, there is no rule to go by, as it depends on the fituation the body is placed in, and whether intended for one or two horses; but their construction is similar to the rest. Many persons are of opinion, that by contracting the length of the carriage, a material difference is made in the draught; but the advantage thereby gained is trifling in comparison with the ease and elegance of a carriage of a proper length: befides, the refemblance they have to common hackney carriages, ought to be a sufficient objection to their use.

The forms of building four-wheeled carriages (except in the difference of perch and crane neck) are nearly the same in all. The timbers are united to the perch in one general way; as are also the timbers to the cranes; so that one representation of each carriage, which is of a chariot proportion, by shewing the views, and defcribing their feveral parts, will fufficiently explain





plain the whole: their iron-work is also deferibed, for the better information in that material article.

SECT. 1.

DESCRIPTION OF PERCH CARRIAGES.

PLATE VI.

Fig. 1, 2, 3, and 4, are the front, the back, the fide, and top view of a perch carriage, without a coach-box. The length described is that of a chariot carriage, but the representation will answer for either coach or phaeton: the length of the perch, and the strength of materials, make the only difference.

Fig. 1, is the front, shewing the under carriage united with the upper, the proper length and depth of the fore transom and fore axletree bed, and in what manner the futchels are fixed in the bed, and how the splinter-bar is placed on the futchels with the wheel-irons on, shewing the axis, and the manner it is confined in the bed, and the length of the arms on which the wheel goes, the fore transom has the boot and springs fixed thereon, shewing the proper situation of the springs, and how saftened.

Fig. 3, is the fide view, principally shewing the perch, and how connected with the other timbers at the hind and fore ends (the ends of the timber across the perch is only seen), the springs and stays in their proper situation, and how the short blocks are placed on the hind, and the boot on the fore end, when used.

Fig. 4, is the half-top view, shewing in what manner the timbers are framed across the perch, and how otherwise confined; the hind foot-board and boot are lightly represented, so as not to prevent the fight of the under framings.

A. The perch, which is the main timber of the carriage, by extending through the hind and fore fpring transom or bars. By it the principal part of the upper carriage is supported. The hind part is supported and united to it by means of hooping two extending timbers, called wings, on The fore end is fixed or united to the perch by means of a strong piece hooped at the top, and framed through the fore transom, called a hooping-piece: but fome carriages have a horizontal wheel in the front, the fame as the craneneck carriages; and these have no hooping piece to the perch, but are fecured by means of fideplates. Those on the general principle have, at the bottom in front, a flat piece, left extended, called a tongue, which goes through a large mortice in the fore axletree bed, and through which

the perch-bolt passes: its use is to keep the fore axletree bed steady in its place.

Sometimes the perch is made of a bent form, called a compass perch, for the purpose of admitting the body to hang low, or to form a more agreeable line to the shape thereof: those perches are of a very ancient form, but are now revived with considerable improvement from their original shape, and are become the prevailing fashion. In order to give a proper description of them, a compass perch is introduced between the two views, to shew their present shape: when the carriage is intended for a whole or horizontal wheel, the perch has no hooping-piece, but is bolted by the plates at each end to the inside of the transoms.

Plating with iron the fides of perches is a great improvement, and is now most generally done, and always must be, to those compass perches, if required to be light in their appearance, as the fize of the timber is so much reduced by cutting them to this shape.

To the straight or compass perch, iron plating on the sides is a great addition, as it will admit the timbers to be so much reduced, that a sufficient strength is preserved, though but half the usual size; the plates, as fixed edge-ways to the sides of the perch, will support ten times more weight than if slat-ways on the bottom, which is

the method of plating a perch in the plain or common way; and many of those carriages which are made up for fale have even the bottom plate omitted; but the certain consequence of this superficial method is, the finking or fettling of the perch, whereby the carriage is contracted quite out of its form, to the great injury of it, both for ufe and appearance, and there is no remedy but by a new one.

- B. The hind hooping-wings, fo called from their extended form, are the principal fupport of the hind framings, being hooped on the fides of the perch, and extend to the hind fpring transom, through which they are framed: they also help to support the axletree bed, which is bolted thereon.
- C. The fore hooping-piece, is a large timber hooped on the top of the perch, and which unites the fore end to it, being strongly framed through the fore transom or spring-bar; extending to the out circumference of the horizontal half-wheel, which it also helps to support, when there are no fore wings; on it the budget-bar rests, and is fixed thereto.
- D. The fore transom, or fore spring-bar, is the most effential part of the cross framings. is a strong timber fixed to the perch by means of a hooping-piece, or otherwife receives a tenon of the perch, if a hooping-piece is not used, which 3

perch is also strengthened by means of plates bolted to their sides and to the transom. The fore or under carriage is confined hereto by means of a large, round, iron pin, called the perch-bolt, passing through its centre: on the bottom is a thick, slat plate, made slush to the edges, called a transom-plate: on the ends the springs are fixed; and on the top the boot, or the block that supports it, is placed: between the springs and the boot, the usual coach-box also is fixed.

E. The hind tranfom, or hind spring-bar, something similar in its use with the fore transom, but not required to be of such strength. In it the perch, and the timbers which run parallel with it, are framed; and on the ends the hind springs are fixed, the blocks or pump-handles are placed on the top, and the sootman's step bolted on the outside.

F. The hind axletree-bed, a strong timber which receives the axletree. It is fixed by being bolted to the perch, and the wings on which it is lapped or sunk. In this, and in the spring bed, are two small timbers tenoned, called nunters: one of the bearings of the blocks rests on this bed, as also do the spring-stays. The bottom is grooved to receive the axletree, which is called bedding for the axletree, but is mostly bedded at the ends only, excepting when the axletree lies above the perch, or when the perch is framed through

through the bed, in which case the axletree is bedded all the length of the timber. At the two ends of this timber are lest projections, called cuttoos, which cover the top or back end of the wheels, to shelter the axletree-arms from the dirt, which would otherwise get in behind the wheels, and clog them.

- G. The budget-bar, frequently called a horn-bar, from the original shape thereof, but it is now only a straight timber, on which rests the boot or budgets, or the blocks that support them. It has only a bearing in the middle on the perch: on it, at the ends, which are sometimes socketted, the fore spring-stays rest, for which use it is principally calculated, assisted materially in its strength by an iron stay, which sixes to the bottom of the perch and at each end of this bar.
- H. The hind blocks, which, when further extended than what is here represented, are called pump-handles: they are frequently called raifers; their use is only to heighten the platform from the hind framings, that the appearance may be light, and that the footman may be sufficiently raifed according to the height of the body: they are bolted on to the axletree bed and spring-bar; and, to lessen their too heavy appearance, are often neatly ornamented with carving.
- I. The foot-board, or platform, on which the trunk, the cushion, or the servant stands, is a flat

flat, thick, elm board, bolted on with the blocks, to which it is also screwed.

- K. The wheel-piece, is a casing on the horizontal half-wheel plate, and is of no other use than to ornament the iron, which it is placed on, being screwed from the bottom of the plate, and fixed a little way in the transom.
- L. The fore block, an ornament at the front part, fixed on the top end of the fore hooping-piece, and supports the boot or budget in the middle of the front, to which it is belted: this block is mostly united to the side-blocks, or raisers, of the boot.
- M. The boot, a large, square box, framed and boarded, and is sometimes made of strong elm boards, nailed and screwed together, having a door in the front, which should be framed and boarded, and confined by a bolt and thumb-nut. The surface of this boot should always be covered with a russet, or japanning leather: it is bolted across the transom, the boot-bar, and boot-block; and is sometimes raised on side-blocks to lighten the appearance of the fore end.
- N. The nunters, are two short pieces of timber fixed under the block, and tenoned in the axletree-bed and spring-bar, to assist their strength, and keep them more securely together.
- O. P. Q. and R. The fore or under carriage, united to the upper carriage by the perch-bolt.

Vol. I. E O. The

- O. The fore axletree-bed, a large, strong piece of timber, in which the fore axletree is bedded: on this the upper carriage rests; it has a large mortice near the top, in which the perchtongue is placed. In this timber the sutchels are fixed: it has also cuttoos on the ends the same as the hind bed has.
- P. The futchels, are two light timbers, fixed through the fore axletree-bed, nearly of the shape of the hind hooping-wings; contracted in the front, to receive the pole, which part of the stuchels is called the chaps; but widens towards the hind end, on the top of which the sway-bar is placed; on the fore ends, and across the chaps the splinter-bar is fixed. They are framed in a slant direction, to give a proper height to the pole; but when a whole wheel is in the front, then the sutchels are framed in a horizontal direction, and are made to rise obliquely from the front of the horizontal wheel, otherwise the pole must be made compassed, to raise it to a proper height for the horses.
- Q. The splinter-bar, a long timber to which the horses are sastened, and is fixed on with roller-bolts near the fore end of the sutchels, from which it is a little raised, to admit the pole being placed in the chaps: on the ends are sockets with eyes, in which the wheel-irons are placed, and also

from thence to the axletree arms, contracting the fplinter-bar tightly back, to oppose the tugging by draught, which is taken from the roller-bolts, at the ends and middle.

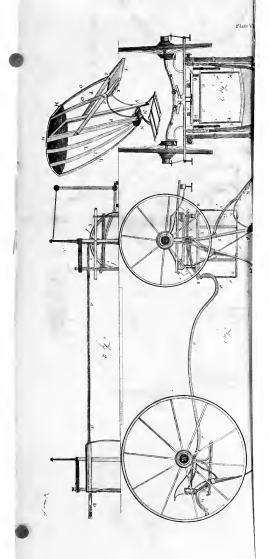
- R. The front felly-piece, is a small part of the same circle as the upper wheel-plate made to fill the space between it and the sutchels, to which it is bolted. Its use is to make a sirm bearing for the upper carriage to work on; so that, in whatever direction the fore carriage may be, a steadiness is always preserved.
- S. The fway-bar, is a timber forming part of a circle made for a bearing against the perch, as far as the locking of the fore wheels makes it necessary. Its use is to preserve a steady action of the fore carriage: it is bolted on the back ends of the stutchels, usually plated on the top ends with iron: the middle is lined with hard leather, to prevent a noise in use.
- T. The pole, a long timber which occasionally is placed in the futchel-chaps, being nicely fitted therein, and is confined by two plates, the one bolted at the bottom in front, and the other at the top, at the back end of the chaps: it is also secured by a wooden pin, called a gib, which is placed across the futchels, and in a staple which is in the pole: an iron pin also goes through the futchels and the pole at the fore end;


on each fide of the pole the horses are placed, and strapped to a loop at the fore end, called a pole-ring: its use is to conduct the fore carriage, and may properly be called a carriage lever.

U. The pole-gib, is a fmall piece of wood, made flat at the bottom, and is rounded at the top, to fit the staple in the pole, which it keeps from rising up at the fore end, nailed on by a loose strap to the sutchels, and kept in its place by another strap nailed on the opposite side, which is hitched on a brass or plated button.

Although the iron-work and its properties are feparately described in the Plate, yet the explanation will be more clear by pointing out here their fituations, which is done in small letters placed against the different parts, which are named as follow:

- a. The hind and fore axletrees.
- b. The hind and fore fprings.
- c. The perch and axle-hoops.
- d. The axletree-clips.
- e. The transom and wheel plates.
- f. The fpring-stays.
- g. The splinter-bar sockets.
- b. The wheel-irons.
- i. The fide perch-plates.
- k. The splinter-bar rolls.
- 1. The footman's step.





- m. The fway-bar plates.
- n. The budget-plate.

SECT. 2.

CRANE-NECK CARRIAGES.

Fig. 1, 2, and 3, represent a chariot craneneck carriage, in the fide, the top, and fore end views, with the coach-box, and a platform, or luggage-boot, in their proper fituations. The wheels are added to this carriage, shewing their proper height and distance from each other, commonly called the track; also the circumference which the fore wheels take in turning, by which the bows of the cranes are regulated in their distance, and in their height, by the height of the wheels.

The timbers of this carriage are of the fame description of the last, excepting the perch and hooping-timbers, which, in this fort of carriage, are not used. The hind and fore ends are fixed to the cranes, which makes the bearings more steady than those of a perch carriage. The addition of wood-work to this carriage, may be added to the last described, and is as follows:

A. The crofs framings, called wings, or fore nunters, which are framed through the fore tran-

E 3 fom,

fom, and fupport, at the two ends, the horn-bar and fore-bars.

- B. The fide-blocks, bearing on the transom, the horn, and fore bars, to which they are confined by bolting.
- C. A whole wheel-front, which is necessary for all crane-neck carriages, for the purpose of preferving a sleady bearing to the fore carriage while turning round. This fort of fore end is also frequently used to the perch carriage, and is a great improvement thereto.
- D. The hind blocks, the fame as H last deferibed, only are made longer behind, in order to affist the fervant in mounting, and are called pump-handles.
- E. The platform, or luggage-boot, made only as a platform, being a thick, elm board, with ledges forewed round to strengthen it, and to receive the irons which form the shape for the sides, and are bolted on the bottom, having two pieces fixed upright to support the irons in the middle, having also two slats, or hoop-sticks, fixed across, which loop in staples sixed in those upright pieces, to support the cover in the middle.

The coach-boxes, which are of two general forts, fuch as the Standard and Salisbury, are shewn apart, and described at I, K, L, M, N, O, P, which directs the method of framing them:—

the

the Salisbury is represented in perspective; the other in two views with the carriage.

- F. The fore standards; the main pillars of the coach-box, which support the seat, are fixed on the fore transom by plates, and are also supported by a stay bolted to the horn-bar.
- G. The stays, framed in the standards, and curved upwards to receive the foot-board, which is fixed thereon, and strengthened by an iron compassed stay.
- H. The box-bars, framed in the standards to keep them steady at top.
- I. The fore foot-board, for the coachman to place his feet against, having his purchase assisted by a ledge screwed thereon. The foot-board is bolted on the stays, which are confined and strengthened by it.
- K. The brackets, or ledges, two pieces of wood, which are carved, and fixed on the footboard fides for ornament only.
- L. The flats, or ribs, firmly fcrewed or nailed in the bottom and top, which form the boot behind, and support the leather that is strained round them.
- M. The bottom, made of two strong elm boards placed across each other, and to which the other timbers are fixed, assisted also with ironwork.

E 4 N. A ftrong

- N. A firong board fixed on the top bar, projecting back, for the ribs to be fixed into.
- O The two upright stays, which form the boot in front, and support the other stays by being bolted thereto.
- P. The front, which is always boarded over the vacancy, for the leather to be placed upon.

The iron-work to this *carriage*, which is different from the last, is only here to be described, and that also in small letters.

- a. The cranes, with fingle bows, and a little formed on the hind fweep.
- b. The back-stays, which support the coachbox.
- c. The compass-irons, which support the foot-board and stays.
- d. The feat-irons, with a flay to each, on which the cradle for the feat is to be fixed.
- c. The flandard-plates, with which the coachbox is fixed to the transom, by clipping on it between the boot and springs, and is secured by two bolts to each.
- f. The whole or horizontal wheel-plate, fixed to the bottom of the fore transom and horn bar, for the fore carriage to lock steady by.
- g. The luggage boot-irons, with which the boot is made or formed on the fide, having the vacancy covered with leather.

Those

Those two carriages are represented and described principally as a post-chaise or chariot; but both representations and descriptions will answer for coaches and phaetons, either perched or crane-necked; the difference lies only in the length, and not in the form; which difference may be known from the further descriptions given of carriages in the finished state: the boots, the coach-boxes, and the raised hind and fore ends, are only represented here, for information how they are placed when intended for coach or chariot,

CHAP.

CHAP. IV.

TWO-WHEELED CARRIAGES.

MOSE carriages have the advantage of all others for fimplicity and lightness; but in this fort of carriage there is more risk than in those that are four-wheeled, particularly if the horse is not tractable and sure-footed. which makes the variety of this fort of carriage, is the method of placing the bodies, whether hung from springs or fixed on the carriage, which is decided principally by the fancy of the occupier: the generality fall under the description of curricles, gigs, whiskies, or chairs; but that wherein the principal difference lies, is the curricle, being formed for two horses abreast, which at present is the most fashionable carriage in use; the gig from the whiskey also differs materially, the whiskey being constructed on the most simple plan, with the body united to the carriage, while the gig exhibits a greater portion of fancy, having the bodies hung in various directions; it is by the form of the carriage, and the method of placing the

the body, that they are named; as gig, curricle, &c.

Those open carriages are generally intended for the country, and are made longer on the axletree than in other carriages intended for town use only, in order that the wheels may fall or go in the waggon tracks.

The strength of the carriage in this, as in all others, is to be regulated by the fize of the body which it is meant to support, as also the places in which it is to be used; as in rough roads an addition of strength is required in building. The timbers are usually of ash; but a preferable method of building, is to make the shafts of a foreign timber, of the West-India growth, called lance-wood, which is of fufficient strength, even when reduced to half the fize of ash, and is so remarkably elastic as to give great ease to the rider, and always preserves the shape; whereas the ash shafts are obliged to be made clumfy, and foon fettle by the weight, and, befides, require to be affifted in their strength with iron plates at the bottom, which cannot at all be applied to the lance-wood shafts, on account of their elafticity. The draught is much preferable when taken from a splinter-bar, which yields to the motion and pull of the horse; and the nearer to the axle the fixtures, used to draw by, are placed, fo as not to be very low from the purchase,

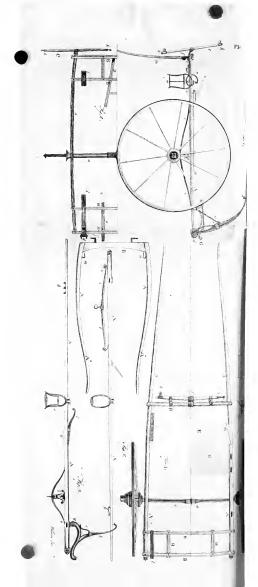
chase, the lighter is the draught. The carriage should be so made, that the axletree may be placed nearly on an equilibrium; so that, when the passengers are in the body, the weight may not exceed 30lb. on the back of the horse; observing also to have room at the step, so as not to be obstructed by the wheel on entering the carriage.


The variety of those two-wheeled carriages can be understood better by the representation given on the plate than by description, as they are all similar in their construction, though very different in their use: but, compared to other forts of carriages, they are very simple. The materials of which they are composed are but sew, and their purposes nearly the same in each; so that one description, assisted with the general representation in the plate, will furnish every information necessary on that subject.

PLATE VII.

Fig. 1, 2, 3, 4, 5, and 6, The fide and top views of a curricle, gig, and whiskey carriage, being the three most generally in use.

Fig. 1 and 2, The fide and half-top reprefentation of a curricle carriage, framed wide and long,





long, for the purpose of admitting the body to hang between, which is the present mode of building.

Fig. 3 and 4, A gig carriage, in the same views as the curricle, with the wheels added, shewing their distance apart. The body in this representation is supposed to hang above the shafts; therefore the carriage is not so long or wide between the framings, which is always prepared according to the method or sancy of hanging the bodies. Those carriages are made to either pattern, and for either use, excepting the shafts to the gig, and the additional framing at the fore part of the curricle.

Fig. 5 and 6, The fame views of a whifkey or chaife carriage, for the building of which there is but one rule, the body being framed or fixed on the shafts, having the sootboard and bottom also secured thereto.

Fig. 7, The fhasts, used to a one-horse four-wheeled carriage, which hang loosely on the horse, answering the purpose of a pole to turn or lock the carriage by.

A. The shafts, which are the side framings and principal part of the carriage, by which it is supported by the horse: they are regulated to a general width at the point, measuring two feet three inches across; the length from the bar of draught

draught is fix feet fix inches, and the height in proportion to that of the horse intended; but are, in general, made to those of a middle fize, or 15 hands: those to a curricle, are only properly called shafts, that are applied when one horse is used to that fort of carriage; the others ought only to be called side-framings; in those, as also in the proper shafts, the cross-bars are framed, and are tenoned, morticed, or lapped, as the builder's judgment may direct; assisting also, where strength is required, by plates, uniting the bars with the shafts, particularly in the curricle at the fore ends, which cannot be made too safe.

- B. The cross-framings, called hind or fore bars: those on which the springs are fixed, are called spring-bars; the front bar to a single-horse carriage is what the draught is mostly taken from, by means of a splinter hung thereto; the additional fore-bars to a curricle are to affish the strength, and form a bearing for the pole, which by a close leather brace are fixed in sockets at their bottom.
- C. The fplinters, or fplinter-bars, hung on the fore-bar to chairs, or in loops to curricles, having iron-work at the ends called fockets, for the traces to be fastened to.
- D. The ladder-prop for the curricle, which it fupports while standing, or when the horses are putting

putting to: it is fixed on the fore-bar, with jointed iron-work, which, when the horses are put to, admits it to be thrown back to the back-bar, where it is secured by means of a spring catch, or a strap and buckle.

E. The brackets, the foot-board, and the bottom of a whiskey, which are fixed on the shafts, and constitute a part of the carriage.

F. The hind and fore blocks, on which the fprings are placed, are chiefly used as an ornament to this fort, as well as to phaeton carriages.

G. Small blocks, for supporting a platform, which they raise above the bars, and which lighten its appearance, and may be used or omitted at pleasure.

H. The cross-framings, called nunters, which ferve to strengthen and fill the space between the bars.

I. The raisers, which support the shafts from the axletree; sometimes are only turned, and sometimes carved, to ornament the carriage.

- a. The axletree.
- b. The fprings.
- c. The spring-stay.
- d. The spring-jacks.
- e. The main or bottom stays, terminating in loops at the curricle's fore-end, and at the fore-bar in a chaise.

- f. The ladder-joints.
- g. The steps, double and single.
- b. The splinter-fockets.
- i. The curricle-fockets for shafts.
- k. The tug-plates or flops.
- l. The hooks by which these shafts hang on the splinter-bar.
 - m. The hooks the traces are fixed to.
 - n. The breeching-staples.

PRICE OF CARRIAGES.

ON account of the great variety in the form and fize of carriages, it would be difficult to affix the exact value of every different description of them; but, to take them in the most general way they are built, and omitting fome particulars to be by themselves treated of, they may be reduced to a rule, regulating them to five classes, viz. the coach, the chariot, the large, the middle and small-fized phaetons. The two former only have coach-boxes; the rest generally have boots, and also raised fore and hind ends, properly called platforms.—Therefore, to reduce the price of carriages to any certain rule, those articles must all be excepted; and a reference to the descriptions and prices of them, which are afterwards stated, will enable the proprietor to know how to add any of those requisites, and be a competent judge of the value and form of whatever kind of carriage his fancy may lead him to make choice of.

Coach and chariot carriages are built exactly fimilar to each other; the only difference is the fuperior strength of the materials.

Phaetons have a great fimilarity to them; but the fituation of the springs, which are placed in Vol. I. F various various directions for the body to hang from, makes the appearance the only material difference from other carriages: fo that, by excepting the blocks and budgets, they will be reduced to the fame principle as the others.

The workmanship is nearly the same in value to all carriages on the plain system. The materials are somewhat reduced in their value for the lesser carriage, and bear the reduction of one-tenth from each other. Their value, when thus far executed, is what is reckoned the first charge or rule to follow; the wheels, the boots, the coach-boxes, the raised hind or fore ends, the blocks for the springs, and also the painting, are added afterwards; so that, in whatever manner they are completed, their value may be ascertained.

The additions to two-wheeled carriages are very few above what are represented in the plate: the platform and budgets behind the dashing-leather, and the odds of double steps before, are the principal of the additions, and which are particularly mentioned hereaster.

THE TIMBER, CARVING, IRON-WORK, AND MAKING OF CARRIAGES, WITHOUT BLOCKS, BOOTS, COACH-BOXES, OR WHEELS.

| Two-wheeled carriages The curricle, with shafts for a temporary use The gig-made curricle, for frequent alternate use Whikey-made curricle | Crane-neck carriages EXTRAS TO DITTO. 'The cranes having double bows | The fide of the perch platted with iron. The perch made of a bent or compaffed form A whole-wheel front A half-wheel front | Perch carriages, including the timber, &c. as above 24 15 0 22 5 0 20 0 0 18 0 0 16 4 0 |
|--|--|--|---|
| E H | 1 | | ង្គ |
| 1 0. | 1 | | above |
| 1 | 3 41 | - 12 - 53 | 23.5 |
| | 33 0 | 10 5 | Coac |
| 1 4 | | 0000 | 0.2- |
| | 1 2 36 | П п п п | 22 P C |
| | 41 0 0 36 18 0 33 10 0 29 18 0 26 18 0 3 3 C 2 15 0 2 10 0 2 2 0 1 16 0 | 35.15 | Coach. Chariet or Large. 5. d. L. 5. d. L. 5. d. L. 5. d. L. 15 0 22 5 0 20 0 0 |
| | 0 0 | 0000 | aife. |
| 1 2 Cm | 33 | - 20 2 | 20 20 |
| Curricle. 8 10 0 | 10 | 0 2 10 0 0 18 0 0 1 10 0 0 1 18 0 0 1 18 0 0 1 2 | Large 5. |
| 11005 | | 0000 | 0.2- 4 |
| 16 11 | 29 | 0-08 | 18. N |
| Curricle. Gig. White 15 0 0 11 11 0 9 0 0 0 0 0 0 0 0 0 0 0 0 0 | 18 | 18 15 18 18 | PHAETONS. Middle. J. 5. d. 018 0 01 |
| | 0 0 | 0000 | 0 % |
| 13 19 % | 26 1 | 0-0- | 26 |
| Curricle. Gig. Whifkey. | 18 | 0 2 10 0 0 15 0 0 15 0 0 2 0 0 1 15 0 0 1 10 0 0 0 0 1 15 0 0 1 10 0 0 0 1 10 0 0 1 10 0 | Small. |
| ه ا ه خ | 0 0 | 0000 | ٠ بع |
| *, | F | 0 | CARI |

By this statement, the value of every kind of carriage is to be obtained, any way completed, by adding thereto whatever conveniencies or ornaments may be thought necessary, and which are afterwards distinctly treated of.

F 2

CARVING.

CARVING.

THIS art contributes more effectually than any other part of the work to the beauty and elegance of a town or flate carriage. In common carriages, all that is meant by carving, and which fearcely deferves the name, is the finishing the ends of the timbers with ferolls, and the edges with mouldings. If any carving is bestowed on those plain carriages, it is on the blocks or raisers, whose front views are more conspicuous than any other timbers, and requires some degree of fancy to reduce their bulk to any agreeable appearance.

The only persons at variance with this art are the coachmen, who, from the greater difficulty of cleaning after use, resent the extra trouble they are put to, and with the mop and brush endeavour to destroy those ornaments with which the carriage is beautified.

On carriages for common use, the more simple and plain the ornaments are the better, so as a good design is but preserved, leaving the painter's pencil to effect what is omitted in the carving, which is a tolerable substitute in a common, but a very poor one in a superior, carriage. The carving being a necessary ornament to the

timber-work, its value is always included, and proportioned to the quantity contained, and the excellence of its execution, and which must depend on the sufficiency of the artist. The different representations of blocks in Plate 12 will tend to give some information of the price of carving, as the timber-work is the same in expence for carved as for plain blocks: the increased amount on blocks is the consequence of the superior ornaments, which may be increased to any value.

CHAP.

CHAP. V.

IRON-WORK.

THE articles of this fort are excessively numerous, and are manufactured by a variety of different mechanics, such as spring, axletree, step, and tyre smiths, &c. which will all here be considered under one head, and the most effential articles treated of separately, without enumerating every trisling article that is occasionally used, and which would be almost impossible to select.

This, next to the timbers, is what ought to be particularly attended to, for the advantage of good materials and workmanship, which, together, greatly add to the preservation of the carriage. The whole of the iron-work requires to be made of particularly tough iron, and sitted with great exactness; taking care that each gives its proper support without straining or twisting, and that its substance be adequate to the weight it is meant to carry. All the external parts should be well filed, and formed in whatever shapes they may be required.

The

The iron-work forms, and is, the principal part of the carriage, both for value and use. Its properties cannot be too well attended to. For the purpose, therefore, of giving every information on that material article, it is here separately represented, although included in the former value and representations where its connections with the timber are described; but as many articles in iron-work would be found wanting to some suture alterations, the separate value of the most material or likely will be given apart from the timbers.

SECT. 1.

SPRINGS.

SPRINGS, by which only riding is made comfortable, require the greatest attention to their properties, otherwise their effect is materially injured. They should be all manusactured of a well-prepared steel, properly tempered. The greater the number of pieces or plates there are, confined within the size of the hoop, the better; and the longer the spring is, the more easy and elastic its motion will prove. Those that are the least erect, and of course that incline most

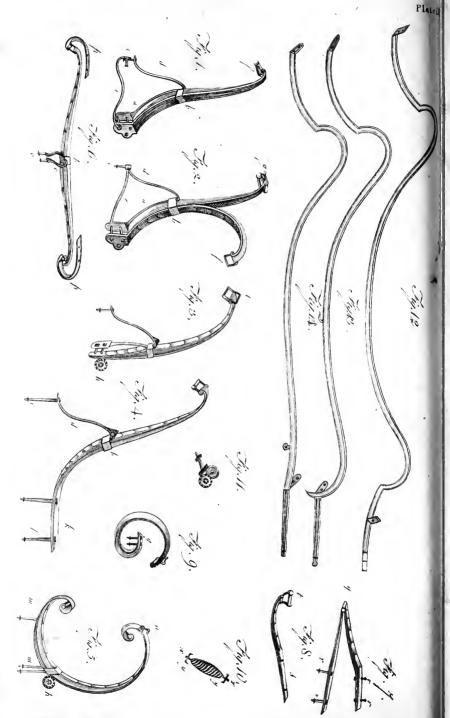
most to the weight they carry, and that are also the longest from the bearing or stays, have a superior advantage.

Their forms are various, according to the purposes for which they are designed; and they are named according to their shape—such as the S, the C, the French horn, the scroll, the worm, the single and double elbow, or grashopper spring, which are all shaped according to the situation in which they are to be placed.

The fprings all support the weight at their extremities, by means of loops or shackles; and their elasticity is only from the hoops, at which part the plates are all made thickest, gradually tapering thinner to their extremities, and fhortening about four inches in each plate from the hoop, where the bearing for the fpring is fixed. Those that are placed in an erect form, are obliged to be supported with iron stays, which clip the fpring at the hoop; those that are placed horizontally are supported from the middle, and play their whole length; those that are made of a circular form have frequently no flays, but are well fecured at the bearings. Short, light springs, which contain but few plates, have frequently no hoops; but the plates are confined with a small rivet, and the bolts with which the fpring is confined to its bearing.

The





Hisom .

The variety of fprings in use could not all be represented, nor the different values of them ascertained with accuracy. What is represented in the plate will convey sufficient information of those generally now in use.

COACH AND CHARIOT SPRINGS.

Fig. 1. The usual form of springs used to carry the body of a coach or chariot. This is called an S spring: it is made with a stay a, which is rivetted within the hoop b, and clips at bottom the fore or hind transom, and is there fixed by this bolt c. and is supported at the hoop by a stay d, which rests on the hind axletree bed, or budgetbar; a stay e also clips or bolts through the spring at bottom, and clips or unites in a cup with the other; to oppose the pressure, it has a shackle f bolted loosely on the top, for the weight to hang by.

The difference in expense of those springs betwixt coach and chariot, is on account of their different sizes; the coach has one or two plates more than the chariot, and is made somewhat wider across the back.

DOUBLE

DOUBLE SPRINGS.

Fig. 2. The form also of a spring for a coach or chariot: it has united to it at the back plate an additional spring, which turns the reverse way, to carry separate things with the body, such as the budget before, or platform behind; having a double shackle at g, the one to carry the body, and the other the boot or platform, the reverse spring has only to carry the hind part of the same boot or platform. The stays and loops, marked a, b, c, d, e, f, are for the same purpose as the former, the bottom stay being only differently formed; the sormer clips, and this cups on the bed or bar.

GIG SPRING.

Fig. 3. This fpring carries the weight, and is fixed in the same manner as the others: the form is frequently used for either of the above purposes, but is here represented only as a gig or curricle hind spring, having a jack at the bottom b, and a double-loop shackle at the top i for the brace, which is fixed in it, and extends to the body-loop, from which it returns through the upper loop, and down the back of the spring, and is secured

fecured in the jack at the bottom; this requires no stay at the bottom part, it being fixed on the bar near the shaft, which answers the same purpose.

LONG-TAIL PHAETON SPRING.

Fig. 4. This fpring has a long flap k, and is supported on carved blocks, to raise and ornament them, on which blocks they are fixed by bolts, which pass through them and the cross-framed timbers. Those springs are obliged to be stayed on the inside, at the middle, and top, to prevent twisting sideways; they are supported at the hoop in the same manner as the rest, by a stay, which takes its bearings on the block.

SCROLL SPRING.

Fig. 5. This is a peculiarly formed spring for ease, and is used to various kinds of carriages. It rests, and is fixed on a long block for phaetons, or on the two bars only for coaches, &c. at the bearings m m; the bottom is sometimes turned up in a scroll form, for ornament only, in imitation of the upper part; the brace is hung by a shackle,

fhackle, or placed round the fpring, and, paffing through a loop n, is fixed in a jack at the bottom.

GRASSHOPPER, OR DOUBLE ELBOW SPRING.

Fig. 6. This is a fpring used to light whiskies or chairs. It is fixed on the axletree by a Jew's-harp staple o, which staple is united with the spring-hoop, and bolts through the axletree; it supports the weight at each end by one or two loops p, which are fixed at the bottom of the shafts; it is mostly fixed at the one end, but has room to play at the other. Those springs most generally have only one loop at the hind end, in which it is fixed, and the other end bears on a thin plate fixed to the bottom of the shafts.

SINGLE ELBOW SPRING.

Fig. 7. A pair of fingle elbow fprings uniting together at the extremities by looping one on the other, and are there confined by a small round bolt: they sometimes have no hoops, but the plates are confined by a small rivet, and the two bolts r r, which fix them to their bearing places; those

those are mostly designed for phaeton or gig fore ends; frequently one of them only is used, having a loop in place of a double spring.

LOOP SPRING.

Fig. 8. This is fometimes fixed on the end of the bottom fide, to carry the body, instead of a solid iron body-loop; to give additional ease to the rider: it is bolted on at the bearing s, and receives the braces at the shackle t.

FRENCH-HORN SPRING.

Fig. 9. This is a circular fpring used to the fore part of a curricle or gig. Sometimes the brace fixes to a shackle, but generally is placed round the back through the loop u, and is confined by the bolt u, which fixes the spring to the fore bar.

WORM,

WORM, OR SPIRAL SPRING.

Fig. 10. This is a light, square piece of steel, turned in the shape of a barrel, which is placed between the double of the main brace, to give ease to the passenger in riding; it is secured within the brace by two screws x x, having two plates y y placed between the screw and the brace.

SPRING JACK.

Fig. 11. This is a fmall engine fixed to the bottom of the spring. Its use is to receive a brace when placed round the spring, which brace is fixed to a spindle that is turned with a wrench upon the outside, and is there confined by a small ratchet-wheel and ketch. Its use is to heighten or lower the body.

PRICE OF SPRINGS.

THE value of springs is in proportion to their fizes. The shackles, the bolts, the loops, and stays, are represented with the springs: and being of necessity used with them, are included in the sollowing statements: The jacks, though represented, being a matter depending on choice, are separately valued. The general height or length of springs is about three seet; and they are made light or strong, as may be sound necessary to support the weight of the body; and as the same form of a spring may be used to different carriages, stating the value of two or three different sizes of each form that is used, will make the information sufficient for general use.

COACH OR CHARIOT SPRINGS.

| | | Coach. | | Chariot. | | | |
|------|---------------------------------------|--------|----|----------|---|----|----|
| Fig. | | f. | s. | d. | £ | 5. | d. |
| 1. | A pair of S-formed springs, with | | _ | - 1 | | , | |
| | shackles, stays, and bolts, complete | 3 | 18 | 이 | 3 | 6 | 0 |
| 2. | A pair of double-returned springs, to | | | - | | | |
| | carry body and boot, shackles, stays, | | | - 1 | | | |
| | &c. complete — — | 6 | 10 | 0 | 5 | 10 | 0 |
| 5. | A pair of large scroll springs, for a | | | | | | |
| | travelling carriage, with clips and | | | | | | |
| _ | shackles complete — — | 6 | 6 | 0 | 4 | 18 | 0 |
| 8. | A pair of fpring body-loops — | 1 | 15 | 0 | I | 10 | 0 |

PHAETON,

PHAETON, GIG, OR CURRICLE SPRINGS.

| Fig | | 1 | Large . s. | 2. | I A | Iidd1 | 2 . | 1 | Small | l. 1 |
|-----|--|---|---------------|-----|-----|-------|------------|----|-------|---------|
| | A pair of whip springs for a | * | | ы. | た・ | | | ٠. | ٥. | υ. |
| 4. | curricle or gig — A pair of long-tailed high | 3 | 10 | С | 3 | 3 | 0 | 2 | 15 | 0 |
| 4. | phaeton springs, with the | | | | | | | | | |
| | front stay, shackles, and | | | | | | | | | |
| ۲. | bolts — — A pair of feroll fprings for phaetons — — | 4 | 4 | 0 | 3 | 10 | ٥ | 3 | 0 | 0 |
| ٠, | phaetons — | 4 | 10 | 0 | 3 | 15 | 0 | 3 | 3 | 0 |
| 6. | A pair of graishopper whil- | | | - 1 | | | - 1 | | | |
| | key fprings, with loops and fhackles complete A double pair of elbow phaeton fore fprings A fingle pair of ditto for | 3 | 0 | 0 | 3 | 0 | 0 | 2 | 10 | 0 |
| 7. | A double pair of elbow phae- | J | | | , | | | _ | | |
| ~ | A fingle pair of ditto for | I | 15 | 0 | 1 | 01 | 0 | I | 5 | 0 |
| 1. | loops — — | ı | 5 | | I | 1 | 0 | 0 | 18 | 0 |
| 9. | A pair of French-horn | | | 1 | | | | | | |
| | fprings, for a curricle or | , | | | ı | 10 | | | _ | 0 |
| 10. | gig A pair of worm fprings, fcrews and plates complete | • | 13 | | • | 10 | 1 | • | 2 | Ü |
| | fcrews and plates complete | I | CI | 0 | 1 | 5 | 0 | 1 | 4 | 0 |
| II. | A pair of spring jacks — | I | 0 | 0 | 0 | 18 | 0 | 0 | 15 | 0 |

In this statement, the value of almost every kind of spring, generally used, is ascertained. Their value is regulated by their length, to which also the plates are proportioned in number or thickness: upon an average, they may be computed at 1s. 6d. the inch for the small, 1s. 9d. for the middle, and 2s. for the large-fized springs; the measure to be taken from the bolt at the bearings to the centre of the top eye.

SECT. 2.

AXLETREES.

THE axletree of a carriage is made in one entire piece, and is fixed quite across the carriage; that part between the wheels is called the bed, and that which goes through the wheels, the arms, which should be made perfectly round, and somewhat stronger at the shoulder than at the end, which is mostly screwed to receive a nut, through which and the axletree the lince-pin passes, to keep all tight. The nuts are made with a collar at the sace, and a temporary collar or washer is driven on to the back of the arms, which forms two shoulders for the wheel to wear against, and helps to preserve the grease from running out, and to prevent dirt from getting in.

The axletrees are the principal or only support of the carriage, on which every attention and care should be paid to the selection of good iron, and to see that they be well wrought, and of sufficient strength, rather going to the extreme than to risk the life of the passenger by the oversetting of the carriage, which mostly happens when an axletree breaks. By the axletrees also the wheels are regulated to any width at bottom, to suit the track of the roads in which they are to run, and

are confined to the carriage by means of clips, hoops, and bolts, which are all described in plate x1.

The shape of the axletree between the shoulders varies according to the situation they are placed in, or the form of the timber with which they are united; those are the most firm that are slat-bedded in the timber.

THE AXLETREE BOXES.

THOSE are frequently called long-pipe or wheel-boxes; they are long casings fitted close to the arms of the axletrees, and fecurely fixed in the wheel-stocks, or naves; they are usually made of wrought sheet iron, of a substance proportioned to the weight of the carriage: their use is to contain a supply of greafe, to prevent the effects of friction, and affift the wheels in their These succeeded the short cast-iron motion. boxes, which, to carriages of this fort, are totally out of use, they being injurious to the axletrees by cutting them at those parts they wear against, so as to occasion a frequent lining of the arms, now never necessary on that account.

There


There are many forts of axletrees and boxes invented various ways, for the following purpofes: viz. for containing a longer fupply of greafe or oil, to be more durable, to fecure the wheels, and to leffen the draught.

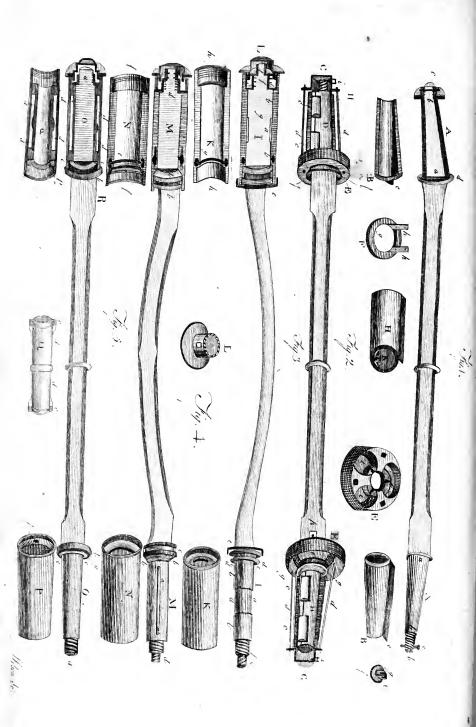
Some of those inventors even pretend, that all these advantages are combined in one axletree; but the generality of these inventions extend to the advantage only of retaining a supply of oil, and wearing a greater length of time than the others; but as it would not be just to give any partial decision on the merits of either, to the prejudice of the owners, by attending to the following observations on each, assisted by the representation in plate x, the reader will be enabled to judge for himself.

In order to render the information complete, concerning each figure of the different axletrees in the plate, they are represented with each end or arm in different views: the one end shews the axletree and the box whole, and separate from each other; the other represents the axletree, with its box, nuts, and caps united, horizontally cut through the middle, for the purpose of shewing the insides thereof.

THE COMMON AXLETREE AND BOX.

- Fig. 1. The common fort of axletree and box is most generally used, being simple and cheap, in comparison with the others; the box is what only wears, and is frequently obliged to be resitted to the arms, otherwise they give to the wheel, while in use, an unsteady motion, and soon exhaust their supply of grease. Those, if well sitted, will contain their supply for about one week's regular use, or a journey of one hundred miles. They wear at the rate of one set of boxes to every two sets of wheels; and require, in that time, to be twice or thrice taken out of the wheels, and resitted to the axletree arms.
- A. The arms of the axletree, which are made round, but rather of a conical form; strongest at the back or shoulders a; tapering to the lince end b, which is screwed for a nut, and also has a small hole for a lince-pin c, which prevents the nut from coming off: at the body end is a collar or washer d, for the back of the wheel-stock to wear against.
- B. The box whole and half flown. This box is made of floet iron, proportioned in fubstance to the weight or fize of the axletree, having the flutting





flutting edges e welded in a ridge, which secures the box in the wheel.

C. The nut, which has a broad face f, to lie flat against the wheel, and is tapped or screwed to receive the screw end of the axletree; each of those nuce turn on the screw the same way the wheel goes, and have a notch g for the lince-pin to pass through, for the purpose of securing the nut from turning off.

THE PATENT ANTI-ATTRITION AXLETREE AND BOX.

THE advantages which this axletree and box are pretended to possess over the common fort, are very great, principally lying in the great relief given to the draught, the retention of oil, the ease with which it is replenished, the great security for holding on the wheels, and their durability. Those axletrees, if made with the security for the wheels, need no nut or lince-pin, as in those on the common principle.

D. The arm of the anti-attrition axletree represented whole at both ends, to give the different views of the reservoir, the strap washer, and rollers, with the box on each arm, as horizontally cut through the middle. Those axletrees at bottom are reduced from a perfect round, and grooved to receive two rollers cc, on which the weight of the carriage is borne, in order to facilitate the motion. These rollers form the circumference of the bottom of the axletree, which is reduced to make the weight rest only on them.

- E. The refervoir, or concealment for the oil, being closely fitted and fixed by three bolts d d, on the back of the wheel-stock; containing the oil within three recesses e e, which oozes through small channels on to the arm of the axletree, which it supplies for a considerable time: it is made of cast metal, and has a cap f projecting behind, which prevents the dirt from getting in.
- F. The wheel-fecurity, or strap-washer; this has a collar g, which is placed within the wheel, between the reservoir and stock, and has, fixed to the collar, lugs or straps b b, which extend backwards some distance on the bedded part of the axletree, where it is fixed by a nut-screw: by means of this strap-washer, the wheel is secured to the bedded part of the axletree.
- G. The cap, which is also fixed on the front part of the wheel-stocks by three bolts d; and by means of a screw-plug i, the axletree and refervoir is replenished with oil.
- II. The box, which is of the fame form as the common box, only made of a very hard metal, of a thickness proportioned to the weight of the carriage;

carriage; this also shews how the axletree is supported on the rollers, and prevented from bearing on the arms.

THE PATENT CYLINDER AXLETREE AND BOX.

Fig. 3. The advantages of this axletree and box over the common fort, are principally in the length of time they wear; the filent and fleady motion they preserve to the wheels; the advantage of retaining the oil to prosecute a journey of two thousand miles, without being once replenished.

Those axletrees and boxes have gone through some considerable improvements since their origin, and have met with such encouragement, that it has induced other persons to copy them so nigh as scarcely to admit a decision in favour of either, except that experience has proved in the one what can only be suggested in the other; but, from every circumstance, they appear to possess the same advantages.

I. The axletree arm, made as perfectly cylindrical as possible, and of a peculiar hard surface; the middle a reduced, to contain the oil necessary to feed the axletree at the two bearings b b, hav-

ing a fnoulder c, against which the wheel-box takes its bearings; the adjoining collar d is grooved for a washer, to preserve the oil, and prevent noise in its use, with a rim e on the collar of the axletree, to answer the use of a cuttoo. The end f is double screwed, to receive two nuts for securing the wheel; the one screw turns the way of the wheel, the other the reserve, and is meant as an additional security to prevent the wheel coming of.

K. The box shewn whole, and horizontally cut through the middle, which is made of a very hard metal, nicely polished, and fitted to the arms; having a recess g at the back part, for containing there a supply of oil; having back and fore end projections bb; the back one fits close to the rim of the collar, which it covers; the fore one projects without the surface of the wheel-stock, and is screwed on the inside, to receive the screw of the cap.

L. The cap, which covers the nut, and receives the waste of oil, is mostly made of brass, and screwed on, or in the box, and against the front of the wheel-stock. This form of cap is used to all but the common axletree.

THE NEW PATTERN CYLINDER AXLETREE AND BOX.

Fig. 4. This new invention has fome ingenious evafions of the patent, but encroaches fo much upon its principle as to make it unneceffary to bestow further observation on them; but where they are different, a sufficient description is given in the plate; and its references will convey as much information as is consistent with impartiality.

M. The arms, made as perfectly cylindrical as possible, of a hard surface, having a shallow flute or groove at a on the top, for the oil to be conveyed to the extremity of the axletree, which it continually supplies.

The collar or shoulder b is made conical for the wheel box to wear against, having a small groove also at c, for receiving a leather to prevent noise in use; a leather washer is also applied between the box and shoulder; it has also a double-screwed end d, to receive the nuts, which are also screwed on reverse to each other: in the form of this screw there is also a little difference made, only as a deviation from the copy.

N. The box shewn as whole and horizontally cut through the middle. This box is also made of a very hard cast metal, nicely sitted and polish-

ed within. The recess for the oil at e is the same with the last, as also are its projections f for the same purpose exactly, except the back shoulder, which is bevelled to fit the conical collar.

THE NEW PATTERN AXLETREE, WITH DOUBLE CASE BOX.

- Fig. 5. This new invention, the novelty of which lies in the box, is for the same purposes as the two last, to contain a supply of oil, and wear perfect for a greater length of time, than the common axletree and box. This, in the construction, differs much from the rest, but the want of time to prove its sufficiency prevents any certain recommendation.
- O. The arms of this axletree are made in the fame manner as the common fort, but case hardened, with a single screwed end a, having a brass collar b, with a deep groove c, to receive the projecting end of the outward case box which runs therein, and prevents dirt getting between the axletree and box.
- P. The outer box or case, with the wearing box within, represented whole, and horizontally out to show the principle of it.

Q. The inner or wearing box shewn apart, previous to fixing it in its case. This box is made case hardened on the inside, and fits closely to the axletree arms; they are made shorter than the case or outer box, to admit the projection b at each end for the same purposes as the last, having two collars or bearings c c, which fit close to the inner surface of the outer box, between which two bearings and boxes at d d the oil is contained, which oozes through two small holes e, at the back end of the box, on to the axletree arms.

These two boxes, after being made separate, are welded or brazed to each other; the oil is supplied at the back through a small hole f, which is plugged with a cork or screw.

R. The collar, made of brass, is fixed on the back part of the axletree arms, having a groove g, in which the back projection of the outer box is to run, for the purpose of preventing dirt from getting in.

Each of those three last axletrees have peculiar wrenches to take off the nuts and caps with, and which are always included in the price with them.

PRICE OF AXLETREES.

THE value of common axletrees and boxes is necessary to be known apart from the carriage, that any alteration for those of the patent fort may shew the exact difference of expence, whereby the preference may be judged of with more certainty. The common axletrees are valued by their weight, which, from each fize to the other, leffen about one-tenth-from the large coach to the small phaeton, in proportion to the former statements of carriages. The other forts of axletrees are not fo regularly reduced in the prices, but are stated according to the fancy of the proprietor. The value of the boxes are included with those axletrees, but not with the common fort; when new boxes become necessary, the prices of them, and putting in the wheels, are stated feparately.

| | Boxes, per pair | Axletrees, each | FOI | Axletrees, per pair Boxes, per fet | for a four-wheeled carriage. |
|--|-----------------|---------------------|-----------------------------|--|---|
| | I | | R A TWO-WE | | .WHEELED C |
| | | | FOR A TWO-WHEELED CARRIAGE. | • | ARRIAGE. |
| • | | | RIAGE. | 3 10 0 3 3 0 2 17 0 2 12 6 2 7 0 1 16 0 1 12 0 1 10 0 1 8 0 1 6 0 | Coach. |
| a and a second s | | | | 3 3 0 1 12 0 | Coach. Charlot. |
| | 0 15 0 | 1. 15 0 | Curricle. | 2 17 o 1 10 o | Large. d |
| - | 0 14 | 11 1 | Gig. | 2 12 1 8 | Middle. Middle. f. s. d.f. |
| C | 0 0 13 0 | T 15 0 1 11 6 1 8 0 | Curricle. Gig. Whifkey. | 6 2 7 0 | N. S. Small. $f \cdot f \cdot f \cdot f \cdot f \cdot d \cdot d \cdot d \cdot d \cdot d \cdot $ |

chariot: they however all allow the fingle axletree, for curricle, gig, or whitkey, to be regularly some charging the same price for the axletrees and boxes of a phaeton as others do for those of a the coach, chariot, and phaeton; but in this the proprietors are not all regular in the allowance, half the price of the cheapest pair. The statement is nearly as follows: The patent and new-pattern axletrees and boxes are reduced in their expence to three fizes only--

| 1111 | |
|---|--|
| Coach. Chariot. L. s. d. E. s. d. 21 0 020 0 0 27 16 026 5 0 23 0 022 10 0 26 10 026 10 0 | |
| d. f. s. d f. s. o 19 o o 26 5 c 26 5 o 25 10 c 24 10 | |
| o s | |
| d €. 0 19 0 26 0 27 0 27 | |
| naeto | |
| ot. Phaeton. Single for Gig d \(\begin{align*} \begin{align*} \begin{align*} \ldeta_i & \delta_i | |
| 10 20 4 | |
| 000° 50° E | |

By this statement, the value of any change of axletrees to a new carriage is known. The alterations to old carriages for any pattern, must have the expence of taking out and putting in added.

SECT. 3.

CRANES.

CRANES are the strong iron bars to which the hind and fore part of a carriage on each fide are united. They are made of a crooked form, refembling, at the fore part, that of a crane's neck, for the purpose of admitting the fore wheels to pass under unobstructed, whereby ground is saved in turning, which gives to carriages made with them a great advantage, as they can be used with more freedom in narrow, confined places, and have also a great superiority in the appearance, in any handsome carriage. They require to be manufactured of the best materials and workmanfhip, as they support, like the perch, all the weight of the body: they are different in their forms, which makes also a difference in their price, and which has before been stated under the head of Crane-neck Carriages in page 67, which makes it quite unnecessary to give any further account of them than what is represented in Plate 1x. Fig. 12, 13, and 14.

Fig. 12. The double-bowed crane, having the hind part shaped in imitation of the fore part, which fills up the vacant space behind, and forms a more agreeable line to the shape of the body.

Fig. 13. The half-bowed crane, bent on the hind part to imitate the double bow, which bend extends to a bearing on the axletree-bed.

Fig. 14. The common crane, having only the necessary bend for the wheel to lock under, from which bend it continues almost straight to the hind end.

SECT. 4.

S T A Y S.

STAYS are iron bars, variously formed, and of different descriptions, taking their name from the effential part which they are meant to support: fome of their bearings are by collars, and then are called collar-stays, also when a collar is wrought in the middle of a bar for ornament. Their use is very great, to confine or support any two feparate parts of the carriage, which is done by being wrought with collars, fhoulders, clips, or fpurs, and are confined by bolts to their fituations: there are many of these stays which are called irons, which are less necessary to support, and take their name from the parts to which they are applied; of which fome are lightly fixed, and others are only frames for leather coverings, &c.

Thofe

Those being articles of iron-work which form a part of the carriage, are included in their value; all that is necessary, is to represent them in the plate, and explain their use. When any of them require to be repaired, or replaced through failure, the prices will be found under the general article of Repairs.

The fpring stays are all represented in plate x. with the springs, shewing how they are supported at the hoop, and likewise the manner of fixing the stays to the opposite resting-bar, with clips, slaps, or cups.

PLATE X.

- A. The bottom or main flay of a curricle or one-horse chaise; it supports the shafts from the axletrce, to which it is also confined, is fixed on the bottom of the shafts, and unites the bars by means of lugs or clips crossing the joint.
- B. The horn-bar stay, which, bolted at the middle, on the bottom of the perch, is carried up to the end, and fixes to the horn-bar, which it strengthens, to support the pressure of the spring stays.
- C. The coach-box flays: the flraight one is the back or flandard flay; the crooked one, the compass

compass or foot board stay, which supports the foot-board: the other prevents the coach-box from coming forward, by being bolted to the horn or budget bar-

- D. The hind standard stays, are the ornamental guard-irons fixed on the hind part of the carriage; the back and front ones are sometimes both of one shape; their use is to support the upright standards, to form a part of the ornament, and prevent other carriages coming too close behind.
- E. The feat-irons, by which the coachman's feat is supported and fixed by means of a cradle, which ties or buckles on to the loops at the ends; they are fixed in the standard at the top, and are hooped and bolted thereto.
- F. A luggage-iron, or budget-frame; this frame, after being bolted on to the bottom of a platform, is covered all over with leather, and forms the fide of the boot.
- G. The dashing-iron; a frame for a gig or curricle, which is covered with leather for the purpose of avoiding splashing in travelling; it is bolted through the fore bar, and is generally supported from the back by two stays, having loops at the ends for assistance to mount by.
- H. The wheel-irons, of different shapes, the straight and compassed. The compass wheel-irons are for the purpose of forming a step or Vol. I.

 H tread

tread for the coachman to mount on; the straight ones are used to post-chaises; their use is to stay the splinter-bar where the draught is taken from, and to which it hooks on at the socket eye, and sixes on to the axletree end against the wheel, where it is secured by the axletree-nut.

I. The wing iron, or frame for the wings of a chaife, which is covered with leather, and fixes on the elbow-rails.

K. A head frame, to which the head of a chaife is fixed, when intended to be taken off occafionally.

SECT. 5.

PLATES.

PLATES are material articles of the ironwork, as they add to the strength and preservation of the timbers; in particular where they are curved, or where any two parts wear against each other.

L. The perch fide-plate, of which there are two to a perch, are fixed on to the fides of the timber, to which they are fecured by rivets: they admit the timber to be reduced, which gives a much lighter appearance to the carriage, and pre-

vents it from fettling by the weight of the body, as the other perches will do.

- M. A bottom-plate, which is bolted flatways to the bottom of the perch, to affift the timber in its flrength; those are not used with side-plates, but a short piece, called a wearing-plate, is fixed on the bottom of every perch for the sway-bar to wear upon.
- N. The transom-plates, of which there are two, are made slush to the top of the fore axletree-bed, and to the bottom of the fore transom, to strengthen and preserve the timbers from wearing by the friction they are necessarily subjected to in turning of the fore carriage.
- O. The half-wheel plate; a flat, femicircular plate, horizontally placed, and united with the fore transom-plate, and is cased on the top of the circular part with a wood moulding; its use is to maintain a steady bearing to the locking of the fore carriage.
- P. A whole-wheel plate; a circular plate, horizontally placed between the fore bed and tranfom; it is sufficient in its bearings without a top transom-plate, as it preserves an equal bearing on any lock of the fore carriage; a small wearing-plate is necessary on the centre of each bed. Those wheel-plates are always used to cranenecks, and frequently to the better fort of perch

carriages; they are cased on the top like the halfwheel plates, with a wood moulding.

- Q. The fway-bar plate; fometimes used to strengthen the sway-bar, and preserve it from wearing by its friction against the wearing-plate of the perch, but is sometimes wholly omitted, or has leather substituted in its place.
- R. The nose-plate, which is a short plate bolted and clipped across the bottom of the sutchels, to keep them stiff for the pole, which rests also on it.
- S. The standard-plates, are plates bolted on the back and front of the coach-box standards at the bottom; they clip, and are fixed to, the transom: by means of these plates the coach-box is fixed: the plates sometimes extend up to the bottom of the stays, to strengthen them.
- T. The cross-key plate, is bolted across the top of the futchels, and preserves their strength against the stress of the pole, which it supports at the back end, in a contrary direction to the nose-plate at the fore end.
- U. The boot door-plate, a broad, thin plate, which is screwed over the shutting edges of the door, as a rabbit to shut against.
- V. The futchel-plate, a thin, fquare plate funk in a level with the chap of the futchel, to preferve the hole from wearing by the pole-pin.

W. The

- W. The pump, or guard-handle plate, is a plate fcrewed on the bottom of the timber to strengthen it.
- X. The fhort-block plate, is a plate for the fame purpose as above.
- Y. A corner-plate, a bent iron used to strengthen the joints of any framing.

SECT. 6.

SOCKETS OR CAPS,

ARE iron ferrules, fixed on the ends of the timbers, either for strength, or for instruments to draw by.

- Z. The shaft-sockets; are sockets wrought in the bottom plate of the curricle-gig for the shafts, which are occasionally used for one horse; they are placed in those sockets, and confined by a screw.
- a. A fplinter-bar focket, mostly made with an eye, wrought from the solid, in which the wheel-iron is hooked.
- b. The small splinter-sockets, shewing the hook, the eye, and dragon's-tongue, which are for one and the same use, that is, to fix the traces to, for the purpose of drawing by.

Н 3

c. The pole-cap or ring, is a ring-focket fixed to the extreme end of the pole, with loops for the pole-pieces, which are placed therein.

SECT. 7.

HOOPS AND CLIPS,

THOSE are used for uniting two separate things together, in order to strengthen each other; the hoops confine them by being forcibly driven on, and the clips by being fixed with bolts; they are made of tough, thin iron, and formed to the shape of what they are designed to unite.

- d. A perch hoop, which unites the wings to the perch, by being tightly drove over them.
- e. An axletree-hoop, which is forcibly drove on the axletree and bed, to confine them together at the shoulders.
- f. A clip which is placed over the axletree, and fecures it in the bed to which it is bolted, and is also used for other purposes.
- g. A clip, which fecures the fhafts of a onehorse chaise to the fore-bar, through which it is bolted.

SECT. 8.

BOLTS, NUTS, AND SCREWS.

THOSE are the principal instruments by which the timbers and iron-work are confined to each other: they are made of various lengths and sizes, but mostly of half an inch diameter, and of differently-formed heads, fastened by a screw or nut at the bottom; which nuts are proportioned to the size of the bolts, and are of a square form, in general, to be screwed on by a wrench; some are made for temporary purposes, to be screwed on with the singer and thumb, and are called thumb-nuts; sometimes a screw with a strong thread, and a head made like a nut, supplies the place of a bolt, and is called a nutheaded screw.

- b. A perch-bolt; a strong, iron pin which goes through the centre of the fore axletree-bed and fore transom, and is what the fore or under carriage is secured by to the upper one, and by which bolt the carriage turns and is drawn; a small key or pin goes through the bottom, or it is otherwise secured by a screwed nut.
- i. The common bolt, which receives a fcrewed nut at the bottom, and is used to fix most of the work together.

 H_4

- j The common nut, which forews on to the bolt, and what it is fastened by.
- k. A collar-bolt; a bolt with a fhoulder or collar in the middle and double-screwed ends, which serves to fix one thing upon another, that either may be separately taken away without displacing the other.
- 1. A strap-bolt, with a thumb-nut, having a flat part with holes, by which the bolt is fixed to the side or top surface of any timber, and is mostly used to secure the door or lid of boots.
- st. A pole-pin; a round, iron pin with a flat head, by which the pole is kept in its place.
- n. A fplinter-bar roll, or roller-bolt, a long bolt with a large, round, flattish head; the upper part is fixed through a roll of three inches deep, and two diameter, leaving the bolt of such a length as to fix through the splinter-bar and sutchel, or splinter-bar end only; its use is to receive the traces by which the carriage is drawn.
- o. A tee-headed bolt, with a thumb-nut, is a bolt with a head made in the form of a T, to fasten the ends of a short brace between two separate things, which is done by contracting the brace in the middle; mostly used to the bar of a curricle or chaise; to hang the splinter by.
- p. The bolt hook and eye, are two bolts having projections from their shoulders, one of which is wrought in a hook, the other in an eye, to receive

RINGS, STAPLES, LOOPS, AND SHACKLES. 105 ceive it: they are used to separate things which occasionally hang together; mostly used to the shafts of a one-horse light phaeton.

- q. A nut-headed forew; a large, thick forew, with a strong thread, to hold well in the timber, and a thick, square head, in the form of a nut, to be screwed on with a wrench: they are of various lengths and sizes, and their use is to fix any two strong parts together.
- r. A trunk-fastener, is a strong screw, with a collar and square head, used for the purpose of keeping a trunk steady on the platform.

SECT. 9.

RINGS, STAPLES, LOOPS, AND SHACKLES.

THESE are inftruments by which other things hang or are confined: their form and fubstance vary very much from each other, according to the feparate purposes for which they are intended.

- sss. The body-loops, made to various patterns, to fix at the bottom corners of the body, by which it hangs to the spring: they are made of a strong substance, and are wrought with a square loop to receive the main brace.
- t. A body-loop for a gig, which hangs from the pillar, through which it is bolted, having a fpur

or

rob RINGS, STAPLES, LOOPS, AND SHACKLES. or flay without, and a flrong flay within, to preferve the pillar.

u. A fhackle, which bolts on to the top of the fprings, to which it hangs, and receives the brace from the body-loop.

v. The body-loop, with flay and fpring, united: mostly used to a step-piece body.

W. A double and fingle collar-brace ring; the double ring is made with a fquare loop at each end to receive the collar-brace, and is fixed on the top of the perch; the fingle ring is made with one loop, and fixes to the bottom of the body.

x. A check-brace ring; a ring made with a firong forew, to fix in the middle of the corner pillar for the check-braces to loop through.

y. A pole-staple; a large, iron staple drove into the top of the pole at the back part, and which receives the gib to keep the pole tight.

z. A breeching-staple; a staple which screws in the shaft: it use is to receive a breeching-strap of a one-horse harness, to which it is buckled.

1. A fliaft-hook and a fliaft-tug, two things which are meant for the same purpose; that is, to receive the bearing-tugs of a one-horse harness.

2. A pole-hook, a strong, long hook, fixed on the end of a pole, by means of two bolts in a plate: its use is to hang the middle splinter-bar to, when sour horses are used. 3. A lug-hook, which is a plate turned at the top, having holes on the fides to fcrew it to the fide or end of a trunk, by which it hangs.

SECT. 10.

JOINTS AND PROPS.

BY joints is to be understood the iron-work by which the heads of chaises, landaus, phaetons, &c. are fixed up or let down; and the props are what the ends of those joints are fixed upon and supported by.

- 4. A joint for a landau head, which is fixed on two props only.
- 5. The joint for a chaife or phaeton head, which is obliged to be double, and fixed on three props.
- 6. The bottom, top, and middle props, for the joints to be placed on, and which are fecured by a nut: the bottom prop fustains the main purchase, and is the strongest.
- 7. The neck-plates, which are feparate, thin plates, made to screw on each of the flats; they are all placed on each fide a bolt, on which the head is made to act.

SECT. 11.

S T E P S.

THE steps in this representation are only those of necessity, and which are included in the value of the carriage already mentioned. The double and treble steps, requiring more than the ironwork to make them complete, are hereaster treated on, and their separate value affixed.

- 8. A footman's step; this step is fixed to the hind part of a carriage, having a back stay thereto, to strengthen it.
- 9. Single steps to a one-horse chaise carriage, &c. having also the stays, shewing the two principal forms they are made in.

MANY of those articles of iron-work are unconnected with the bodies and carriages already stated; but they compose a part of the additional and sollowing requisites, in which their value is also included; such as the boots, coach-boxes, &c.; but they are here represented, to make the knowledge of them more complete.

CHAP. VI.

WHEELS.

PON the fuperior advantage given to the motion by the different heights of the wheels, opinions are frequently divided; fome maintaining the large, others the smaller wheel. On smooth ground the smaller wheel moves quicker than the large; but on a rough or uneven surface, the large wheel has the preference, as it will easily overcome the resistance which obstructs the small one.

Wheels should be made, to four-wheeled carriages, as near of a height as the construction and appearance will admit; and if not required for heavy work, the lighter they are made the better. The fixtures, from whence the draught is taken, should be placed rather above the centre of the largest wheel, for advantage of draught.

The members of a wheel are of three descriptions, viz. the nave, the spokes, and the sellies. The nave is the stock, made of elm, in which all the spokes are fixed, and in which the axletree or wheel-box is confined, to receive the axle-

arm. The spokes are straight timbers, made of oak, sirmly tenoned in the nave, and are the support of the sellies or wheel-rim. The sellies, made of ash or beech, are the rim of the wheel, which is divided into short lengths, in the proportion of one to every two spokes: those are fixed on the spokes; and, on them, the iron or strakes, which maintains the wear, are nailed.

The height of the wheels regulates the number of spokes and fellies that they are to contain; as the larger the circumference of the wheel is, the number of spokes required is greater in proportion; they should not be, to any wheel, more than sisteen inches apart on the fellies between the spokes.

The usual height of wheels extends to five feet fix inches, and are divided in four proportions, to contain from eight to fourteen spokes, and only half that number of fellies; and are reckoned eights, tens, twelves, or fourteens, which are the number of spokes in a wheel, or fellies in a pair. The height, which regulates the number, is, for an eight-spoked wheel, not to exceed three feet two inches; for a ten, four feet six inches; for a twelve, five feet four inches; for a fourteen, five feet six or eight inches. These are the extreme heights for the different number of spokes to each wheel, which should be rather more than less, in particular to the fore wheel of a four-wheeled carriage, which



which receives more stress than the hind one; and the rule is, when the hind wheels are of that height to require sourteen spokes, the sore one, if under the necessary height before stated, should have twelve; never allowing the sore wheels to have but two spokes less than what is needful for the hind ones.

There are three descriptions of wheels, viz. the straked, the hooped, and the patent rim: the disference of either is only in the rim; so that in wheels there are four heights, and three sorts, which make twelve different prices in the whole, supposing them all of one size; but as they are made lighter for phaetons and chaises than for coaches and chariots, the prices vary accordingly.

PLATE XI.

Fig. 1, 2, 3, and 4, are wheels of four different heights, shewing the number of spokes each wheel ought to contain, and the difference of the three forts now generally used, the hoop, the strake, and patent rim.

Fig. 1. A hooped wheel, called an eight, made with fellies, and hooped on the rim with an entire piece of iron.

- Fig. 2. A straked wheel, called a ten, made on the common principle, with fellies, and the iron rim made in short lengths, called strakes.
- Fig. 3. A hooped wheel, called a twelve, with fellics, and a hooped rim of one entire piece.
- Fig. 4. A patent wheel, called a fourteen; this is the patent rim, made of one piece of timber, shewing the nuts and bolts with which the rim is fastened.
- Fig. 5. The nave, or flock, which is the centre of the wheel, in which the spokes are fixed.
- Fig. 6. The spoke, which fixes in the stock, and supports the rim.
- Fig. 7. The felly, shewing the pins or dowels on the end, by which it is kept secure at the joints.
 - Fig. 8. The fide view of a straked wheel.
 - Fig. 9. The fide view of a rimmed hoop wheel.
- Fig. 10. The strake, which is the short iron with which the common wheel is rung.

THE PATENT OR BENT-TIMBER WHEEL,

HAS the rim of one entire piece, bent to the circle, instead of short lengths, or fellies, which are hewn to the shape; the strength of the bent timber is preserved while the other is destroyed; besides, it is hooped with iron, instead of being shod with strakes, and will often last twice the time longer in wear than the others will do, has a much lighter and neater appearance, and on that account is often preserved.

The mock patent, or hooped wheel, comes very near the others in appearance and use, particularly if made with ash fellies; as the preservation of both lies in the hoops that the wheels are rimmed with. It is composed of part patent and part common, having the timber the same as the strake, and the iron as the patent wheel.

The common fort of wheels are preferred by many of account of their being more easily repaired than the hooped or patent wheel, which is certainly right; but, though the repairing of them is more difficult, yet they are much less subject to need it.

PRICE OF WHEELS, PER PAIR, OR SET.

0

000

When the fellies, or rims of wheels, are moulded, which they sometimes are, an additional charge must be made. In general, the warious heights of wheels regulate the extra charge; but, when required to be made much heavier for a coach or chariot, a proportionate addition in the price must be made of 18s, in the set.

Those prices do not include the painting, for the difference of which see Supplement, page 49.

SECT. 1.

BOOTS OR BUDGETS.

BOOTS and budgets are mostly understood as one article, though fo differently called: they are all intended for one purpose, which is that of carrying luggage, and are mostly fixed on the fore part of the carriage, between the springs: that wherein the principal difference lies, is made with a loofe cover, and is properly the budget, being made convenient for trunks; those budgets, for travelling carriages, or common post-chaises, are, by far, the most useful; the others are boots, of a trunk form, made more fquare, and are mostly used for town carriages, but can be of no other advantage than that of carrying loofe hay, horse-cloths, &c. From one or other of these boots, conveniencies are fometimes made for the substitute of a coachbox, to fave labour to the horse when the carriage is used for post-work, or to preserve the view from within uninterrupted by a coach-box and hammercloth.

Boots are frequently used at the fore end of phaetons, and then mostly have the fore springs fixed thereto by means of carved blocks, which are bolted to their sides, and usually have the step

for the entrance to the body fixed or hung thereon. Boots and budgets are sometimes used to the hind part of travelling carriages, but more frequently used to the hind parts of phaetons, gigs, or curricles, and are of two fizes less than what are used to coaches or chariots; they are all so near in form as to make the description given in the plate sufficient for the general purpose of information.

PLATE XIII.

Fig. 1 and 4. Are the common, fquare, japanned boots, mostly made of thick elm, and covered with strong russet leather, welted round the sides, opens in the front with a door, which has an iron plate screwed round the edges for it to shut against, and is fastened by means of a bolt and thumb-nut, or private lock.

Fig. 2. A platform, or luggage boot, made as the skeleton is represented in Plate vii, with iron-framed sides, which are here, in Plate xiii. represented covered with a stout black-dressed leather, over which the case or cover, made of the same, is placed, and buckles to the sides, back, and front; the borders of which should be welted to the top-piece, as they sit much better than when made of one piece of leather, as they

fometimes are. Within those budgets are straps fixed to the bottom, to confine whatever is placed in them, which otherwise would be injured by the motion of the carriage.

Fig. 3. A boot made with a convenience for the coachman to fit on to drive; this boot requires to be made much stronger than the others. owing to the weight of the man, and, to make it eafy to him, may be hung upon fprings, as represented; which springs also carry the body. This boot should be framed of strong ash, and boarded for the leather, with half the top to throw up to a perpendicular position by means of two irons of a femicircular figure, which run in a groove or staple fixed in the framing, and are confined, when up, by a thumb-screw on each fide; on the infide of the top is made the feat, which takes up but little room in the boot when down; the front lets quite down, but is stayed, to answer the use of a footboard, by means of two hinged, flat stays fixed by the same screws as the irons are; it is fastened, when down, by the bolt on the front paffing through a plate on the top, and fecured by a thumb-nut; those are readily placed, and should have a door to open behind, if the feat is to be made fixed.

Fig. 4. A phaeton boot; this boot is made fimilar to Fig. 1, but not of fo square a form, but is obliged to be made rather stronger, on ac-

count of receiving the weight of the fore part of the body, which is fixed to the springs that are bolted on blocks to the sides; this has always a step on the sides, from which, sometimes, other steps are to hang; they sometimes open at the top, and sometimes at the back or fore ends.—

For the Salisbury Boot, see Coach-boxes.

Coach, chariot, and large phaeton boots or budgets, vary so little in their fize as to make the difference in value not worth notice: the fizes beneath those are two, and are used to gigs, curricles, middle and small-fized phaetons; so that, on the whole, they may be considered as of three proportions, which usually are as follow:

| | Long. | Wide. | High. |
|--------------|----------------|-----------------|-------------|
| Large fize, | 3 ft. 0 in. —— | Wide 2 ft. 3 in | 1 ft. 6 in. |
| Middle fize, | 2 ft: 3 in. — | · 1 ft. 8 in | Ift. 3 in. |
| Small fize, | 1 ft. 6 in. — | 1 ft. 2 in. —— | 1 ft. oin. |

PRICE OF BOOTS AND BUDGETS.


| | L | arge. | . 1 | M | Middle. | | | Small. | |
|--|----|-------|-----|----|---------|-----|----|--------|----|
| | £. | s. | d. | £. | 5. | d. | £. | 3. | ď. |
| A platform or incoage budget. | | | | | | - 1 | | | |
| as Fig. 2. — — A trunk-boot, as Fig. 1 and 4 | 8 | 0 | 0 | 6 | 0 | 0 | 4 | 0 | 0 |
| A trunk-boot, as Fig. 1 and 4 | 5 | 0 | 0 | 3 | 10 | 0 | 2 | 0 I | 0 |
| A framed trunk-boot, to open | | | | | | | | | |
| with a feat for the coachman, | | | - 1 | | | | | | |
| as Fig. 3 — — | 10 | 0 | 0 | 9 | 0 | 0 | 8 | 0 | 0 |
| A ditto framed, for a coach-box | | | 1 | 1 | | | | | |
| to be placed on, as in Plate | | | | | | | | | |
| xiv. Fig. 3 | 6 | 0 | 0 | 4 | 6 | o | 3 | 3 | 0 |
| | | | | • | | | - | 9 | |


Those are supposed to be all made on one and the same principle, only reduced in their sizes, and the statement will answer to every kind of carriage; and any that come within or between those sizes may easily be ascertained hereby: but if any of the platform-budgets are made with wood sides, instead of iron frames covered with leather, as the small boots frequently are, then one-fourth may be deducted from their value.

CHAP. VII.

PLATFORMS, OR RAISED HIND AND FORE ENDS, AND BLOCKS.

THOSE platforms, raisers, or blocks, are added to a carriage, either as matter of necessity or appearance, but mostly for appearance, being generally ornamented with carving in different degrees; their use is to elevate and support the budget, boot, hind foot-board, and springs; they are generally placed on the side of the carriage, and relieve the inside framings from being obscured by the platforms, as they are lightened and moulded, and give to the carriage a more airy appearance: being of various designs, they are all omitted from the former charge of the naked carriages as stated, so that any description may be added according to fancy.





Millidan do

SECT. 1.

RAISED HIND ENDS, PUMP HANDLES, AND SHORT BLOCKS.

Fig. 8, 9, 10, 11, 12, 13, 15. Those different forts of hind ends are for one and the same use, viz. for relieving the platform or footboard from the hind framings to whatever height is necessary: the difference is, that the pump, plow, or guard handle, (Fig. 9, 11, and 12) are made to extend in the form of one of those handles mentioned, and are strengthened by iron plates; these serve for the servant to help himself up by, and to keep the horses of other carriages from coming too near to do injury to the pannels. The short blocks (Fig. 8 and 10) are what are used to post-chaise carriages, or to support a platform for standards; they do not extend further from the hind fpringbed than what ferves to ornament them.-The phaeton and chaife blocks (Fig. 15) are of various forms. If the hind end is narrow, with two bars only, they are made like the short blocks; but, if wide, for long fpring blocks, they extend to the furthest bar to fill up the great space, and form a large platform for a trunk, &c. to be placed on occasionally.

SECT. 2.

RAISED FORE ENDS, OR FORE BLOCKS.

Fig 5, 6, and 7. Those fore blocks are the fame to the fore ends, as the others are to the hind ends, to raise the budget or boot, and relieve the framings, in order to affish the appearance of the fore part of the carriage: those mostly have their bearings across the framings between the springs; there is also a fore bar, on which one of the bearings rests, that is frequently called a block, but can only be considered a block when ornamented to answer the sides; it bears a proportion in value of about one-sourth of the other two; so that, when omitted, it may be deducted from the amount given, which includes it.

SECT. 3.

SPRING BLOCKS.

Fig. 13 and 14. Spring blocks are of two forts, which materially differ from each other; the one is to raise the hind springs, the other the fore ones; and, like the others, are more or less ornamented; but those represented are of the largest

largest and superior kind, from which they may be reduced to any pattern. Long blocks or platforms are frequently fixed between them when a hind budget is not used, for the purpose of filling up a large vacancy across the bars.

SECT. 4.

CUSHIONS AND STANDARDS.

Fig. 11 and 12. Footman cushions were intended to make the fituation of the fervant more comfortable, but are now feldom made otherwife than in the form of a cushion, with boards only, covered with leather, without any fort of fluffing, to make them more easy than a common footboard: their chief use is to raise the footman, and to ornament the carriage, particularly when standards and wings are added to them, which are also affisted in their ornament and strength with the irons that support them. The carving introduced in those standards is also a great addition to their appearance; and they are at present the principal ornaments to the hind part of a carriage. Their advantage, befides ornament, is to prevent other carriages coming fo close behind as to injure the fervant or pannels.

PRICE OF RAISED HIND AND FORE ENDS, BLOCKS, STANDARDS, AND CUSHIONS.

THOSE articles are the fame in value whether to a coach or chariot carriage, for which they are principally used. The difference in their price arises from the manner in which they are ornamented; and to state them sinished in the three different ways, as are represented in the plate, will furnish sufficient information of the general variety now in use.

| | Plain | | | A little | | e | | | |
|--|---------|-------|----|-------------|--------|-----|-------------|--------|----|
| | Moulds. | | | ornamented. | | | ornamented. | | |
| | ζ. | 5. | d. | £. | 5. | d. | £. | 5. | d. |
| Fig. 9 and 11. A pair of pump, plough, or guard-handle blocks | | | | | | | | | |
| and footboard — — — Fig. 8 and 10. A pair of short | 2 | | | | | - 1 | | 0 | 0 |
| blocks and footboard — Fig. 5, 6, and 7. A pair of raif- | | 10 | | İ | | 1 | 3 | 0 | Ò |
| ed fore end or budget blocks | I | 10 | 0 | 2 | 10 | 0 | 3 | 10 | 0 |
| |] | Plain | | | | | bo | ted to | , |
| Fig. 11. A footman-cushion only Fig. 12. A footman-cushion with | 2 | 2 | 0 | 2 | 18 | 0 | | 16 | |
| hind standard - | 6 | 0 | 0 | 6 | 18 | 0 | 7 | 18 | ٥ |
| Fig. 13. A pair of hind fpring- | | arge | • | _ N | Iiddle | 2, | 8 | mall. | |
| blocks for a phaeton — Fig. 15. A platform for ditto | 4 | | | 1 | | | 2 | 2 | 0 |
| raised with blocks Fig. 14. A pair of fore spring- | I | 10 | 0 | 1 | 5 | 0 | 1 | 0 | 0 |
| blocks only — — | 1 | 0 | 0 | ٥ | 15 | 0 | 0 | 10 | 0 |

With those articles; the expence of putting them on, and the materials used, are included in the above statements.

CHAP. VIII.

COACH-BOXES.

HANDSOME coach-box is a great orna-I ment to a carriage. Of these there are various forts now introduced, instead of riding post, to fave unnecessary burden to the horse, and fatigue to the driver, which are two very material objects. The objection by many perfons to a coach-box, is the obstruction it gives to view; but they may be fo adapted as not materially to affect the fight from the front windows; and any convenience, however fimple, is by far better than fatiguing both man and horse; but, to carriages used in town, a substantial coach-box is indispensably necessary, as it affords so material an advantage to the driver; nor is the view from the front so great a matter of concern as if intended for country use.

SECT. 1.

STANDARD COACH-BOX.

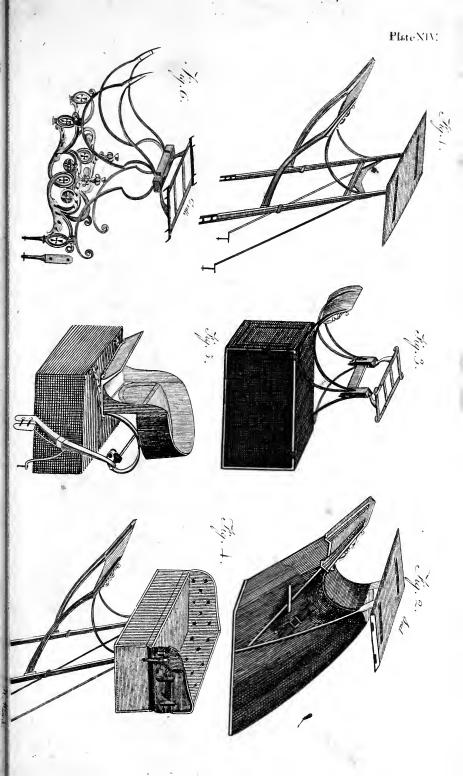
Fig. 1. This coach-box is the most general and simple in use, as it is light, and convenient to remove on any occasion; it is mostly preferred for those carriages that are alternately used for town and country: they are simply fixed by means of plates, which clip the transom, and are stayed on the hind or boot bar, and fixed with collar-bolts.


SECT. 2.

THE SALISBURY COACH-BOX.

Fig. 2. The Salisbury boot, though of a bulky and heavy appearance, is by far the most convenient and fashionable coach-box in use: it is boot and coach-box together; and although it be apparently heavy, it is not more so than the common coach-box and boot, together, as the inside is all a cavity, which is peculiarly convenient to carry parcels in, or to contain the coachman's requisites, having a large, slat bot-

tom,





tom, which, resting on the framings or blocks, makes it more steady than other coach-boxes on the common principle. This sort, however, is not so convenient to remove, and requires, when taken off, to have the vacant space silled by another kind of budget, such as is usually put on to post-chaises.

SECT. 3.

IRON COACH-BOXES.

Fig. 3 and 6. The iron coach-boxes are of the most agreeable design, of a very light appearance, but are more heavy than the others. They are made to fix on the top sides of a boot, or are supported on rich ornamented blocks: they can easily be taken off from the boot; but from the blocks it is never necessary, being only used to handsome town carriages. Their form differs agreeable to the fancy of the builder; but are mostly of either of those designs that are represented; the one shewing the footboard, and brackets or ledges on, and the other without them.

SECT. 4.

TRAVELLING COACH-BOXES.

Fig. 4. The difference of this coach-box lies in the feat only, is principally used for travelling carriages, but which may be made to any of the three last-described coach-boxes, though mostly used to the one represented: it is made with iron frames at the ends, covered and lined with leather all round, with a cushion of the same, and has leather falls, which answer the purpose of a hammercloth: it is fixed on to the top iron-work with bolts, having a cradle, the same as the others, for the feat; they fometimes hang upon springs, and are made with a head and knee-flap the same as to a one-horse chaise; their use is to make the fituation of the fervant more comfortable, and more fecure from danger, when travelling on bad roads: they can be made fo as to take off occasionally, and have the usual seat and hammercloth put on.

SECT. 5.

THE CHAISE COACH-BOX.

Fig. 5. This is made in imitation of a chaife body, and occasionally placed on the boot; is of a fize for one or two persons to fit in, frequently intended for the proprietor's own pleafure to drive, or to give more freedom to view from the front windows. They fhould always be lined with leather, and hung fo as to be eafy to ride in; a pair of springs should be fixed to the front part, and hung or fixed to the boot; the hind parts should be supported, from those springs which carry the body, by means of a bar which croffes them, having the loop of the coachbox made to encircle this bar, and to hang thereon with a short brace. This kind of a coach-box may be made to fix on a one-horse chaife carriage, and ferve both purposes; but if for this purpose only, it is usually made much more simple than the one described.

SECT. 6.

THE COACH-BOX SEAT AND CRADLE.

COACH-BOXES are not complete without cradles and feats; but as, on fome occasions, they may be separately wanted, the separate statements will therefore be necessary, and their value may be added to the coach-box.

A cradle is a leather platform, made to receive the feat: it is fattened to the loops on the feat irons, and is either buckled or tied thereon, fo as to let loofe or tighten at pleasure. By those cradles the feating for the coachman is made comfortable, and is generally adapted to their several conceits.

The feat is a long-formed cushion made of various fizes, but mostly two feet three or four inches, by three feet ten inches, or four feet long, made of strong canvass and leather, stuffed with straw, and covered over with cloth or baize, lined at the bottom ends with strong pieces of leather, called galling-leathers, which rest on the seat-iron, and preserve it from wear by rubbing thereon. It is fixed on the cradles by straps which pass through it towards the ends, which straps are sastened to the fore standards. Sometimes those seats are sastened to the seat-

irons with straps and buckles; the feat-irons then extend to the width of the feat, which has two square holes in each end for the straps to go through: this method gives more length to the cradle, and makes the feat fink in the middle by the coachman's weight, whereby it is more easy to ride on.

PRICE OF COACH-BOXES.

| 4, 11, 21, 22, | | £٠ | š | ď. |
|---|----------|----|----|-----|
| A common coach-box, as Fig. 1. | | 3 | 15 | 0 |
| A Salisbury ditto, as Fig. 2. | | 8 | 15 | ٥ |
| An iron ditto, as Fig. 3. and 6. | | 8 | 10 | 0 |
| A framed boot for ditto, | | 5 | 5 | . 0 |
| Carved blocks for ditto, as Fig. 6. | _ | 8 | 8 | 0 |
| A chaife-box without the boot, Fig. 5 | | 10 | 0 | 0 |
| A coach-box budget, as Plate x11. Fig. 3, | the | | | |
| fprings excepted | <u> </u> | 10 | 0 | • |

SEATS AND CRADLES.

| | | £. | 5. | do |
|---|-----------|----|----|----|
| A common cushion seat | | 0 | 18 | 9 |
| A cradle and straps for ditto — | | 0 | 12 | O |
| A travelling coach-box feat fixed on the fe | at-irons, | | | |
| as Fig. 4. | | 3 | 13 | 6 |
| A ditto with springs | - | 7 | 7 | 0 |

SECT. 7.

TRIMMINGS.

THE trimmings about a carriage, with which the cloth is ornamented, have, within these few years, been much increased, both in quality and quantity. Therefore, to ascertain the value of linings or hammercloths with any accuracy, it is necessary to represent the various sorts of trimmings in use. That which is most generally used is made of worsted, with narrow silk stripes or lays, and is two inches and a half in width; from that it extends to three, three and a half, or sour inches; but, for extraordinary purposes, such as hammercloths, it will run to eight or nine inches.

The quality and breadth make a difference in the price. It is frequently made of cotton mixed with worsted; and sometimes, for very superb carriages, it is made of filk only. There are other forts of very narrow laces made, such as are used to seam the cloth with, or to cover the nailings; the one is called seaming, the other a pasting lace; the colours of which are made to match those in the broader patterns, but cannot form much of the figure, on account of the width. The pattern or figure of lace makes no difference

of expence, when the arms or crest are worked in them, and then of course are extra, on account of the difference in workmanship. Fringes have also been greatly improved upon, and, like the laces, are to be valued according to their width and quality; as also if ornamented with button-hangers, which are mostly put on them with a very good effect. The common width of fringe, including the gimp head, is sive inches and a hals. To form any statement of the different prices of hammercloths and linings, it will be first needful to state the separate prices of the different forts of lace and fringe, and then the value of any hammercloth or lining may be collected from the quantity used on either occasion.

PRICE OF LACES.

| | , | | | | | | | | | |
|--------|--------|-----|--------|--------------|--------------|-------|--------|------|-------|----|
| | 4 | W | orsted | . w | orste | d & (| Cotton | Sill | k onl | y. |
| Inches | | per | yurd | | per | yard | | per | yard | |
| Wide. | | s. | d. | | Ś. | d. | | 5. | d. | |
| 11:0 | Figure | Ī | 4 | | ı | 8 | | 4 | 0 | |
| 2 } | Crest | 2 | 0 | _ | 2 | 4 | _ | 4 | 8 | |
| | Arms | 2 | 8 | - | 3 | 0 | | 5 | 4 | |
| ٠ ر | Figure | 2 | 0 | | 2 | 4 | _ | 6 | 0 | |
| 21/2 | Creft | . 2 | 3 | | 13 | 0 | | 6 | 8 | |
| | Arms : | 3 | 4 | - | . 3 - | 8 | 7 | 7 | 4 | |
| · · | Figure | 2 | 8 | | 3' | 0 | _ | 8 | 0 | |
| 3 { | Crest | 3 | 4 | . — | 3 | 8 | | 8 | 8 | |
| : L | Arms | 4 | 0 | _ | 4 | 4 | _ | 9 | 4 | |
| 7 | Figure | 3 | 4 | | 3 | 8 | | 10 | 0 | |
| | Crest | 4 | 0 | _ | 4 | 4 | | 10 | 8 | |
| .(| Arms | 4 | 8 | | 5 | 0 | | 11 | 4 | |
| (| Figure | 4 | 0 | | 4 | 4 | | 12 | 0 | |
| 4 3 | Crest | 4 | 8 | | 5 | 8 | | 12 | 8 | |
| (| Arms | 5 | 4 | | 5 | 8 | | 13 | 4 | |
| | | | | | | | | | | |

Befides those broad and binding laces, there are some very narrow, that are invariable in their fize, called seaming and pasting-lace; and also small trimming, called roses and French strings. The seaming is what the cloth is seamed with; the pasting is what covers the nailings of the cloth; the roses are what go round the holes of the cloth where

where the hand-holders are placed; and the French strings are what the glass-strings are held by.

| | Worsted. | | | | Cot | ton. | Silk. | | |
|--------------------------|----------|---------|----------------|---|---------|------------------|-------|---------|---------|
| Seaming lace, per yard | _ | s. O | d. 6 | - | 5. O | d. 6 <u>1</u> | _ | s. 1 | d. 8 |
| Pasting ditto, ditto | - | 0 | $5\frac{1}{2}$ | _ | 0 | 6 | | 1 | 6 |
| Roses, par doz. | - | 3. | 6 | | 4 | 0 | | 16 | 0 |
| French strings, per pair | | 2 | 0 | | 2 | 6 | - | 6 | 0 |

If, on any occasion, a small quantity of broad lace is required of any particular pattern, and a loom is necessary to be set for it, an expence is incurred from 10s to 20s. according to the pattern or width, besides the price of the lace. The least quantity a loom can be set for, without a charge, is 20 or 24 yards of broad lace.

SECT. 8.

FRINGES.

SILK fringes are fo feldom used, that any obfervation on them is unnecessary. Those of any fignification are what are used to hammercloths, and are of two sorts, the plain and ornamented, (see Plate xv. letter b) and are usually of the K 4 following following width and prices. The value of the ornaments called button-hangers, which are afterwards put on the fringe, is proportioned by the number of buttons on each hanger, which is regulated by the depth of the fringe.

PRICE OF FRINGES.

| | Plain Worsted Fringe. | Worsted and Cotton Fringe. | Number of but- tons to each |
|---------------|--------------------------|-------------------------------|--------------------------------|
| | Per Yard. | Per Yard. | hanger. |
| | s. d. | s. d. | |
| 5 inches deep | 2 8 | 3 4 | 3 |
| 6 ditto | 3 4 | 4 0 | 4 |
| 7 ditto | 4 0 | 4.8 | 5 |
| 8 ditto | 4 8 | 5 4 | 6 |
| 9 ditto | 5 4 | 6 6 | 7 |

The ornaments or hangers, to either fringe, exactly double the price, allowing fix hangers to a yard.

sect. 9.

HOLDERS AND STRINGS.

BY holders and strings are meant the lace, which is made up with tassels, and lined with cloth or leather, for the purpose of holding by, or drawing

ing up the glaffes with; they are usually made of a greater width than the other lace, with which the lining is trimmed.

In a complete trimming, there are three defcriptions of holders or strings, viz. the handholders, the swing-holders, and the glass-holders, or glass-strings, (see Plate xv. letters a, b, c) each of which is the same in value; these are called inside holders. There are, besides, outside footman-holders, which buckle on the back part of the body for the servant to hold by, sometimes used in sets (or sour) and sometimes in pairs only: These holders are not always made of lace, but frequently of a strong wove worsted, called a webbing, in which only the colours, and not the sigure, can be worked; these are the cheapest and most durable, but the lace-holders accord best with the other trimmings.

To state the price of holders, a reference must be had to the value of the different forts of lace, adding to the quantity of lace used for each holder the price of the trimmings used to complete them, such as the tassels, the plated buckles, and the leather billets, with which they are made, to hang on the staples behind.

Every infide-holder takes a yard of lace, and every footman-holder a yard and a half.

The expence of making up the holders, with lining, taffels and buckles, is equal to the price

of the plain lace; so that doubling the value of the lace, gives the price of the holders: but where the crest or arms is worked in the lace, the value of the taffels, &c. is only to be added to the amount of the figured or plain pattern lace-for example, one yard and a half of lace for a footman-holder, two inches and a half wide, at 2s. per yard, is as. worth of lace; the taffel and the billet and buckle to complete it, is also gs. which makes 6s. for a holder of this description. The fame breadth and quantity of lace, with the arms worked thereon, is worth 5s. and the trimmings, &c. only as. which makes for this pattern-holder 8s.; fo that a pair of worsted lace footmanholders, two inches and a half wide, common figure, is 12s.; if with arms worked in the lace, 16s.

PRICE OF HOLDERS.

| | | | hand- ders, | Footman holders. | | | | | | |
|-----------------|----------------|-----------|----------------|------------------|-------|-----|------|------------|--|--|
| Inches Wide. | | and glass | | Of s. | lace. | 1 | Of a | veb. d. | | |
| 2 | Worsted | 2 | 8 | 4 | 0 | - 1 | 3 | 0 | | |
| | Cotton | 3 | 4 | 5 | 0 | - 1 | 4 | 0 | | |
| 21/2 | Worsted | 4 | 0 | 6 | 0 | - 1 | 4 | 0 | | |
| 2 2 | Cotton | 4 | 8 | 7 | 0 | - 1 | 5 | Ó | | |
| _ 1 | Worsted | 5 | 4 | 8 | 0 | | 5 | 0 | | |
| 3 | Cotton | 6 | 0 | 9 | 0 | | 6 | 0 | | |
| . 1 | Worfled | 6 | 8 | 10 | 0 | . | 6 | 0 | | |
| 31 | Cotton | 7 | 4 | II | 0 | - 1 | 7 | 0 | | |
| | Worsted | 8 | o | 12 | 0 | | 7 | 0 | | |
| 4 . ; | Cotton | 8 | 8 | 12 | 0 | , | 8 | 0 | | |

Web-holders are usually made with worsted only, because the cotton so soon soils.

From these statements of trimmings, the value of every description of hammercloths or linings is to be obtained by first knowing the quantity necessary to be used, which is hereaster mentioned.

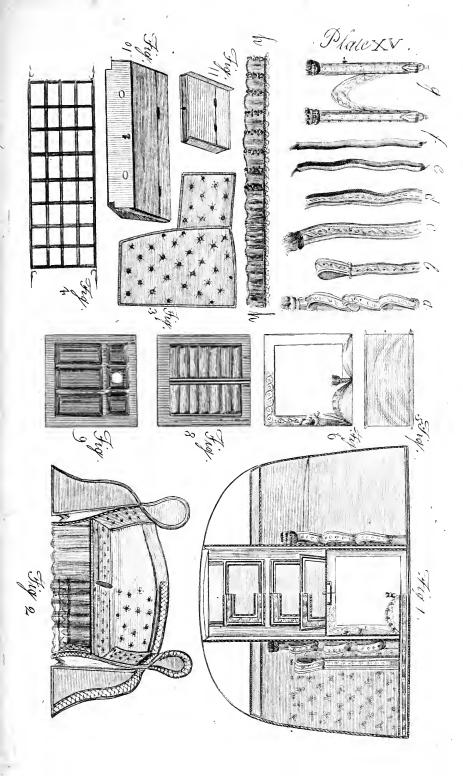
CHAP. IX.

PLATE XV.

THE LININGS AND INSIDE FURNITURE OF BODIES.

HE lining the infide of a body requires some attention to give it those advantages necessary for a gentleman's carriage. A richness in its ornaments is the most material thing; and the difference of expence, which is principally in the lace, is so trisling when compared to its ornamental advantages, that it would never have been considered an object, had it been fully known. The colours of the cloth make no difference in the value, except scarlet or crimson, which make an addition of exactly one-third in the price of the cloth.

Those generally used for close carriages are light-coloured cloths; those for open carriages are of dark, or mixtures. The cloths should always be of the very best second, if not superfine; but second is what is mostly used. The quilting





of the cloth with small ornaments, called tusts, also gives a richness to the lining; those should match the colours used in the trimmings; and the trimmings should be of such colours as are used in the liveries, but of any fancy pattern. The crest or arms lace has a noble appearance; but if the width of it exceed three inches and a half, it looks heavy. A fullness of cloth to the seat-falls should always be allowed, and a lace of two inches and a half breadth for the holders used on the plainest occasions; that for binding the falls, pockets, &c. two inches; but as the value of different trimmings can only be known by a separate description of the ornaments used, a reference to them will be found very necessary.

SECT. 1.

Letters a, b, c, d, e, f, g, b, (Plate xv.) represent the various trimmings with which the linings and hammercloths are ornamented, and, on account of the variety, are each described by small letters.

a. The hand-holders, are the loops for the hands to hold by, made of a yard and a quarter of lace, cut in fhort lengths, and nailed on the standing pillars, through part of the lining and oval

oval trimmings, called rofes; á flat taffel ornaments the bottom piece.

- b. The fwing-holder, a long loop for the arm to rest in, made of a yard and a half of lace, with an ornamented button to loop in different holes, used instead of having clows to project within the body.
- c. The glass string, or holder, is what the glass is drawn up by, made of a yard of lace, ornamented with a slat tassel at the one end, and nailed on the glass frame at the other; having button-holes worked, by which the glass is hung to any agreeable height. All those holders are lined with a thin leather, or cloth, the same as the lining; the glass-holder has a narrow lace, called a French string, fastened to it, which, when the glass is up, keeps it from the bottom.
- d. The binding lace; the lace of different widths, with a tape edge, which the falls, the pockets, and the step linings are trimmed or bound on the edges with; the valent round the roof edge is made of this lace.
- e. The passing-lace, is a narrow lace of about an inch wide, with a taped edge. Its use is to nail the taped part over the other nailings of the cloth, and turning the lace side over, which is passed down, covers all the nailings.
- f. The feaming-lace, is a narrow lace of about half an inch broad, having a tape edge on each

each fide. This lace is fewed round a small cord, and then sewed in the corner seams of the cloth, and also nailed round the edges of the doors or windows.

- g. The footman-holders; those are conveniencies for the servants to hold by, which, if made of lace, are of two pieces, 3-4ths of a yard long, sewed together for strength; but if made of web, are double and lest open, being stronger: they are each ornamented with round or slat tassels, according to the width. The double holders are four in number, the single two; but the single pair has mostly a piece hanging across between the two; they are made up with leather billets and buckles, and are buckled on to staples fixed on the back.
- b. The fringes, which are feldom used but to hammercloths; one half is represented plain, and the other ornamented with button-hangers.

Fig. 1. The infide view of a coach body represented two ways trimmed; the one half shews the plain method of trimming, the other the sull ornamented.

The plain fide has the pockets, the falls, and valents, trimmed with a narrow two-inch lace, and the holders with a two and a half. There are many linings used plainer than this; but agreeable to the present fashion, this is as plain as a lining

lining ought to be, and should be an established rule to go by.

The ornamented fide has the pockets, falls, and valents trimmed with a broad three inch lace, of the fame width with the holders, having also an extra fide or swing-holder for the arm to rest in. The sides are quilted with small ornaments, made either of cloth or worsted. It shews a session curtain, and the glass frame covered with lace instead of cloth.

Fig. 2. The infide view of a chaife lining, represented with real doors, to shew the sides and back trimmings thereof. The plain side of this body has the wings and falls bound only with a narrow inch and a half trimming; but there are many chaife linings that have no lace round those parts, further than that which the cloth is seamed with; but that is a very plain and ancient method of finishing.

The cushion to the plain trimming is represented only in one length, with a cushion for the driver to sit on. The ornamented side shews the back wings and sides trimmed with a broad two inch and a half lace; the back and sides quilted the same as the coach; the falls are bound with a narrow, and trimmed above with a broad lace, which is the method frequently used of trimming the falls of other linings.

The

The cushion for this is divided, the one half on the seat, the other is placed on a box for the driver to sit on; which cushion must also have a fall, trimmed the same as the other, to cover the box.

SECT. 2.

Fig. 3. A fquab, or fleeping cushion; a thin cushion faced either with leather or filk, stuffed with foft wool, and quilted; they are occasionally added to the insides of close carriages, for the head or shoulders to incline against; they are sometimes made faced on both sides with leather and filk, to be used alternately. Those for the back part are generally made of a smaller size, extending only half the depth of the side one; they are usually bound with a narrow lace or filk ribbon, and fitted on with buttons or strings.

sест. 3.

Fig. 4. A net; a convenience sometimes placed across the roof between the doors, for the purpose of containing light parcels free from injury.

Vol. I. L They

They are made either with narrow thin lace, like a tape, or with worsted line; and may be fixed, or occasionally hung on hooks, as described.

SECT. 4.

Fig. 5. The spring curtain; a filk curtain fixed to a long barrel, containing a spring, which admits the curtain to be drawn down to an agreeable depth, and, by means of a trigger, is instantly drawn up to its place. A stick is sewed in the filk at the bottom, with loop, at the ends, for the line to pass through; which line steadies the sudden motion of the curtain. These things are so convenient, that they are indispensably necessary to almost every kind of close carriage. The Venetian blinds are substitutes for them in a great measure, but that only when the glasses are not wanted to be put up.

SECT. 5.

Fig. 6. The festoon curtain; a filk curtain trimmed with filk fringe; mostly intended for ornament only, being found inconvenient for use; they are fixed over the lights or windows of the doors

FURNITURE OF BODIES.

doors as repref nted, and are fometimes made to hang in a drapery form on the fides, but mostly are used to the top only. They ornament very much the inside of a carriage, but are of no utility otherways.

sест. 6.

Fig. 7. The glass and glass frame: the glass frame is made of thin oak; the one fide is represented covered with lace, the other with cloth, in the usual way. The glass should always be of the best plate; but a great difficulty lies in procuring them, particularly of English manufacture: the French are the best in use. The preferable glasses are those which are free from bladders or veins; but, to clear them from those faults, they are frequently reduced to little more than the substance of crown or common windowglass. It is almost impossible to select them free from bladders; but veins should never be admitted to pass. Their value is only to be rated by their fize, excepting if diamond cut, or bevelled round the edges, which is now out of fashion.

L 2

SECT.

SECT. 7.

Fig. 8. The Venetian blind; a blind frequently used as a substitute for the common shutter and spring curtain, answering either purpose, with the preferable advantage, in hot weather, of admitting the air and excluding the sun, and, when closed, serves the purpose of the shutter, to prevent dust from soiling the carriage while standing by. It acts by means of a spring bolt, with which it is opened to any extent at pleasure. It is mostly painted a verdigrise green, but sometimes, to handsome carriages, is painted of variegated colours, and varnished as the pannels are.

SECT. 8.

Fig. 9. The common flutter, a flutter which is made of mahogany, in a neat manner, with fmall pannels, and a fmall glafs window in the upper middle one: the neatest has a small moulding on the edge of the framings: they all have a lace tape in the middle, and a loop at the top to pull them up by.

SECT. 9.

Fig. 10. The feat-box, a box made to flide under the feat, which fills that vacant place. It is portable, and convenient to carry linen, &c. and is mostly made of thin oak or mahogany.

SECT. 10.

Fig. 11. The driving-box; a box made for the driver to fit on, fitted to the half top of the feat of a chaife, &c. for the cushion to be placed on. It is made as the other is, and convenient for the same purposes.

SECT. 11.

FALSE linings, are linen linings used to cover and preserve the others if good, or to hide them if bad: they are made of the linen usually called yard-wide, and at about 2s. 3d. per yard in value. The roofs are seldom covered, and as much of the trimmings as possible should be shewn.

To bind the edges of the linen lining with a border in imitation of lace, is an additional ornament to it, and is now frequently done.

All those articles may be considered as appendages to the inside of carriages; and their value being separately stated, will enable any person to regulate the different modes of furnishing any description thereos.

QUANTITY OF MATERIALS USED FOR LININGS.

THE variety of bodies, and the different methods of trimming them with lace, and furnishing them with other conveniencies, require them to be separately stated; and that the different prices may be more easily collected, the quantities of cloth and lace used for each kind of plain trimming should also be given, previous to the prices being stated, so that from one slatement the value of all the others may be known, by adding such things as may be wanted out of the common way.

| | l . | | | |
|---|-----------------|-------------------|-----------------|--------|
| | La | ces. | Cle | oth. |
| | Narrow feaming. | Broad binding. | Broad- | Linen. |
| A coach or landau | 78 | 22 | $10\frac{1}{2}$ | 18 |
| As Fig. 2 A chariot or demi- and 3. landau | 54 | 18 | 8 | 14 |
| A phaeton or chaife | 18 | 6 | $2\frac{I}{2}$ | ٠ 5 |
| Wings to chaife or phaeton — | | 4 | 1/2 | 1 |
| Head to ditto | 5 | | 3 | 6 |

PRICE

PRICE OF LININGS.

new one. stuffed up and prepared, as before mentioned in the first statement of bodies, so that the price of new lining an old carriage is the same as that stated for a IHE following are the prices of the various linings complete, after having been

| Ditto, with $2\frac{1}{2}$ inch bordering to imitate lace trimmings — | , | A falle lining to cover the other, except the roof | atto 4 ditto | 34 | 3 | ther laces, $z\frac{1}{2}$ inch | The flow of the lining quitted | he file of the river integral of cloth | Marcaco in Internet of lecond | The body, if made to open landau fathion | EXIKAS to be added to the above description. | | worsted lace, and two inches and a half for holders15 10 0 12 0 0 7 15 0 5 10 0 | The body lined with lecond cloth, and trimmed with a two-inch | | | |
|---|----------|--|---------------|--------|---------|---------------------------------|--------------------------------|--|-------------------------------|--|--|---|---|---|------------------|--|----------------------|
| 1 | 1 | 1 | | 1 | | | | _ | _ | - | | | <u> </u> | ÷ | 7 | _ | |
| л . | 4 | 3 10 | 3 1 | w | 13 | 1 | H | 00 | + | I | | | 5 I | | • | ိုင္ပ | |
| ~ | 0 | 0 | 00 | w | 7 | I | 1 | 0 | 0 | 1 | | | 0 | | ۶. | ach. | |
| <u></u> | <u>o</u> | 0 | 0 | 81 1 0 | 0 | 6 | 0 | 0 | 0 | 6 | | | 0 | - | <u>م.</u> کرز | | _ |
| - | ~ | 2 1 | 2 | _ | _ | 0 18 | 0 10 | 5 | .03 | 1 | | | 13 | | • | Cha | |
| 0 0 | י در | Š | 3 | | | | | 0 | 0 | I | | | 0 | | ٠. | riot. | |
| <u>_</u> | <u>_</u> | .0 | 0 | 0 | 0 | 0 | 0 | 0 | 0 | <u> </u> | | | 0 | | <u>J. J.</u> | _ | _ |
| 2 | I | 2 | 0 | O | O | O | 0 | 4 | | l | | | 7 1 | | • | Vith | C ² |
| 0 | ١ | 2 | 0 | 7 | ٠ | 2 | 0 | 0 | 0 | 1 | | | ν | | | hea | aife |
| Q_ | <u>.</u> | 0 | 0 0 10 0 0 14 | 6 | 5 0 0 7 | 6 | - | 0 4 0 0 2 0 | 0 1 0 | | | | 0 | | J. 1. | <u>.</u> | or F |
| - | | _ | 0 | 0 | 0 | 0 | 0 | 2 | - | l | | | 5 1 | | • | Vith | haet |
| - 5 5 0 4 10 0 2 10 0 1 8 0 | ١. | 0 2 2 0 1 4 0 | 4 | 0 | 7 | S | 0 | 0 | 0 | ı | • | | 0 | | ۶. | Coach. Chariot. With head. With wings. | Chaife or Phaeton. * |
| 0 | | 0 | 0 | 6 | 0 | 6 | 6 | 0 | 0 | • | | | 0 | | d. | ·S. | * |
| | | | | | | | | | | | L | 4 | | | | | |

* These prices only include the lining, without the wood or leather work of the head.

A fet

| • | 1 | | Coach | . | Ci | ario | |
|---------------------------------------|---------|----|-------|-----|----|------|----|
| | ٠, | £. | s. | d | £. | s. | d. |
| A fet of filk squabs, with half backs | , faced | | | | | | , |
| on one fide with filk only | | 4 | 0 | 0 | | 12 | 6 |
| Ditto with Morocco leather | | 4 | 15 | 0 | 3 | 3 | 0 |
| Ditto faced with filk and leather | | 5 | 15 | 6 | 3 | 13 | 6 |
| A net for the roof, either flat or | round | | | | | | _ |
| ftring | | 0 | 10 | 6 | | 10 | 6 |
| A fet of filk spring curtains | | 3 | 3 | 0 | 3 | | 6 |
| A set of sestoon curtains, tops only | _ | 2 | 12 | 6 | 2 | 12 | 6 |
| A fet of ditto with fide drapery | | 3 | 13 | 6 | 3 | 13 | 6 |
| A fet of glasses and glass frames, c | | | | - 1 | | | |
| with cloth, the fize of the glass i | ufually | | | - 1 | | | |
| about 20 inches square | | 6 | 10 | 0 | 6 | 15 | 0 |
| Ditto covered with lace two inches | wide | 7 | 7 | c | 7 | 10 | 0 |
| A fet of Venetian blinds | | 4 | 10 | | 4 | 10 | 0 |
| A fet of mahogany shutters | | I | 15 | 0 | I | 15 | 0 |
| | | | - | - { | | | |
| | eton or | | | i | | | |
| | haite. | | | | | | |
| A samet or oil cloth for the bot | s. d | | | - { | | | |
| A carpet or oil-cloth for the bot- | 7 6 | | | 6 | _ | 10 | 6 |
| Trunks to flide under the feat o | , | | 10 | ł | | | 0 |
| Figures to made under the lear 10 | 15 0 | 1 | 10 | 0 | J | 15 | a |

CHAP. X.

HAMMERCLOTHS.

ITAMMERCLOTHS are among the principal ornaments to a carriage; they are a cloth covering to the coachman's feat, made to various patterns agreeable to the occupier's fancy. The fullness of the plaiting of the cloth, its depth, and the quantity of trimmings thereon, proportion the expence to almost any amount; but those of the general fort are made of a livery or fecond cloth, of fix breadths, which measures nine yards round, and about twenty-eight inches deep, lined with a strong coarse linen; the size of the seat in a great measure regulates the number of breadths of cloth to be used; as the same fullness would appear with five breadths on a feat of three yards round, as fix breadths on a feat of four yards, which is the general fize now in use; and no hammercloth ought to be made with lefs. The top rows of fringe and lace are put on after the hammercloth is made up, and takes no more in quantity than what the feat measures; the others extend round the fullness of the cloth.

SECT. 1.


OIL-SKIN HAMMERCLOTHS.

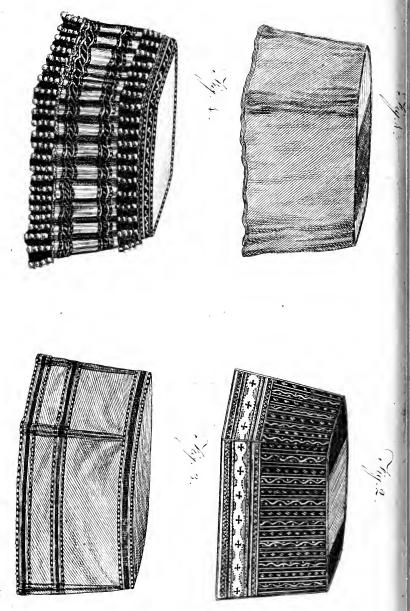
OIL-skin hammercloths are used for the prefervation of the others in wet weather; there are three forts of them, viz. the common oiled linen, the painted linen, and the painted prepared woollen or patent cloth.

The plain oil-skin, though called a skin, is only a thin linen prepared or dressed with oil, and of a very slender texture, owing to the effect the oil has upon it, which it soon rots.

The painted linen is an imitation only of the patent woollen, prepared with colours to refemble them; but are little fuperior to the common fort, yet are often imposed in their stead, though of not one half their value in expense or fervice.

The patent woollen is prepared in fome fecret way on a thin woollen cloth, that, for durability, exceed the fervice of two of the others, but is also confiderably greater in expence: they are painted of various patterns, to suit most colours that the carriage is painted of. The tops of these are always made with a ridge on each side of the coachman's sitting place, which makes a channel to convey the wet from running under him,





Yiunn .

him, and have also thin boards placed up the four corners, to preserve their shape.

SECT. 2.

PLATE XVI.

- Fig. 1. A plain hammercloth, bound at top and bottom, with a narrow binding lace two inches wide; this represents also a plain oiled linen cover of the common fort.
- Fig. 2. Represents the patent woollen and the painted linen covers, which so nearly resemble each other, that the difference can only be discovered on a near examination; the square place on the top is the sitting place for the coachman, which is made of woollen cloth
- Fig. 3. A plain-trimmed hammercloth; the cloth of two colours, trimmed with three rows of lace two inches and a half wide: this is the kind of hammercloth generally used as a cover, made of four breadths, and only plaited at the corners; but, if full plaited, the quantity is as usual.
- Fig. 4. A fuller trimmed hammercloth, having three rows of lace two inches and a half wide; and two of ornamented fringe five inches deep.

PLATE XVII.

- Fig. 5. A full-trimmed hammercloth, with face three inches wide, having four rows of lace, and three of ornamented fringe, so as almost wholly to cover the cloth with the trimmings.
- Fig. 6. The prefent fashion of hammercloths, the trimmings of which are broad, and placed on the bottom only; the lace in the middle is four, and the fringe nine inches deep; a plainer lace is at the top and bottom, two and a half inches broad for the binding; the cloth is of two colours to match the livery; the crests and mantlings are embroidered on the ends.
- Fig. 7. A handsome hammercloth, trimmed with a row of two and a half inch lace at the top and bottom, and a broad four inch lace in the middle; two rows of nine-inch fringe, and filk drapery on each fringe.
- Fig. 8. A hammercloth bound, top and bottom with a lace two and a half inches broad: a row of velvet is placed above the fringe, bound with a narrow lace; also a row of velvet Vandyked at the top, bound the same way, and a deep nine-inch fringe at the bottom, with silk ornaments; the arms, crest, and ornament soliage mantles are worked in embroidery on the ends.

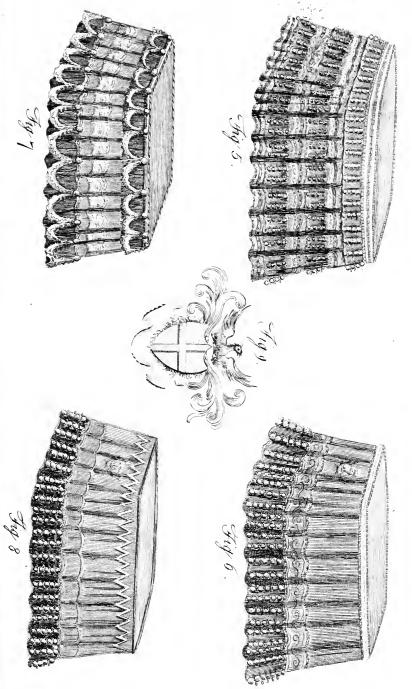




Fig. 9. Represents the embroidery now usually worn upon hammercloths, which is done in various fanciful devices, the principal of which are the arms, crests, and cyphers, worked on the ground plain, or in mantles of the curtain or soliage patterns. They are mostly worked in worsted and silk, and the separate prices are stated with those of hammercloths.

PRICE OF HAMMERCLOTHS.

TO obtain correct information of the value of any fort of hammercloths, it is necessary to know the quantity of cloth and trimmings they are made up with, which depends on the fize of the feat: it measuring in common four yards round, requires nine yards to plait round it, with a proper fullness, which is fix breadths of 6-quarter broad-cloth, cut in lengths of 7-8ths or 3-4ths of a yard, and fewed together; fo that a fixbreadth hammer-cloth, which is the usual fize, takes nine yards of each trimming to go round the cloth, and four vards for the top; fo that to add or reduce a breadth, is to allow one-fixth from the following statements, or one yard and a half of each trimming, and 7-8ths of a yard of cloth, for every breadth added or omitted.

The

The patterns of hammercloths described in Plates xvi. and xvii. being what are generally used, the separate prices are here stated, according as they are described, to convey a ready information of collecting the amount of any other, by referring to the former statements.

| | Livery | . 5 | Second | l. | Su | ıperfii | ne. |
|--|-------------|--------|--------|-----|----|-----------------|-----|
| | Livery | d. L. | s. | d. | £. | 5. | d. |
| A hammercloth made up of fix | [| 1 | | | | | |
| breadths, containing $\hat{\zeta}^{\frac{1}{2}}$ yards | | ļ | | | l | | |
| of broad-cloth, without trim- | | - 1 | | | | | |
| mings — — | 4 10 | 0 6 | 10 | _ | 6 | TO | 0 |
| mings | 1 4 10 | ٠. ۶ | 10 | _ | ľ | | _ |
| Ditto, with the following trimn | nings, of | liver | y clo | th: | | | |
| 13 yds. of 2-inch lace - | | as | Fig. | Ι. | 5 | 5 | 0 |
| 22 yds. of $2\frac{1}{2}$ inch lace - | | | Fig. | 2 | 6 | 6 | 0 |
| 22 yds. of $2\frac{1}{4}$ inch lace, and 9 | vde of a | inch | 1 1g. | 3. | ľ | Ū | • |
| | y u 3. 01 5 | -Inch | T:~ | , | _ | _ | _ |
| ornamented fringe - | .1 | | Fig. | 4. | 9 | 9 | O |
| 31 yds. of 3-inch lace, and 22 | as. or o | -incn | | | ŀ | | |
| ornamented fringe | | | Fig. | 5. | 17 | 0 | 0 |
| 13 yds. of 21 inch lace, 9 yds. o | | | | | l | | |
| and 9 yds. of 9-inch ornan | iented fr | ringe, | | | | | |
| worsted crest and mantling on | the ends | s | Fig. | 6. | 14 | 0 | O |
| 13 yds, of 2½ inch lace, 9 yds. | of 4-inch | lace. | 3 | | ١. | | |
| and 13 yds. of 7-inch fringe, | two ro | ws of | • | | | | |
| filk drapery — | | | Fig. | _ | 18 | 12 | ^ |
| 13 yds. of 24 inch lace, 9 yds. of | of & inch | plain | - 15. | / • | 10 | 12 | • |
| 13 yus. of 24 men face, 9 yus. c | 11 O-IIICII | pram | | | | | |
| fringe, 13 yds. of 4 inch velv | | | | | | | |
| 36 yds of 1-inch binding at | is. mk | | | | | | |
| and mantling on the ends | | | Fig. | 8. | 14 | 7 | 0 |
| EMBROIDER | 37 | | | | | , , | , |
| EMBROIDER | 1. | | | | | orste d Sill | |
| Crest or cyphers only - | | | | _ | I | 5 | |
| Crefts and mantles only - | | | | | 2 | _ | 0 |
| Arms and crefts | _ | • | | _ | | | |
| | - | | | _ | | 10 | |
| Arms, crefts, and mantles | | | | 1 | 3 | 3 | 0 |

For other cloths add the difference of price as above.

CHAP. XI.

PLATED, BRASS, AND COMPOSITION METAL FURNITURE FOR BODIES, &c.

SECT. 1.

THE necessary conveniencies and ornaments for the bodies being of various descriptions, and as variously finished, it is necessary to introduce them separately, that the variety may be the better understood: some of them form a part of the original bodies, which being articles necessary to build with, their value is included in the former flatement of Bodies, and are only here introduced for a general description of their form: some of the other articles have also been formerly represented in the subject of iron-work; but being what are frequently plated, they are here described under that head, and the increased amount, for plating only, is added: there are fome which are only occasionally used, and others that are different in their form from each other, other, which makes it necessary to treat of them separate from the bodies, that their different values may be known, and their advantages the better understood, as represented in Plate xviii.

DOOR PLATES.

Fig. 1. The door-plates, which are made of brass, are fixed round the edges of the door with screws, having, in the solid brass, a bead or moulding which forms two rabbets; the one laps on, and confines, the door-pannel, the other covers the joint when the door is shut.

DOOR HINGES.

Fig. 2, Are strong hinges of a peculiar form, made either of brass or iron, having a ridge on the outside, to stop the door from turning too far back in the opening.

DOOR

DOOR LOCKS AND HANDLES.

Fig. 3. A door box-lock, which is a flat fquare box brazed on a flat iron plate, having within the box a broad flat tongue or bolt, which is turned by a fquare fpindle fixed through it, on the end of which fpindle the handle A is hung, by which the bolt is turned: the form of the handle flould be made agreeable to the pattern of the buckles used for the braces, whether round, fquare, oval, or octagon. Those box-locks are morticed in the door pillars, and fixed by the plate to which they are brazed: a flat plate, with a fquare hole, is funk in the opposite pillar over the mortice which receives the tongue. The handles are mostly plated, and the price is included in the former statements of bodies.

PRIVATE LOCKS.

Fig. 4. Are box-locks, made in the same form and fixed in the standing pillars the same way as the others are in the door-pillars; they are sometimes made with wards, and a bolt, the same as common locks, and are turned with a common Vol. I.

162 PLATED, BRASS, AND COMPOSITION

key, but are most frequently made as the doorlocks, to turn with a pipe-key; the key-hole is covered with a double scutcheon.

DOVE-TAILED KETCHES.

Fig. 5. Are two small iron machines, which sit closely in a dove-tailed joint within each other, and are separately fixed on the shutting door and standing pillar; their use is to prevent the door from dropping or sinking by its weight.

GLASS ROLLERS.

Fig. 6 and 7. These belong to the inside work of a body, for the affistance of drawing up the glasses with; they are made of several patterns, from three to sour inches long, of brass, and are only plated with a thin leaf of silver; as they do not require to be cleaned like the outside plating, they answer the purpose sufficiently well; the sunk rollers are at present most in use, and are the best, being more out of the way.

BUTTONS OR STUDS.

Fig. 8. These are nails with large brass heads; if used to the inside of bodies, are then silvered; but if used for outside purposes, such as for knee-boots, they should be plated, but are seldom so done.

MOST of those articles are what is necessary for building the body with, and are included in the value of bodies in the former statements: what are only occasionally used, and should be charged extra for, will here be stated.

PRICE OF OCCASIONAL REQUISITES.

| A pair of private locks and bolts to the shutters, | £· | 5. | d. |
|--|----|----|----|
| complete, for coach or chariot | 1 | 1 | 0 |
| A set of silvered glass rollers, four inches long | 0 | 10 | 6 |
| A fingle filvered knee-boot button | 0. | 0 | 4 |
| Ditto, if plated | 0 | 8 | 0 |

M 2

SECT. 2.

PLATING.

PLATING is a superficial covering to the buckles and other furniture of a carriage, either with filver or metal of any other malleable quality. Nothing has ever been introduced with a better effect than this mode of ornament; in particular the filver plating, which is now become so general, that almost every hackney carriage exhibits some portion of it.

There is no one article in the carriage can be of a more deceitful quality, as it can be manufactured at almost any price, even cheaper than the original brafs ornaments, and yet look well; in particular the flat plates and beaded mouldings, being manufactured with different proportions of filver foldered on to a certain quantity of metal, which, after being thus plated, is rolled or flatted in mills to any degree of thinness, leaving sometimes but barely the colour of the filver, which is frequently not thicker than a common leaf of beaten filver. Other filver plated articles, which are wrought by hand, fuch as buckles, handles, terrets, &c. are plated in a different way, and cannot be done but with fome degree of thickness; the thinnest of which will wear

fome

fome confiderable time longer than the common rolled filver plating. The difference of light and strong plating is an object worth attending to, as there is more than double the odds of price between the two extremes, particularly in the beads or flat ornaments. A dependence must here be placed on the manufacturer for the quality, as the appearance is so exact, that, unless analysed, no other person can tell the proportion they bear. The patterns of the furniture are numerous; those are the best calculated for wear that have no raifed or sharp edges; the round-moulded furniture has the fairest chance, and is, for the most part, the cheapest; all ornaments that are raifed, fuch as fcrolls, crefts, &c. fhould be of filver, as the cleaning foon spoils them, if only plated.

It is next to impossible to enumerate every article that is sometimes plated; what is most generally used will only be described: there are a number of plated articles used to harness, which will not here be noticed, but will be in the second volume, under the description of harness; all that will be here described is the furniture for the carriage, which principally lies in the mouldings, head-plates, joints, &c.

SECT. 3.

BRASSAND COLOURED METAL FURNITURE.

THE furniture and ornaments to a carriage were originally made of brafs; and, now that filver plating has become fo common, brass is again become more fashionable, but improved from the original manner of making it: the common brass furniture is usually made out of the folid metal, fuch as the mouldings, head-plates, buckles, and rings; but the other furniture where the strength of iron is necessary, such as the joints, is plated with brass, in the same manner as when plated with filver. There is also a metal used, which is a composition of brass and copper, which looks well, and is more malleable than brass for plating with; the principal objection to those metals is, that they foon tarnish and canker, and are much more difficult to clean than filver plating.

The price for filver plating being so much reduced, makes the difference between it and brass surniture not so great as many people imagine. To take it in general, the common brass surniture is about one half, and the composition is about two-thirds of the price of the best plated silver.

SECT. 4.

THE MOULDINGS OR BEADS.

MOULDINGS are of various patterns and fizes, and of as many different qualities; but to reduce the variety to a few rules, will furnish sufficient information. The infide cavities are filled with a folder which holds the shanks for the mouldings to be fastened on with. The quality of the filver plating should be such, that in the constant use of a carriage, with proper cleaning, it shall remain perfect four years, and seven without wearing through, except at the edges. middling fort should wear two years perfect, and three without wearing through, except at the edges. On the inferior fort there can be no dependence whatever. Brass and composition metal mouldings, not being plated, but made of the folid metal, can never be injured by wear. The width of the mouldings proportions the value; it is measured across the bottom, and fold by the foot, including the putting on. The patterns make no material difference in the expence, as they are all drawn through a mould to any form; the difference in the trouble is only in the fetting and burnishing; therefore, to proportion the M 4 prices

prices to a certain width and quality, will answer every purpose of information.

Fig. 8. Is the finall quill bead, mostly put on in double rows, which has a very neat appearance.

Fig. g. Is the general fort of moulding in use, which looks bold, and wears well.

Fig. 10. Is a neat pattern moulding, made hollow in the middle, and rounding on the fides, and, having no sharp edges, wears well.

Fig. 11. The common flat moulding, much used: the edges of this moulding are soon rubbed through by cleaning.

Fig. 12. A fancy moulding, feldom used but to handsome carriages, and is mostly made of a double angle to clip the corner: the many edges to this moulding require to be strongly plated, to wear well.

Fig. 13. A very common pattern moulding, which looks rich, but, on account of the raifed edges, does not wear well.

Fig. 14. A fcroll and tip ornament, made to give a finished appearance to where the bead terminates at the ends of the bottom, sides, &c. These ornaments should always be made of thin filver.

PRICE OF MOULDINGS.

FIG. 8, 9, 10, 11, 12, 13.

| Size. | | Silver Plated | | [Composition] | Brafs. |
|--------|-------|---------------|-----------|---------------|----------------------|
| | Best. | Middling. | Inferior. | Metal. | |
| Inch. | s. d. | s. d. | s. d. | s. d. | s. d. |
| 2-8ths | 1 3 | 10 | 0 9 | 0 10 | 0 8 |
| 3-8ths | 19 | 16 | 1 0 | 1 2 | 0 101 |
| 4-8ths | 2 3 | 19 | 1 3 | 1 6 | $1 1\frac{\tau}{2}$ |
| 5-8ths | 29 | 2 3 | 16 | 1 10 | I 4½ |
| 6-8ths | 3 3 | 2 9 | 19 |] 2 2] | 1 9 <u>1</u> |

SCROLL AND TIP ORNAMENTS.

FIG. 14.

| A pair of fcroll ornaments A pair of tip ornaments | Si | lver. | pl M | Belt ated etal. | Con | npofi= ion etal• | В | raſs_ |
|---|----|-------|---------|-----------------------|-----|--------------------------|----|-------|
| A pair of feroll orna- | 5. | d. | 5. | <i>d</i> . | 5. | <i>d</i> . | s. | d. |
| ments — — — | 8 | 0 | 6 | 4 | 4 | 0 | 3 | 0 |
| ri pair or rip ornaments | " | O | 4 | Ü | - | | - | ŭ |

SECT. 5.

FRAMES.

FOR many part of the bodies the mouldings are obliged to be made into frames, by first setting them to the form intended, and then soldering 170

ing the joints previous to putting them on, for which an extraordinary charge for each joint, and for each fet, is to be allowed, in addition to the quantity of moulding used; and an inch over the exact measure for jointing; but, unless foldered at the joints, ought only to be charged with the other mouldings, allowing for each fet only.

Fig. 15. A plated wing-frame, is a broad cased moulding, with which the wing-frame is covered: besides allowing for the width and measure, five shillings each for putting them on should be added; the pattern in general runs large, and is about 3 feet 6 inches in length each frame.

Fig. 16. An oftagon frame, formed to the back light or window, put on previous to the glass being fixed.

Fig. 17. A whole fword-case frame; a moulding bent in the form of the sword-case end, and fixed thereon.

Fig. 18. A half fword-case frame; a moulding formed to the outer shape only of the sword-case end.

Fig. 19. A sham or real door-frame; a moulding shaped to the pattern of the contracted part of the side of a chaise or phaeton body, called a door.

PRICE OF FRAMES.

| | | | | | | | | | | Compo- | | | Brafs. | | |
|---|---|------|----|---|------|----------|----|----|----|--------|----|----|--------|----|----|
| An octagon or | | . s. | d. | £ | , s. | ng d. | £. | s. | d. | £. | s. | d. | £. | s. | d. |
| back - light frame — A pair of fword- | 0 | | | | | | 1 | | | | | | ì | | 0 |
| case frames A pair of half | 0 | 11 | 0 | 0 | 10 | 0 | 0 | 9 | 0 | 0 | 8 | 4 | 0 | 5 | 6 |
| ditto — A pair of wing | | II | 0 | 0 | 1 | 0 | 0 | 1 | 0 | 0 | 5 | 4 | 0 | 4 | Ò |
| frames — | I | 15 | 0 | 1 | 10 | 0 | I | I | 0 | 1 | 4 | 0 | 0 | 18 | 0 |

SECT. 6.

HEAD PLATES.

THESE are ornaments made to fix on the upper quarters of a coach or chariot, and on the flats of a chaife head; they are of various patterns, and of different qualities of metal; but should be in proportion to the beadings with which the body is plated: they are made of a fancy device, or are left open for the crest to be placed within; the patterns, except with crests, make no material difference in the price; the size and quality make the only difference worth notice.

172 PLATED, BRASS, AND COMPOSITION

Fig. 20. A fancy-worked head-plate, the middle and bottom ornamented with chafing and piercing.

Fig. 21. A fashionable bead-rim head-plate for a crest to go in, sometimes ornamented with a bottom husk the same as the other.

Fig. 22. A creft which is fometimes made large, and wore alone, but mostly is made of a fize to be placed within the circle: of these there are different sorts; some are pierced out of slat metal, and a little raised from the back, in imitation of embossed work; others are properly embossed: the circles, if raised, should also be made of thin solver; the difference of expence is but trisling compared with the advantage.

PRICE OF HEAD PLATES, PER SET.

FIG. 20, 21, 22.

Number of Head Plates to a Coach 12, Chariot 6, Phaeton 9.

| FOR A PHAETON. Fancy device Crefts raifed or embofied Circles for ditto | FOR A CHARIOT. Fancy device Crefts raifed or emboffed Circles for ditto | Fancy device Crefts raifed or emboffed Circles for ditto |
|---|---|--|
| 111 | | |
| 0 = 1 | 0 = 1 | H (3) 1: |
| 120 | | Silv |
| 0.01 | | 9 |
| 00 | 00 = | 1 1 2 · |
| 27.5 | 25.25 | Beft. |
| 000 | 000 | 0002 8 |
| 11- | 11- | lver E. Mic |
| 1 10 0 0 15 0 1 1 0 0 18 0 1 15 0 0 16 0 0 10 0 0 16 0 | 1 10 0 0 15 0 1 1 0 0 18 0 1 6 6 0 12 0 18 0 0 15 0 0 10 0 0 0 7 | Silver. Silver Plated Composition Brass. \mathcal{E} . s. d. s. s. d. s. |
| 110 | 0 | 11-, 1 |
| | , . <u>.</u> ∞ | 16 |
| 110 | | 1000 |
| 0 | 0 | I S I Com |
| 21.5 | 0 0 | pofit etal. |
| 000 | 000 | 0002 5 |
| 0 - 0 | 000 | i i |
| 91 | 15 | S Io |
| 000 | 18 0 1 6 6 0 12 6 | 0002 |

SECT.

REAL AND SHAM JOINTS.

FIG. 23, 24, 25.

PLATED joints give to the body a very bold rich appearance, for which reason they are frequently used to bodies with fixed heads, but then are only for ornament, in imitation of the real joints: there is a material difference in the value of them; the real joint is obliged to be plated both on the out and infide on the eight fquares; the fham joint is made thin and broad, and plated only on the outfide on the three squares, which are made broader than the others, for show: others are made thick and heavy, in exact imitation of the real joint, and plated on the five fquares; those are all plated with filver foldered on the iron, the thinnest of which will wear equal to the best moulding, and what is bestowed on them, more than will sufficiently wear with the other furniture, is superfluous; the nut-screws, by which the sham or real joints are fixed, are plated; and fometimes the props, on which the joints are supported from the fides, are also plated, and have a broad, flat cap, plated, and put thereon: chaife joints are charged in fets, landau joints only in pairs.

Chaife

Chaife head and landau joints, painted black, are included in the value with the head of the chaife and the body of the landau. The additional expence for plating is only to be added here; sham joints are never used otherwise than plated, and their value, with putting on, &c. is here stated in full.

PRICE OF REAL AND SHAM JOINTS.

| | 1 | | | | npofit | | Brass. | | |
|------------------------------------|-----|-------|-----|----|--------|----|--------|----|----|
| | | lated | l. | 1 | Metal | | ١ | | _ |
| | £. | s. | d., | L. | s. | d. | £٠ | s. | d. |
| A fet for a landau | 12 | I 2 | 0 | 8 | 8 | 0 | 6 | 6 | 0 |
| A set for a chair or curricle — | 8 | 0 | 9 | 5 | 5 | 0 | 4 | 4 | 0 |
| A pair for a landaulet — | 6 | 6 | 0 | 4 | 4 | 0 | 3 | 3 | 0 |
| A fet of thick sham joints for a | | | | | | | | | |
| coach — — | 7 6 | 0 | 0 | 4 | 12 | 0 | | 10 | 0 |
| A set of thin light ditto, ditto - | | 0 | 0 | 4 | 0 | 0 | 3 | 0 | 0 |
| A pair of thick sham joints for | 1 | | | | | | | | |
| a chariot — — | 3 | 10 | 0 | 2 | 6 | 6 | 1 | 3 | 0 |
| A pair of thin light ditto, ditto | 3 | 0 | O | 2 | 0 | ٥ | 1 | 15 | 0 |
| Four barrel props and caps for a | | | | | | | | | |
| pair of either | I | 4 | 0 | 0 | 18 | 0 | 0 | 12 | 0 |
| | | | | | | | | | |

SECT. 8.

BODY LOOPS.

Fig. 26. Those are plated in the same manner as the joints, but generally only in particular places,

176 PLATED, BRASS, AND COMPOSITION

places, from the neck to the loop, either on the fmall outfide edges, the star, or the flat boltheads; fometimes the whole surface from the neck to the loop is plated; the value of the loop having been before included with the body, the price here stated is only for the extra amount of plating.

PRICE OF BODY LOOPS, PER PAIR.

| | | Silver Plated | | Con | npolit | tion | 1 | Brafs, | |
|--|----|------------------|----|------|--------|---------|----|--------|----|
| | £. | s. | d. | ſ. · | s. | · d. | G. | 5 . | ď. |
| Plating the whole jurface from | 1 | | | 1 | | | 1 | | |
| the neck — - | 3 | 13 | 6 | 2 | 6 | 0 | I | 12 | 0 |
| the neck — — — — Ditto the four star heads — | 0 | 10 | 0 | 0 | 6 | 6 | 0 | 5 | 0 |
| Ditto the four plain heads - | 0 | 8 | 0 | 0 | 5 | 4 | 0 | 4 | 0 |
| Ditto the two top outer edges | 0 | 6 | 0 | 0 | 4 | o | 0 | 3 | 0 |

sect. 9.

POLE HOOK.

Fig. 27. This is a convenience for drawing by, but is frequently put on the end of the pole for ornament only: it is plated, the fame as the others, upon iron, fometimes is only painted, but more frequently used plated than otherwise: the value of each is here stated, including the buckle and

and strap, and fixing on the pole; there are three sizes of them in general use.

PRICE OF POLE HOOKS.

| | Plain Iron. | | | Silver Plated. | | | Con | npolit Vetal | ion | Brass. | | |
|------------------------|-------------|----|----|-------------------|----|----|-----|-----------------|-----|--------|----|----|
| | 1. | S. | d. | £. | 5. | d. | £. | 5. | d. | £. | 5. | d; |
| Large fize for a coach | 0 | 10 | 0 | 2 | 10 | 0 | 1 | 15 | 0 | I | 6 | 0 |
| Middle ditto, for a | | | | | | | | | | ł | | |
| chariot — | 0 | 9 | Ø | 2 | 2 | 0 | 1 | 8 | С | 1 | 1 | 0 |
| Small ditto, for a | 1 | | | i i | | | i i | | | | | |
| phaeton — | 0 | 8 | 0 | 1 | 18 | 0 | 0 | 18 | 6 | 0 | 15 | 0 |
| • | | | | | | | | | | | | |

SECT. 10.

BUCKLES.

Fig. 28. The plated buckles used to a carriage are few, but large, and are plated, like the rest, on iron; the main-brace buckles are the principal, those besides are for the check braces; the pole-piece buckles are sometimes plated, but in general are only polished iron; the value of all buckles are regulated by their size as follows:

PRICE OF BUCKLES, PER PAIR.

| | | 1 | Silver | | | Composition Metal. | | | Brass. | | |
|---------------|---|---|--------|-------------|-----|-----------------------|-------|----|--------|----|----|
| | | | £. | lated s. | d. | €· ,v | 10011 | d. | £. | 5. | d. |
| | | $(2\frac{3}{4})$ | 0 | 7 | c | 0 | 4 | 6 | 0 | 3 | 6 |
| Half buckles | | $2\frac{1}{2}$ | 0 | 6 | 0 | 0 | 4 | 0 | 0 | 3 | 0 |
| | | 1 2 4 | 0 | 5 | 0 | 0 | 3 | 0 | O | 2 | 6 |
| | | 2 | 0 | 4 | 0 | | • | | | | , |
| | | 1 3 | 0 | 3 2 | 0 | 0 | 2 | 0 | 0 | I | 6 |
| | | $\lfloor 1\frac{i}{2} \rfloor$ | 0 | 2 | 0 | 0 | I | 4 | ٥ | ī | O |
| Whole buckles | | $\left(2\frac{3}{4}\right)$ | 0 | 11 | 0 | 0 | 7 | 0 | 0 | 5 | -6 |
| | | 2 1/2 | 0 | 9 | 0 | 0 | 6 | 0 | 0 | 4 | 6 |
| | | $ \begin{array}{c} 2\frac{1}{2} \\ 2\frac{1}{4} \end{array} $ | 0 | 7 | - 6 | 0 | 5 | 0 | 0 | 3 | 9 |
| | - | 2 | 0 | 6 | C | 0 | 4 | 0 | t | | 0 |
| | | $1\frac{3}{4}$ | 0 | 4 | 0 | 0 | 3 | 6 | 0 | 2 | 6 |
| | | $\int I^{\frac{1}{2}}$ | . 0 | 3 | 0 | 0 | 2 | 6 | 0 | 2 | 0 |

SECT. 11.

CHECK-BRACE RINGS AND DOOR HANDLES.

Fig. 29 and 30. Those screw-rings and door-handles are always plated like the rest of the iron-work; the price for plating the rings is to be added to the formerstatements of bodies; but as, on many occasions, they are required separate, it will be necessary to price them both plain and plated. Plated handles are included in the former statements.

PRICE OF CHECK-BRACE RINGS AND DOOR HANDLES, PER PAIR.

| | Plain Iron, | | | Silver | | | Composition | | | Brafs. | | |
|------------------------------------|-------------|----|----|---------|----|----|-------------|----|----|--------|----|----|
| | | | | Plated. | | | Metal. | | | | | |
| | L. | s. | 4. | £. | s, | d. | £. | s. | d. | L. | 5. | d. |
| Check-brace rings - | 0 | 2 | 0 | 0 | 8 | 0 | 0 | 5 | 6 | 0 | 4 | 0 |
| Check-brace rings - Door handles - | 0 | 3 | 0 | 0 | 12 | 0 | 0 | 8 | 0 | 0 | 6 | 0 |

SECT. 12.

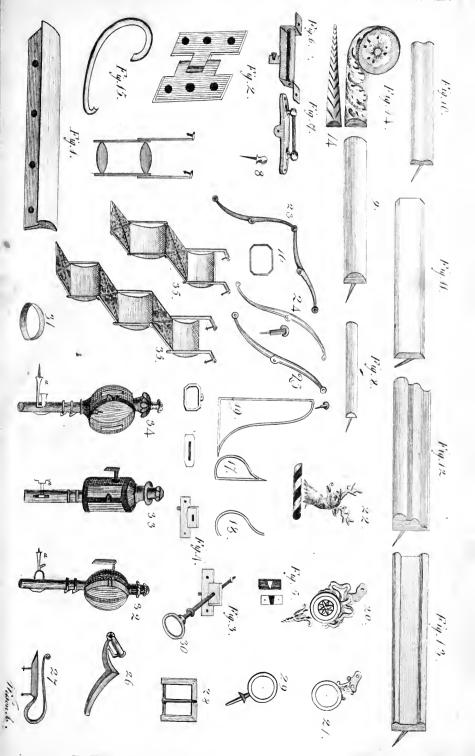
WHEEL HOOPS.


Fig. 31. It is very common to plate the hoops of the wheels both at the back and fore end of the nave. The fore hoop is confiderably broader than the hind one; but the circumference being less, its value is nearly equal. They are great ornaments to the carriage, and, with care, will last two or three sets of wheels, according as they are plated. There are two methods of plating hoops, the one to plate with silver on the iron, the same as these last articles, but generally are only cased with the rolled plated metal; they may be reckoned of three sizes, large for coach, middle for chariot, and small for phaeton or chaise.

PRICE OF WHEEL HOOPS, PER PAIR.

| | 1 | Coach. | | | Chariot. | | | Phaeton or Chaife. | | |
|---|-----|--------|----|----|----------|-----|----|-----------------------|----|--|
| 3 | L. | 5. | d. | £. | 5. | d. | L. | 5. | ď. | |
| Plated with filver on iron - | 3 | 3 | 0 | 2 | 12 | 6 | 2 | 2 | 0 | |
| r best | 1 | 15 | 0 | I | 10 | 0 | 1 | 5 | 0 | |
| Cased with plated metal amid. | I | 10 | 0 | ı | 5 | 0 | I | 0 | 0 | |
| infer. | 1 | 5 | 0 | 1 | 1 | . 0 | 0 | 15 | 0 | |
| Composition — — | - 2 | 2 | O | 1 | 11 | 0 | 1 | 8 | 0 | |
| Plated with filver on iron Cased with plated metal best mid. Composition — Brass | 1 | 11 | 6 | 1 | 7 | 0 | 1 | 1 | 0 | |

CHAP.





CHAP. XII.

L A M P S.

PLATE XVIII.

AMPS were originally used as necessary principally used for ornament, for which they are as well calculated as any article throughout. They are of various patterns, and are diftinguished by the name of the globe, the Italian, or oval lamp: the oval lamp is now the most general in use, and, like the globe, it casts the light entirely forward: the Italian lamp does not reflect fo strong a light forward, but gives a light all round them, which is convenient to passengers in the carriage. There have been some few lamps used of the patent principle for burning oil, but the smoke they create renders their use objectionable; the hard spermaceti candle is the best to The lamps are frequently smothered, or the lights go out. for want of fufficient openings at the bottom and top to receive the air, and to discharge the smoke; the lamps are of three N 2 kinds.

kinds, three fizes, and are three ways finished, either plain or ornamented, with plating or glass restlectors; the large fize is used to the coach; the middle fize to the chariot; the small to the gig or phaeton: they are fixed by iron-work, differently formed, according as the lamps are required to be set; the barrels are supported by small iron forks or props, and are made secure with a leather strap and buckle. The following represent the three lamps now mostly in use, which are called the globe, the Italian, and the oval pattern lamps.

Fig. 32. The globe lamp, made round in the body, and has one large concave glass in front.

Fig. 33. The Italian lamp, made long, but round in the body, and has the glass in three divisions.

Fig. 34. The oval lamp, has a glass in front, a little convexed, and two bent small glasses on the sides.

These lamps are all manufactured of tin, on one principle, with a long case or barrel for the candle, having in the barrel a spiral wire spring, which raises the candle as it consumes. The barrel is sixed in a socket of the lamp, from which it is drawn, and also opens at top, for the candle to be placed in, and is sastened by two

rings,

rings, or ferrels; when it is once turned round, a stop prevents it going farther: it has a small staple for the strap to be placed through, and is kept fleady by forks, or props, which fcrew on The heads are of various patterns, the pillar. with fret, or open work, for the smoke to discharge at. The lamps remain fixed; but every time candles are used, the barrels are obliged to be taken afunder, and replaced with fome trouble, and the probability of damaging or rubbing off the paint; to remedy which, the following fimple plan is here submitted as an improvement, without making an increase in the expence: Let the barrel remain fixed to the lamp, and the bottom of the barrel to open on a hinge, and fasten by a spring ketch on the opposite side, and fo place the candle up from the bottom, instead of taking off the barrel to put it in at the top; which is done without the least trouble or injury.

PRICE OF LAMPS.

THE plating used to lamps is of rolled plated metal, which, in general, is of the worst fort; the reason is, the prices paid to the makers for them are so low as to make it impossible to afford a sufficiently

ficiently good article; but the prices here stated allow a sufficiency for the best quality of plating; the deductions to be made for the inferior plating are, two shillings for the middling, and sour shillings for the inferior fort, for each pair.

GLOBE PATTERN.

| F | 1 | G. | 2 | 2. |
|---|---|----|---|----|
| | | | | |

| | | Large. | | | Aiddl | e. | 1 | | |
|--|---|--------|----|---|-------|----|---|----|---|
| | | | | | | | | | |
| backs — | 1 | 18 | _0 | 1 | 15 | 0 | ı | 12 | 0 |
| A pair of plain, with common backs A pair of ditto, with glass reflector backs A pair with glass backs, plated | 2 | 2 | 0 | , | 18 | 0 | J | 8 | 0 |
| A pair with glass backs, plated | _ | | | | •• | Ĭ | • | Ü | Ŭ |
| heads and barrels — | 2 | 10 | C | 2 | 6 | ol | 1 | 16 | 6 |

ITALIAN LAMPS.

FIG. 33.

| | . 1 | Large. | | Middle. | | | 5 | i. | |
|-------------------------------------|-----|--------|----|---------|-----|-----|----|----|----|
| | £. | 5. | d. | £. | 3. | ·d. | £. | s. | d. |
| A pair of plain Italian, flat fides | I | 15 | 0 | 1 | I 2 | 0 | 1 | 10 | 0 |
| A pair of ditto, with round fides | 2 | 4 | 0 | 2 | 0 | 0 | 1 | 15 | 0 |
| A pair of ditto, with plated heads | | | | ì | | | | - | |
| and barrels | 2 | 12 | 0 | 2 | 8 | o | 2 | 2 | 0 |

ITALIAN

NEW PATTERN OVAL.

| | FIG. | 34 | • | , | | | | | | |
|---|-------|----|-------------|-----|----|--------|----|----|----|----|
| | 1 | I | arge. s. | í | N | fiddle | . | S | | |
| | - 1 | £. | s. | d. | £. | s. | d. | £. | 5. | å. |
| A pair of plain ovals, but | with | | | | 1 | | | | | |
| glass reflector backs A pair of ditto, plated | _ | 2 | 6 | 0 | 2 | 2 | С | ī | 18 | 0 |
| A pair of ditto, plated | | 2 | 10 | 0 | 2 | 8 | 0 | 2 | 6 | 0 |
| A pair of ditto, with extra l | large | | | - 1 | | | | | | |
| plated heads | _ | 3 | 3 | | 2 | 16 | 0 | 2 | 10 | 0 |

The props, staples, and straps, a a a, and also the painting, being necessary for all lamps, the above statements include them.

The mounting the lamps with brafs or coloured metal, is the fame expense as mounting with filver plated metal.

REFLECTORS FOR LAMPS.

THE common reflector is only a filvered back burnished, which will not admit of cleaning otherwise than with a little whitening and a soft cloth tenderly used.

The general fort of reflector now in use, is a concave, thin, reflecting glass, or looking glass, cut in small diamonds or stars, and stuck on the back: the smoke from these is easily wiped off, and always look well.

The

The best and strongest reslectors are those newinvented thick convex glasses which are put before the light at a proper distance. Those glasses answer best for the front; being of a strong substance, they are not so easily broken as the others, and they magnify the light to a great advantage, but are an addition in the expence of 11. 6s. for each pair.

CHAP.

CHAP. XIII.

STEPS.

STEPS being of various patterns, the expence both for the iron-work and trimming is also different, which makes it necessary to treat of them separately from any other subject. Great exactness is required in the making them, so that one joint may not bear a greater pressure than another, as the twist thereof would occasion it to break.

SECT. 1.

INSIDE FOLDING STEPS.

Fig. 35. The double and treble steps used to close carriages, and hung on the bottom sides, are made convenient to fold in a small compass, and adapted to the height of the body; they are lined at the back and under part of the treads with good leather, of which they take a considerable

able quantity; the treads are all covered with carpet the same as the bottom of the body, and the fore side lined and trimmed with cloth and lace the same as the inside lining.

SECT. 2.

STEP-PLATES AND STOPS.

a. The step-plate, fixed in the bottom side to preserve the timber from injury by the strain.

b. The step-stop, which bolts on the bottom of the bottom side, and receives the pressure of the step when down.

sест. 3.

OUTSIDE CHAISE STEPS.

Fig. 36. The double steps used, and fixed to the outside of a body for a doctor's, or a two-wheeled carriage. They are of a simple design, and bear no comparison with the other, having only one folding joint in them, being always fixable to prevent trouble. The treads

are, or ought always to be, covered with leather, to prevent accident by flipping off; their forms are various, fometimes of a bell, an oval, or fquare shape, as fancy may direct.

SECT. 4.

HANGING STEPS.

TO high phaetons, befides the fixed treads, there are many steps devised, made so as to be used occasionally, for the more easy accommodation of ladies; they are mostly made to be hooked on to an upper tread when used; and, when out of use, are placed in a case, either at the bottom of the body, or the under part of the carriage.

PRICE OF STEPS.

SINGLE steps to carriages compose a part of the necessary iron-work, and are included in the statements given in pages 67, 79, and 80; but as double steps are frequently used to chaise or curricle carriages, the value of both single and double are here separately stated, that the difference may be known.

Double

Double and treble folding-steps for coach and chariot bodies, are only here stated, that either pattern may be added to the former statement of bodies, and save the trouble of subtracting the difference of expence of one pattern from another.

| | S | ingle | | I | oub! | e. | 1 | rebl | e. |
|--------------------------------------|----|-------|----|----|------|----|----|------|----|
| | L. | 5. | d. | £. | 5. | d. | £. | rebl | d. |
| A pair of infide folding-steps | l | | į | | | | İ | | |
| for coaches, &c. | - | - | - | 3 | 10 | 0 | 5 | 10 | 0 |
| A pair of outside steps for chaises, | | | | | | | | | |
| &c | 1 | 1 | 0 | I | 15 | 0 | - | | _ |
| &c. A hanging step for a phaeton - | I | I | 0 | 2 | 2 | 0 | 3 | 3 | 0 |

The cloth and lace with which the foldingfleps are trimmed, are both included in the price of linings, being a part of that article; but that the complete price of fleps may be known feparate, add to the above flatements of infide folding steps, five shillings for the cloth and plain lace used for trimming each pair.

CHAP. XIV.

PAINTING, VARNISHING, &c.

PAINTING is not only necessary to preserve, but serves, in a great degree, to ornament the carriage, which it does more effectually than any thing else bestowed on it; and every attention of a proprietor ought to be, to select such patterns of colours as shall best answer the purposes of appearance and durability. The choice of colour depends entirely on fancy; but those should be preferred that are the most permanent, or that are the least likely to be injured by the weather; an agreeable contrast in the colours of the body, the carriage, and stripes, with which they are ornamented, requires some judgment, to give a proper effect to the painting.

SECT. 1.

GROUND COLOURS.

THE ground colours are the bodies of paint with which the carriage is covered previous to varnishing; the pannels of the body are first prepared with a composition laid feveral times on with a brush, which fills the grain of the wood, and hardens fo as to bear rubbing down to a fine furface with pumice-stone, previous to the paint being laid on; the frame-work is only covered with as many coats of paint as will fill the grain or pores of the timber. The preferable colours for wear are those which are extracted from minerals, fuch as the vermilion reds, yellows, whites, &c.; the most objectionable colours are the greens, in particular the verdigrife green, though the most agreeable colour when fresh, yet very subject to decay. Very light colours are the least likely to stand, or be well painted, as the varnish is naturally of a darkish hue, which is apt to stain or cloud them; the darker the colours are, the fuller the varnish may be laid on, and the stronger the reslection is from it; befides, a dark colour shews the plated furniture to the greatest advantage.

SECT. 2.

PICKING OUT.

THE picking out to a carriage is the ornamenting the ground with various contrasted colours, which is to lighten the appearance, and shew the mouldings to advantage. There are various methods of picking out, according to fancy; but the usual method is, to paint the mouldings with one sull colour, different from the ground, which is called sull-beading; another is to sull-bead and line the sides or squares with light strokes, called lining the beads; another is to sull-bead, line, and pannel, which is to paint the beads or mouldings as before, and draw fine lines along the slat surfaces of the timbers, in imitation of, and is called, pannelling, and also ornamenting with stars or scrolls in the broad spaces.

SECT. 3.

VARNISHING.

VARNISH is of material use, both for preserving the colours, and shewing them to advantage, and may be so executed as to Vol. I.

O reslect

reflect like a mirror; it is made of dissolved gums in oil and spirits, and with it the painting is covered. The durability of the varnish depends much on care; but frequently fails, in confequence of being too new when used, or made of an inferior composition; the higher the varnish is on the pannels, the better they look, but are the lefs likely to fland: the dark varnish in general has the strongest body, but cannot be used to cover light painting, as it fo much discolours it; the light varnish is in general so thin as scarcely to fhew any luftre, without a confiderable quantity, which is difficult to lay on without clouding; fome varnish, soon after use, loses its lustre, and looks as dull as if no varnish at all had been used: others crack all over, but principally on those parts which are most exposed to the fun; this circumstance is owing to the composition; that is, whether the gums, oils, or spirits, most preponderate; on the quality of the varnish the permanency of the paint principally depends.

There are three methods of varnishing the pannels, viz. the common, the polished, and high varnish; the common varnishing is what is done to all, and is included in the charge of painting; the polished is an additional quantity of three or four coats of varnish extra, which, after being properly hardened, is smoothed and polished with sine powder and hard rubbing; the high

high varnish is a still greater number of coats of the best varnish, which is polished so as to give it a very high lustre, almost equal to a looking-glass.

SECT. 4.

JAPANNING:

THE japanning is covering the leathered or upper parts of the body and boots, &c. of a carriage, with a fine black, in the manner of painting; it is a composition of gums, spirits, and spaltams, of a thin body, resembling varnish; it is a strong contrast to the other colours, and answers both for colour and varnish, and may be polished equal to it.

SECT. 5.

HERALD AND ORNAMENT PAINTING.

IT is usual, for the distinction of families, to paint on the pannels the arms and crests they are entitled to bear, from the Office of Heraldry.

O 2 The

The arms of private families are borne in plain shields, but those of the nobility have supporters and coronets of various patterns. A minute description of the rules of Herald Painting would be unnecessary here; a reference to Edmonson's Book of Heraldry will give every information on that subject. Plate xix. and the description thereof, will give such information as is commonly required.

The ornament painting is merely to beautify the carriage, which it does materially, when it is well executed; but, when otherwife, it hurts the appearance of it. This depends on the capacity of the artist: the pannels had better be entirely plain, than daubed, as many of them are, in imitation of painting; and in particular that of Heraldry, which requires some merit to execute it properly.


PLATE XIX.

Fig. 1. The arms of a bachelor in shield, with the crest on a wreath.

Fig. 2. The arms of a maiden lady, in the proper-shaped lozenge they should be borne.

Fig. 3. The arms of the fame, empalled with those of the gentleman's, shewing how they are borne when united by marriage.

Fig.






Fig. 4. The manner in which the lady's arms are to be borne, if the lady is an heirefs, which is in a feparate shield, within the centre of the husband's, called a scutcheon of pretence.

Fig. 5. The form of the shield, called a widow's lozenge, in which either of the arms are to be placed, if the husband dies.

Fig. 6. Two ovals, in which the arms are feparately placed, but not if the lady is an heires; the arms must then be borne in a shield, or oval, with the lady's arms in the middle: there is no rule for any form of shield, whether round, oval, or cornered, makes no difference for a gentleman's arms; but, for a lady's, the form of a lozenge is the rule, except when married and empalled.

Fig. 7. The fcroll ornament, or a foliage mantle, which furrounds the arms or creft, inflead of the curtain mantles. Within the arms is the bloody hand which distinguishes a baronet.

Fig. 8. The mantle, of which there are various shapes, is introduced only as an ornament to contain the arms or crest; it is a very ancient sashion, continually sluctuating in form and size, but is now reviving of an increased size to what it has been.

Fig. 9. A cypher and crest, which, either together or separate, are often painted on a carriage instead of the arms, or on the side pannels or flyles, when the arms are on the door and ends; the crest must be in its proper colour, but the cypher should be a contrast from the ground colour.

Fig. 10. A border of a neat pattern, which is fpread wide, and fills the space allotted to it with a good effect; this is not crowded with work, and may be considered one of the plainest.

Fig. 11. A border more enriched than the other, having also a fillet on each side; this may be considered of the middling. kind.

Fig. 12. A border filled with swags of flowers, having the crest painted at about the distance of every six inches; this may be considered of the superior kind.

Fig. 13. The ftriping, which is fometimes painted on the pannels to ornament them.

Fig. 14. The striping and zig-zag work, which is also sometimes painted on the pannels. .

Fig. 15. The striping richly ornamented with husk between: either pattern may be painted perpendicular or horizontal, as fancy may direct; the expence is the same either way; the closeness of the stripes and ornaments proportion the price, but should be so close that the ground colour be half covered with pencil-work.

PRICES OF PAINTING.

WITH the painting of a carriage, the varnishing and japanning are included in the price, though frequently divided by some, to sanction a greater charge. What is properly an additional expence, is the ornament and heraldry work, as also the polished or high varnish and picking out.

It is frequently necessary to varnish or japan, separate from the painting, in consequence of a failure; but this is particularly mentioned under the subject of repairs in the Supplement.

The ornament painting cannot be reduced to any determinate price; being of various fanciful defigns, it entirely depends on the quantity and merit of the work. The arms and crests, also the mantles which contain them, are, in general, tolerably regular in their prices, having nearly the fame work in one pattern as another; but, when mantles are much furled, or arms much quartered, an increase of expence must be expected; as also when above the ordinary fize, which is from three inches to four and a half for the arms, and from five to feven for the mantles; but the prices for the generality of painting may be nearly understood from the representation in the plate, defcribing each pattern as of three fizes, and proportioning the prices at fo much per foot long; the striping to be charged by the foot square.

PRICES

PRICES OF PAINTING BODIES AND CARRIAGES.

| | 60% | 9 | 0 | 0 | 0 | 0 | G |
|--|---|--|---|--|---|--|--|
| Coach, Chariot, Phaeton, Fhacton Caicle Halfpan- Cane, | $ \begin{array}{cccccccccccccccccccccccccccccccccccc$ | 2 10 0 2 0 0 10 6 0 10 6 0 10 6 0 10 6 0 10 6 2 10 0 2 0 0 1 5 0 1 5 0 1 5 0 1 1 0 0 1 1 0 0 1 0 0 1 0 0 1 0 0 1 0 0 1 0 0 1 0 0 1 0 0 1 0 0 1 0 0 1 0 0 1 0 0 1 0 0 1 0 0 1 0 0 1 0 0 1 0 0 1 0 0 0 0 1 0 0 0 0 1 0 0 0 0 1 0 0 0 0 1 0 0 0 0 1 0 0 0 0 0 1 0 0 0 0 0 1 0 | • | 0 1 0 0 0 18 0 0 15 0 0 12 0 0 10 0 0 10 0 | 8 | 7 | Q |
| keys | 300 | 0 | - | 0 | 0 | T | 0 |
| Vhid n- | 500 | 900 | 0 | 0 | O | 0 | Q |
| V Alf pa | s. 10 | 16 | 2 0 2 2 0 1 15 0 1 11 6 1 7 6 1 1 0 1 1 | 01 | 1 15 0 1 15 0 1 11 6 1 10 0 1 4 0 0 18 0 0 18 | ~ | 0 |
| 1000 1000 | 4-0 | 0 = 8 | | 0 | 0 | H | 0 |
| <u>-</u> | <i>A</i> .00 | 900 | 9 | ن | O | 0 | 9 |
| nall | 5. 7 | 3 | 7 | 12 | 4 | 0 | 0 |
| ري ت خ | ·: - 0 | 0 = 6 | | 0 | 1 | - | 0 |
| | 9.00 | υ ου | 9 | 0 | 0 | 0 | 0 |
| M. | 2 8 7 | 3 % | II | 15 | 10 | 0 | 10 |
| | 3, 0 | 3 10 | - | 0 | H | 61 | 0 |
| : | 400 | 000 | 0 | 0 | 9 | 0 | 0 |
| Large haeto | 30 1 | 0.00 | 25 | 18 | = | ~ | ? |
| _ E | £. | 0 H W | - | 0 | - | 67 | 0 |
| .: | 60% | 000 | 0 | 0 | 0 | 0 | 0 |
| nariot | 5. 10 10 | 0 0 4 | 63 | 0 | 1.5 | 0 1 | 15 |
| Ü | · 200 | 4 4 4 | 6 | - | н, | 61 | 0 |
| | 900 | 000 | 0 | 0 | 0 | 0 | C |
| oach | . 0 0 | . 10 10 15 | 73 | J | 51 | 0 | 51 |
| 0 | · * 0 0 | 9 9 10 | 2 | - | - | 73 | 0 |
| BODIES. | Painting and plain varnithing — Picking out the mouldings — Japanning the roof, quarters, and | the doors and fword-cafe of phaetons, &c. Polifhing the pannels High varnifhing ditto | nting and japanning the nd budgets out the mouldings, one | Ditto, two colours, lining the | | fripes Oil varnishing the carriage after | minhed with paint - 0 15 0 0 15 0 0 15 0 0 15 0 0 10 6 0 10 0 10 |

This

This statement will answer for the new painting of old bodies and carriages, by deducting one-fourth from the value of the first sum for plain painting and japanning—for example:

| A new coach body painting | or | £. | 5. | d. | | £. | 5. | ď. |
|---------------------------|----|-----|------|-----|---------------------|----|----|----|
| is — – | _ | , | 0 | | An old one ditto | 1 | 17 | 6 |
| Carriage painting - | _ | 2 | 2 | 0 | ditto | I | 11 | 6 |
| All the oth | er | cha | rges | are | the fame. | | | |

PRICES OF ORNAMENT AND HERALD PAINTING.

| | , 1 | Large | . 1 | N | 1iddle | ? . | S | mall. | |
|--|-----------|-----------------------|-----------------------|-------------|-----------------------|-----------------------|--------|----------------------------|-----------------------|
| • | L. | | . 1 | £. | 5. | d. | £. | 5. | d. |
| A fingle coat of arms to eithe | 1 | | | | | | | | |
| pattern in the Plate — | 0 | 10 | 0 | 0 | 7 | 0 | 0 | 5 | 0 |
| A pair of supporters - | 2 | 2 | 0 | I | 11 | 6 | I | I | 0 |
| A creft — — | 0 | 5 | 0 | 0 | 4 | 0 | 0 | 3 | 0 |
| A ditto, with a duke's, earl's, o | 1 | | | | | | | | |
| baron's coronet - | 0 | 10 | 0 | 0 | 8 | С | 0 | 6 | 0 |
| A cypher of one letter - | ,0 | 3 | 0 | 0 | 2 | 6 | 0 | 2 | 0 |
| A ditto of two letters - | 0 | 4 | 6 | 0 | 3 | 6 | 0 | 2 | 6 |
| A ditto of three letters - | 0 | 5 | 0 | 0 | 4 | 0 | 0 | 3 | 0 |
| A mantle of the usual pattern - | 0 | iΟ | 6 | 0 | 7 | 6 | 0 | 5 | 0 |
| A ditto much furled — | - 0 | 15 | 0 | 0 | 12 | 0 | 0 | 10 | 0 |
| | 4 | | | | | | | | |
| Inch. wide | | Rich. | | М | iddle | | F | Plain. | |
| C | 1 | | | | iddle | } | | Plain. | |
| [5 | 0 | 10 | 0 | 0 | 7 | 6 | 0 | 5 | 0 |
| 5 4 | 0 | 10 7 | o 6 | 0 | 7 | 6 | 0 | 5 | 0 |
| Borders, per foot long $\begin{cases} 5 \\ 4 \\ 3 \end{cases}$ | 0 0 0 | 7 6 | o 6 0 | 0 0 | 7 6 4 | 6 0 6 | 000 | 5 4 3 | 0 |
| Borders, per foot long $\begin{cases} 5 \\ 4 \\ 3 \\ 2 \end{cases}$ | 0 0 0 0 | 7 6 4 | o 6 0 | 0 0 0 | 7 6 4 | 6 6 6 | 0000 | 5 4 3 2 | o 6 6 |
| Borders, per foot long $\begin{cases} 5 \\ 4 \\ 3 \end{cases}$ | 0 0 0 0 0 | 7 6 4 3 | o 6 6 6 | 0 0 0 0 | 7 6 4 3 2 | 6 6 6 | 00000 | 5 4 3 2 | o 6 6 |
| Borders, per foot long $\begin{cases} 5\\4\\3\\2\\1\frac{1}{2}\end{cases}$ | 0 0 0 0 | 7 6 4 3 2 | o 6 6 6 | 0 0 0 0 0 | 7 6 4 3 2 | 6 6 6 6 9 | 000000 | 5 4 3 2 1 | 0 6 6 6 6 |
| Borders, per foot long $\begin{cases} 5\\4\\3\\2\\1\frac{1}{2}\end{cases}$ | 0 0 0 0 0 | 7 6 4 3 | o 6 6 6 | 0 0 0 0 0 0 | 7 6 4 3 2 | 6 6 6 9 0 | 000000 | 5 4 3 2 1 1 | 0 6 6 6 6 |
| Borders, per foot long $\begin{cases} 5\\4\\3\\2\\1\frac{1}{2}\\\frac{1}{2}\\\frac{1}{2}\end{cases}$ Fillets ditto | 00000000 | 7 6 4 3 2 | o 6 6 6 6 | 0 0 0 0 0 | 7 6 4 3 2 | 6 6 6 6 9 | 000000 | 5 4 3 2 1 | o 6 6 |
| Borders, per foot long $\begin{cases} 5\\4\\3\\2\\1\frac{1}{2}\end{cases}$ | 00000000 | 7 6 4 3 2 | o 6 6 6 6 | 0 0 0 0 0 0 | 7 6 4 3 2 | 6 6 6 9 0 | 000000 | 5 4 3 2 1 1 | 0 6 6 6 6 |

CHAP. XV.

CHAISE HEADS, WINGS, KNEE-BOOTS, AND DASHING LEATHERS.


THOSE are conveniencies not all regularly used with every kind of carriage; but there are no phaetons or chaises sinished without one or the other, which makes it necessary to describe them separately, that the proprietor of a carriage may chuse either, as is best suited to his inclination.

SECT. 1.

CHAISE HEADS.

PLATE XX.

HEADS to phaetons or chaifes, &c. are found great conveniencies for sheltering from the sun, wind, or rain; and, excepting to very light carriages, ought not to be dispensed with. The principal



principal objections to them are, the additional weight of themselves, besides impeding the draught, if opposite to the wind; but one great advantage in them is the ease they can be removed with, according to the expectation of the weather. They are of two different forms, and are furnished with different conveniencies; but are all made as is described in Plate v. with light wooden ribs, which are afterwards covered with a grained leather, and lined with woollen, serge, or broad cloth, the same as the body is lined with. The cloth is the preferable lining, though serge is often substituted in its place.

- Fig. 1. Represents a round or waggon-head, made on an iron frame a a, by which means it is easily removed, when the wings are to be used, which are secured by the same fixtures b b as the head is. The inside is surnished with two curtains e e; the narrowest is hung on the driving side, for freedom to the driver; the widest is to shelter the other passenger.
- Fig. 2. Represents a square head, with conveniencies on the inside at cc to set and reset the head, without the trouble of reaching over to put up or down the joints, from the outside, as usual; the seams of the leather are sewed in welts, and round the front dd a broad stripe of leather, welted

welted on the edge, is nailed, which shelters the infide, and is called a vallent.

SECT. 2.

WINGS.

ARE fixed to the fides or elbows of the chaife bodies, when a head is not used; their use is to form a rest for the arm, and shelter the passenger from the dirt which splashes from the wheels; they are light iron frames, covered with leather, and lined with cloth and lace, to answer the lining, and are mostly ornamented round the outsides with a plated frame; to slight cheap-built carriages the wings are sometimes made of wood only.

Fig. 3. Are two wings, with different trimmings; they are made to fix at the points in square staples, and are screwed on the elbow-rails with ring-screws.

SECT. 3.

KNEE-BOOTS, OR APRONS,

ARE coverings for the knees of the paffengers in a chaife or phaeton; they are made of a fine grain leather, the same as the head, and lined with linen or light woollen serge, with a slap made of the same materials as the lining, which turns over and ornaments the top; they are made to extend from the soot-board, to which they are fixed, to the top of the elbow in front, with cheeks sewed and welted on the sides, and are fastened to buttons fixed on purpose for them.

At the top of some knee-boots, an iron-jointed rod is sewed in the leather, which fixes in spring sockets on the elbow-rail; the particular use of the rods is to support the knee-boot straight and free from the knee of the passenger, and to preferve them from the chance of falling out by the violence of any jolt the carriage may meet with.

Fig. 4. A knee-boot made to fix on the foot-board, and to hitch on at the top with a ring or leather loop to a button; the rings are most convenient.

Fig. 5. A knee-boot, which takes off occafionally, being only hitched on to buttons fixed in the footboard, having also an iron frame at the top for fafety.

SECT. 4.

DASHING OR SPLASHING LEATHERS,

ARE conveniencies made to fix on the fore part of a carriage, to prevent the dirt splashing against the pannels or passenger, and also to hide the posteriors of the horse.

They are iron frames of various forms, covered with leather, which is either dreffed in oil, or japanned; they are ornamental conveniencies now very generally used, in particular to curricles; the top ends are formed in loops, for the hands to be placed in, to affift the person getting up.

- Fig. 6 A dashing-leather for a curricle, having loops projecting out for the hand to assist getting up by, and stays on the frame which six on to the back-bar, and keep it steady; on the inside is a leather pocket, for the purpose of carrying lince-pins, &c.
- Fig 7. A dashing-leather for a one-horse chaise carriage, having no back-stay, or iron loops for the hand, the leather is cut out at the

corners

corners of the frame to answer the same purpose; those are made much lighter than the others.

- Fig. 8. A dashing-leather for a post-chaise carriage, which is made to fill the space between the springs and the boot, which it is formed to the shape of, and encompasses, having at the back long stays, which help to support it; when the common coach-box is taken off, those are made to fix in its place.
- Fig. 9. A dashing-leather for the body of a post-chaise; this is not an entire frame, but only top and sides, round which the leather is sewed, and buckles to the bottom of the body; it is fixed on the fore main braces, with either bolts or buckles: this entirely preserves the front pannel from dirt, when travelling on wet roads.

PRICE OF HEADS, WINGS, KNEE-BOOTS, AND DASHING-LEATHERS.

WITH those conveniencies every thing is included in the price, except the plating; so that the difference of any pattern may easily be known; and the separate amount of either, added to the former statements, will give the value of carriages when completed with either of them.

| • | | L | ined | wit | h | |
|--|----|--------|------|-----|-------|----------------|
| HEADS. | (| Cloth. | | S | erge. | |
| | L. | 5. | d. | £. | 5. | d. |
| A plain fixed head, lined with cloth - | 10 | Cloth. | 0 | 8 | 10 | O ⁱ |
| A plain fixed round ditto, ditto — | 12 | 0 | 0 | 10 | 10 | O, |
| The joints to turn with infide wrenches - | | | 0 | } | | |
| A frame to take off the head occasionally | 1 | 6 | 0 | | | |
| A pair of curtains, bound with narrow | | | | | | |
| lace — —- | | ı 8 | | 0 | 10 | 0 |
| A pair of oil-skin ditto, lined with linen | 0 | 16 | 0 | | | |
| A fmall back-light, without a plated frame | 0 | 6 | 0 | ļ | | |

WINGS.

| | 1 | arge. | | [N | Iiddle | e. | S | mall. | |
|-----------------------------|----|--------|----|-----|--------|----|----|-------|----|
| | £. | Large. | d. | £. | 5. | d. | £. | 5. | do |
| A pair of iron-framed wings | | | | | | | | | |
| trimmed with two-inch lace | 1 | 15 | C | I | 12 | 0 | 1 | 10 | ø |

KNEE-BOOTS.

| | 1 | Large. L. s. d. | | | Iiddl | 3, | Small | | |
|--|----|--------------------|----|----|-------|----|-------|----|----|
| | L. | 5. | d. | £. | 5. | d. | £. | 5. | d. |
| A knee-boot fixed on the toot- | • | | | | | | ľ | | |
| board — | 2 | 4 | 0 | 2 | 0 | 0 | 1 | 18 | 0 |
| A ditto to take off occasionally | 2 | 8 | 0 | 2 | 6 | 0 | 2 | 2 | 0 |
| board — — A ditto to take off occasionally An iron-jointed frame | 0 | 18 | 0 | 0 | 17 | 0 | 0 | 16 | 0 |

Silvered buttons, with which they are fastened, are included in the above price; the lace for the falls is confidered of two inches width.

DASHING.

DASHING LEATHERS.

| | L. | J. 14. | • |
|--|---------------|--------|---|
| A curricle dashing-leather, with stays, - | 2 | 10 0 |) |
| A light chaise ditto, no stays | I | 15 0 | b |
| A post-chaise ditto, with stays | 3 | 0 0 | כ |
| A post-chaise or coach body ditto with buckles | . 2 | 12 6 | Ś |
| A pocket for either | - 0 | 5 0 |) |

Vol. I.

P

CHAP.

CHAP. XVI.

BRACES, POLE-PIECES, &c.

PLATE XX.

A RE the leather straps, of various sizes, made up with buckles, and are what the body is hung and checked by.

SECT. 1.

MAIN BRACES.

Fig. 10. Are what the body hangs by; the fize and thickness ought to be proportioned to the weight they are to sustain: the breadth for a coach is two inches and three quarters; for a chariot, two inches and a half; a phaeton, two inches and a quarter; a chaise, or other light body, two inches: they are of two, three, or four stripes, fastened together by four rows of sewings, and are made up with large plated buckles.

SECT. 2.

COLLAR BRACES.

Fig. 11. Are those that go round the perch or crane, and are buckled through a loop or ring, fixed to the bottom of the body, to check the motion sideways, and to confine it from striking against the wheels. Those for heavy bodies are of a double thickness, but single stripes to light bodies, such as phaetons or gigs, are sufficient. Some are fixed to the perch-loop as e, while others run through the loop as f, to take off occasionally. The breadth is in general an inch and three quarters.

SECT. 3.

CHECK BRACES.

Fig. 12. Are for the purpose of checking the motion endways, placed at the sour angles of the body, and are always of single stripes of leather; on phaeton or chaise bodies, they sometimes cross the angles for ornament only. The usual size is an inch and a half broad, but of different lengths.

SECT. 4.

SAFE BRACES.

Fig. 13. Are things but feldom used: their purpose is to receive the body, if, by accident, the springs, the loops, or shackles sail. They are fixed to irons, which are placed to the sour angles of the carriage, in the same manner as the springs are, and hang loose under the body; they are very necessary for travelling carriages; the usual sizes is half an inch thick, and two inches and a quarter broad, and from ten to eleven feet long.

SECT. 5.

POLE-PIECES.

Fig. 14. Are the straps which couple the horses to the pole, and are regulated by the size and weight of the carriage; they are from one inch and three quarters to two inches and a quarter broad, and thick in proportion; they are sometimes sixed to the pole end, and are called French and English pole-pieces; those that run through a loop at the pole end, to take off occasionally,

are the French pole-pieces, b, which are a preferable fort; the others fixed to the pole end, as g, are the English.

PRICE OF BRACES.

IT is frequently a rule to charge one general price for coach and another for chariot braces, including the buckles; but the most perfect method is to charge for the length of each per soot, and to add the price of buckles to the amount: there being many different sizes of straps for other uses besides braces, the value of any may be collected from this rule; there is also a difference to be made, if the braces are of a different thickness, for strong, light, or common business; the middle size is what is mostly used.

| Inches wide. | $\begin{array}{c c} 2\frac{3}{4} & 2\frac{1}{2} \end{array}$ | | 2 1/4 2 | | 2 | 1 3/4 | | I 1/2 | | | | |
|-----------------------------|--|----|-----------|----|----|-------|----|-------|----|---|----|----|
| Strong for heavy travelling | 5. | d. | 5. | d. | 5. | d. | s. | d. | s. | d | ſ. | d. |
| bodies — — | 4 | 6 | 4 | 0 | 3 | 6 | 3 | 0 | 2 | 6 | 2 | 0 |
| Common fize | 4 | 0 | 3 | 6 | 3 | 0 | 2 | 6 | 2 | 0 | 7 | 6 |
| Light for phaetons — | 3 | 6 | 2 | 6 | 2 | | 2 | 0 | ı | 6 | 1 | 0 |
| Single stripes of leather — | 2 | 0 | 1 | 9 | I | 6 | 1 | 3 | 1 | 0 | 0 | 9 |

The measure to be taken from the bridge of the buckle to the point of the strap.

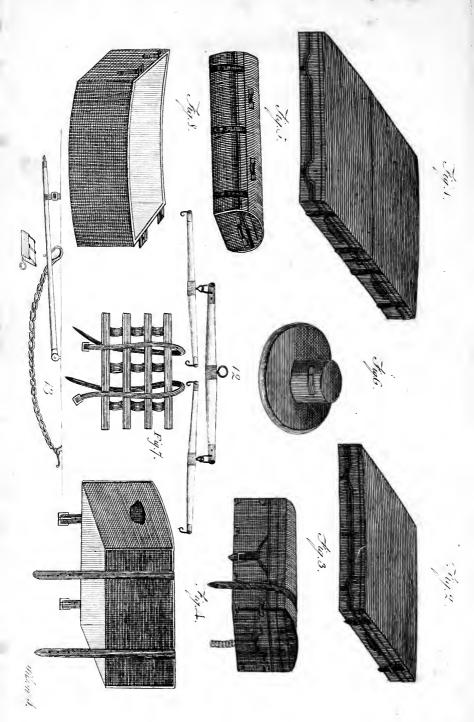
The lengths of coach and chariot braces are nearly the same with each other, which, in general, measure about four seet; so that, including

the buckles with the braces, the usual prices charged for common braces are,

| | Coach. | | | | t. | |
|--|--------|----|----|----|----------|----|
| | L. | 5. | d. | £٠ | 5. | d. |
| Main braces, with plated buckles, the fet | 4 | 4 | 0 | | 13 | 6 |
| Check braces, with ditto, the fet — | | 12 | 0 | 0 | I 2 | 0 |
| A pair of fafe braces, with fixtures — | 4 | 4 | 0 | 3 | 1 3 7 | 6 |
| Cross ditto, the pair — — | 0 | 7 | 6 | 0 | 7 | 6 |
| Single collar braces, with iron buckles, | | • | | | • | |
| the pair —— | 0 | 12 | 이 | 0 | 12 | 0 |
| Double ditto, ditto | 0 | 15 | 0 | 0 | 12 | 0 |
| French pole-pieces, with polished buckles, | ١ | - | | | - | |
| the pair | 1 | 6 | 0 | I | 4 | 0 |
| English ditto — — — | 1 | 0 | 0 | 0 | 18 | 0 |
| A fet of point-straps and plated buckles for | | | | | | |
| main braces | 0 | 6 | اه | 0 | 6 | 0 |

For Price of Cradles, see page 131.





CHAP. XVII.

TRAVELLING CONVENIENCIES.

PLATE XXI.

THERE are many conveniencies used with carriages, but more especially with those for travelling, that are not manufactured, but only fold and fitted by the coachmakers; the principal of which are, trunks, imperials, cap and hat boxes of various descriptions; those things are usually made of boards, covered with leather of two or three forts, in which there is a material difference: the best leather is the ox hide, called neat's leather; but horse hides are most frequently used, and are sufficiently good for the purpose: but an inferior leather is often substituted, which is not of one-fourth the value of the horse-leather, though often imposed for it -this is fheep-skin, commonly called bazil leather, which is of so slender a texture, that it tears almost like paper. For many light purposes, sheep-skin covered trunks will answer in place of a better leather, and a material faving of expence will be made.

SECT. 1.

TRUNKS.

Fig. 3. Trunks used for carriages are required to be made particularly strong, and are mostly strengthened at the corners and joints with thin iron plates; the leather which covers them also adds to the strength; they are usually brass nailed on the outside, which is done to ornament and preserve the leather from injury by rubbing; in particular, if covered with bazil leather: they are lined with paper or linen; the linen is to be preserved.

SECT. 2.

INSIDE STRAPS AND LATHS.

Fig. 7. Are conveniencies to confine what the trunk contains from shifting about: they are made with four or five laths, covered with cloth or paper, which are nailed at a small distance from each other to three pieces of girth web, and lie at the top of the parcels within the trunk; on the

the bottom of the trunk straps are nailed, which buckle round the laths, and keep all tight.

sect. 3.

TRUNK COVERS.

Fig. 4. These are made to fit the outside of the trunks, which they cover and preserve while in use; they are only made to cover those trunks which are exposed to the weather, and are usually made of thick painted cloth, with holes at the sides for the handles of the trunk to be got at.

SECT. 4.

TRUNK STRAPS AND BELTS.

Fig. 9 and 10. Are to confine and secure the trunk from shifting about, or from being stolen; the straps are made of common thick leather of about an inch and a half broad, with an iron roller buckle. The chain-belt is a contrivance to fix round the trunk, which it locks to the platform; it is made of thin sheet iron, jointed by wire loops,

TRAVELLING CONVENIENCIES.

loops, and covered with thin leather, and is fecured by a padlock.

SECT. 5.

IMPERIALS.

Fig. 1 and 2. These are large flat cases, made to the form of the whole, or part, of the roof of the body; they are great conveniencies to carry light articles fafe, mostly defigned for apparel: they are made of light, thin deal boards, covered with neat's leather, and lined with linen; the bottom is lined with tow and baize, to prevent its rubbing the roof: if intended to cover the whole of the roof, they are most convenient to remove, if divided into two parts; and, as the half is often fufficient for use, it saves unnecessary luggage. Of those things there is also a difference in the materials, and method of making. They are fixed on the roof by means of straps and staples, which are included with the imperials, in the prices stated for them.

зест. 6.

CAP BOX.

Fig. 5. A cap-box is a case made convenient for carrying ladies' head-dresses safe; they are of a roundish form, and are mostly hung on the back of the body, resembling a sword-case; the lid is sastened sometimes in the manner of a portmanteau, or with a single lock; it is sixed on the back by means of thumb-screws and key-staples; but, like the trunk, is made of different materials, according to the price.

SECT. 7.

HAT BOXES,

Fig. 6. A hat-box is a convenience for carrying hats, made of stout leather, in the exact form of a hat, opens at the bottom, and is secured by a padlock; it is usually fastened to the roof, or front budget of the carriage, with straps.

SECT. 8.

WELLS.

Fig. 8. A well is a convenience used in travelling carriages for stowage; it is a strong wooden case sixed on the bottom of the body with ironwork, so as to be occasionally taken off, if defired; the access to it is from the inside of the body, having a trap-door in the bottom, under the carpet, and secured by a lock: if wells are made to bodies hanging on perch carriages, there must be two of them—one on each side of the body, with the perch between them; they are lined with linen or baize, but painted black on the outside.

sect. 9.

SPLINTERS, OR SPLINTER-BARS,

Fig. 12. Are the short bars which are hung to a hook at the end of a pole, when leading horses are required: there are three used, hung to each other—the centre one hooks on the pole end, the other two hook on the ends of it: on each end

of the two out-splinters, the traces of the harness are sastened; sometimes the traces of the leading harness are fixed to the collars of the wheel-harness, which method looks best; but the draught is not so equal as when drawn from splinters: a spare bar or two is always necessary, in case of one breaking by a sudden pull of the horse.

SECT. 10.

DRAG-CHAINS AND STAFF.

Fig. 13. Are necessary to every travelling carriage; the chain is to lock the wheels, and to prevent the velocity of the carriage being too great when descending a hill; the staff is to stop the carriage, and to give rest to the horses when afcending a hill; the chain is fixed to a hook about the middle of the perch or crane, with a hook or shoe at the end for the wheels: the hook is most handy for use, but the shoe is preferable, as it preferves the iron of the wheel from injury, when dragging on hard, stony ground; the chain being covered with leather prevents it from rattling; the drag-staff is fixed nearer the hind part of the carriage, with jointed iron-work, and is made of strong ash, with iron ferrules

ferrules on the ends, and a spike at the bottom, to make it hold secure in the ground; they are both sastened up with straps when out of use.

SECT. 11.

OILED COVERS TO THE BODY,

ARE to preferve the paint from the injury of the road-dirt, or boughs, while travelling: oil-fkin covers are frequently used, and are so made that the doors may open and shut with the cover on; every part of the body, except the windows and bottom, is covered; it is made to sit to the exact form of the body, and looped on to small plated buttons, so as to be taken off occasionally; they are made of common oil linen, lined with a soft baize, and bound with a worsted tape.

SECT. 12.

SPRINGS CORDING.

THE purpose of cording springs is to prevent danger and delay, if by accident a plate should break, and also to strengthen them when requir-

ed to be heavy loaded: to carriages that have heavy imperials, and much luggage in the body, it is very necessary, which is done by placing a thin piece of ash, or a length of cord along the back, and afterwards twisting a small, but strong, cord round, and fastening it well at the top.

SECT. 13.

TOOL BUDGET,

IS a small convenience made to hang by straps under the hind part of a carriage, for the purpose of carrying a few spare bolts, nuts, lince-pins, nails, &c. with the few requisites for the coachman's use—such as a wrench, a hammer, a chissel, a pair of pincers, &c. that in case of trisling accidents on the road, the desect may be supplied without delay.

PRICE OF TRAVELLING REQUISITES:

IN the value of those things are included the painting, the straps, buckles, screws, bolts, &c. with which they are fastened.

| TRUNKS. | Large. | | | Middle. | | | Small. | | | |
|------------------------------------|--------|----|----|---------|----|-----|--------|----|----|--|
| 2011 | £. | s. | d. | £. | s. | d. | £. | 5. | ď. | |
| Dete reaction, werten of framen, | , | | | | | | | | | |
| lined with cloth | 3 | 13 | 0 | _3 | 0 | 0 | 2 | 2 | 0 | |
| Bazil leather, ditto, ditto, lined | | | | | | - 1 | | | | |
| with paper | 3 | 0 | 0 | 2 | 10 | 0 | I | 15 | 0 | |
| with paper Infide ftraps and laths | 0 | 6 | 0 | Ó | 5 | 0 | 0 | 4 | 0 | |
| TRUNK COVERS. | | | | | | | | | | |
| Trunk covers made of neat's | | | | | | | | | | |
| leather — — | 2 | 5 | 0 | I | 15 | 0 | I | I | 0 | |
| Ditto made of oil or painted |) | | | | | | | | | |
| cloth — — | 0 | 10 | 6 | 0 | 7 | 6 | 0 | 5 | 0 | |

STRAPS AND BELTS.

Straps and belts, $1\frac{1}{2}$ inch wide, iron buckles, at per foot 1 3 Chain belts, $1\frac{1}{2}$ inch wide, with padlock, at ditto 2 9

| IMPERIA | ALS. | | 1 | Best. | 1 | In | ferio | r. |
|---------------------------|--------------|------|----|-------------------|----|-----|-------|----|
| | | | L. | 5. | d· | f. | 5. | d. |
| A whole imperial for a co | oach roof | - | 10 | Best. 3. 10 | 0 | . j | 9 | 0 |
| Two ditto for ditto | | | 11 | 0 | 0 | CI | o | 0 |
| A fmall one for the mide | dle only | | 5 | 15 | 6 | 5 | 0 | 0 |
| A whole imperial for a c | hariot roof | | 7 | 7- | 0 | 6 | 10 | 0 |
| Two ditto for ditto | | | 7 | 17 | 6 | 7 | 0 | 0 |
| A fmall one for ditto | _ | | 4 | 10 | 0 | 4 | 0 | 0 |
| CAP-B | | | | | | | | |
| A cap-box with fastening | gs complete | | 3 | 10 | 0 | 3 | 3 | 0 |
| нат - В | | | | | | | | |
| A hat-box with a padloc | k and two ft | raps | 2 | 12 | 6 | 2 | 5 | Ó |
| | | | | | | | | |

| | Coach or | | | | | | | |
|---|----------------------|---|--|--|--|--|--|--|
| WELLS. | Charlot. | | | | | | | |
| WELLS. | f. s. d . | | | | | | | |
| A large well for the body hanging on a crane-neck | , | | | | | | | |
| carriage — — — | 2126 | ı | | | | | | |
| Two fmall ditto for the body hanging on a perch | | | | | | | | |
| carriage — — | 4 14 6 | í | | | | | | |
| SPLINTER-BARS. | | | | | | | | |
| A fet of splinter-bars complete | 150 | , | | | | | | |
| A main, or middle ditto — — | 0 10 0 | , | | | | | | |
| An end, or draught bar — — | 076 | , | | | | | | |
| CHAINS AND STAFFS. | | | | | | | | |
| A drag-chain, with hook | 080 |) | | | | | | |
| A drag-chain, with shoe | 0 15, 0 |) | | | | | | |
| Covering the chain with leather | 0 4 0 |) | | | | | | |
| A drag-staff — — — | 0 10 6 | • | | | | | | |
| OIL - COVERS. $ \begin{cases} Coach. & Chariot. \\ f. & s. & d. \\ f. & s. & d. \end{cases} $ Chariot. An oil-cover complete, with plated pins $ \begin{cases} coach. & Chariot. \\ f. & s. & d. \end{cases} $ | | | | | | | | |
| An oil-cover complete, with plated pins \(\begin{aligned} \xi & \dots & \\ 5 & 10 & \end{aligned} \) | d. f. s. $d.$ | • | | | | | | |
| An oil-cover complete, with plated pins 5 10 | 0 4 10 0 |) | | | | | | |
| ann was conning | Coach or Chariot. | _ | | | | | | |
| SPRINGS CORDING. | f. s. d . | • | | | | | | |
| Cording a fet of springs | 1 1 0 |) | | | | | | |
| TOOL BUDGET. | | | | | | | | |
| A coachman's tool budget | 0 10 6 | į | | | | | | |
| | | | | | | | | |

CHAP. XIX.


HANGING OF BODIES.

THE bodies of carriages are suspended from the springs by braces; the proper method of executing this, adds much to the elegance of the carriage, and ease of the passengers; in particular in four-wheeled carriages, where the rule of hanging should be such as to be free from the obstruction of the fore wheels when turning, and without hanging too much within the hind wheels; and if on a crane-necked carriage, to observe that a regular distance be preserved between the crane and the bottom of the body, which should be hung so as that the doors be directly perpendicular: but fashion has introduced a method of hanging the bodies of coaches and chariots low behind, which has been followed to an extremity; the advantage of this method is certainly ease to the rider, and to chariots it may be preferred on that account; but to coaches, it not only looks improper, but takes away the advantage of equal accommodation, by making one feat more easy than the other.

To phaetons, gigs, or curricles, there are various methods of hanging, fometimes from braces at both ends, but are mostly from the hind end only, and that in different directions, from the springs to the bottom or middle of the body; the fore-end springs are often fixed to both body and carriage, and, being united at the ends, depend on their own elasticity for ease; if the hanging will admit a brace, however short, it is preferable; the springs with a brace round them, agreeable to the present fashion of hanging gigs or curricles, have the advantage for ease.

The placing of phaetons fo forward as usual, is to give advantage to the driver over the horses, and to ease the draught, by bringing the weight forward; but does not look so well as if hanging between the wheels.

In all carriages, the body should be so hung as that the access to it may be no way obstructed by the wheels, which is frequently the case, particuly to one horse carriages.



A

P L A N

FOR

REGISTERING,


SO AS TO PURCHASE

CARRIAGES AND HORSES,

WITHOUT EXPENCE OR TROUBLE.

BY WILLIAM FELTON, COACHMAKER,
No. 36, LEATHER-LANE, HOLBORN.

AND No. 254, OXFORD-STREET, NEAR GROSVENOR-SQUARE.



P L A N, &c.

THE inconveniencies gentlemen are exposed to, who attempt to buy or sell horses or carriages on their own judgement, has induced W. Felton to propose to the public the following plan, whereby those impositions so commonly practised may be avoided, and greater advantages derived than from any mode ever yet adopted.

Any person, having either horse or carriage to sell, or wanting to purchase either, may be readily suited without trouble, expence, or risk. Those who want to sell are to send in writing the particular description with the price, where, and at what time, it is to be seen; which will be correctly copied, and inserted in books kept for the purpose: and those wanting to purchase, are also to send a description of the things wanted, and references will be immediately given to those likely to suit, so that principals meet, and treat with each other.

To make it more convenient, and also to facilitate the objects of this design, a regularly-printed catalogue will be published once a month, containing the various kinds of carriages and horses wanted either to purchase or fell; and, for the convenience of the public, one of those

of those catalogues will be left at the bar of each principal coffee-house in town. In the catalogue a minute description will be given, the proprietor's name and address only omitted.

The hope of extending his business is the principal advantage W. Felton expects to derive by this plan, as no charge whatever is made for trouble of registering, the expence of catalogues, referring, &c.—the only confideration he expects is from those who are fuited, by this means, with a carriage, to employ him to do the repairs, or make fuch alterations as may be found necessary, which will be done agreeable to the prices he has published; and those who fell. are to allow a commission of two and a half per cent. on the amount regiflered for, whether horse or carriage; fo that, in fact, nothing is expected, if

no benefit is derived. If called upon to attend, and purchase for any one, or set a value, two and a half per cent. on such valuation, or amount of purchase, will be expected for his judgment and trouble. Not being a competent judge of horses, he declines purchasing or valuing them on any consideration.

W. FELTON has been induced to revise his former plan, where money was taken for registering, to prevent others imposing on the public, who, for the expectations of the advanced money, has pirated his plan, and opened offices of the same description; but the public must be aware of the disadvantages of countenancing others, for by dividing the number registered, so fair a chance of being suited cannot be expected as if they were all contained in one list.

CARRIAGES

CARRIAGES PRESERVED.

W. FELTON, wishing to make himself every way useful to the public, proffers his services in this singular, but useful, plan.

Carriages are often as much injured by neglect as by use, and, for the want of proper care, often become an expensive charge, and persons riding in them are often exposed to danger, for want of timely repairs.

To prevent those inconveniencies, W. F. offers his services to superintend the care of them, without expecting any other interest than a small annual charge for his trouble. He will attend

at least once a fortnight, on regular days, to examine the carriage, and fee if any repair is wanting; if it is properly taken care of; to direct what is necessary to be done; and to prevent that from being done which is not necessary. It is prefumed much advantage will be derived from the above plan; and any gentlemen who chuse to countenance W. F. in it, are requested to fend their names; as it will not be worth his attending without, at least, 100 engagements. The only expence is One Guinea per year, half to be paid on the first attendance, and the other half at the end of the year. It is prefumed much will be faved, befides the fatisfaction of having the carriage well looked after, without the least trouble to the proprietor in superintending the care of them.

For the greater convenience of profecuting those plans to advantage, W. F. has opened two houses, the one situated No. 36, Leather-Lane, Holborn, near Liquorpond-Street; the other, No. 254, Oxford-Street, near Grosvenor-Square; where all letters directed, and post-paid, will be attended to.

