

SCIENTIFIC AMERICAN

[Entered at the Post Office of New York, N. Y., as Second Class Matter. Copyright, 1908, by Munn & Co.]

Vol. XCIX.—No. 26.]
ESTABLISHED 1845.

NEW YORK, DECEMBER 26, 1908.

[10 CENTS A COPY
\$3.00 A YEAR.



All the salt in the ocean would cover the entire earth to a depth of 112 feet.

PER CAPITA CONSUMPTION

FRENCHMAN	ENGLISHMAN	AMERICAN
9 lbs.	13 lbs.	11 lbs.

YEARLY PRODUCTION OF SALT IN THE UNITED STATES
500 FT. (barrel height)
700 FT. (barrel diameter)

SALT IN SEA
4,800,000 CUBIC MILES
165 MILES (width of sea)

SALT ON LAND
325,000 CUBIC MILES
3 FT. (height of salt layer)
4 FT. (width of salt layer)

1 TON OF SEA WATER CONTAINS 80 lbs. SALT.

MT. BLANC (mountain)

984 FT. (Eiffel Tower height)

BEVERLY TOWLES

SCIENTIFIC AMERICAN, N.Y.

Copyright 1908 by Munn & Co.

Salt in sea and on land.—Yearly production in the United States. 157,267,544 tons of sodium are annually poured into the sea. Of this amount, 77¼ per cent is common salt.

MAGNITUDE OF THE SALT INDUSTRY.—[See page 470.]

SCIENTIFIC AMERICAN

ESTABLISHED 1845

MUNN & CO. - Editors and Proprietors

Published Weekly at

No. 361 Broadway, New York

CHARLES ALLEN MUNN, President

361 Broadway, New York

FREDERICK CONVERSE BEACH, Sec'y and Treas.

361 Broadway, New York

TERMS TO SUBSCRIBERS.

One copy, one year, for the United States or Mexico \$3.00
 One copy, one year, for Canada 3.75
 One copy, one year, to any foreign country, postage prepaid, 18s. 6d. 4.50

THE SCIENTIFIC AMERICAN PUBLICATIONS.

Scientific American (established 1845) \$3.00 a year
 Scientific American Supplement (established 1876) 5.00 "
 American Homes and Gardens 3.00 "
 Scientific American Export Edition (established 1878) 3.00 "

The combined subscription rates and rates to foreign countries, including Canada, will be furnished upon application.

Remit by postal or express money order, or by bank draft or check.

MUNN & CO., 361 Broadway, New York.

NEW YORK, SATURDAY, DECEMBER 26, 1908.

The Editor is always glad to receive for examination illustrated articles on subjects of timely interest. If the photographs are sharp, the articles short, and the facts authentic, the contributions will receive special attention. Accepted articles will be paid for at regular space rates.

GATUN DAM FACTS PERVERTED.

It seems to be the fate of every great national enterprise undertaken by the United States to be assailed by a more or less numerous, and always vociferous, crowd of detractors and prophets of disaster. Such has been, and evidently will continue to be, the fate of the Panama Canal. The latest evidence of this was the altogether misleading statement that the settlement of a small section of the Gatun dam proved that the site for the dam was unstable, and that the structure, when completed, must inevitably cave in and let loose the waters of the great Gatun Lake.

From the newspaper point of view, this item, as cabled from Panama, was a most attractive piece of sensationalism; and one of the leading New York dailies has not hesitated to exploit the incident, with all those refinements of the art which are so well understood and remorselessly practised to-day. Interviews were sought with engineers who were known to be opposed to the present lock-and-lake plan of construction as adopted by the government, and their lurid predictions of what would happen, if the canal were completed along the present lines, were spread upon many a page of the journal in question.

Now, the SCIENTIFIC AMERICAN is in a position to assure its readers that this subsidence of a small portion of the dam is a matter of no significance whatever, and gives not the slightest reason to suppose that the dam when raised to its full height will not be perfectly stable.

The Gatun dam, as completed, will consist of an artificial mound of sand and clay, 135 feet in height, about 1,800 feet in width, and extending for 8,000 or 9,000 feet across the valley of the Chagres River from hillside to hillside. This huge mound is to be formed by means of suction dredges, which will pump sand and clay, mixed with water, from the bed of the Chagres River below the dam, on to the site of the dam. Here, as the water drains away, the sand and clay will settle into a mass of very close consistency, so close as to be impervious to seepage. In order to confine the deposited material within the proper width of 1,800 feet, and prevent it from flowing away with the water, two walls of loose rock are being built entirely across the valley, one at the foot of the slope on the upstream side or lake side of the dam, and the other on the downstream side. The wall along the upstream toe, as completed, will be 30 feet broad at the top and 60 feet high. As the rock fill was being built out across the valley it crossed the old French canal channel, which runs through the site of the dam. During the past twenty years this channel had become filled with silt and soft mud; and the engineers decided that, instead of excavating this material until firm bottom was reached, it would be more economical to dump the rock directly upon the mud, and allow the fill as thus formed to settle through the mud until it reached firm ground. As the fill was raised in height, its weight at length became such that the expected displacement occurred, the rock settling down and forcing the mud up into mounds on either side of the fill. So far from the settling causing any concern to the engineers, it is exactly what they expected to take place; and the greater the settlement, the more they will be pleased. There is nothing new in this, and certainly nothing to warrant the attempt to stir up public apprehension, to say nothing of Congressional anxiety, regarding the stability of the dam. Railroad embankments are being made every day by this very method of displacement; and when the rock fill at the toe of the Gatun dam has finally reached the under-

lying solid material, which it will do long before the dam is completed, the public need have no anxiety as to further settlement.

FASHIONS IN ELECTRIC SYSTEMS.

The views presented by an entirely disinterested and impartial critic, Mr. M. E. Uytborck of the Belgian State Railways, in the Bulletin of the International Railway Congress, describing his "Journey of Inquiry" in the United States, form a topic not a little suggestive in the light of other recent publications on the subject of electrical equipment.

Mr. Renshaw, in the December Electrical Journal, points out with admirable clearness and in a manner interesting to others besides the technically trained electrical engineer, the advantages of the monophasic alternating current system. The paper of Mr. W. S. Murray, electrical engineer of the New York, New Haven & Hartford Railroad, presented before the American Institute of Electrical Engineers, however much it is to be commended for its frank discussion in the interests of science of the difficulties encountered in the electrification of that railroad, is quite as much a record of failure of the monophasic system in its usual application as of the successful overcoming of unexpected difficulties.

The principal advantage of the monophasic alternating system is briefly that it permits of the transmission by two conductors only—the trolley wire and the track—of those high voltages by which alone considerable economy in the first cost of conductors may be effected, and which are at the same time readily reduced to a safe working tension with almost no loss by means of entirely automatic and comparatively inexpensive static transformers. The design of a method of trolley line construction by means of which the high-voltage wires can be safely secured, of transformers portable on each car and of motors and control apparatus comparable in simplicity to those for direct current, has permitted the introduction of rural and interurban lines using this system, where the agricultural produce and similar freight traffic had to be created and the minimum expense was essential, and where the first cost of conductors, or rotary converter substations and feeders for an equivalent motor voltage, would have entirely prohibited a direct current system.

When the monophasic alternating current comes to be applied to the congested terminus of a large railway system, however, these obvious advantages seem to be a little more than offset by practical disadvantages. There is no object in using alternating current except in the readily transformable high voltages desirable for conductor economy; high voltages cannot be safely carried in third-rail or similar conductors, and overhead wires have obvious disadvantages in stations, especially freight stations involving the use of cranes and travelers. The multiplication of switches and side-tracks involves a corresponding multiplication of conductors, which, in the case of overhead conductors, is enormously more costly in proportion, taking into consideration the desirability of making the wires from which current is taken as independent as possible and their supports as few as possible, whereas the third rail can be laid anywhere with equal ease and moved or replaced as readily as a length of running rail.

The theoretically automatic monophasic transformer is found to provide a flexibility and safety commensurate with that of the direct-current system only with an attendant at every transformer substation; on the New York, New Haven & Hartford system no transformer stations are used, the generating station voltage being carried directly to the trolley, but, whereas on the New York Central electrification only one man to each 6.2 miles is required continuously to attend the rotary converters, on the New York, New Haven & Hartford system there is an attendant in charge of the sectional cut-out corresponding to each switch-bridge every two miles. In either case the duties of the employee permit him to attend to other matters so that the only difference in cost favoring the monophasic system is that of the buildings required and the moving machinery of the direct-current converter stations, which rather effectually disposes of the theory that on monophasic railways no staff is required for the distribution of traction current.

The number of employees of course decreases with the track congestion, and many miles of monophasic trunk line would require only one sectional cut-out attendant, whereas a direct-current trunk-line would still require the converter station and attendant every six miles or so; to offset this, however, there is the immediate probability of the development for large power work of static transformers from alternating to direct current, and their introduction would at once put the direct current upon the same plane as the alternating as regards automatic transmission.

To come to the economy of operation, a New York Central train weighing, say 175 tons with an engine weighing 95, requires in starting from stations and in

shunting operations only 400 to 500 amperes at 600 volts; a corresponding New Haven train in getting up speed requires 2,000 amperes and upward at the same voltage, or approximately five times the power, making no allowance for phase displacement, and the motors have the additional disadvantage that running at low speed can only be effected by repeated cutting off and on of the current.

In view of the above considerations, the difficulties of adequately insulating high tension overhead wires in smoky tunnels, of stray magnetic fields, lack of inductive element to counteract surging currents, and not least the electrical possibilities of a serious accident within the electrified zone, which are far more appalling for high-voltage overhead conductors than for any third-rail system under lower voltage, Mr. Uytborck concludes that traffic conditions should be the principal determining factor in deciding upon the system to be used. Electrical engineers, he suggests, have the tendency to follow the latest fashion and to adopt that which is new and has been successful in some instances in preference to older and better-known methods that could sometimes be more economically used.

MANHATTAN SUSPENSION BRIDGE TO BE INVESTIGATED

The last thing that the SCIENTIFIC AMERICAN desires is to pose as an alarmist regarding the safety of public structures; but we must confess to a feeling of relief on learning that the Mayor has directed that the Manhattan suspension bridge be submitted to an expert investigation. Had the recent expert inquiry into the cantilever structure at Blackwell's Island revealed only some minor and easily remedied defects, our confidence in the suspension bridge would not be so rudely assailed; but when we remember that the stresses in some of the members of the cantilever bridge are as high as from 25 to 47 per cent above the limit which has been set by conservative engineering practice, we may be pardoned for feeling no little anxiety as to the actual conditions of things in the Manhattan Bridge. When the present administration came into office, they found on file complete sets of plans for both of these bridges; and one of the first acts of the Bridge Department was to make some very radical changes in these plans. In the case of the cantilever bridge, the live load and the weight of the bridge itself were increased about 25 per cent; although the general outline and plan of the bridge were retained. In the case of the Manhattan Bridge, however, the plans which the Bridge Department found on file were ignored altogether, and others for an entirely different type of structure were drawn up. If, then, a mere change in the loading of the one bridge has sufficed to produce some deplorable results, what may we expect to find in the case of the other structure, in which not even the broad outlines of the original plan were preserved?

In view of these considerations we are gratified to learn that the Mayor has acceded to the request of the City Club for the appointment of "one or more competent bridge engineers to inspect the plans and stress sheets of the Manhattan Bridge." Ralph Modjeski, one of the engineers who will design the new Quebec bridge, having been selected. Anxiety regarding the new structure is increased by the fact that, although the Bridge Department has from time to time made public the general plans of the Manhattan Bridge, it has never made public the strain sheet. In the course of the investigation of the Blackwell's Island Bridge, the extraordinary fact was developed that no complete strain sheet, showing the stresses in the various members under the heavier loading, was available; and it is natural that a doubt should be raised in the minds of the members of the City Club as to whether any complete strain sheet of the Manhattan Bridge has been drawn up. If approximate methods were adopted in determining the increase of size of the members of the Blackwell's Island Bridge, they may have been used also in proportioning the Manhattan Bridge. It is certain that the only possible way to restore confidence in a suspension bridge, which is not only the largest but the most heavily loaded that has yet been designed or built, was to subject the plans to a searching examination by an independent bridge engineer of national reputation, such as will now take place.

Chinese wood oil is obtained from the nut of the wood oil tree by pressing or extracting. The color of the oil varies with the method of extraction. In China it is usually heated strongly and is consequently very thick and black. Wood oil forms a very durable lacquer for wood, far surpassing boiled linseed oil in hardness and permanence. The oil possesses the peculiarity of drying more quickly in damp than in dry weather. The residue of the nuts left after the removal of the oil is a good fertilizer, which possesses the valuable property of destroying insects which feed on the roots of plants.

ENGINEERING.

The British navy is proverbial for the high speed of its ships. An analysis of this subject shows that there are 26 armored ships exceeding 23 knots in speed, in addition to 16 unarmored ships, chiefly scouts. The list includes 3 armored ships of 24 to 25 knots and 3 of 25 knots and over.

The Brazilian government is planning the construction of about 10 miles of new docks at Rio Janeiro, which, with the two miles already provided for, will give this South American port some 12 miles of new dockage accommodation. The tonnage of the port is rapidly growing, having risen from about one and a half million tons in 1903 to two million tons in 1905.

A recent report by the Board of Trade on the street traffic problem of the city of London estimates it has a population of 7,323,000, residing within an area of 692 square miles. The number of passengers carried in 1907 by local railways, tramways, and buses was 1,281,000,000, and the average number of trips during the same year was 177½ per head of population.

The American Society of Mechanical Engineers has established its first student section by affiliating the Engineering Society of the Stevens Institute of Technology. The latter student organization has an interesting programme of activities for the winter, of which a lecture on "Skyscraper Construction" and the problems it involves was given on December 3 by Mr. C. G. Armstrong, architect of the Singer Building.

An interesting shipment of machinery was recently made, when the Curtis turbines which are being built for the Japanese battleship "Aki" and armored cruiser "Ibuki" left the works of the Fore River Shipbuilding Company for the home dock yards in which the ships are being built. The "Aki" is a 19,750-ton ship carrying four 12-inch, twelve 10-inch, and twelve 6-inch guns, and the "Ibuki" is a 15,000-ton ship mounting four 12's, eight 8's, and fourteen 4.7's.

One of the busiest centers of intersecting street traffic is the crossing at Forty-second Street and Fifth Avenue, New York. To break up the congestion, it is planned to depress Forty-second Street for one-half its width, and carry Fifth Avenue across the street on a viaduct of ornamental construction. Surface cars and heavy vehicles will use the depressed portion of Forty-second Street, while lighter vehicles will use the non-depressed portion crossing Fifth Avenue at street grade.

The advantages of a high-pressure water-supply system as a protection against fire, and as acting to reduce fire risk rates, is being realized in the city of San Francisco, where a substantial cut in the present rates is about to be made by the Fire Insurance Exchange. This action on the part of local fire underwriters is looked upon as a recognition of the security afforded by the new high-pressure system in New York against such conflagrations as have devastated Chicago, Baltimore, and Boston.

The Paris-Orleans Railway has built an unusually powerful compound de Glehn express locomotive, which possesses special interest for Americans because of the fact that it is of the "Pacific" type, which originated in this country and is just at present in great demand for heavy express work. The two high-pressure cylinders are 15¾ inches, the low-pressure 25 3/16 inches in diameter, and the common stroke 25½ inches. The heating surface is 2,569 square feet, and the total weight of the engine alone about 100 short tons.

We note that Dr. Schlick's apparatus for preventing ships from rolling at sea has lately given fresh proof of its ability. One of his gyroscopes has been fitted on board the mail steamer "Lochiel," and tried on the ship's regular route between Oban and Bunnassan. While the vessel was rolling 16½ deg. on each side, through a total angle of 33 deg., the gyroscope was started, and immediately decreased the total angle of roll to 3 deg. The apparatus is driven electrically, and requires but little attention.

The good work done by the Public Service Commission in improving Subway conditions is shown by the recent increase of the capacity of the express tracks by about 14 per cent. This was secured by a rearrangement of the block sections and signals at the stations in such a way that trains can be run closer together, following one another at intervals of 1¾ minutes as against the former interval of 2 minutes. This acceleration has enabled the company to increase the number of cars that pass a given station from 240 to 272 in an hour.

There has recently been completed at Great Falls, Mont., a huge brick chimney for carrying away the fumes of the smelting works, which will take rank as one of the tallest structures in the world. It is 78½ feet in outside diameter at the base, and 53 feet 9 inches at the top. It extends 506 feet above the ground and 528½ feet above its lowest foundation course. Its total weight is 24,964 tons. The brickwork is 18 inches in thickness at the top and 66 inches at the base. It is lined throughout with a 4-inch wall of acid-proof brick.

ELECTRICITY.

The Bureau of Equipment will open bids on January 5 for the long-distance high-power wireless station which, as was recently announced, is to be located near Washington. The station must transmit messages over a radius of 3,000 miles and must also be equipped with a telephone system sending to a distance of 100 miles.

In some experiments with a kite to determine the electrical conditions of the upper atmosphere, it has been found that an abnormally strong current will flow down the wire during a high wind. The cause of this has not definitely been determined. Two reasons have been suggested; namely, that the action of the wind would tend to cause a greater electrification by friction, or that the greater volume of air passing over the kite would supply greater surface from which to collect the electricity of the atmosphere.

A method of making glass which will conduct electricity is described in a paper read before the Royal Society of Edinburgh by Charles S. Phillips. The glass consists of 32 parts sodium silicate, 5 parts borax, 0.8 part lead oxide, and 0.2 part sodium antimoniate. This glass is not acted upon by acids, and has a resistance of about 1,000 times less than that of ordinary glass. It is used for the windows of electrometers and electroscopes, and in the latter instrument fibers of the glass have been used in place of the gold leaves.

The proposed tax on electricity in Germany is still receiving a great deal of criticism. The tax is to be levied on filament lamps in proportion to their watt consumption, and it has been pointed out that carbon filament lamps will be taxed to nearly 60 per cent of their market price, while metal filament lamps will be taxed only 9 per cent of their market price. Arc lamps are to be taxed according to the weight of the carbons, which is manifestly unjust, for the quality of the carbons should be considered rather than their weight.

The French Academy of Science is somewhat puzzled over the question of the influence exerted by a high-tension line on hailstorms. In a recent paper presented before the Academy the instance was cited of a chain of mountains which apparently attracted hailstorms, owing to the location of numerous valleys that diverted the storms along the line of the chain. Recently, a three-phase 45,000-volt line was built in this vicinity, and since then hailstorms have crossed the valleys and followed the high-tension line. Very evidently the transmission line exerted an influence on the storms, but the exact nature of this influence is difficult to explain.

After building several experimental single-phase locomotives and thoroughly trying them out with various trolley constructions over an experimental five-mile track, equipped with various forms of trolley constructions, the Pennsylvania Railroad has decided to adopt a third rail direct-current system for its tunnels under New York city. Three-phase twenty-five cycle current will be supplied at 11,000 volts from Long Island City, and at various sub-stations it will be converted into 600 volts direct-current. Steel motor cars and trailers will be used for the suburban traffic, while electric locomotives will be used for through trains. The design of these locomotives has not as yet been definitely decided upon.

A train staff system similar to that used in England, has been adopted on the Fort Wayne Division of the Ohio Electric Railway. The cars incoming and outgoing are required to pass each other at a switch on the outskirts of Fort Wayne, but owing to the fact that the cars pass through different streets in the city, and are not always liable to come in sight of each other, it was found necessary to provide some system whereby the arrival of the car at the switch could be definitely determined. For this reason a wire hoop with train numbers on tags attached thereto is given to the motorman at New Haven, and this he deposits at the siding at Fort Wayne, so that the car returning from Fort Wayne will know that his car has entered the city.

The advantages of small electrically driven refrigerating plants were discussed before the Franklin Institute last month. One rather interesting installation described was set up in a florist's shop. A large display case embracing about 500 cubic feet, was refrigerated by means of from 500 to 700 pounds of ice per day, this large amount being required by reason of the fact that the case was frequently opened during the day. A small electrical refrigerating machine of one ton capacity has now been installed and this serves to freeze a solution of brine contained in four tanks. The brine solution is very weak and has a freezing point of about 26 deg. F. The tanks are frozen solid each morning, and the machine is not operated again until toward evening. The system has been found to work admirably even though the door is constantly opened and the temperature may rise at times as high as 60 deg.

SCIENCE.

Prof. Percival Lowell announces that spectroscopic proof has been obtained of the presence of water on Mars. This would seem to settle once and for all a moot Martian question in Lowell's favor.

F. von Strantz has obtained a German patent for a process of destroying insects on plants by the application of a mixture of lime water and the ammoniacal liquor of gas works. The patentee states that neither lime nor ammonia, used alone, is a certain insecticide in dilute solution, and that strong solutions are injurious to plants, especially green plants, but that mixed solutions of the two alkalies, too weak to do any damage to the plant, infallibly destroy all insect parasites.

The part played by sedimentation basins, or septic trenches, in the bacteriological purification of sewage is much disputed. Some writers assert that the basins serve only to retain part of the suspended matter, so that a less turbid liquid can be decanted which will clog the bacterial filter beds less rapidly than crude sewage, while other and more numerous authorities hold that a large proportion of the organic matter is decomposed, dissolved, and volatilized in the basins. Prof. Calmette, in a recent paper, shows the importance of this disintegrating action, which results in the solution of from 30 to 50 per cent of the organic matter originally held in suspension. Experience proves, furthermore, that the matter which is not thus decomposed is little subject to putrefaction, or that the sediment left in the basins has very little odor, can be handled without inconvenience and may safely be thrown, in small quantities, into large running streams.

A new watch has been invented for the use of physicians and nurses in counting the pulse. The watch indicates, without mental calculation, the number of beats of the pulse in a minute. It operates on the principle of a stop-watch. By pressing the push-button a large second hand is set in motion, and the counting of the pulsations begins. At the 20th pulsation the motion of the hand is stopped by another pressure of the push-button. The dial accurately indicates the exact number of pulsations per minute. A third pressure on the push-button brings the hand back to the starting point. The use of this instrument does away with the necessity of observing the progress of the watch while taking the pulse, and in addition insures an absolutely correct record. The instrument is also a chronographic counter, facilitating the making of observations, which are automatically recorded in minutes, seconds and fifths of a second. A small dial placed below the 12 records minutes from 0 to 30. The large hand records seconds and fifths of a second.

M. Pleissner, of the German Imperial Health Bureau, has investigated the formation and properties of the oxide, hydroxide, carbonate, sulphate, and chloride of lead, and has determined their solubilities in water by measuring the electrical conductivity of water impregnated with them. He finds that alkalies and baryta water precipitate the oxide from hot solutions, but the hydrated oxide from cold solutions of lead salts. The oxide forms grayish yellow scales of metallic luster, which yield a greenish yellow powder when ground. The same greenish yellow oxide is formed by the action of very highly oxygenated water upon lead, while water which contains little oxygen produces hydrates of lead oxide. The solubility of lead oxide increases with the degree to which it is hydrated. The solubilities of the lead compounds mentioned above expressed in milligramme-molecules per liter, are: oxide 0.31, hydroxide 0.45, carbonate 0.0002, sulphate 0.126, chloride 33.6. In other words, one million parts of water can dissolve about 64 parts oxide, 93 parts hydroxide, 0.04 part carbonate, 26 parts sulphate, or 7,000 parts of chloride of lead. All of the basic salts of lead are less soluble than corresponding neutral salts.

That the smoke which rises from the chimneys of a city in winter greatly diminishes the practical duration of sunlight is shown by a comparison of observations made in the center of London, at Kew, a few miles to the west, and at Greenwich, a few miles to the east. The annual number of hours of sunshine is at Kew 1,399 or 31 per cent of the maximum possible number; at the center of London 1,027 hours or 23 per cent, and at Greenwich 1,227 or 27 per cent. Hence the center of London enjoys 372 hours (8 per cent) of sunshine less than Kew, and 200 (4 per cent) less than Greenwich. In winter the deficiency of sunshine in the center of London rises to 11 per cent. The disparity between Kew and Greenwich is due to the fact that the prevailing winds are westerly, so that much of the city's smoke is blown over Greenwich, but very little over Kew. At Hamburg, observations extending over eleven years show an average annual number of 108 days without sunshine. At all seasons, but especially in winter, the air of Hamburg is filled with smaller or larger particles of soot. The result is that Hamburg annually enjoys only 1,236 hours of sunshine, or 28 per cent of the maximum possible number, while Berlin enjoys 1,672 hours or 37 per cent.

THE TRANSPORTATION OF SUBMARINES.

BY P. A. HESLAM.

In the latter part of 1906 the Japanese government placed an order with the British firm of Vickers, Sons & Maxim for the construction of two submarines, the conditions of the contract stipulating that the vessels should be delivered at a Japanese port before the close of the present year. The submarines are vessels with a submerged displacement of 314 tons. They are 135 feet long, 13 feet 6 inches beam, and 12 feet deep, and are fitted with 16-cylinder gasoline engines, the horsepower being 600 on the surface and 180 submerged. The corresponding speeds are 13 and 8 knots. The armament consists of two 18-inch torpedo tubes, and sufficient fuel is carried to give the vessels a radius of 1,500 miles.


In order to overcome the difficulty of transporting the vessels to Japan, Messrs. Vickers, Sons & Maxim designed and built a transporter of unique type. The vessel, which is 225 feet long, is constructed with a very short fore-castle, while the engines are placed as far aft as possible, thus leaving a very large clear space amidships. The break of the poop is also the fore engine-room bulkhead, and a wide hatchway extends forward from this practically to the break of the fore-castle. The athwartship hatchway beams are removable, so as to admit an object almost the entire length of the hold. There is, of course, a very large number of these beams, and they are made especially strong, in order to compensate for the huge deck opening.

The method by which the submarines were placed on board was as follows: The "Transporter," as the vessel is named, was drydocked, the port bulwark taken down, the hatch combing on the same side removed, and a portion of the steel deck taken up. The water was then admitted to the dock, totally submerging the hull with the exception of the upper portion aft. One of the submarines was then floated into the dock, hauled into position over the hold of the submerged ship, and held there while the water was pumped out of the dock. As the submarine sank into the hold, it was placed in specially arranged chocks by divers, and finally secured in position on the starboard side of the hold. This operation was then repeated in the case of the second submarine, so that eventually the two vessels lay side by side in the hold

FARMAN'S EXPERIMENTS WITH HIS TRIPLE-SURFACE AEROPLANE.

By the addition of a third surface to his aeroplane Henry Farman has recently changed the appearance of his flyer somewhat, and has made it capable of lifting considerably more weight. The third plane, as can be seen from our photograph, extends only over about two-thirds of the total width of the lower surfaces. In addition to this plane, Farman has also lengthened the top surface of the box tail, so that the sides now extend beyond the vertical partitions.

On the 21st ult., Farman expected to give a demonstration before some Senators and members of the



THREE-QUARTER REAR VIEW OF FARMAN'S AEROPLANE WITH TRIPLE SURFACES.

Note the extension out at the sides of the upper surface of the box tail; also the hinged flaps on the rear edges of the main surfaces.

National Aerial League who had journeyed from Paris to his experimental ground at Bouy, near Reims. Unfortunately, there was a strong wind blowing and Farman did not dare to make a flight until this had moderated. Finally, at dusk, he made two short flights lasting about two and four minutes, respectively. In the second of these flights he circled twice around the parade ground. He had fitted automobile acetylene headlights to his aeroplane, and the effect of the machine flying at night is said to have been very weird.

Not until the 24th of November had the weather improved sufficiently for Farman to make a demonstration. Even on this day there was a strong wind of from 6 to 14 meters per second or having a mean speed of 21¼ miles an hour. Despite this wind Farman flew successfully, though the sudden puffs would raise and lower his machine suddenly a distance of from 45 to 60 feet. The oscillations thus produced were very curious. Farman was obliged to fly quite

Aeronautical Notes.

WILBUR WRIGHT'S NEW RECORD.


On Friday, December 18, Wilbur Wright improved by 22 minutes and 8 seconds his previous record of September 21, for length of time in the air. On this occasion he made forty-five complete circuits of the Anvors parade ground at an average height of 24 feet and at an average speed of about 36 miles an hour. The total official distance was 99 kilometers (61.47 miles), but on account of the wide turns he made around the posts at the ends of the field, it is estimated that fully 120 kilometers (74.52 miles) were covered. The latter distance gives an average speed

for the flight of 39.2 miles an hour, and the former one of but 32.4. The average of these two speeds—35.8—doubtless gives a fair approximation of the actual speed of the machine. For a motor of but 25 to 30 horse-power, this is a very high average, and it forms but one more demonstration of the efficiency of the Wright aeroplane. After making this record flight for the Michelin cup in the morning, Mr. Wright in the afternoon competed successfully for the height prize of the Aero Club of the Sarthe. A line of small captive balloons was placed at a height of 100 meters (328 feet), and, after making a 9-minute flight, the aeroplane passed over the line at a height of some 25 or 30 feet above it.

FLIGHTS OF THE "SILVER DART."

The new Bell aeroplane the "Silver Dart," after making four short flights on the 14th instant, on December 17 made a flight of over a mile at Hammondsport, N. Y. The aeroplane flew in a snowstorm and against a wind of about 10 miles an hour at the start. After traversing a distance of less than a mile, a turn was made and the machine flew successfully with the wind about half way back to the starting point. The flight lasted 1¼ minutes and the estimated speed was about 40 miles an hour.

Two days previously Mr. Wright made a new demonstration of the possibilities of his aeroplane, when used as a glider. He drove his machine sharply upward to a height of nearly 300 feet. Then, shutting off the motor, he glided down to the ground very easily. In so doing he traversed a distance of about three-quarters of a mile. This demonstration proved the advantage of height when navigating an aeroplane and gave a good idea of the distance that can be traversed in a



FLOATING A SUBMARINE INTO A VESSEL FOR TRANSPORTATION.

of the "Transporter." The decks, hatch combings, and bulwarks were then replaced, and the vessel afterward returned to Barrow to complete the preparations for her voyage to the far East. With their arrival the Japanese navy will include ten submarines, two of which, of 85 tons, were built in Japan. Seven other vessels, of the same size as those built in England, are about to be laid down in Japanese yards.

The photograph shows the submarine on the port side sinking into the hold of the "Transporter."

high in order to take the turns successfully. When he flew with the wind his aeroplane traveled at the rate of about 55 miles an hour, while against the wind it almost stood still. These flights are the first in a closed circuit by this type of machine. The aeroplane showed such a marked improvement in stability when flying in a strong wind, that Farman, although he found in a subsequent test on November 28 that the machine was much faster with but two surfaces, nevertheless decided to return to the use of three.

horizontal direction should the motor stop when the aeroplane is high in the air.

A German company has recently been formed to carry on the aerial transportation of passengers, by means of huge airships of the Zeppelin type. Seven of these airships, with a capacity of ten passengers each, in addition to the crew, have been ordered, and are now under construction. The airships will start from Friedrichshafen, on Lake Constance, and touch at many of the leading German cities.

MODELS FOR ILLUSTRATING THE STRAIN ON STRUCTURES.

BY DR. ALFRED GRADENWITZ.

There is hardly any doubt that the value of mathematical formulæ to constructing engineers is frequently overrated. In fact, even in connection with the most complicated construction of a statically undetermined

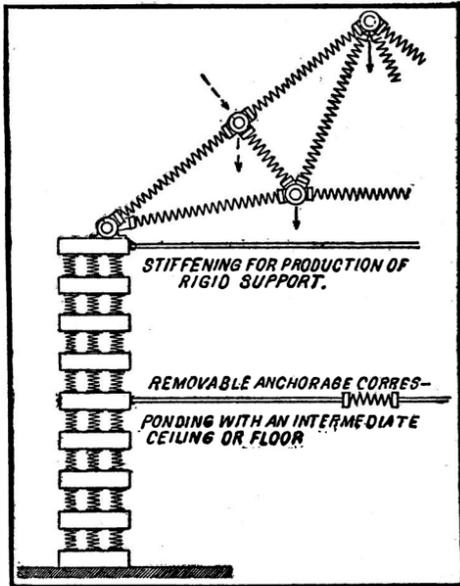


Fig. 6.—Showing interrelation of strains on various parts of a structure.

nature a figure calculated on a given basis is frequently considered as an absolute gage of safety.

Even if all factors determining the distribution of strains in a given structure could be reduced to a mathematically available form, it should be considered that statical calculations are possible only for a given condition of the structure, being liable to alteration as a consequence of any elastic or non-elastic change in the shape of some part of the structure, or of its abutments.

The distribution of strains in an arch free from any joints may, for instance, very well be calculated math-

ematically with a practically sufficient degree of accuracy for a given load, if the abutment be invariably rigid, or if the displacement or distortion be known. However, there are in reality no invariably rigid abutments, while the displacement and torsion generally depend on so many factors, that mathematical calculations fail to determine them. Starting from the results of a statical calculation for a given condition, any possible departures from the hypotheses made, and their possible influence on the distribution and magnitude of actual strains, should accordingly be gaged in each case.

The influence of these factors should by no means be underrated, being sometimes so considerable, that the results of calculation afford an entirely incorrect representation of the conditions of safety of a structure. Another striking instance is that of framed structures in which the rigidity of webs is liable to entirely impair the results of mathematical calculation, in connection with which hinged connections are generally pre-supposed. In order, therefore, to supply an independent check on mathematical instruction, based on practical experience, Mr. E. Carlipp of Erlangen, Germany, has designed an ingenious device for illustrating the distribution of strains in structures, of which we herewith give a short illustrated description, as well as some photographs.

Any structure under the action of forces (provided that no motion of the whole takes place as a consequence of a rupture in equilibrium) is liable to undergo some alteration in shape, which at each point bears a certain ratio to the strain obtaining there. If this alteration in shape be known, the distribution of strains will thus be likewise given.

The models used by Carlipp are made up alternately of springs and rigid sections (see Fig. 1) in order to allow the actual alterations in shape and strain to be visually observed. Any kind of forces (such as pull, thrust, inflection, torsion, rotation) will produce in a composite body of this kind, alterations in shape, which allow the nature and relative magnitudes of strains to be recognized. The strength of the springs corresponds to the coefficient of elasticity of the material; and by fitting springs of variable strength, the distribution of strains on a structure, made of different materials, is readily illustrated.

The strains on the springs f_1 (in Fig. 1), for instance, will be the smaller the less the springs f_2 are able to yield, that is the greater the amount of load they are able to deal with. The same instance also corresponds to cases in which the coefficient of elasticity in regard to thrust is greater than elasticity in regard to pull. The points of maximum strain in many cases play an essentially important part.

If the model be lined with paper, plaster, etc. (Fig. 2), the fissures resulting from given conditions of load and given arrangements of abutments will allow their location to be determined, while illustrating



Fig. 7.—Diagram of arch with sliding abutment.

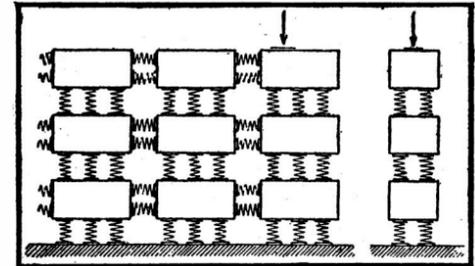


Fig. 8.—Distribution of loads inside a structure.

the relative amounts of strain in a specially striking manner, corresponding to real life. In the case of framework structures, the framework rods are generally formed by simple continuous springs connected by joints in the connections. These joints may be fixed by clamps with a view to illustrating the influence of rigidity of the webs. The various elements can be combined in many different ways, so as to obtain the most varied models suitable for instruction. Though all possible cases cannot obviously be enumerated in the present article, some instances will be quoted, illustrating the possibilities of these mod-




Fig. 1.—Composite model of springs and rigid sections.




Fig. 2.—Model showing strains by the fissures in the paper covering.




Fig. 3.—Arch supported while being loaded.




Fig. 4.—Arch under load, showing breaks at crown and abutments.




Fig. 5.—Arch with sliding abutment at one end.

MODELS FOR ILLUSTRATING THE STRAIN ON STRUCTURES.

els, both for demonstration before an auditorium and for self-instruction.

Fig. 5 represents a model in which the distribution of strains in an arch is illustrated for different loads, and with different abutments, one of the abutments being free to rotate round an axle and to move in a horizontal direction. This horizontal motion can be counteracted by the weight *H* (Fig. 7), and the rotation by the weight *G*; the former thus representing the horizontal thrust and *G* the torque of the abutment. Both the horizontal displacement and rotation can be completely eliminated by arresting the abutment with the aid of suitable weights. Demonstration with this model could, for instance, be performed in the following manner:

The arch is first supported by a simple center liable to be lowered, while being loaded either by its own weight alone, or by an additional effective load of approximately uniform distribution (Fig. 3), thus illustrating the fact that all springs are by no means compressed uniformly, a lined arch being liable under certain conditions even to show some fissures; though with the actual shape and load of the arch there may be ascertained a curve of pressures which practically coincides with the central line of the arch.

It may even be shown that any moments of deflection obtaining in the arch (that is, any departures of the line of pressure from the central line) are mainly due to the elastic shortening of the arch, these moments being the greater as the ratio of the thickness of the arch to the pitch is greater, any arch in connection with which this ratio does not assume too small a value, being in reality something intermediary between an arch and an imbedded girder, and the girder action being the more predominant as the shape of the arch approximates that of a girder. If now a sufficient amount of weight be added in *H*, to prevent any displacement of the abutment, the stop being loosened, *H* will correspond to the horizontal thrust after an elastic elongation of the arch in the case of rigid abutments. By shortening the arch, an identical effect to an increase in the distance of abutments will be brought about. By increasing *H*, the abutments can be made to approach to one or other, the elastic shortening of the arch being compensated and uniform strains being produced in all the sections of the arch. It is also seen that the horizontal thrust decreases with the elastic elongation of the arch. It will now be readily understood in what manner the influence of the yielding of abutments can be illustrated: Each given weight *H* and *G*, the load remaining the same, will correspond to a given displacement or distortion, and the latter in turn will influence in a given manner the distribution of strains in the arch. In the case of a lined arch (Fig. 4) fissures can be produced, with a given load, at the crown, at will, either on the top or below, by simply increasing or decreasing *H*. The influence of the most different loads can likewise be shown for the most varied arrangements of abutments, and the influence of transverse forces is readily illustrated by the relative displacement of the rigid parts.

The model represented in Fig. 6 is mainly intended for illustrating the fact that a structure, from the statical point of view, always exerts its effects as a whole, the actual strain on any part of the structure being dependent on those to which the remaining parts are submitted. If the upper parts of the supports (walls) be solidly reinforced, the roof structure will rest on abutments, capable of only relative displacement, and according as the joints are hinged or clamped fast, a given distribution of strains will be obtained with a given load. The distribution of strains will be susceptible to alteration both in the main truss of a roof and in the supports, if the stiffening of the abutments being withdrawn, the elastic alterations in the shape of the supports are allowed to make themselves felt.

Another model designed by Mr. Carlipp is represented in Fig. 8. When calculating a structure, the section of which has sides of different length (walls, bridges, girders, etc.), the load being approximately concentrated, incorrect results are obtained if the sections are supposed to remain plane. The model represented in Fig. 8 now illustrates with a given drop of loads, the distribution of strains inside the structure and the pressure exerted on the soil.

Girders, etc., in which the effect of transverse forces is manifested separately, that is to say, by a vertical as well as by a horizontal mutual displacement of the rigid parts, can be combined in a similar manner to that illustrated in Fig. 8.

Even in cases which are not at all susceptible to calculation, such as that of plates resting on non-uniform abutments (e. g., triple abutments) such a model will allow the distribution of forces to be ascertained for any load.

Simple girders can be constructed in a manner quite similar to the arch in Figs. 5 and 7, being demonstrated for the most various arrangements of abutments (isolated on two abutments wholly or partly imbedded, continually resting on supports of equal or

unequal height) and under any conditions of load.

While all the possible cases cannot obviously be demonstrated in the case of technical instruction, even a limited number of demonstrations will doubtless fit students to acquire an appropriate conception of the phenomena of elasticity obtaining in connection with real buildings, instead of being content with mechanical calculation. Teachers will be able to use such demonstrations as a basis of general instruction of a kind which is apt to be neglected in the ordinary theoretically mathematical courses, while even advanced students will avail themselves of certain models to complete their knowledge of the statical conditions of structures. It will even be possible to construct models immediately imitating a given structure to be erected, so as to afford an absolutely correct gage of the actual distribution of strains.

In order to illustrate the distribution of stresses in homogeneous bodies, all the springs should obviously be of the same thickness, being submitted to the same strain. In order to allow this result to be readily obtained, the springs are connected with the rigid parts, by a simple device, allowing the springs to be tightened or loosened, or even exchanged at a moment's notice.

MAGNITUDE OF THE SALT INDUSTRY.

Sodium chloride or common salt is one of the most useful substances in the world and one of the most necessary to the human economy. Salt was first used as an aliment at the period of transition from the nomadic pastoral life to a more sedentary and agricultural life. Salt puts in motion the secretion of the stomach and furnishes it with some of its constituent parts. The material for the chlorine compounds of the gastric juice comes primarily from the salt of our food.

In any attempt to compute the relative abundance of the chemical elements we must bear in mind the limitations of our experience. Our knowledge of terrestrial matter extends but a short distance below the surface of the earth, and beyond that we can only indulge in speculation. The atmosphere, the ocean, and a thin shell of solids are, speaking broadly, all that we can examine. For the first two layers our information is reasonably good, and their masses are approximately determined; but for the last one we must assume some arbitrary limit. The real thickness of the lithosphere need not be considered; but it seems probable that to a depth of 10 miles below sea level the rocky material can not vary greatly from the volcanic outflows which we recognize at the surface. This thickness of 10 miles, then, represents known matter, and gives us a quantitative basis for study. A shell only 6 miles thick would barely clear the lowest depths of the ocean.

The volume of the 10-mile rocky crust, including the mean elevation of the continents above the sea, is 1,633,000,000 cubic miles, and to this material we may assign a mean density not lower than 2.5 nor much higher than 2.7. The volume of the ocean is put at 302,000,000 cubic miles, and Prof. Frank Wigglesworth Clarke in his valuable "Data of Geochemistry," says he has given it a density of 1.03, which is a trifle too high. The mass of the atmosphere, so far as it can be determined, is equivalent to that of 1,268,000 cubic miles of water, the unit of density. Combining these data, we get the following expression for the composition of the known matter of our globe:

Density of crust.....	2.5	2.7
Atmosphere	per cent 0.03	0.03
Ocean	per cent 7.08	6.58
Solid crust	per cent 92.89	93.39
	100.00	100.00

In short, we can regard the surface layer of the earth, to a depth of 10 miles, as consisting very nearly of 93 per cent solid and 7 per cent liquid matter, treating the atmosphere as a small correction to be applied when needed. The figure thus assigned to the ocean is probably a little too high, but its adoption makes an allowance for the fresh waters of the globe, which are too small in amount to be estimable directly. Their insignificance may be inferred from the fact that a section of the 10-mile crust having the surface area of the United States represents only about 1.5 per cent of the entire mass of matter under consideration. A quantity of water equivalent to 1 per cent of the ocean, or 0.07 per cent of the matter now under consideration, would cover all the land areas of the globe to the depth of 290 feet. Even the mass of Lake Superior thus becomes a negligible quantity.

The composition of the ocean is easily determined from the data given by Dittmar in the report of the "Challenger" expedition. The maximum salinity observed by him amounted to 37.37 grammes of salts in a kilogramme of water, and by taking this figure instead of a lower average value we can allow for saline masses inclosed within the solid crust of the earth, and which would not otherwise appear in the final estimates. Combining this datum with Dittmar's figures for the average composition of the oceanic salts, we

get the second of the subjoined columns. Other elements contained in sea water, but only in minute traces, need not be considered here. No one of them could reach 0.001 per cent.

Composition of oceanic salts.		Composition of ocean.	
NaCl	77.76	O	85.79
MgCl ₂	10.88	H	10.67
MgSO ₄	4.74	Cl	2.07
CaSO ₄	3.60	Na	1.14
K ₂ SO ₄	2.46	Mg14
MgBr ₂22	Ca05
CaCO ₃34	K04
		S09
		Br008
		C002
	100.00		100.00

It is worth while at this point to consider how large a mass of matter these oceanic salts represent. The average salinity of the ocean is not far from 3.5 per cent; its mean density is 1.027, and its volume is 302,000,000 cubic miles. The specific gravity of the salts, as nearly as can be computed, is 2.25. From these data it can be shown that the volume of the saline matter in the ocean is a little more than 4,800,000 cubic miles, or enough to cover the entire surface of the United States, excluding Alaska, 1.6 miles deep. In the face of these figures, the beds of rock salt at Stassfurt and elsewhere, which seem so enormous at close range, become absolutely trivial. The allowance made for them by using the maximum salinity of the ocean instead of the average is more than sufficient, for it gives them a total volume of 325,000 cubic miles. That is, the data used for computing the average composition of the ocean and its average significance as a part of all terrestrial matter are maxima, and therefore tend to compensate for the omission of factors which could not well be estimated directly.

The facts that we can estimate, with a fair approach to exactness, the absolute amount of sodium in the sea, and that it is added in a presumably constant manner without serious losses, have led to various attempts toward using its quantity in geological statistics. The sodium of the ocean seems to offer us a quantitative datum from which we can reason. That is, if all the sodium in the sea were derived from the decomposition of igneous rocks, a shell of the latter one-third of a mile thick would supply the entire amount. An allowance for the sodium retained by the sedimentaries would increase this estimate to half a mile, which is the largest amount possible. All conceivable corrections tend to diminish the figure. A stratum of igneous rock, one-half mile thick and completely enveloping the globe, would furnish all the sodium of the ocean and the sediments. Joly, by a similar process of reasoning and in part from the same data, has sought to compute the geological age of the earth since erosion commenced. From Murray's estimate concerning the discharge of rivers Joly determines that 157,267,544 tons of sodium are annually poured into the sea. At this rate denudation of the land would require a period of from ninety to one hundred millions of years in order to make up the oceanic quantity of sodium. By applying certain corrections the figure is reduced to eighty or ninety millions of years as the time which has elapsed since water condensed upon the globe and aqueous denudation began.

It is not necessary to enter into the details of these and other similar calculations, for they can only be regarded as tentative and preliminary. They do, however, indicate certain possibilities and show how desirable it is that we should increase the accuracy of our data. When we know more precisely what chemical work is being done by the rivers, with annual averages for all of the greater continental streams, we may have materials for something like a fair measure of geological time. Our present knowledge on this subject is too incomplete and too unsatisfactory.

In 1907 the quantity of salt produced in the United States was 29,704,128 barrels of 280 pounds, valued at \$7,439,551, says W. C. Phalen, expert of the Geological Survey.

For convenience salt is classified according to the grades by which it is sold by the producer, the grades being determined by the amount of refining, the methods employed in refining, and the purposes for which the salt is used. These grades are: "Table and dairy," "common fine," "common coarse," "packers," "solar," "rock," "milling," "brine," and "other grades." The "table and dairy" salt includes extra fine and fancy grades prepared for family use, and all grades artificially dried, used for butter and cheese making and such special brands. Under "common fine" salt are included all other grades of fine salt of first quality not artificially dried, such as those known to the trade as "C. F.," "No. 1 F.," "anthracite," etc. "Common coarse" salt includes all grades coarser than "common fine" made by artificial heat, such as "steam coarse," "No. 1 coarse," "pan solar," "G. A.," "Livepool ground," "C. C.," etc. By "packers" salt is meant those

Correspondence.

CURIOUS FACTS ABOUT NUMBERS.

To the Editor of the SCIENTIFIC AMERICAN:
The theorems given in the article on "More Curious Facts About Numbers" in last week's issue of the SCIENTIFIC AMERICAN are not new, but merely special cases of Fermat's theorem. This well-known proposition is usually stated: If p is a prime number, and x is any integer, n a multiple of p , then $x^{p^n} - 1 \equiv 1 \pmod{p}$, or

$$x^{p^n} - 1 \text{ is divisible by } p. \quad (1)$$

It easily follows that for any integral value of x

$$x^p - x \text{ is divisible by } p. \quad (2)$$

For $x^p - x = x(x^{p-1} - 1)$, and either the first or the second factor of the right member is divisible by p . (Throughout these deductions p is supposed to represent a prime number.)

In regard to divisibility, the writer of the "Curious Facts about Numbers" obtained three results, viz.:

1. $x^7 - x$ is divisible by 7, and $x^{13} - x$ is divisible by 13.
2. $x^{13} - x$ is divisible by 2, 5, 7, and 13.
3. Either $x^5 + 1$ or $x^5 - 1$ is divisible by 11.

The first results represent simply two special cases of (2), viz., the cases $p=7$, and $p=13$, but (2) is true for any other prime value of p . Thus, numbers of the form $x^2 - x$ can be divided by 2, those of the form $x^3 - x$ by 3, $x^5 - x$ by 5, etc. Or, to illustrate concretely: $2^{17} - 2$ can be divided by 17, $11^{17} - 11$ by 17, etc.

The second result can be deduced by factoring $x^{13} - x$.

$x^{13} - x = x(x^{12} - 1)(x^6 + 1)$, and $x(x^6 - 1)$ is a multiple of 7, hence $x^{13} - x$ is a multiple of 7. Similarly, by considering that $x(x^4 - 1)$, $x(x^2 - 1)$, and $x(x - 1)$ are factors of the given expression, it follows that 5, 3, and 2 are divisors of $x^{13} - x$. Hence all numbers of the form $x^{13} - x$ are divisible by 2, 3, 5, 7, and 13, a more complete result than the one given by Mr. Springer. It is clear that this method may be applied to all numbers of the form $x^p - x$, since $x^p - x$ can always be resolved into factors. Thus, $x^{11} - x$ may be considered a multiple of the following expressions: $x(x^{10} - 1)$, $x(x^5 - 1)$, $x(x^2 - 1)$, $x(x - 1)$, and hence numbers of the form $x^{11} - x$ are divisible by 61, 31, 13, 11, 7, 5, 3, and 2.

The third result is also a special case of Fermat's theorem, for according to (1) we have

$$x^{11} - 1 \text{ is divisible by } 11,$$

or $(x^5 - 1)(x^6 + 1)$ is divisible by 11, i. e., either $x^5 - 1$, or $x^6 + 1$ is divisible by 11. In general, since p is an odd number (excepting $p=2$), $p-1$ is even,

$$\frac{p-1}{2} \text{ is an integral number. Therefore}$$

$$x^{p-1} - 1 = (x^{\frac{p-1}{2}} - 1)(x^{\frac{p-1}{2}} + 1).$$

Hence, according to (1) $(x^{\frac{p-1}{2}} - 1)(x^{\frac{p-1}{2}} + 1)$ is divisible by p , and since p is prime, either $x^{\frac{p-1}{2}} - 1$, or $x^{\frac{p-1}{2}} + 1$ is divisible by p . Thus $x^6 \pm 1$ is divisible by 13, $x^{14} \pm 1$ is divisible by 29, etc.

Finally it may be said that the formulæ for integral values of a , b , and c , satisfying the equation $a^2 + b^2 = c^2$ are very old, and quite generally known. They can be easily obtained by the general methods of solving indeterminate equations of the second degree.

ARTHUR SCHULTZE.

New York University, November 25, 1908.

A DEFENSE OF THE WRIGHT SYSTEM OF PROPELLERS.

To the Editor of the SCIENTIFIC AMERICAN:
I have read from time to time criticisms of various details of the Wright machine, particularly as to the use of twin propellers. The unfortunate accident at Fort Myer has in most cases been used as a strong argument against them.

It strikes me that it is about time that someone had something to say in defense of this feature. I was personally a witness of the accident and fully believe that the real immediate cause of the accident was the breaking of the rear rudder and its gear.

To be sure, this was caused by one of the propellers striking a guy-wire, which held the top strut in place; but it is extremely probable that if a single propeller or tandem propellers had been in use the resultant injury to the rear rudder would have been the same if a rear rudder guy had projected in the path of the single propeller. To understand how this injury to the rear rudder caused the accident it is well to consider just how the warping of the planes in conjunction with the rear rudder is used to maintain the transverse stability and also to make turns.

If the rear of the right wing is depressed a certain amount, the rear of the left wing raised a corresponding amount, and the plane forced straight forward, then, as the angle of incidence of the right wing is increased and that of the left wing diminished, the right side of the plane will tend to rise. However, when this is done (i. e., the wing warped) the head resistance of both planes is increased a certain amount, and if we consider the planes alone and leave out of the question the forward movement, it will be seen that, under the circumstances, the planes will tend to turn to the right under the resistance of the air and the force of gravity. If we move our rear rudder to steer the planes to the left, then we can overcome the tendency to move to the right caused by the warping of the planes. In this case the right side of the plane will be tilted up, if the plane is moving through still air. Or this movement can be used to counteract a tendency to overturn the planes to the right caused by a strong gust of wind coming from the left. In turning to the left the rudder is used, and the planes are tilted so as to incline the machine to the inside of the curve in a similar manner to that in which a bicyclist inclines his wheel in rounding a curve.

My theory of the accident is as follows: Most of

the turns during all the flights of Orville Wright were made to the left. This of course would tend to stretch the left-hand rudder stays. The accident happened just as a turn was being made or about completed. It is probable that Mr. Wright was about straightening up for a straight run. To do this he would need to steer to the right, which would slacken the left rudder guy and cause it to sag in the path of the left propeller with disastrous results, both the propeller and the rudder being put out of commission. For a time the right-hand propeller continued to turn, and this tended to tilt and steer the machine still further to the left.

Naturally, even after the power was turned off, the response to the warping of the planes was sluggish, and the machine lost headway owing to the increased head resistance caused by the warping. The result was to cause it to pitch forward, by reason of the change of the center of pressure caused by the loss of forward motion. Before the longitudinal balance could be regained the machine struck the ground.

An examination of any of the pictures of the machine after the accident will show the broken rear rudder. As all witnesses seem to agree on the fact that the machine struck the ground head on a very cursory examination of the pictures will convince any thinking person that the damage to the rear rudder could not have been caused by the machine striking the ground at that end.

The slight mishap to Wilbur Wright in which one of his chains broke goes to prove that the loss of the propelling effect of one of the propellers is not in itself enough to cause a serious accident, since he easily came to the ground without any damage to the machine or passenger. In fact the turning effect was probably much stronger in his case than in that of Orville Wright, since there was part of the left propeller blade in action which would tend to counteract that of the other.

Twin screws have certain advantages on boats, and these are very much accentuated on aeroplanes. In the first place there is with single screws a tendency to tip the plane sidewise in the opposite direction in which the screw turns, which effect is entirely neutralized with twin screws.

Furthermore a screw shows much more efficiency at low than at high speeds. The practical limit of the diameter of the screws is about the distance between the planes. Hence by using two screws instead of one, the thrust will be doubled simply by doubling the power. The real lesson to be learned from the accident is not that twin propellers must be discarded, but that braces on any type of airship must be so arranged that it is impossible for them to come in contact with the blades of the screws. Santos Dumont learned this very early in his experiments with dirigibles.

One correspondent criticized the use of a chain drive and advocated the use of bevel gears. It is probable that no one realizes more than the Wrights themselves that their machine has many shortcomings in minor details. The fact must be borne in mind that the Wrights were not persons of unlimited means, and naturally they chose the methods which were the least expensive and likely to give the results wanted. It is probable that the chain drive as used by them costs less than a tenth of what even a passably good bevel drive would have cost and gives service that could only be surpassed by a bevel drive of the very best design, workmanship, and material.

The Wright machines of to-day are but copies of a successful experimental machine and as such naturally lack many of the minor refinements which are bound to come when the machine becomes a regular manufactured article. However, even in its present form it would seem to be capable of winning most of the prizes offered for various feats of aviation.

HAROLD S. BROWN.

Boston, Mass., December, 1908.

The Current Supplement.

To many a man who has had to do with electric currents in some form or other, the question has risen, either in his own mind while at work, or in some discussion with a friend: "What does direct current mean? What is the difference between a direct current and an alternating current?" Mr. S. A. Fletcher states the difference very simply and clearly in the opening article of the current SUPPLEMENT, No. 1721. One of the features of the Dayton meeting of the Ohio Society of Mechanical, Electrical, and Steam Engineers was a discussion of the relative merits of the steam and gas engine. That discussion is summarized. Italian naval architects have suggested the use of concrete as an armor for warships. What it costs to break an Atlantic steamship record is set forth. G. H. Bryan gives a very succinct account of aeronautic principles. Dr. Andrew Wilson writes on the human engine, in which he carries out the idea that a good many analogies exist between machines of man's making and his own body. Concrete is admirably adapted for many purposes upon the modern country estate. It may be successfully used by the laborer with fair intelligence under proper supervision. Mr. Linn White in a very exhaustive article gives carefully worked-out details of the manner in which material may be thus used. An interesting article describes two remarkable sense organs, one of which is a thermoscopic eye, and the other a light-projecting eye.

At Bolthead, on the Devonshire coast, a wireless station has just been opened by the postmaster-general of the British post office. This station is intended to establish communication with ships at sea. It is stated that this is the first of a series of similar stations which are to be maintained by the post office throughout Great Britain.

grades prepared for the purpose of curing fish, meats, etc. "Coarse solar" includes all coarse salt made by solar evaporation. "Rock" salt includes all salt mined and shipped without special preparation. "Mill" salt is that used in gold and silver mills, and "other grades" includes all low-grade or No. 2 salt used in salting cattle and for fertilizers, track purposes, etc. "Brine" includes all salt liquor used in the manufacture of soda ash, sodium bicarbonate, sodium hydrate (caustic soda), and other sodium salts or brine sold without being evaporated to dryness.

Production of salt by grades in the United States 1907, in barrels:

Table and dairy salt.....	3,537,157
Common fine salt.....	7,684,638
Common coarse salt.....	2,055,054
Packers salt	422,324
Solar salt	862,929
Rock salt	5,809,328
Other grades	110,227
Brine	9,222,471
Total production, barrels.....	29,704,128
Value	\$7,439,551

In 1894 salt was placed on the free list and importations increased to 434,155,708 pounds in 1894 and to 520,411,822 pounds in 1896. In 1897 salt was again made dutiable, and salt in bags, barrels, or other packages is subject to a duty of 12 cents per 100 pounds (33.6 cents per barrel) and salt in bulk is taxed 8 cents per 100 pounds (22.4 cents per barrel). The duty on imported salt in bond used in curing fish taken by licensed vessels engaged in fishing and in curing fish on the navigable waters of the United States or on salt used in curing meats for export may be remitted.

The imports came from the United Kingdom, Italy, British West Indies, and Spain, named in the order of importance. From these four sources over 90 per cent of both quantity and value of the imports were derived.

The exports of salt of domestic production from the United States in 1907 was 61,603,422 pounds, valued at \$232,195. Most of this salt went to Cuba, Canada, Mexico, and Panama.

In the following table the statistics of salt production in the principal salt-producing countries of the world in 1906 are shown as far as statistics are available. The production of Turkey is not included. The industry in that country, as in Austria-Hungary, is a government monopoly, with no statistics of production published. No statistics are available from Russia since 1903.

World's Production in Short Tons.

	Quantity.	Value.
1906. United States	3,944,133	\$6,658,350
1906. United Kingdom	2,201,293	2,900,983
1906. France	1,496,923	4,198,329
1906. German Empire	2,059,096	5,000,823
1904. Japan	773,776	4,852,049
1906. Italy	586,424	1,119,786
1906. Austria	414,465	9,717,164

Our graphical illustrations really explain themselves. Thus our upper engraving shows all the salt of the oceans thrown up on the land and sea, it would cover the entire earth to a depth of 112 feet or well above the roof of the Capitol at Washington. The next comparison shows the per capita consumption of the Frenchman 9 pounds, the Englishman 13 pounds, and the American 11 pounds. Then follow the two cones of salt, that in the sea 4,800,000 cubic miles and 325,000 cubic miles for salt on the land. Little wonder that Mont Blanc appears as a mere speck. The last comparison is the yearly production of salt in the United States, which shows a tidy little barrel 700 feet high and 500 feet in diameter at its widest point. Truly the small condiment of our table presents an enormous mass in the aggregate.

In the rebuilding of the Quebec Bridge, it is said that the engineers who have been retained by the Dominion government will consider the advisability of providing for at least ten feet more headroom from the water than existed under the former structure. It may be remembered that the height of the old Quebec Bridge was 150 feet above high water, and that the Montreal Board of Trade feared that this would prevent the large ships of the future from passing up the river to Montreal. The height advocated by the Montreal Board of Trade was 190 feet, which, however, can only be obtained at a cost which is regarded as prohibitory. The tallest masts now arriving in Montreal are those of the Allan liner "Virginian," which are of a height of 141 feet. Under the old Quebec Bridge these would have passed with nine feet to spare. But the masts of the "Empress of Britain" and the "Empress of Ireland," of the Canadian Pacific line, are 154 feet high, and for these it would have been necessary to await the ebb of the tide if they wished to pass under.

A NOVEL SYSTEM OF CONCRETE CONSTRUCTION.

BY DAY ALLEN WILLEY.


A novel method of building construction has recently been carried out in connection with structures being erected for the State militia at Camp Perry, Ohio. The use of concrete in the composition of the walls has permitted them to be practically completed before being placed in position. This is especially true of the mess hall, which is one of the largest structures of the group.

The process of constructing a wall was as follows:

First a platform of 2-inch lumber was laid across steel beams about 4 feet apart, these beams being supported by jacks. The platform was about 3 feet from the ground, and lay inside the limits of the proposed building. Four-inch boards were set up on the four sides to complete the form. On the platform were placed the window frames and the reinforced concrete cornice, which was molded in 6-foot sections, 3 feet wide. In this case special ornamental window caps were required, and these were cast separately and placed in their proper positions on the platform. Then

concrete made of one part cement, one and a half to two parts sand, and four parts crushed stone, was poured upon the platform. After about 2 inches of concrete had been laid, twisted steel rods for reinforcements were placed in both directions, 6 inches apart, and the balance of the concrete was poured on. The wall was made 4 inches thick. As a facing, a cement mixture of one part white cement to one and a half parts white sand was laid on the surface.


The work was allowed to stand forty-eight hours
(Continued on page 474.)




Setting up the jacks for the wall mold.




Laying the reinforcement of the walls.




Laying the floor slabs.




Raising a 48-foot section of wall.



Rear view of a wall almost in position.



Two walls in position. Intersecting wall under construction.



A 76-foot wall coming to position. Vestibule in front already set up.

A NOVEL SYSTEM OF CONCRETE CONSTRUCTION.

FAST STEAMERS BUILT ON "TETRAHEDRAL" LINES.

BY OTTO KRETSCHMER.

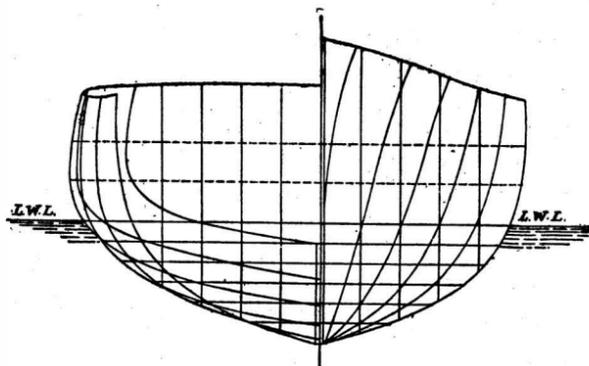
The performance of the steamer "Lusitania" of the Cunard Line has caused the subject of the 25-knot express steamers to become acute again, and the question arises whether, with a lower displacement and correspondingly lower engine power, greater success cannot be obtained. A solution of this question is not merely technically important. Above all, the shipbuilders and the large steamship companies are vitally

Such a ship construction will be best adapted to fulfill the requirement mentioned above, viz., large area of waterline plane with sufficient resultant displacement. The best prototype from the animal kingdom for this purpose is the swan, which when swimming dives down the deepest in the front, with sharp entering lines of its front body and full, round, spoon-like lines of its hind body. The geometrical fundamental form for a similarly shaped ship construction is certainly afforded in the tetrahedron.

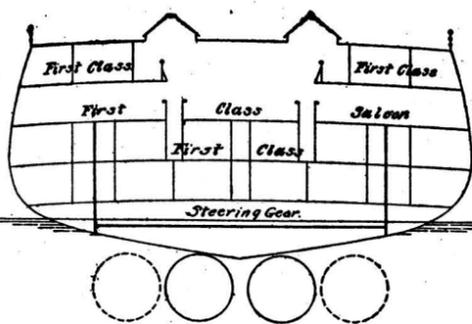
showed at the model towing tank tests in the Admiralty Basin at St. Petersburg the following results:

- Speed 16.3 knots, actual horse-power, 4,150
- Speed 19.6 knots, actual horse-power, 7,450
- Speed 22.8 knots, actual horse-power, 13,120
- Speed 25.0 knots, actual horse-power, 19,000
- Speed, 26.03 knots, actual horse-power, 22,500
- Speed, 29.7 knots, actual horse-power, 37,900

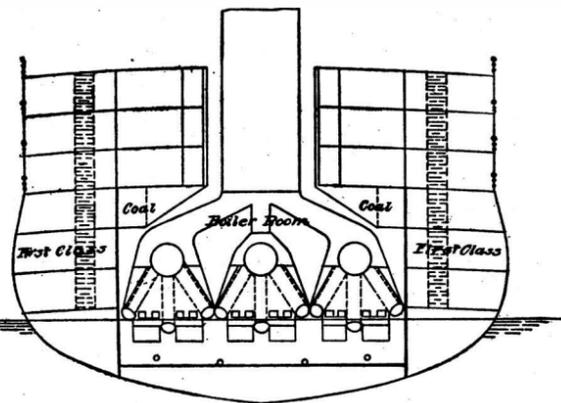
For the tetrahedral construction we may assume that the proportion of the actual horse-power to the



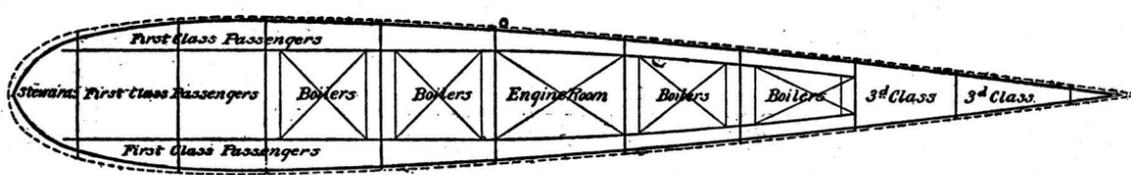
The sections change from a sharp V at the bow to a flat U at the stern.



Cross-section showing passenger accommodations in after portion of vessel.



Cross-section through after boiler room.



Deck plan showing motive power in center and passenger accommodations at side of ship.

interested, for economic reasons, in arriving at a solution of the question; for it would enable them to invest less money in this field of transatlantic passenger transportation than is at present required when such a giant boat has to be constructed. If it should become technically possible to construct for the same sum as is now sunk into one of these vessels, two of them, this would signify an economic success which would cause an unprecedented revolution in the domain of international service, by reducing the price of the trips, increasing the number of voyages, and finally shortening the length of the passage.

What means to employ to bring about this revolution is the first consideration that arises for discussion.

In regard to the engine, a radical change cannot be expected; for in the piston engine probably the greatest possible perfection has been reached. The steam turbine is just entering upon its further development; but even here it may be predicted almost with certainty, that any considerable reduction of the displacement of these vessels cannot result therefrom. Hence the only thing that remains is to try to modify the shape of the submerged part of the vessel, and to ascertain, if only theoretically at first, whether this will lead to the end desired.

Large area of waterline plane, with slight resultant displacement, is adapted in itself to produce great velocity with little engine power. The ordinary construction of the vessel expressed in the "beam," or mathematically in the parallelepipedon or the hexahedron, which is their fundamental form, prohibits taking the means indicated on account of various objections which would preclude their employment. It is the shape of a fish. Hence of an animal which moves in a medium, the water, like the bird in the air, and not at the border of two media, water and air, like the ship.

This construction or model has long been accepted as the best for high-speed motor boats, and it has given high speed with comparatively small displacement. In this branch, viz., that of building small vessels, it has been adopted almost exclusively as the most successful, most convenient, most seaworthy as well as the simplest and easiest-to-handle design or construction. It is interesting to note, in the case of the duck, which may also be considered an animal representative of the tetrahedron, how it dips down in the front and lifts itself up in the back when desiring to swim quicker.

The fast steamer of the Cunard Line, "Lusitania," according to the information at hand, possesses the following dimensions:

Length between perpendiculars.	790 feet
Beam	88 feet
Draft	37½ feet
Displacement	45,000 tons

The engine power is said to amount to 65,000 horse-power, but is probably 72,000 horse-power. The speed obtained on a trial of 1,200 miles was 25.4 knots per hour.

The fundamental form of the submerged hull of the "Lusitania" is the parallelepipedon.

A fast steamer designed on the tetrahedral lines possessing

Length between perpendiculars...	656.0 feet
Beam	78.7 feet
Draft	24.6 feet
Displacement	16,800 tons

Indicated horse-power lies between 0.7 and 0.8, unless the actual horse-power ascertained in the basin should, as is very probable, as with torpedo boats, be equal to the indicated horse-power actually developed later on.

On the basis of these model towing tests two express (high-speed) steamer types have been designed by the author, which have furnished the following dimensions with computation of the weight-groups given below which constitute the displacement.

Project I, for a speed of 26.5 knots but probably 30 knots—

Length between perpendiculars..	754.0 feet
Beam	98.4 feet
Draft with half the coal.....	24.6 feet
Displacement with half the coal..	18,700 tons
Horse-power	40,000


Weights.

Hull, with fixtures.....	11,000 tons
Boiler rooms	1,980 tons
Engine rooms	950 tons
Water for the boilers.....	100 tons
Reserve inventory	250 tons
Four propellers.....	16 tons
Shafts, etc.....	204 tons
Coal, one-half.....	2,500 tons
Equipment	1,000 tons
Passengers, with effects.....	500 tons
Cargo	200 tons

18,700 tons

Project II, for a speed of 25 knots—

Length between perpendiculars...	656.0 feet
Beam	78.7 feet
Draft with half the fuel.....	24.6 feet
Displacement with half the fuel..	14,400 tons
Horse-power	20,000



Future steamship improvement may come in altered lines of the submerged portion. The ocean liner here shown is modeled on the general lines of the modern motor boat.

PROPOSED FAST STEAMERS BUILT ON "TETRAHEDRAL" LINES

Weights.	
Hull, with fixtures.....	9,600 tons
Boiler rooms	960 tons
Engine rooms	480 tons
Water for the boilers.....	50 tons
Reserve inventory	150 tons
Four propellers	14 tons
Shafts, etc.....	180 tons
Coal, one-half	1,500 tons
Equipment	800 tons
Passengers, with effects.....	500 tons
Cargo	200 tons

For the operation Richard Schulz turbines and Yarrow boilers with very slight forced draft are intended. In the normal displacement for both projects one-half the fuel has been put down because in this construction it will not be necessary upon consumption of the fuel to gradually take in more and more water ballast to maintain the stability, as has always been necessary heretofore.

Mr. Stuyvesant, of St. Louis, as well as Admiral Fournier of the French navy, also hold that the tetrahedral form for ships offers the least resistance and that it is the most perfect construction in order to obtain great, and the greatest, speed. The latter has presented to the Académie des Sciences, through M. Bertier, chief constructor of the French navy, a paper on "Carène à grandes vitesses" in which he likewise furnishes the theoretical proof for the above views.

A NEW AND INTERESTING MOTOR CYCLE.

BY ARTHUR H. J. KEANE, M.J.I.

The "Max" motor cycle (Claude Johnson's patent) is a light and comfortable machine of the "runabout" type, intended for short-distance work at moderate speed, absolute safety for the rider being assured. In the ordinary pattern no seat is provided, the rider adopting a standing position on footplates which are within a few inches of the ground. In this position the rider has perfect control over the machine. There is none of that feeling of fatigue and ennui generally experienced after a run on the ordinary type of motor cycle. This cycle will easily maintain a speed of fifteen miles an hour (maximum). It will climb a hill of 1 in 6 grade at a velocity of ten miles per hour. It is inexpensive both in the consumption of fuel and in maintenance. It occupies very little space, and the footplates fold up to form a stand for the machine when at rest. As the total weight is small, and the center of gravity low, it can be handled with minimum effort, and all tendency to side-slip is avoided.

The latest model of the machine is fitted with a special 1½-horse-power engine with a back gear, so that a large belt pulley may be used, and Sims magneto ignition. The frame is arranged with a continuous curved tube to carry the engine, these being intended to replace the holding lugs used in the former models. The wheels are 18 inches in diameter, and are fitted with 18 x 2-inch tires of the type mentioned above. The fuel tank has a capacity of about 1½ gallons, or approximately enough for a 100-mile run. The control is effected almost entirely by means of a throttle and thumb switch, exhaust valve, lifter, front rim brake and drum brake on the engine—all controlled from the handle-bar. The weight of the machine complete is only 85 pounds. The wheel base is 39 inches, the length over all 58 inches, the total height 38 inches, while the handle bars are 18 inches wide.

A NOVEL SYSTEM OF CONCRETE CONSTRUCTION.

(Concluded from page 472.)

to give the material time to solidify, when preparations for lifting the wall to its permanent position were made. This was a comparatively simple task, most of the power being furnished by a 5-horse-power engine. It was connected by belting with the shaft under the platform operating the jack screws, and slowly the wall was tilted into position. The platform supports were so placed that the foot of the wall swung to its position on the foundation at precisely the right line and when the wall had assumed a vertical position, every line was plumb. Five or six wood props braced to the window frames held the wall in position and the platform was taken away from the back and swung about for the construction of the next wall, at right angles to the first. This operation was repeated until all the walls were up. The reinforcing rods were set to protrude at the edges of the walls, and when all the walls were in position, the rods interlocked at the corners of the structure. They were twisted together, and an 8-inch board, the only false work used in the construction, was placed inside the corner. Here concrete was poured in, a joint made on the outside corner and the two walls thus bound together.

As the photographs show, the mess hall is two stories in height and presents the appearance of massive construction, yet each wall was molded and set in place in less than three days' actual working time, although they have a height of 26 feet. The interior construction was also of the same material, and here

again a plan original with the engineer in charge, Mr. R. H. Aiken, was followed. Columns 8 inches square and 10 feet 8 inches long were used in connection with girders 15 feet in length and 8 by 12 inches in thickness. Their reinforcement consisted of 16 ¼-inch steel rods to each member. Upon these girders were placed the floor slabs 3 feet wide and 2½ inches thick. Those of the first floor are reinforced with ¼-inch twisted bars, both ways, 6 inches apart; the second floor slabs have similar reinforcement, 4 inches apart. The slabs were molded in the following manner: On a bed of sand four cylinders were set, having holes to receive the steel rods that protruded about 6 inches on all sides of the finished slab. The concrete was poured in very wet, and tamped but little. Ten minutes after the first slab was molded, a sheet of heavy paper was spread on it, a new form placed on top and a second slab rested over the first. When the slabs were completed they were left to solidify and did not have to be handled again until placed in the floor.

In the floor, the reinforcing bars of the slabs interweave at all sides. A board was placed under each joint and concrete poured in, forming a perfecting bond. In this, as in all similar cases on this work, the hard concrete was thoroughly wet before the cement mortar for the joint was applied. With the joint, each slab is 42 inches wide. After the slabs were laid, they were moistened and a top coat of concrete spread over the entire floor, bringing the thickness up to 6 inches. This has been termed the unit system of construction, but another method adopted was to mold the supports on the ground, then set them in place according to the plan sometimes fol-



THE "MAX" MOTOR CYCLE.

lowed in setting steel columns. By the method described no delay ensued in construction and no party of workmen was obliged to wait upon others engaged on the building.

How far this system can be employed in building construction is an interesting question. Apparently it could be utilized in wall formations of much larger dimensions than those described, provided the adjustable framework for supporting the wall is of sufficient strength to give equal resistance to all portions of the load while being raised. As the lifting capacity of the jack can be increased to meet any weight which may be placed upon it and the mechanical power can be suited to all the requirements it would seem as if concrete buildings of much larger dimensions could be literally molded upon the ground even to the ornaments of the exterior and much of the interior framework, for if a wall is too large to be cast, so to speak, in one section it can be formed in parts and then raised upon its permanent site.

Where this plan of erection can be successfully accomplished without affecting the strength of wall or putting undue stress on the work it possesses many advantages that are apparent—not merely in time saving but in labor saving, also in curtailing the space usually required in building operations so valuable in large cities. In the erection of a frame, brick or stone structure much of the time required is to "lay up" the walls piece by piece. All of the material must be elevated and transferred to the workmen. This represents far more time than that employed in the actual labor on the undertaking, while expense of conveying material is a large item of the contract. It is also evident that a wall or other portion of a structure can be completed more thoroughly when on the

ground than from the aerial scaffold, since it is more accessible and far more men can work upon it to advantage, while each can accomplish more than he can by the ordinary process.

The practicability of "molding" a building on the ground, then raising and assembling the completed structure, is admitted by United States engineers who have examined the work at Camp Perry with the view of employing the method in military service and have given it their official approval. Col. O. B. Parsons, State engineer of Ohio, gives his opinion as follows:

"As regards the construction, I would say that I am convinced that it is both practical and economical inasmuch as it does away with an untold waste of lumber and admits of a much stronger wall being built with less material. Practically all the lumber that is used is the planks on which the walls are molded, and they are used over and over without being cut or nailed. In constructing a wall in this way the mixture does not separate as while being poured from the top of a building and there is also a great advantage in finishing, as one man will finish more than a half dozen will on a scaffold, do better work, and there is no trouble in bonding, as the surface is put on before the other material is dry."

At Camp Perry this plan of erection is being employed in another interesting way. A wall for supporting rifle targets was included in the plans. It is also formed of concrete but all of it is composed on the ground in sections, no less than 130 feet in length. These are, of course, molded upon framework located at the site of the wall, which is ten feet high and six inches thick. Consequently when a part of the barrier is set in place it is necessary to lift all this mass of concrete at one time, but the system of jacks supporting the adjustable framework has been efficient for the purpose, showing that the Aiken method is adapted to construction on a large scale.

A \$500 Prize for a Simple Explanation of the Fourth Dimension.

A friend of the SCIENTIFIC AMERICAN, who desires to remain unknown, has paid into the hands of the publishers the sum of \$500, which is to be awarded as a prize for the best popular explanation of the Fourth Dimension, the object being to set forth in an essay the meaning of the term so that the ordinary lay reader can understand it.

Competitors for the prize must comply with the following conditions:

1. No essay must be longer than 2,500 words.
2. The essays must be written as simply, lucidly, and non-technically as possible.
3. Each essay must be typewritten and identified with a pseudonym. The essay must be inclosed in a plain sealed envelope, bearing only the pseudonym. With the essay should be sent a second plain sealed envelope, also labeled with the pseudonym, and containing the name and address of the competitor. Both these envelopes should be sent to "Fourth Dimension Editor, SCIENTIFIC AMERICAN, 361 Broadway, New York, N. Y."
4. All essays must be in the office of the SCIENTIFIC AMERICAN by April 1, 1909.
5. The Editor of the SCIENTIFIC AMERICAN will retain the small sealed envelope containing the address of the competitor and forward the essays to a Board of Judges, who will select the prize-winning essay.
6. As soon as the Board of Judges have agreed upon the winning essay, they will notify the Editor, who will open the envelope bearing the proper pseudonym and containing the competitor's true name. The competitor will be notified by the Editor that he has won the prize, and his essay will be published in the SCIENTIFIC AMERICAN.

7. The Editor reserves the right to publish in the columns of the SCIENTIFIC AMERICAN or the SCIENTIFIC AMERICAN SUPPLEMENT three or four of the more meritorious essays, which in the opinion of the judges are worthy of honorable mention.

The judges who will award the prize will be three in number, and all will be eminent American mathematicians. The names of the judges will be announced in a later issue of this journal.

To Our Subscribers.

We are at the close of another year—the sixty-third of the SCIENTIFIC AMERICAN'S life. Since the subscription of many a subscriber expires, it will not be amiss to call attention to the fact that the sending of the paper will be discontinued if the subscription be not renewed. In order to avoid any interruption in the receipt of the paper, subscriptions should be renewed before the publication of the first issue of the new year. To those who are not familiar with the SUPPLEMENT, a word may not be out of place. The SUPPLEMENT contains articles too long for insertion in the SCIENTIFIC AMERICAN, as well as translations from foreign periodicals, the information contained in which would otherwise be inaccessible. By taking the SCIENTIFIC AMERICAN and SUPPLEMENT the subscriber receives the benefit of a reduction in the subscription price.

A NEW INCANDESCENT GAS MANTLE.

Numerous efforts have been made from time to time to effect improvements in the incandescent gas mantle invented by Dr. Auer, with a view to securing additional strength and attendant prolonged durability, but the fragile and perishable character of the cotton foundation rendered such attempts only moderately successful. The majority of such improvements proved only to be of a temporary nature, with the result that the mantle soon lost its power of incandescence.

Greater success, however, has attended the experiments of a recent inventor. In this device the cotton foundation is abandoned, and instead a cage or "bush" of thin rigid filaments projecting from a solid base, on much the same principle as the bristles of a brush, is used. The principle of the invention is based upon obtaining by fusion at a very high temperature radiant and unchangeable threads composed of various oxides. These filaments are perfectly solid and white, closely resembling glass or porcelain. They are made in the form of rods or needles of a thickness of 0.8 millimeter (0.03 inch) and from 25 to 30 millimeters (0.98 to 1.18 inch) in length. As may be seen from the accompanying illustration, the rods or needles are disposed in three rows of different lengths in the form of a bush, and the intensity of the incandescent illumination obtained is controlled by the number and length of these bristle-like filaments.

The threads are raised to a high state of incandescence by the blue flame of the Bunsen burner in precisely the same manner as the ordinary Auer mantle, the flame being projected into the center of the overhanging bush by means of a special gas injector in the burner. Any shade or tint of light preferred can be secured merely by the introduction of certain oxides in the production of the filaments. Moreover, owing to the great strength of the threads, the light can be made in a variety of forms—flat, inverted, round, or assume fanciful designs, such as flowers, stars, and so forth—rendering it useful for decorative purposes. Furthermore, it can be adapted to any system of gas illumination with equal readiness and success, such as petroleum, natural gas, gasoline, alcohol, etc., and can be used with portable lamps.

The filaments are of great strength considering their spider-thread-like thickness. In fact, if a rod be placed between the thumb and finger, it cannot readily be broken. Changes of temperature exercise no harmful effects, nor is it affected by drafts, wind, or rain. A mantle can be taken from the burner while in a perfect state of incandescence, plunged into cold water, and then reinstated over the flame without sustaining injury or any impairment of its efficiency.

The mantle is suspended in position over the flame by the hook of a thin fork, which slips into the slot of the metal holder of the mantle, and all that is necessary to do is to see that the bush is centrally placed over the burner, and that the strongest filaments are not more than 1/4 inch distant from the burner, adjustment in this direction being secured by sliding the supporting rod up and down in a small clutch at the side clamped by a screw. Control of gas is effected by means of a small screw regulator at base of burner, by means of which it is possible to enable just sufficient gas to be passed to the burner to raise the filaments to their maximum state of incandescence, and without any waste of gas. One of these mantles under normal conditions of working will last from two to three years, and there is no accompanying diminution in the intensity of the light emitted with use.

THE MEASLES CANNIBAL.


BY CRITTENDEN MARRIOTT.

A few years ago, an epidemic of measles broke out among the Indian tribes living on Vancouver Island in British Columbia, not far from Fort Rupert, and the shamans or medicine men came to the conclusion that a cannibal sorcerer, whom they termed the *hamatsu* (measles cannibal), was slaying their children to eat them, and that he would continue to do so until he was killed.

As they could not slay a ghost in his own person, they arranged a ceremony in which one of their number posed as the cannibal, and was treated as they would have liked to treat the real foe. This fact of a substitute was, of course, not made public, only the medicine men knowing the truth of the matter.

Against a wall of rock was painted an imitation opening, in the center of which the "cannibal" was fastened, just as he appears in the accompanying pho-

tograph (which, by the way, was not taken at the time, but some days later, when the medicine men were induced to give a private exhibition for the benefit of members of the Bureau of Ethnology). At the proper time, after going through various incantations, a covering was jerked away, exposing the cannibal, apparently springing through the solid rock. He was promptly grasped by two of the priests, who dragged him out and rushed him through a fire which was



A "BUSH" OF FILAMENTS AS A SUBSTITUTE FOR THE GAS MANTLE.

burning in front of the place and which was surrounded by all the members of the tribe, beating drums and singing at the top of their voices. By some jugglery, the cannibal was gotten rid of, and the people were told that he had flown away through the air and would not come back.

After this ceremony had been repeated several times to put an end to other epidemics, which were only too prevalent among the Indians, it grew into a sort of annual affair, managed by the members of a secret society whose members know that the supposed *hamatsu* was only a man.



THE MEASLES CANNIBAL.

Ammonio-Copper Processes of Making Artificial Silk.

The production of artificial silk steadily increases as the strength of the product is increased. Silk made from ammonio-copper solutions of cellulose is cheaper than silk made from solutions of nitrocellulose, and its manufacture appears to be on the eve of a great development. A great many processes have been devised, as is indicated by the following list:

Early Processes.—**Despleiss Process.**—This is the earliest process and the foundation of the others. It consists in dissolving cellulose in Schweitzer's reagent (ammoniacal solution of hydrated oxide of copper) and forcing the viscous solution through spinnerets into a weak acid bath which coagulates the mass and consequently transforms the liquid streams into solid fibers, from which the ammonia and the copper are removed, and recovered, by washing. The French patent was issued in 1890 and expired at the inventor's death in 1892.

Pauly Process (1897).—The solution is worked without heating, by an immersion lasting a week, in order to increase the strength of the fibers.

Fremery and Urban Process.—The cellulose is first oxidized, in order to lessen the time required to dissolve it, and the fibers receive special treatment to increase their strength and gloss. These processes are employed in the factory at Oberbruch, Germany.

Mulhouse Process.—Cotton bleached, mercerized, again bleached and ground with copper sulphate. The mixture is dissolved in strong ammonia.

Soie Parisienne.—The cotton is ground with sulphate or carbonate of copper and dissolved in a 14 per cent solution of ammonia at 32 deg. F. The fibers are coagulated in strong sulphuric acid (up to 80 per cent).

New Processes.—In most of the new processes the cotton is first mercerized. Bemberg, however, converts unmercerized cotton into hydrocupro cellulose by mixing it with sulphate and chloride of copper, caustic alkali and water. The product is then treated with ammonia and exposed to the action of the air. Raw silk or silk wastes may be added to the cellulose. The fibers are spun in a bath containing castor oil and caustic soda.

Foltzer increases the solubility of the cellulose by heating it with alkaline solutions, under gentle pressure.

Linkmayer immerses the cotton in a weak bath, in which it swells, and then in a stronger bath, where it dissolves, and subsequently extracts part of the ammonia of the bath with an air pump, which permits a weaker coagulating bath to be used.

The Hanan Kunstseide Fabrik accelerates solution by saturating the cotton with ammonia and mixing it with a paste of hydrated oxide of copper.

Crumière adds an excess of metallic copper to Schweitzer's reagent.

Draeper dissolves cellulose or hydro-cellulose in an ammoniacal solution of copper carbonate.

Friedrich proposes to substitute alkylamines for the ammonia.

Lecoeur recommends coagulation by bisulphites of the alkalis.

The Soie Nouvelle company obtains very flexible fibers by coagulating and washing in presence of glycerine. Boncquey adds sugar or molasses to the bath and the Société Française des Soies Artificielles uses a coagulating bath of strong caustic soda, mixed with glucose or glycerine.

Guadini employs a mixture of sulphuric and hydrochloric acids.

Thiele passes the fibers through a bath of ether, benzene, chloroform or tetrachloride or carbon, containing oil or grease in solution, which produces partial coagulation, and then through the regular coagulating bath.

Linkmeyer and Kracht also effect the coagulation in two stages, with a weak and a strong bath, in order to prevent the fibers adhering to each other.

Finally, in several processes the semi-liquid cellulose is treated with caustic alkali, or the coagulated fibers are mercerized with caustic soda, chloride of zinc, or acids. Linkmeyer and Pollak subject the fibers to tension during mercerization.

Experiments are being carried out in the German navy with acetylene shells, which have been designed to take the place of searchlights. The shell is fired from a special gun, so as to fall in the water in the neighborhood of a hostile ship or fortification. It is ignited on striking the water, and each shell has been constructed to burn with 3,000 candle-power for a period of three hours.

RECENTLY PATENTED INVENTIONS.

Pertaining to Apparel.

ABDOMINAL REDUCING-CORSET.—S. BURNSTEIN, New York, N. Y. The more particular purpose of the invention is to provide a type of corset having portions, the general diameter of which can be contracted by degrees, and also having an auxiliary flap adapted to occupy different positions representing different diameters for the corset and provided with appropriate means located with reference to the position of this auxiliary flap.

Electrical Devices.

INSULATOR.—C. ROSENBERG and V. T. BAILEY, New York, N. Y. In the present patent the invention is an improvement in insulators such as used in connection with incandescent electric lamps, and has for its purpose to relieve the binding screws or posts of the strain incident to the stringing and the stretching of the wires.

TERMINAL FOR ELECTRIC WIRES.—B. MORGAN, Newport, R. I. The object of the invention is to provide a form of tip, whereby the liability of the tip becoming detached from the conductor is reduced to a minimum, in which extensive contact is made between the conductor and the tip, and in which the latter may be readily secured to or detached from a binding post or the like, without the aid of any wrench, clamp, or other tool.

REGULATION OF THE PERIOD OR INDUCTANCE OF HIGH-FREQUENCY CIRCUITS.—G. FERRIE, 51 bis Boulevard de Latour Maubourg, Paris, France. The invention consists in providing in proximity to the inductance windings other conductors, preferably surrounding said windings and in short-circuiting a portion of such other conductors, the inductance being regulated by varying the relative position of the inductance windings and surrounding conductors and the position of the short circuit.

Of Interest to Farmers.

VENTILATOR FOR HEN-HOUSES OR BROODERS.—G. H. LEE, Omaha, Neb. While the ventilator is intended to be used particularly in connection with brooders and hen houses, it is capable of general use as a ventilating device, that is, where an inner compartment or chamber is to have its air refreshed through communication with the outer air.

WAGON-BODY AND HAY-RACK LIFTER.—W. C. WILSON, Livermore, Iowa. The invention consists in an improved construction of wagon body lifter, in which special provision is made for bringing down the body in proper relation to the running gear when it is to be reconnected, thus avoiding all heavy lifting and making the reconnection of the wagon body to the running gear automatic as well as its disconnection from the running gear.

BEEHIVE-CARRIER.—A. C. BROVALD, Finley, Wis. In this patent the wheel barrow is equipped with novel grasping and holding devices for the hive. The centers are so arranged that when the barrow is brought to an approximately upright position adjacent to the hive, certain members on which the hive rests are centered beneath the same; whereupon the arms for grasping the hive and which are manipulated from a point near the handles are brought into proper position to securely engage the hive and properly supported in the barrow when transported.

Of General Interest.

SAFETY-RAZOR.—T. F. CURLEY, New York, N. Y. The object of this inventor is to provide a razor arranged to permit of conveniently placing the blade into accurate position on the frame or holder relative to the guard thereof, and to provide a back plate for giving the desired rigidity to the blade and which back plate can be readily opened or closed and securely locked in place when in a closed position.

HOSE-NOZZLE.—F. J. RADLER, Jersey City, N. J. The connections of this nozzle are particularly adapted for use with hose on fire water-towers, stand-pipes and the like, the object being to provide a nozzle with connections whereby it may be readily turned in various directions, the connections being so constructed that no leakage can occur at the joint.

PROCESS FOR THE MANUFACTURE OF RESINOUS PRODUCTS CAPABLE OF REPLACING NATURAL RESINS.—L. GROGNOT, 18 Rue Labat, Paris, France. Phenols have the property of combining with the aldehydes under the influence of catalytic agents (such as mineral or organic acids, alkaline or other bases) for forming the various resins analogous to the natural resins in their properties. Nevertheless the action of these catalytic agents is difficult to control and beyond what is required. The present process avoids this defect.

MOLDING-FASTENING.—A. C. GODDARD, New York, N. Y. Metal doors, windows, and other similar structures are comprised in this invention, and the object is to provide a fastening for securely fastening molding and like parts in place without the use of screws, rivets or similar fastening devices, and without showing the fastening means on the outside of the molding or marring the exterior face thereof.

SHAVING-SOAP CAKE.—L. C. BENITZ, Philadelphia, Pa. A conical cavity is worn down by the brush in the center of the top

of a soap cake, and the shaving brush finally comes in contact with the bottom of the cup in which the cake is held, and at last there remains nothing of the cake save a thin ring which soon breaks up into pieces or sections that are thrown away and thus wasted. The invention provides a cake of improved shape that will wear so as to avoid the loss incident to the use of the old form.

WATER-STORAGE SYSTEM FOR USE IN EXTINGUISHING FIRES.—L. H. SONDEHEIM, New York, N. Y. The object here is to provide a system whereby water may be stored in such manner as to be available in the event the usual water supply should fail, as for instance, by the breakage of the water mains by earthquake shock, or such a temporary reduction of the normal pressure occurs in the mains at a given point as to cause an inadequacy in the supply.

WOVEN FABRIC.—H. SARAFIAN, Yonkers, N. Y. The aim of the invention is to provide a woven fabric, which is soft in tread, and provided with an exceedingly strong yet flexible back, thus rendering the fabric very serviceable for use as a carpet, rug or the like. It relates to fabrics such as shown and described in Letters Patent formerly granted to Mr. Sarafian.

Hardware.

COMBINATION-TOOL.—W. WRIGHTSMAN, Evansville, Ind. This tool embodies a center punch, a try-square and a linear scale. An object of the invention is to produce a device having a center punch, and arranged so that when it engages a body of circular cross-section in a suitable manner, the center punch can be positioned at the cross-sectional center of the body.

Heating and Lighting.

BOILER-FURNACE.—J. O'NEILL, New York, N. Y. The intention in this instance is to provide a furnace, more especially designed for water-heating systems, and arranged to utilize the heat from the burning fuel to the fullest advantage, to render the furnace exceedingly strong, and durable by constructing the same mainly of sheet metal and brickwork and to allow convenient cleaning of the furnace of soot whenever desired.

Household Utilities.

STRAW-BURNING STOVE.—H. C. RUGGLES, Moro, Ore. The invention relates to stoves for use in burning a highly combustible substance as hay or straw. The aim is to produce a stove which is simple in construction and provided with improved means for insuring a good draft and for controlling the draft.

WASHBOARD.—LOUISE H. PERCY, Philadelphia, Pa. The invention has in view the provision of means for supporting the board over the tub in a substantially horizontal and slightly depressed position. Its use prevents backache from bending, prevents injury to the hands, such as callous knuckles and injuries resulting from pins, broken buttons, etc. The finest or coarsest article may be cleaned in one-half the time and in a manner saving long boiling and the use of chemicals.

PORTABLE REEL GAS-OVEN.—G. B. MEEK, New York, N. Y. The object here is to prevent heating of the exterior wall by the heat of the gas burners employed in the baking. This is accomplished by forming each of the walls or wall sections with an inner packing of asbestos or other suitable non-heat-conducting material, and outside of the asbestos lining, there is provided a plurality of air passages, so arranged that an automatic circulation of air is maintained.

Machines and Mechanical Devices.

WATER-MOTOR.—H. BROWN, Brandt, Ohio. The purpose in this invention is to simplify the piston construction by making the cylinder from the wall of the chambers between the piston faces, to mount the inlet and exhaust ports in the cylinder wall and to provide mechanism intermediate the piston faces for operating the valves.

SAWMILL.—F. O. WILLEY, Newport, Ind. The object of the inventor primarily is to provide in connection with a saw mill or other like cutting machine a variable feed, which is under the absolute control of the operator, and which will give every possible rate of travel to the feed carriage within certain limits in either direction.

AUTOMATIC STOP FOR TALKING-MACHINES.—R. B. SMITH, New York, N. Y. The more particular purpose in this case is to enable a moving member carried by the machine and having a travel related to the progress made by the record to play, to act upon and operate one or more brakes for the purpose of stopping the machine promptly when the playing of the record is completed.

DRIVEN WHEEL.—J. T. MOORE and W. J. FLEMING, Evansville, Ind. The object of the improvement is to provide a driven wheel wherein the momentum of the driving wheel at all times, when in action, predominates over the driven wheel, and the wheel is especially adapted for use as the driven wheel of a band saw or band knife machine but may be used in any loose pulley where a minimum momentum is desired.

CAMERA ATTACHMENT.—E. L. HALL, New York, N. Y. There is provided in this invention a construction of a camera under

furnished with an adjustable hood that is applicable to any type of camera and which can be expeditiously and conveniently fitted thereto, and which is also capable of being readily removed.

PANTOGRAPHIC SHIFTER.—H. L. FALCO, New York, N. Y. The invention relates to printing and arts allied thereto, the more particular object being to provide means for readily shifting a printing film or the like, for the purpose of multiplying the design carried by the film. The mechanism is a system of levers for use in moving the printing film frame and mechanism for guiding the operator as he actuates the system of levers by hand.

Railways and Their Accessories.

RAILWAY-SIGNAL.—M. M. KANE, Montgomery, Ala. This signal is for use in preventing collisions or accidents caused by open switches. The object of the inventor is to construct a signal or semaphore in such a way that it may be readily operated so as to display different colors indicating whether the track is clear or not.


TRACK-SANDER.—J. SCHMITZ, San Francisco, Cal. The aim of the invention is to provide a simple and efficient track sander, which can be applied to railway rolling stock of various kinds, which is inexpensive to manufacture, and by means of which sand can be distributed in a plurality of directions and delivered to the track at a plurality of points.

TICKET OR RECEIPT CUTTER.—G. MCN. ROSE, JR., Nashville, Tenn. The invention is an improved device for use in cutting and thus dividing receipts, or tickets, given for cash fares paid by passengers on railway trains. It is embodied chiefly in the form, arrangement and adaptation for adjustment of the several coating cutters. The device may be quickly and easily adjusted.

Designs.

DESIGN FOR A GLOVE.—I. OLIVER, New York, N. Y. The glove is formed with a hand and a gauntlet portion. The latter is split from the junction of the hand portion therewith to its free end, on the side adjacent to the little finger and the sides of the split are snap fastened. The wrist portion is split from the beginning of the palm upwardly and the sides of the split are provided with buttons and button holes.

NOTE.—Copies of any of these patents will be furnished by Munn & Co. for ten cents each. Please state the name of the patentee, title of the invention, and date of this paper.



Full hints to correspondents were printed at the head of this column in the issue of November 14 or will be sent by mail on request.

Attention has been called by several correspondents to the answer to Query 11007, regarding the properties of aluminium. The editor must say that the latter part of the answer is not entirely justified by the facts in the case. The compounds of aluminium are not to be regarded as poisons and are simply adulterants of food. For this reason some have condemned the use of aluminium dishes, but they are no worse in this respect than tin, if as bad, and excepting the caustic alkalis, the amount of action of these chemicals of foods upon the aluminium is so small that the salts formed cannot be sufficient to do harm.

(11033) B. T. asks how to make buff wheels. A. Turn up the wooden disk to form the wheel on the mandrel on which it is to run. Cover the periphery of the wheel with good glue, prepared as for gluing wood, stretch the leather around and confine it with shoe pegs driven in about 2 inches apart. When dry turn off true with a sharp chisel. Give the leather a coat of glue and roll it in emery, so as to make it retain it by being imbedded in the glue. Let the wheel dry until the glue is hard and it is ready for use.

(11034) C. L. F. asks how to preserve bird-skins. A. Make an incision from the breastbone to the vent; with a small piece of wood work the skin from the flesh. When the leg is reached, cut through the knee joint and clear the shank as far as possible, then wind a bit of cotton wool on which some arsenical soap has been put round the bone; do the same with the other leg. Now divide spine from root of tail, taking care not to cut too near the tail feathers, or they will come out. Next skin the wings as far as possible and cut off. The skin will now be entirely clear of the body. The skin must now be turned inside out and the neck and skin gently pulled in opposite directions till the eyeballs are fully exposed. The whole of the back of the head may be cut off and the eyes and brain taken out and their places filled with cotton wool. The whole skin should be rubbed well with arsenical soap or plain arsenic, and the neck returned to its natural position, when, after filling the body with a little dry grass or wool, the job is done. It is very easy, and the skin of a bird is much tougher than one would suppose, though, of course, they vary, the night-

jar being very thin, while humming birds are fairly tough. All the apparatus required is a sharp knife and a pair of scissors, or, for large birds, a strong pair of nippers to divide the bones.

(11035) C. L. asks how to lace belts. A. The ends of a belt should always be cut off square, not guessed at by the eye, but laid off with a tool. The holes ought to be made with a small punch at a proper distance from the end; the size of the holes and the distances of them depending on the width of the belt. The use of an awl is reprehensible, for the holes are apt to be made irregular by it, and much larger than there is need of. The end of the lace should be tied with a square knot in the middle of the outside, for the corners of the belt where it is cut are most exposed and apt to whip out. Tying a belt lace does not look so neat as where the ends are put through an incision, but tying saves the belt from having extra holes made in it. The laces ought to be of the same thickness from end to end, or as nearly so as possible. It often happens that laces have very thin spots in them; such should be kept for short belts, and never used for long ones. Moreover, the holes must be made at equal distances apart and not too many of them. Every hole weakens the belt, and none that are not absolutely essential should be cut. All new laces, as well as new belts, should be stretched by hanging weights on them before they are used; petroleum, sawdust, resin, and similar substances should never be used. When a belt gets harsh or dry, neat's-foot oil is the best thing to apply to it.

(11036) C. M. S. asks: 1. Why does not an arc lamp short-circuit a current or cause a live wire, the same as when the two wires leading from the generator are touched together and pulled apart, thus making an arc? A. The carbons of an arc lamp do not short-circuit the current because the resistance of the coils in the lamp cut the current down to the number of amperes needed to light the lamp. 2. Is there any form of a rheostat used in the ordinary arc lamp? A. There is a rheostat in all arc lamps. 3. Please send me one of the SCIENTIFIC AMERICAN SUPPLEMENTS showing the construction of an electric furnace. A. Our SUPPLEMENT 1182 contains a good article upon the construction of an electric furnace.

(11037) K. G. C. asks: Owing to the precession of the equinoxes, is the apparent diurnal motion of Polaris around the pole of the northern celestial sphere describing now a larger or a smaller circle than formerly, or in other words, is the star approaching or receding from the actual pole? A. At present the distance of Polaris from the North Pole is about one and a quarter degrees. At the time of the Star Catalogue of Hipparchus, it was 12 degrees distant from the pole. It will approach the pole for the next hundred years, at which time it will be within a half degree of the pole. After that time it will recede from the pole, or rather the pole will recede from the star.

(11038) L. C. S. writes: 1. As I understand it the resistance is what makes the field coil get hot. In order to avoid the heating more wire is added; now, if resistance is what heats the coil, how do you account for the coolness of the fields after adding more wire, consequently more resistance? A. Your statement that resistance causes the heating of an electric circuit is less than half right. The exact statement is that the heat developed in a circuit is directly proportional (1) to its resistance in ohms, (2) to the square of the current in amperes, (3) to the time that the current flows in seconds. Now one ampere flowing through one ohm develops 0.24 calorie in one second. Putting these facts in a formula we have: Heat in calories = 0.24 $C^2 R t$. It can now be seen why the heating of a coil can be remedied by adding more wire. The increase of resistance cuts down the amperes in the same ratio as the increase. But the reduction of the amperes affects the heating power in the ratio of the squares of the amperes. Thus, if the resistance were doubled the amperes would be halved, but the heat produced would be reduced to one-fourth of what it was, since the square of $\frac{1}{2}$ is $\frac{1}{4}$. 2. What is the cause of the humming in the field coils and pole pieces of an induction motor when the armature does not revolve, but the current is passing through the fields? A. The alternations of an electric current produce vibrations which are heard as sound. These can be heard near an arc light run by an alternating current, or near an alternating electro-magnet. 3. What changes are necessary to reverse the running of an induction motor? Crossing the positive and negative wires at the binding posts will not do it. Of course, merely reversing the main wires will produce no effect upon the direction of rotation of a motor. If the induction motor is two phase, the direction of rotation will be reversed by changing the two leads of either phase. If it is three phase, it will be reversed by changing any two of the leads. The different phases are a fraction of a period behind each other, and the direction of rotation depends upon the direction in which the phases lag behind around the rotating part of the motor, whether clock-wise or contra-clock-wise. To reverse the motor the direction of the lag in phase must be reversed. 4. Would it be possible to illustrate and explain the induction motor in the SCIENTIFIC AMERICAN some time in the future? A. The induction

motor has been fully treated in several books recently published: Oudin's "Polyphase Apparatus," price \$3 by mail; Thompson's "Polyphase Currents," price \$5 by mail. These, with Thompson's "Elementary Lessons," price \$1.40, will put you in possession of quite a complete library of the subject at present.

(11039) R. W. asks for a rough method of estimating the horse-power of a steam engine. A. Multiply the square of the diameter of the cylinder in inches by 0.7854, and this product by the mean engine pressure, and the last product by the piston travel in feet per minute. Divide the last product by 33,000 for the indicated horse-power. In the absence of logarithmic formulae or expansion table, multiply the boiler pressure for $\frac{1}{2}$ cut-off by 0.91, for $\frac{1}{3}$ cut-off by 0.85, $\frac{1}{4}$ cut-off by 0.75, 3-10 cut-off by 0.68. This will give the mean engine pressure per square inch near enough for ordinary practice, for steam pressures between 60 and 100 pounds, always remembering that the piston travel is twice the stroke multiplied by the number of revolutions per minute.

(11040) H. B. asks for a formula for insulating material. A. Linseed oil, 2 parts; cotton seed oil, 1 part; heavy petroleum, 2 parts; light coal tar, 2 parts; Venice turpentine, $\frac{1}{2}$ part; spirits of turpentine, 1 part; gutta percha, 1-6 part; sulphur, 2 parts; heat the oils separately to about 300 deg. F.; cool to 240 deg., and mix in the other materials, the sulphur last. Heat to 300 deg. F. for about an hour or until the mixture becomes pasty, and on cooling is soft and elastic.

(11041) F. W. B. says: My boat is 20 feet long by 4 feet 5 inches wide, with easy lines, and my engine is supposed to be a high-speed double-cylinder opposed motor, bore 4 inches, stroke 4 inches, weight less than 200 pounds. It is said to give 4 horse-power at 500 R. P. M., and I would like to know what size propeller you would advise me to use, and what should be the proper pitch, and whether it should be two fluke or three. A. The size of a screw depends upon so many things, that it is very difficult to lay down any rules for guidance. However, the following rules are given sometimes for ordinary cases, where the size and power of the boat does not exceed a speed of 20 knots per hour. First: The "pitch" of a propeller is the distance which any point in a blade, describing a helix, will travel in the direction of the axis during one revolution, the point being assumed to move around the axis. The pitch of a propeller with a uniform pitch is equal to the distance a propeller will advance during one revolution, provided there is no slip. In a case of this kind, the term "pitch" is analogous to the term "pitch of the thread" of an ordinary threaded screw. Let P = pitch of propeller in feet. Then

$$P = \frac{10133 S}{R(100 - \sigma)}$$

In which S = speed of boat in knots, R = revolutions per minute of propeller, σ = percentage of slip. Assuming a speed of 10 knots per hour for your boat, with engine running at 500 R. P. M., and assuming a 10 per cent slip, we get a pitch of

$$P = \frac{10133 \times 10}{500(100 - 10)} = 2.25 \text{ feet.}$$

This is probably high, due to the fact that we assumed a low percentage of slip. Diameter of propeller =

$$K \sqrt{\frac{I. H. P.}{R \times P}}$$

K = constant = 17.5. I. H. P. = 4. R = 500 R. P. M. P = 2.25. Therefore, diameter of propeller under these conditions, namely, four blades to the screw, made of cast iron, would be approximately one foot diameter. To allow for any increased slip which may occur, and other contingencies which may arise, we would not advise a screw less than 2 feet in diameter, calculated on a pitch of 2 feet. This will easily allow for any increased speed desired over 10 knots up to 15 knots per hour.

(11042) C. J. N. asks how to draw on glass. A. To write or draw on glass, it is necessary to impart to the surface a certain degree of roughness. This may be done by grinding or etching, but much more easily by applying some appropriate varnish. A good matt varnish is made by dissolving in 2 ounces of ether, 90 grammes of sandarac and 20 grammes mastic, and adding benzol $\frac{1}{2}$ ounce to 1 $\frac{1}{2}$ ounces, according to the fineness of the matt required. The varnish is applied to the cold plate after it has set. The glass may be heated to insure a firm and even grain. To render the glass again transparent, after writing upon it, apply with a brush a solution of sugar or gum acacia. Still better as a surface for writing or drawing is a varnish of sugar. Dissolve equal parts of white and brown sugar in water to a thin syrup, add alcohol, and apply to hot glass plates. The film dries very rapidly, and furnishes a surface on which it is perfectly easy to write with pen or pencil. The best ink to use is India ink, with sugar added. The drawing can be made permanent by varnishing with a lac or mastic varnish.

(11043) W. F. J. asks how to make waxed paper on a small scale. A. Place cartridge or other paper on a hot iron and rub it with beeswax, or brush on a solution of wax

in turpentine. On a large scale it is prepared by opening a quire of paper flat upon a table, and rapidly ironing it with a heavy hot iron, against which is held a piece of wax, which, melting, runs down upon the paper and is absorbed by it. Any excess on the topmost layer readily penetrates to the lower ones. Such paper is useful for making waterproof and air-proof tubes, and for general wrapping purposes.

(11044) S. C. H. asks: 1. What is the meaning of "ampere hour"? A. An ampere hour is a current of one ampere flowing for one hour. This phrase is exactly the same in form as "horse-power hour" or one horse-power used for one hour. 2. How is the amperage of any light or coil measured? A. The amperes used by a light or coil are measured by an ammeter put into the circuit so that the current flows through it. 3. What are the necessary steps for a young man to get a position as electrician on board an ocean liner? A. To become an electrician in any position, learn the business thoroughly and then apply for the place you want. Make it appear that you are the man for the place, and you will be likely to get it.

(11045) C. W. N. asks: 1. Approximately how large a spark coil is needed in wireless telegraphy to transmit through a distance of one mile, and how large for a distance of five miles? A. A coil giving a spark one inch long will transmit one mile over water. Over land the spark length varies with the character of the surface. A coil giving a ten-inch spark will answer for a variety of distances and circumstances. 2. In winding a large spark coil in which the greatest amount of wire is placed on the middle part of the coil, I have learned that it is customary to leave a space between the core and the wire at the ends. Is there any disadvantage in winding so that the wire lies directly on the main insulating tube? A. The space is left because of the greater tendency of the spark to jump from the secondary into the primary as the ends of the coil are approached. See Hare's "Construction of Large Induction Coils," price \$2.50 by mail. 3. Is there any better insulator than paraffine for use in the construction of coils? A. Paraffine or a heavy oil is employed. 4. What is the best material to use in separating the sections of the secondary? A. Hard rubber disks. 5. Are there any means by which the voltage of the secondary wire of a coil may be determined? A. Widely different estimates are to be found of the voltage necessary to force a spark through various lengths of dry air. There is no rule giving a certain result for lengths beyond a few centimeters.

(11046) J. G. M. asks if cast iron balls and cones can be cast so as to wear, and if they cannot, kindly state what other material can be used besides steel. A. Cast-iron balls and cones are not suitable for bearings for vehicles or machines. Nothing is better than truly finished steel balls and bearings, hardened.

(11047) C. G. W. says: Will you kindly inform me through your Notes and Queries column how I can artificially color a meerschau pipe? A. Ordinarily the pipe is boiled for coloring in a preparation of wax which is absorbed, and a thin coating of wax is held on the surface of the pipe, and made to take a high polish. Under the wax is retained the oil of tobacco, which is absorbed by the pipe, and its hue grows darker in proportion to the tobacco used. A meerschau pipe at first should be smoked very slowly, and before a second bowlful is lighted the pipe should cool off. This is to keep the wax as far up on the bowl as possible, and rapid smoking will overheat, driving the wax off and leaving the pipe dry and raw. A new pipe should never be smoked outdoors in extremely cold weather. Fill the pipe and smoke down about one-third, or to the height to which you wish to color. Leave the remainder of the tobacco in the pipe and do not empty or disturb it for several weeks, or until the desired color is obtained. When smoking, put fresh tobacco on the top and smoke to the same level. When once burnt the pipe cannot be satisfactorily colored, unless the burnt portion is removed and the surface again treated by the process by which meerschau is prepared. The coloring is produced by action of the smoke upon the oils and wax which are superficially on the exterior of the pipe, and are applied in the process of manufacture.

(11048) F. B. C. asks for rules for calculating speed of pulleys. A. The diameter of the driver being given, to find the R. P. M. of the driven; Rule.—Multiply the diameter of the driver by its number of revolutions, and divide the product by the diameter of the driven; the quotient will be the number of revolutions of the driven. Ex.—24 inches diameter of driver \times 150, number of revolutions, = 3,600 \div 12 inches diameter of driven = 300. The diameter and revolutions of the driver being given, to find the diameter of the driven, that shall make any given number of revolutions in the same time. Rule.—Multiply the diameter of the driver by its number of revolutions, and divide the product by the number of required revolutions of the driven; the quotient will be its diameter. Ex.—Diameter of driver (as before) 24 inches \times revolutions 150 = 3,600. Number of revolutions of driven required = 300. Then 3,600 \div 300 = 12 inches. The rules following are but changes of the same, and will be readily understood from the foregoing

examples. To ascertain the size of the driver: Rule.—Multiply the diameter of the driven by the number of revolutions you wish to make and divide the product by the required revolutions of the driver; the quotient will be the size of the driver. To ascertain the size of pulleys for given speed: Rule.—Multiply all the diameters of the drivers together and all the diameters of the driven together; divide the drivers by the driven; the answer multiply by the known revolutions of main shaft.

(11049) L. P. says: Will you give me a rule for finding the power a stream of water is capable of developing, when the size and drop of stream are known? A. The gross power of a fall of water is the product of the weight of water discharged in a unit of time into the total head, i. e., the difference of vertical elevation of the upper surface of the water at the points where the fall in question begins and ends. The term "head" used in connection with waterwheels is the difference in height from the surface of the water in the wheelpit to the surface in the penstock when the wheel is running. If Q = cubic feet of water discharged per second, D = weight of a cubic foot of water = 62.36 pounds, A = total head in feet, then $D \times Q \times A$ = gross power in foot pounds per second, and $D \times Q \times A \div 550$ = gross horse-power. A waterwheel or motor of any kind cannot utilize the total head H due to losses at the entrance and discharge from the wheel. There are also losses due to friction, etc., which place the average efficiency of waterwheels at about 75 per cent. Thus net

$$\text{horse-power} = 0.75 \times \frac{Q \times H \times D}{550}$$

water can be made use of in one or more of the following ways, namely: 1. By its weight, as in the water balance and overshot wheel. 2. By its pressure, as in turbines and in the hydraulic engines. 3. By its impulse, as in the Pelton waterwheel. 4. By a combination of the above. Referring to your question, we might say that it would be impossible to compute the horse-power of a stream of water when the size and head are known only. It would be necessary to measure the quantity of water which flows in a certain time. From this value Q could be determined in the formula, H could be measured, and the horse-power calculated. 2. A dynamo of what lighting capacity will a 3-horse-power gasoline engine run? A. A 3-horse-power gasoline engine would run a dynamo which could be operated on a lighting system carrying safely thirty 110-volt 16-candle power Edison incandescent lamps on a parallel circuit.

(11050) W. S. asks: Is it possible to consume all the oxygen in a confined quantity of air, viz., in a sealed iron pipe? A. Yes; by placing copper scraps in the pipe and heating the air in the pipe. The oxygen combines with the copper, forming a solid substance, and leaving the nitrogen uncombined.

(11051) C. M. writes: 1. I want to use a call bell in kitchen, battery to be in second story, from which run two wires. I want one push button in one room, one in second room, one in parlor, one in room down stairs, also one in dining room—five push buttons; how could I connect all buttons to work properly with only one bell? A. Carry one wire from one post of the battery to the bell, and from the other side of the bell a wire which shall branch through each push button to the other side of the battery. There will then be a complete and separate circuit through battery, bell and a push button. 2. I have one lamp, 8 candle power, 26 volts; could I light it with 14 cells improved standard Fuller battery? If so, how about the amperes it will use with 26 volts? A. You can light the lamp with 26 volts and 1 ampere of current. 3. How old is Mr. Edison? Also, who was the first that invented the electric light? I mean both the arc and incandescent lamps. A. Mr. Edison was born February 11, 1847. The first man who ever saw a spark from artificially excited electricity is said to have been Otto von Guericke in 1660. This was the first electric light. Sir Humphry Davy is credited with first producing an electric arc light in 1801. He had a battery of 3,000 plates, each four inches square, and used charcoal points made of wood, which he immersed in a mercury bath to increase the conductivity. With this he melted many refractory substances such as lime, platinum, sapphire, and diamond. The incandescent lamp was invented and perfected by Edison.

(11052) G. S. M. asks: Will you kindly let me know through the columns of your paper whether it is necessary for the temperature of the air to become 32 deg. F. or lower in order to produce a "white frost"? If not, please give reasons. A. It is necessary for the air to be at 32 deg. at the point where the white frost forms. It is not necessary for it to be at 32 deg. any distance above that point, even one foot above. The air is a non-conductor of heat, and may be several degrees warmer at a very little distance from the place where frost is forming. Vegetation and stones are better conductors of heat than is air, and hence become cooler than the air. Hence the dew is deposited on these, and the dew freezes to ice crystals, which is frost.

(11053) G. B. asks: We have tried different ways in cutting round glass rods of $\frac{1}{2}$ inch to $\frac{3}{8}$ inch without good results. Will you kindly advise best way of doing same?

A. A glass rod is usually broken by making a cut on one side with a file or diamond and giving a quick bend at the point opposite to the cut. An improvement upon this method, although requiring more work, would be to make a cut entirely around the rod, and apply heat at the place where the cut is made. A red-hot piece of iron $\frac{3}{8}$ inch in diameter will be the best for applying the heat to the rod. This may be fitted into a handle and used as a soldering tool is used in the hand.

(11054) J. P. A. asks: Comparing the chemical equivalents (atomic weights) given in Century Dictionary with those stated in text books on this subject, I find considerable difference in the figures. In some cases, the amounts are one-half for those of text books as against the amounts of Century Dictionary, while in other cases the differences of amounts are without definite proportion. If the determination of equivalents of elementary bodies has passed beyond the presumptive state, will you kindly advise me where the truth of this matter may be found? A. We should no more think of going to the Century Dictionary for the chemical equivalents, or atomic weights of elements, than we should think of going to an almanac seventeen years old. The Century Dictionary is most valuable in its field; but surely its field is not to give data which have been made far more correct since its publication seventeen years ago. The American Chemical Society has a committee upon atomic weights, and its figures reported from time to time are received as authority. Probably the most weighty name in connection with this work is that of Prof. F. W. Clarke, the chief chemist for many years of the United States Geological Survey. The determination of atomic weights has passed beyond the "presumptive stage," and the results may be found in any recent chemistry, such as Remsen's "College Chemistry."

(11055) A. M. asks: Please let me know what I would need to cause the sound of a clock to be transmitted a distance of, say, 150 feet by electricity. A. A simple device would consist of a telephone transmitter in front of the clock and a receiver at the point at which you would hear the ticking.

(11056) J. W. D. asks: 1. How long does it take to decompose one pound acidified water with a current of 100 volts? A. The time required to decompose a pound of water depends upon the amount of electricity used. If 13 $\frac{1}{2}$ amperes are used at 100 volts it will require one hour. From this the time for any other current can be found, or the current for any other time. Water is decomposed with any voltage greater than 1.47 volts. You will see then that 100 volts is very much higher than is necessary. 2. How much does it cost to run a dynamo of 1,000 volts annually, including all expenses? A. That depends upon how many amperes the dynamo is to furnish. A dynamo giving 1,000 volts might be lighting a small village, or it might be lighting a large section of your city. The cost would not be the same in both cases.

(11057) G. G. S. asks: Please inform me as to the amount of current used by (1) $\frac{1}{2}$ -inch solid carbons, (2) $\frac{1}{2}$ -inch soft core carbons, (3) $\frac{3}{8}$ -inch solid carbons, (4) $\frac{3}{8}$ -inch soft core carbons, when used in a stereopticon on 110-volt alternating current circuit. A. Stereopticons are usually run with $\frac{1}{2}$ -inch carbons. We have never used one with a larger carbon. The $\frac{1}{2}$ -inch carbon will carry as high as 25 amperes, but 10 to 15 amperes is the usual current for such a lamp. A $\frac{3}{8}$ -inch carbon would carry 25-16ths as much current as a $\frac{1}{2}$ -inch carbon. The current would be proportional to the area of cross section of the carbon.

(11058) M. C. A. asks: Will you please inform me what size and how many feet of wire it will take to make an electric heater, 104 volts, say 5 to 7 amperes capacity? A. Seven amperes at 104 volts require 15 ohms of resistance. For a rise of 190 degrees F. the resistance rises 40 per cent. Hence about 5-7 as much wire will be needed if you wish to raise the temperature about to that of boiling water. No. 14 iron wire may be used. This has about 65 feet to an ohm. These are approximate numbers, and you can adjust the quantity to the temperature you wish to maintain.

(11059) J. O. D. says: Do you publish an Encyclopedia of Receipts and a book on patent laws? A. We recommend and can supply you with the "Scientific American Encyclopedia of Receipts, Notes and Queries," last edition containing 15,000 receipts, 736 pages, cloth bound, price \$5. Our "Scientific American Reference Book," price \$1.50, gives the patent laws. Always give full name and address when corresponding.

(11060) W. A. L. asks: Is there any other metal that can be used in a gravity battery besides zinc that will not dissolve? A. There is no way of obtaining electricity without using up some material. In the dynamo steam or water power is employed. In the battery we usually burn up zinc. It is just as impossible to produce electricity without a disappearance of some other form of energy as it is to heat a house and still have the coal, or cool a refrigerator and still have the ice.

(11061) C. S. J. asks: I wish to learn the cause of trichinae in pork. A. The *Trichina spiralis* is a worm, a parasite of the hog. It is often found in great numbers in

the flesh of these animals, in the encysted condition but still alive. If such meat is eaten without cooking thoroughly, the parasite is taken into the body and is rapidly propagated. The worm came originally from the rat. As hogs eat rats, they pass into the hog and thence into man. The only preventive is thorough cooking. This kills the trichinae. No rare or underdone pork should ever be eaten. The risk is too great. The cost of immunity is so little, that anyone may be safe. Cook all pork thoroughly. 2. The cause of ptomaine poisoning by eating pork. What causes the presence of the poison, how the poison can be prevented, and whether or not there is any way of detecting the presence of poison before using the meat? A. Ptomaines are formed by decomposition. If only fresh food is used, one will be safe from these poisons.

(11062) H. S. N. asks: I have been a reader of your paper for several years, and always enjoy reading it. I should like to submit a problem for solution. The problem is this: Several years ago I took a picture of a fast train while running, a Michigan Central flier, at a point about two miles east of Decatur. On development the plate showed a blur of 1-32 inch, i. e., the pilot did. I used a Vive extra rapid plate; the focus of the lens was 6 inches; the distance of the engine, the pilot, from the camera, 50 feet; the length of exposure, 1-100 of one second; camera was placed at an angle of 15 deg. with the track. What was the speed of the train? The camera was a Vive, 4 1/4 x 4 1/4, meniscus lens. A. The solution of your problem of the speed of the train is not difficult, at least so far as a sufficiently close approximation is concerned. Start with the fact that the image of the pilot moved 1-32 inch during exposure. Since the lens is 6-inch focus and the pilot is 50 feet away, the pilot moved across the line drawn through the center of the lens, 100 times 1-32 inch, or 3.125 inches, since 50 feet is 100 times 6 inches. And since the camera made an angle of 15 deg. with the track, we must divide the 3.125 inches by the sine of 15 deg. to find the distance the pilot moved during the exposure. This gives 12.07 inches as the distance the train moved in the time of exposure, or 1-100 second. In one second it moved 1,207 inches, or 100 feet 7 inches. This is a speed of somewhat over 71 miles per hour. As we said above, this is an approximate solution, but still not far from the result which an exact solution would give.

(11063) J. S. N. asks: Will you kindly answer in your column of Notes and Queries the inclosed questions relative to Roman computation? I suppose the matter is simple enough, but I have never come across any work explaining it, nor any person whom I have asked who could throw any light on the subject. A. Very little is known concerning the method by which the Romans used their very inconvenient notation for performing the ordinary calculations. They are supposed to have used the abacus for all except the most simple problems. This instrument is in common use now by all Chinamen, and it is not difficult for any one to see it used wherever these men may be found. A description of the abacus may be had from any encyclopedia. There was a rod for each denomination of numbers to millions, seven rods each carrying five balls. Another set of short rods corresponded to these, and had one ball sliding on each. They could thus count by fives and carry by tens. Other rods supplied their need for calculating ounces. Further than this their business did not require them to go; they never needed to divide the distance of the sun by the velocity of light. They died in total darkness in regard to both of these data of the universe. As we said at the outset, we do not know the detail of the method by which the Romans made their calculations. Their mode of writing numbers was not like ours by placing like denominations in the same column, but each letter had its significance, and each number could be added by itself on the abacus, since each rod meant a denomination.

(11064) W. D. W. says: Will you be kind enough to answer the following questions for one who is anxious to know and who has the greatest respect for your opinion on scientific matters? 1. Will electric wires, furnishing current for arc lights coming in contact with street trees, injure them, that is, when the insulating covering has worn off from rubbing against the branches of the tree? One of the tree and park commission of this city (Columbia, S. C.), a college professor and a very intelligent gentleman, insists that the electricity, that is, all that is taken by the tree in wet weather, will do no harm, while I hold to the opinion that it will ultimately kill it, and I wish to know which one of us is wrong. A. We have found by experience that leakage from electric arc light wires does injure the limbs of trees, particularly when the difference of potential is very great, although we do not believe it would kill the tree unless it was very young. 2. When a tree has been killed by escaping electricity, how long a time should elapse, in case the leak be located and stopped, before it will be safe to put another tree in its place? A. We see no reason why another tree cannot be put in at once if the ground has been removed. 3. Some very large oaks that are exposed to the smoke from the railroad workshops have died very recently, and I am anxious to know if the smoke is responsible for their dying. The shops have been there

for a long time, and it seems that if the smoke is the sole cause the trees ought to have died long before this time. It may be possible, however, that loss of vitality on account of age may be partly responsible for their dying. A. If the trees are very close to the top of the smoke-stacks, we have no doubt that the trees have lost some vitality on account of it, as the products of combustion are very destructive to vegetable life, but the trees would have to be under the direct influence of the smoke.

(11065) C. D. asks: 1. What point below the freezing point do air, hydrogen, nitrogen, oxygen, become liquid? A. These temperature points are very nearly as follows in Fahr. degrees, below zero: Air, 312; hydrogen, 422; nitrogen, 317; oxygen, 297. 2. Please give me the address of a reliable company that sells chemicals and chemical apparatus. A. You had better deal with a firm in the city near your home than buy at a distance and pay transportation charges. Our advertising columns very often contain the advertisements of these dealers. We do not advertise dealers in the Notes and Queries column. 3. Where can I get some books on argon, helium, neon, krypton, and xenon, and give me the prices of them? A. We can send you many valuable papers on the rare gases of the atmosphere which have appeared in the SUPPLEMENT. Among them are argon, Nos. 1000, 1001, 1002, and others, price ten cents each; helium, Nos. 1056, 1057, price ten cents each. 4. What kind of chemical books, as organic chemistry, etc., so I can find liquid formene? What is formene? A. Formene is a tetrachloride of carbon CCl4. Its preparation can be found in the Dispensary. Its properties are those of an anesthetic, similar to those of chloroform, soothing the pain of neuralgia and even causing insensibility. As it has been the cause of death also, it is not used by physicians. It is not a substance for an amateur to meddle with. 5. What are the uses of liquid air? A. At present liquid air is not put to any commercial use.

NEW BOOKS, ETC.

ANIMAL ROMANCES. By Graham Renshaw, M.B., F.Z.S. London: Sheratt & Hughes Co., 1908. 8vo.; 204 pp. Price, \$3.

The book is illustrated by a number of most interesting half-tones showing some interesting beasts of Africa. One view of giraffes is most entertaining. The author has written a number of books on natural history and the present volume is a worthy successor to "Natural History Essays," "More Natural History Essays," "Final Natural History Essays."

DOCUMENTARY SOURCE BOOK OF AMERICAN HISTORY. 1606-1898. Edited with notes by William Macdonald. New York: The Macmillan Company, 1908. 12mo.; 116 pp. Price, \$1.75.

The present volume has been prepared in response to a request frequently made by teachers who have used the author's "Select Charters," "Select Documents," and "Select Statutes," particularly designed for the course of instruction of an elementary or comprehensive character, all of which covers the colonial and the constitutional periods of American history in a single year. The book is filled with vitally important documents dealing with American history, such as the Navigation Act, the charters of various States, the Treaty of Paris, the Sugar Act, the Declaration of Independence, the Missouri Compromise, the Kansas-Nebraska Act, the Dred Scott Decision, the Civil Service Act. In all, there are 187 documents.

THE GARDENS OF ENGLAND IN THE MIDLAND AND EASTERN COUNTIES. Edited by Charles Holme, London and New York: John Lane Company, 1908. 4to.; 136 plates, 8 in color. Price, \$3.50, postage 35 cents.

The publications of "The Studio" are noted for their sumptuousness, and the present volume is no disappointment. The illustrations are beautifully chosen and finely executed, the color plates being very remarkable productions. They are reproductions of water colors. The stately homes of England offer a never-failing field for the artist photographer. The text, which occupies some thirty-seven pages, is excellent.

AIR LIQUIDE, OXYGENE, AZOTE. Par Georges Claude, laureat de l'Institut. Préface de M. d'Arsonval, membre de l'Institut. Paris: H. Dunod et E. Pinat, 1908. 8vo.; 400 pages, 149 figures. Price, \$3.00.

This work comprises within its scope all the phases of its subject. It is divided into four parts. The first is devoted to the principles of the liquefaction of gases, with the history of the early experiments. The second part is upon the industrial liquefaction of the air, with the necessary discussion of the principles involved and the demonstration of the results which can be expected. The completeness of the work may be seen in the fact that it includes the American machine of J. F. Place, which was introduced to the public in the spring of 1908. The third part contains the many curious experiments which illustrate the wonderful phenomena of the realm of the absolute zero. The last part is devoted to that most important topic, the separation from each other of the gases of the air. It is in this part that the highest practical interest is centered, since it

has become probable that liquid air will find its chief commercial value as a source of pure oxygen and nitrogen for manufacturing purposes, and not as a source of power or as a refrigerating agent. To all the departments of its subject the book is a valuable contribution.

THE COMING SCIENCE. By Hereward Carrington. With an Introduction by James H. Hyslop, Ph.D., LL.D. Boston: Small, Maynard & Co., 1908. 16mo.; 393 pages. Price, \$1.50.

In presenting this work to the public the author must not be understood as indorsing or even as accepting all the views and theories that are advanced from time to time throughout the book. He offers these tentatively and merely as possible explanations for facts that, on the strength of existing testimony, he has assumed to be established. There are eighteen chapters, among which are "The Problems of Hypnotism"; "The Problems of Telepathy"; "The Problem of Sleep and Dreams"; "Modern Spiritualism"; "The Case of Mrs. Piper"; "The Nature of Apparitions"; "Experiments in Weighing the Soul"; "Premonitions." The book is arousing considerable attention.

INDEX OF INVENTIONS

For which Letters Patent of the United States were Issued for the Week Ending December 15, 1908, AND EACH BEARING THAT DATE [See note at end of list about copies of these patents.]

Table listing inventions with patent numbers and names of inventors. Includes items like Acid, acyl derivative of para-aminophenylarsinic, Ehrlich & Berthelm; Advertising character, L. H. Sternberg; Air pipe automatic coupling, C. W. Sheeler; Air ship, dirigible, R. C. White; Alarm signal, T. N. Burke; Amusement apparatus, McDonagh & Reynolds; Automobile antiskidding shoe, G. W. Constable; Axle lubricator, D. H. Barker; Bag holder, T. D. Hall; Bale tie, Trauman & Holmes; Balling and other press, H. L. Roberts; Barrel or keg tap bushing, Fitzgerald & Sutton; Barrel trussing machine, horizontal, E. F. Beugler; Battleship protection by means of concrete, L. d'Adda; Bearing, ball, W. E. Cane; Bearing, journal, L. H. Hartmann; Beef truck, cradle, C. A. Parkerson, Jr.; Beer cooler, F. G. Engel; Belt, J. F. Peterson; Belt attachment, C. E. Smith, reissue; Belt drive mechanism, J. F. Harrison; Berry holder, W. A. Day; Binder, loose leaf, J. C. Dawson; Biscuit, J. P. E. Heintz; Blast furnace, J. E. Johnson, Jr.; Block, see Pulley block; Boat, J. H. May; Boat catamaran power, Lane & Mathews; Boat drafting device, F. R. Toreson; Boat propelling means, W. H. Engle; Boat propelling mechanism, A. G. Wilkins; Bobbin stripper, T. L. Camp; Boiler baffle plate, water tube, J. B. Archer; Boiler cleaner, Nicholson & Smith; Boiler flue work, apparatus for, J. W. Faessler; Boilers, means for heating the feed water of, J. Fournia, reissue; Bolt, expansion, C. J. Clements; Book, detachable leaf check and pass, H. F. Johnson; Books, manufacture of scrap and other, P. A. Kehoe; Bottles, brush for washing, C. K. Volckening; Bottles, jars, or like receptacles, cap or closure for, C. Hammer; Box covering machine, E. J. Gersdorf; Box fastener, R. C. McNutt; Box lid, journal, A. Christianson; Box making machines, feed device for flexible, E. G. Stauder; Box sealing device, E. M. Clerke; Brake head, J. W. Edean; Breach protected, E. L. Hann; Brushes, making dynamo, G. Preuss; Builder's bracket, E. G. Day; Button, push, H. Wilhelm; Cable grip, automatic, C. H. Starbird; Calendar, C. F. Merrill; Can holder, H. Grenon; Can tops and labeling the same, machine for making, C. A. Myers; Canning apparatus, N. W. Tharp; Candy package, A. H. Schopf; Capsule filler, P. H. Brown; Car brake, J. G. Kerr; Car coupling, C. Dietz; Car door, hopper, Irwin & Tesseyman; Car doors, operating device for dump, F. L. Irwin; Car draft structure and draft beam cap, T. L. McKeen; Car, dumping, E. Ullmann; Car fender, G. Whitaker; Car mover, E. E. Chapman; Car pneumatic safety appliance, A. J. Thornley; Car stake, A. B. Little; Car vestibule curtain, H. H. Schroyer; Carbureter, M. F. McCarthy; Carbureter, Winton & Anderson; Card, scoring, F. F. Schweda; Cards or analogous articles, display holder for, J. H. Kevoorkian; Carding machine, Bates & Robinson; Carriage runner attachment, baby, O. Fyling; Carton, L. H. Peltason; Cash register, E. Van Camp; Casting, preparing magnesium and alloys thereof for, P. Rakowicz; Cattle guard, Howery & Clark; Chain, S. B. Minnich; Chain fastening, E. A. Cox; Change handler, A. I. Tope; Chimney, J. V. Boland; Chimney cowl, O. H. Rotermundt; Chuck, balance, Key & Tessmer; Chuck, drill, R. M. Russell; Cigar box, Kronk & Gold; Cigar holder, Galatian & Allen; Circuit breaker insulator, L. L. Elden; Clasp, F. L. Beymer; Clocks and watches, electrical apparatus for timing, W. E. Porter; Clothes drier, W. H. Tidland.

Table listing inventions with patent numbers and names of inventors. Includes items like Clothes hanger, W. J. Thompson; Clothes line prop, I. P. Steed; Clothes line sheave, C. Bourque; Clothes-pin bag, slidable and collapsible, C. E. Hinman; Clutch, combined friction and jaw, C. S. Hook; Clutch for hoisting drums, friction, F. N. Whitcomb; Clutch operating mechanism, H. L. Turney; Coal, vertical retort for the distillation of, Woodall & Duckham; Cock, ball, G. A. Soderlund; Coin-controlled apparatus, J. L. Simmons; Collar and button box, combined, O. A. Lehman; Collar, double, M. C. Lonice; Collar pad, horse, H. E. Traub; Column forming machine, A. McKenzie; Compound engine, J. E. J. Goodlett; Compressor regulator, air, G. W. Hunneyman; Concrete railway sleeper, reinforced, M. Brukner; Conductor strainer, E. R. Stasch; Conductors, automatic take-up for flexible, J. Engb; Controller regulator, C. P. Ebersole; Conveyer, C. D. Seeberger; Conveying apparatus, R. Blum; Cooking utensil, Mazza & Daly; Cooler, see Water cooler; Cooler, Cartwright & Martin; Cooling box, adjustable, Morse & Lucas; Corn planter, E. Blaney; Cotton chopper, D. N. Blackwell; Coupling centering and draft rigging device, W. R. Matthews; Crusher and pulverizer, rock, W. H. Fulcher; Crushing mill, T. L. & T. J. Sturtevant; Crutch, wheeled, J. W. Adair; Cuff, R. J. Kerrigan; Cuff holder, W. Beinhoff; Curtain drying and stretching frame, lace, G. F. Hullings, reissue; Curtain fixture, Coman & Beaudoin; Curtain pole and shade fixture, T. Walsh; Curtain stretcher, lace, W. F. Moyers; Cushion, pneumatic, V. H. Podstata; Cutter head, W. W. Philbrick; Cycle saddle clamp, F. Welhu; Damper regulator, W. D. Luce; Dental instrument, R. T. Burnley; Dental plate suction device, G. S. Whitaker; Dental tool holder, C. B. Gehring; Dish bar, Lillibridge; Display rack, E. B. Weston; Ditching machine, W. Krueger; Ditching wheel, A. Miller; Doll knee joint, G. Scherf; Door bolt, safety, D. S. Welch; Door check, J. P. Dengler; Door check and lock, O. Pearson; Draft equalizer, H. H. Dunning; Draft rigging, A. C. Mather; Draw bar, slack adjusting, E. Ryan; Drawing board attachment, A. J. Bechtold, Jr.; Dress shield, W. H. Simmons; Drop head table and cabinet, L. Kiesler; Eaves trough cap, Robertson & Shiley; Election booth, G. A. Goben; Electric controller, C. L. Taylor; Electric furnace, K. Birkeland; Electric switch, push-button, J. G. Peterson; Electric switch receptacle, J. G. Peterson; Electric time switch, Nolsom & Lindewald; Electrical heating apparatus, C. D. Babcock; Enamel ware, E. D. Holley; Engine cylinder lubricating device, gas, O. Grimm; Engine governing mechanism, explosive, J. W. Smith; Engine ignition timer, internal combustion, Mason & Sintz; Engine starter, motor car, W. Floyd; Engine valve mechanism, four-stroke explosive, H. Pieper; Engines and threshing machine means for coupling traction, F. W. Jolitz; Engines, apparatus for supplying fuel to gas, S. R. Du Brie; Engines, carburetor for explosive, E. F. Abernethy; Engines with four cylinders, starting device for explosion, H. Saurer; Envelop, S. J. Stephens; Envelop, safety, S. Horst; Eraser cleaner, blackboard, T. Adams; Ester, diaminoazobenzene acid alkamin, A. Einhorn; Evaporator, O. Fallor; Evaporator or heater, vacuum, J. E. & F. M. Dunn; Exerciser, A. Limoges; Exerciser, physical, J. P. C. Winship; Explosive, safety, N. Ceipen; Eyeglass case covering machine, A. Axell; Eyeglass cases, machine for covering, F. A. Tibbals; Fabrics, apparatus for stretching portions of, W. H. & C. H. Mitchell; Fair lead, E. L. Horton; Fare and ticket receptacle, portable, E. J. Vargyas; Faucet, self closing, Stevens & Cordley; Feed bag, A. Gaul, Jr.; Feed bag, H. Shoemaker; Fence building machine, wire, M. A. Moser; Fence compensator, wire, D. L. Mullinix; Fence post, H. F. Gebant; Fence reel, wire, S. Leigh; Fender, see Car fender; Filing device, vertical, E. K. Sumnerwell; Film handling device, T. S. Graves; Fire damp, preventing the liberation of, A. von Groling; Fire extinguisher, chemical, H. A. Giske; Firearm sight, A. Swasey; Fish bait, J. B. Fischer; Fish hook, M. Greer; Flag ring, H. F. Schwartz; Floor dressing machine, Kraemer & Child; Flue cutter, J. W. Faessler; Fluid pressure engine, W. T. Lewis; Fly catcher, F. Korndorfer; Fly paper holder, S. F. Monell; Fly paper holder, J. O. Forker; Fly trap, C. Roberts; Folding machine, G. Klein; Friction coupling and brake, K. Maybach; Fruit grader, H. A. Beekhuis; Fruit jar, G. H. Riecke; Furnace grate, J. D. Savery; Furnace regulator, J. Watson; Furnaces, apparatus for handling matte and slag of copper blast, G. K. Fischer; Furniture, knockdown article of, P. Morrison; Furniture support, E. Hackh; Garment, W. T. Newman; Garment, F. G. Rich; Gas machine, Schmitt & Neumann; Gas producer, J. Malý; Gas, producing, C. J. Greenstreet; Gas producing apparatus, F. E. Fink; Gas regulator, O. W. Lutz; Gas retorts, centrifugal machine for feeding, C. Eittle; Gases, apparatus for the analysis of, J. A. Caldwell; Gasket, J. C. White; Gasoline engine, C. S. Cole; Gate, J. J. Carrigan; Gear, multiple friction transmission, W. O. & J. D. Worth; Gear, running, B. W. Berry; Gear, speed change, G. O. Leopold; Gearing, A. Liese; Gearing, apparatus for and method of manufacturing wire, Speer & Taylor; Gloves, C. Bernard; Gocart, collapsible, Fay & Hopkins; Graining machine, A. H. Sherwood; Grappling device, H. L. Ingalsbe; Grate, F. Frechette; Grate, E. L. Long; Grate bar and fuel saver, J. M. Fleming; Guide, J. R. Mitchell; Gun control, electrically operated, J. B. Ryan.

Guns, adjustable tripod stand or mounting for automatic, Dawson & Buckham..... 906,511

Guns, indicating and recording the aiming of, N. Fogolski..... 906,924

Gymnasium apparatus, Medart..... 907,075

Gyrating machine, self-balancing, G. W. & F. D. Combs, reissue..... 12,894

Hair roll, M. B. Hammond..... 906,795

Hand motor, R. H. Bowman..... 906,685

Harness, G. K. Wenig..... 906,973

Harness attachment, E. W. Hargiss..... 907,042

Harness check, W. C. & H. A. Mitchell..... 906,907

Harrow, disk, W. H. Cole..... 906,692

Harvester, corn, L. Gasser..... 906,868

Harvester, fruit, G. Hensley..... 906,523

Hasp fastener, E. F. Hulbert..... 906,803

Hat hook, S. M. Lawson..... 906,537

Hay feeding apparatus, W. T. & J. O. Wise..... 906,670

Hay rake, folding sulky, W. S. Clark..... 906,770

Heat controlling device, W. M. Fulton..... 906,700

Heat regulator, automatic, E. N. Farner..... 906,698

Heating and ventilating system, D. D. Harr..... 907,044

Heating system, E. H. Gold..... 907,033

Hide tanning compound, G. W. Langley..... 907,069

Hinge joint, R. D. Jones, Jr..... 906,892

Hoist, Sohn & Gonder..... 906,951

Hoisting device, A. H. Neiler..... 906,913

Hoisting mechanism, E. S. Reid..... 906,561

Hose nozzle, T. Ford..... 907,025

Humidor, N. G. Stark..... 906,955

Hydrant, F. S. Seagrave..... 906,944

Hydrocarbon burner, E. P. Harms..... 907,043

Ice cream and other matter, apparatus for preserving, C. O. Trowbridge..... 907,099

Ice cream packer, E. C. A. Johnson..... 906,889

Incubator heater, P. M. Wickstrum..... 906,843

Indicator, H. M. Bell..... 906,679

Injector, S. I. Kneass..... 906,723

Insulator pin, C. G. Ette..... 906,737

Ironing board, G. W. & W. Bittle..... 906,503

Ironing machine, A. M. Bell..... 906,606

Jet photometer, L. E. Knott..... 907,057

Jib crane, counterweight, W. Van Wie..... 906,587

Knitting machine stop motion, J. B. Hipwell..... 906,880

Labeling machine, House & Dietz..... 906,631

Ladder, fire escape, H. C. Sponholz..... 906,954

Lamp and lantern, C. Bergener, reissue..... 12,893

Lamp, electrical incandescent, W. Nernst..... 906,550

Lamp extinguisher, automatic, C. Older et al..... 907,089

Lamp for incandescent burners, gas, A. S. Francis..... 906,629

Lamp, hydrocarbon, M. W. Pitner..... 906,922

Land roller, S. T. Ralston..... 906,930

Lantern, O. E. Krebs..... 906,536

Lantern pinion, A. H. Neureuther..... 906,915

Lantern, signal, C. L. Betts..... 906,681

Last, G. G. Schelter..... 906,565

Lathe center, C. H. Lucas..... 907,067

Lavatory, H. M. Weaver..... 906,592

Lavatory plug or stopper, H. M. Weaver..... 906,591

Lawn tennis nets, combined case and post for, L. H. Atwell..... 906,848

Lead traps by hydraulic pressure, apparatus for manufacturing, G. Mereta..... 907,077

Leather substitute, patent, S. Nathan..... 907,087

Lever, F. T. Gracey..... 907,036

Lift safety appliance, W. Farnsworth..... 907,021

Lifter. See Pan lifter.

Liquid carbonating apparatus, H. Pein..... 906,555

Liquid heater, F. Novotny..... 906,653

Liquid venting device, H. Pein..... 906,554

Liquids, apparatus for the sterilization of, H. J. Wessels..... 906,975

Liquors, electrolytic apparatus for use in the manufacture of bleaching, A. Vogelsang..... 906,669

Lifter carrier, F. G. Held..... 906,798

Lock, G. W. Greene..... 907,038

Lock and block signal system, R. J. Hewett..... 906,799

Locomotive boiler washing and filling system, W. White, reissue..... 12,898

Loom filling detecting mechanism, Bounds & Burton..... 906,683

Loom shuttle and filling carrier therefor, W. P. Straw..... 906,748

Lubricant and manufacturing of same, R. H. Hutchinson..... 907,055

Lubricator, G. R. Kennedy..... 906,720

Magnet shield, C. E. F. Ahlm..... 906,599

Mail bag catcher and deliverer, J. B. McMillan..... 906,815

Mail bag catching crane, H. Moshier..... 906,549

Mail delivery, Kerst's, J. A. Wilson..... 906,598

Mailing and advertising card, W. E. Colwell..... 906,774

Manufacturing implement, A. S. Nichols..... 906,651

Massaging implement, G. H. Coates..... 906,772

Measurements, apparatus for taking tailors', F. Goerligk..... 906,524

Mechanical movement, C. S. Shugart..... 906,947

Mechanical operator, selective, E. R. Gill..... 906,523

Medicament, manufacturing a, H. W. Davis..... 906,694

Metal bordered panel for desk furniture, R. F. Croke..... 906,777

Metal burning, J. P. Oramas..... 906,916

Metals, uniting, Holley & Root..... 906,627

Metallic culvert, J. E. Sperry..... 906,953

Metallic oxides, reducing, F. M. Becket..... 906,854

Metallic tie and rail fastener, W. O. Kyle..... 906,900

Milk, cream, and other liquids, purifying, W. F. Jensen..... 906,532

Mining, W. G. Anderson..... 906,765

Mixer, A. M. Monday..... 906,908

Mold, L. Townsend..... 906,966

Money cavity, Kerst's, J. A. Wilson..... 906,598

Motor sign, three-position, C. W. Coleman..... 907,108

Musical instrument, stringed, P. L. Cayton..... 906,612

Musical instruments, device for use in tuning, N. Bryant..... 906,608

Musical instruments, tempo regulating device for mechanical, J. Samper..... 906,743

Necktie, R. C. Tompkins..... 906,753

Necktie holder, S. K. Walker..... 906,837

Net-tying machine, C. Lie..... 906,728

Nut lock, Martien & Small..... 907,071

Objects, means for moving heavy, F. T. Gracey..... 907,034

Oil burner, W. M. Milburn..... 906,541

Oil heater, H. Dodel..... 906,781

Oil supply apparatus, F. E. Nelson..... 906,735

Operating table, veterinary, K. F. Nodacker..... 906,817

Ore separator, J. G. Kirksey..... 936,535

Ores, desulphuring, R. H. Hubner..... 906,883

Oscillation detector, C. D. Babcock..... 906,991

Oven, V. V. Bolls..... 907,102

Oven, fruit drying, G. E. Link..... 906,639

Overalls or other like garments, antislipping protector for, E. Ankerman..... 907,050

Padlock, S. R. Fraim..... 907,026

Paint and varnish, antifouling, M. Ulrich..... 906,668

Pan handle, detachable, E. Hickey..... 906,801

Pan lifter, C. Anderson..... 906,986

Paper binching strips, holder for roll, E. C. Elder..... 906,518

Paper box blank-making machine, F. E. Davis..... 907,011

Paper-making machine wire guide, H. S. Harcourt..... 906,877

Paper pail, J. N. Davis..... 906,779

Paper vessel, J. N. Davis..... 906,780

Partition construction, fireproof, E. Flagg..... 907,108

Peanut hulling apparatus, seed, W. T. Glover..... 907,031

Penclil, F. Thompson..... 906,962

Penholder, F. P. Pfannenstiel..... 906,558

Perch for chicken roosts, S. S. Thorn..... 906,578

Percolator, J. R. Holley..... 906,629

Photographic shutter, H. A. Byers..... 906,862

Photographs, etc., non-curling adhesive for mounting, N. E. Ankerman..... 906,499

Photographic temporary carrier and gravital feed for, P. V. Welsh..... 906,758

Piano mandolin attachment, P. von Rohl..... 906,662

Picture coloring device, motion, C. N. Marcceau..... 906,813

Pin, J. Chein..... 906,863

Pipe bender, J. M. Levier..... 906,727

Pipe core and making same, C. W. McWane..... 906,912

Pipe coupling, train, Halbrook & Williams..... 906,527

Pipe hanger, Kerst's, J. A. Wilson..... 906,598

Pipe joint, N. Baasbus..... 906,849

Pipe line cleaner, E. R. Reeser..... 906,560

Pipe lines, cleaning, G. F. Whitney..... 906,595

Planing machine attachment, stone, J. R. Donaldson..... 906,782

Plaster board making machine, C. Drill..... 906,619

Plate and pan lifter, M. G. Beasley..... 906,677

Playing ball, J. W. Smith..... 906,664

Plow, K. Stauffer..... 906,967

Plow brace, T. R. Wallis..... 906,838

Light Running Lathes
that are precise to a point of nicety, and of the greatest service in machine shop and tool-room are the faultlessly constructed

Star Automatic Lathes
Finest Foot and Power Screw-Cutting Machines on the market. Write for catalogue "B."

THE SENECA FALLS MFG. CO.
695 Water St., Seneca Falls, N. Y.

Engine and Foot Lathes
MACHINE SHOP OUTFITS, TOOLS AND SUPPLIES. BEST MATERIALS. BEST WORKMANSHIP. CATALOGUE FREE

SEBASTIAN LATHE CO., 120 Culvert St., Cincinnati, O.

Foot and Power Turret Lathes, Planers, Shapers, and Drill Presses.
SHERPARD LATHE CO., 133 W. 2d St. Cincinnati, O.

DO YOU USE GRINDSTONES?
If so we can supply you. All sizes mounted and unmounted, always kept in stock. Remember, we make a specialty of selecting stones for all special purposes. Send for catalogue "L."

The CLEVELAND STONE CO.
2d Floor, Wilshire, Cleveland, O.

METAL POLISHES.—FORMULAS FOR
Putz Pomades, Pastes, Liquids, Powders and soaps for polishing metals, are contained in SCIENTIFIC AMERICAN SUPPLEMENT NOS. 1283, 1288 and 1289. Price 10 cents each from this office and all newsdealers

WORK SHOPS
of Wood and Metal Workers, without steam power, equipped with

BARNES' FOOT POWER MACHINERY
allow lower bids on jobs, and give greater profit on the work. Machines sent on trial if desired. *See also Price.*

W. F. & JOHN BARNES CO.
Established 1872.

1999 RUBY ST. ROCKFORD ILL.

Have You Seen The Perfection Wrench?
The newest and best wrench made. All steel. Great strength. Instantly adjusted. Easily and quickly operated. Positive grip. Immense time, trouble and temper saver. Indispensable to Automobilists. Best "all round" tool ever offered for sale. Must be seen to be appreciated. "You'll want one when you see it." For circular address

THE PERFECTION WRENCH COMPANY
Box 426 G, Port Chester, N. Y.

Pipe Cutting and Threading Machine
For Either Hand or Power

This machine is the regular hand machine supplied with a power base, pinion, countershaft, etc., and can be worked as an ordinary power machine or taken from its base for use as a hand machine. Pipe 1/2 in. to 1 1/2 in. diameter handled easily in small room. Illustrated catalogue—price list free on application.

THE CURTIS & CURTIS CO.
6 Garden St., Bridgeport, Conn. Branch Office, 60 Centre St., N. Y.

POPULAR ELECTRICITY IN PLAIN ENGLISH

A monthly magazine for everybody; non-technical, profusely illustrated, intensely interesting and instructive. Posts you on electricity in all its applications. \$1.00 per year, including an ELECTRIC ENGINE like above illustration; engine will run a long time on one wet or dry battery—1,000 revolutions per minute. A marvel of skilled workmanship. (Cut 1/2 size.) Send for Electrical Premium List.

POPULAR ELECTRICITY PUBLISHING CO.
1200 Monmouth Block CHICAGO, ILL.

Plow colter attachment, A. L. Deane..... 907,013

Plow moldboard, A. A. Elder..... 906,789

Plow, mole, D. W. Evans..... 906,788

Plow wheel adjusting clamp, F. M. Cook..... 906,683

Pneumatic drill, portable, A. P. Strom..... 907,096

Pole, folding, H. T. Ruzlar..... 906,821

Popper or roaster, H. W. Rightmyer..... 906,934

Post. See Fence post.

Potato digger, E. G. Schreiber..... 906,567

Potato digger, M. D. Main..... 906,811

Preheating device, L. Heynemann..... 906,879

Press for sweetmeats, tablets, etc., F. Bauerle..... 906,676

Printing machine, H. A. W. Wood, reissue..... 12,899

Printing machine inking apparatus, M. H. Mann..... 907,070

Printing press, driving mechanism, multi-color, E. E. Babcock..... 906,673

Printing surfaces, bending, B. F. Upham..... 906,584

Projectile, F. E. Clotz..... 906,771

Pruner, T. J. Litzelman..... 907,065

Pruner, hand, T. J. Litzelman..... 907,064

Pulley, J. T. Morrison..... 907,082

Pulley block, J. W. Carlson..... 907,004

Pump and compressor system, combination, W. J. Richards..... 906,659

Pump, multiple impeller, A. E. Guy..... 907,040

Pump, rotary force, C. E. Finkle..... 907,022

Pump, rotary force, R. B. Teichout..... 907,087

Push button switch, G. B. Thomas..... 907,088

Radio-active mass, Loewenthal & Luer..... 907,066

Rail bond, E. H. McHenry..... 907,083

Rail fastening, M. F. Bonzano..... 906,859

Rail joint, J. W. Hawk..... 906,796

Rail joint, T. Heiney..... 907,048

Railway cross-tie, J. O. Hickman..... 906,710

Railway electrical block signaling system, G. H. Brown..... 906,861

Railway frog, B. J. Morgan..... 906,544

Railway safety system, J. Kovacevic..... 906,636

Railway trolley, E. B. Buterbaugh..... 906,610

Ratchet mechanism, I. M. Hackney..... 906,624

Razor safety, F. J. Halbekann..... 906,706

Razor stropping machine, C. E. Dunn..... 907,014

Recorder, passenger, A. G. Grommet..... 906,704

Refrigerating apparatus, J. D. Mayhew..... 906,906

Revolver, C. H. Mann..... 907,069

Ribbon bows or neckties, fastening device for, G. E. Tarnow..... 906,575

Rifle foresight, E. C. Scott..... 906,943

Rivet, B. B. Stimpson..... 906,747

Rock drill, motive fluid operated, C. M. Hampson..... 907,041

Rotary engine, Bower & Bower..... 906,684

Rotary engine, W. W. Wheeler..... 906,759

Rotary engine, J. H. Fitch..... 907,023

Roundabout, Hamilton & Swallender..... 906,625

Rubber heel, A. M. Leighton..... 906,807

Salts, making neutral oxychlorin, L. Ostermann..... 906,918

Sand mold and flask therefor, W. D. Beary Satchels, etc., means for attaching handle to, J. H. Hart..... 907,046

Scale, automatic, J. H. Swihart..... 906,960

Scissors, O. Jensen..... 906,632

Scissors, pocket, W. S. Smith..... 906,950

Scouring apparatus for scouring ceramic wares, Bailey & Wainford..... 906,851

Screen cleaner, automatic, E. S. Bennett..... 906,995

Screw driver, folding, F. G. Benson..... 906,855

Screw fastener, A. C. Chenoweth..... 906,991

Screw, foundry molder's draw, E. Grant..... 906,523

Semaphore, W. P. Hall..... 906,707

Service box, extension, F. M. Jacob..... 906,886

Sewing machine, J. French..... 907,027

Sewing machine embroidering attachment, G. F. Lick..... 906,903

Sewing machine, lock stitch, F. W. Merrick..... 906,730

Sewing machine needle threader, A. Anderson..... 906,985

Shade roll bracket, window, A. S. Wetmore..... 906,840

Shade roller, G. E. Millard..... 906,542

Sheet metal joint, J. E. Miller..... 906,731

Sheet metal, machine for applying solder to, S. A. Baker..... 906,603

Sheet metal, shears for cutting, H. M. Smith..... 906,572

Sheet metal wainscoting, A. W. Edeberg..... 906,784

Shipping and dispensing cabinet, Bayer & Rieck..... 906,500

Shipping crate or coop, W. H. Johnston..... 906,891

Shoe, J. T. Tebbutt..... 906,830

Shoe-backing kit, H. P. Roberts..... 906,742

Shoe tree or former, W. H. Farnham..... 907,020

Shutter lock, window, J. Tischler..... 906,752

Shuttle replenishing mechanism, E. A. Angus..... 906,987

Skate, Quin & Massey..... 906,929

Skate roller, L. Zamboni..... 907,100

Smoke consumer, C. H. Triggs..... 906,967

Snap switch, J. G. Peterson..... 906,738

Sound signal, apparatus for producing a, T. L. Willson..... 906,979

Spari plug, J. L. Brownback..... 907,002

Specific gravity determining apparatus, F. A. Courtois..... 907,107

Spindle upsetting device, S. L. Blake..... 906,997

Spring clevis, E. G. Hines..... 906,712

Sprinkler head, C. Brent..... 907,000

Steel, manufacturing, W. R. Walker..... 906,757

Stitch separating or indenting tool, J. B. Hadaway..... 906,705

Stove fender, E. C. Davidson..... 907,010

Stove, gas, T. Bollin..... 906,996

Stove, hid plate, auxiliary, G. H. Jones..... 906,989

Stove, toy, P. Bear..... 906,769

Stovepipe, C. B. Aycock..... 906,989

Stovepipe support, H. D. Grabel..... 906,870

Stretching device, portable, E. T. Stephens..... 906,828

Stump sawing machine, E. B. Webster..... 906,839

Sulphur burner, G. A. Stebbins..... 906,574

Supporting device, adjustable, L. H. Kennedy..... 906,893

Surfacing machine, pneumatic, G. L. Badger..... 906,850

Surveying instrument base, C. L. Berger..... 906,680

Swing, exercising, F. Medart..... 907,076

Switch. See Electric switch.

Switch alarm, automatic, H. Davis..... 906,778

Syringe, Hill & Farrington..... 906,711

Tab, index, O. J. Deckelmann..... 906,864

Table, J. Rattay..... 906,931

Tag, marking, I. Kaufman..... 906,718

Telegraphic transmitting tapes, perforator for preparing, P. B. Delany..... 906,618

Telephone drop, T. Liddger..... 906,922

Telephone holder, L. S. Halliwell..... 906,874

Telephone system, W. W. Dean..... 906,513

Telephone system, private branch exchange, F. Arens..... 906,602

Thermal protectors, repairing and testing means for contactless, F. B. Cook..... 906,615

Thill coupling, T. W. Dix..... 906,516

Threshers, grain pitching attachment for, N. Glick..... 907,030

Threshing machine concaves, movable support for, O. Olson..... 906,553

Tile, perforator, C. S. & A. C. S. Rue..... 906,582

Tiling, imitation, A. F. Pappin..... 906,654

Tilting chair, C. J. Travers, reissue..... 12,900

Tin scrap, apparatus for detinning, M. Leitch..... 906,726

Tin scrap, detinning, M. Leitch..... 907,061

Tire, F. A. Selberling..... 906,569

Tire manufacturing machine, pneumatic, A. E. Vincent..... 906,588

Tire protector, W. H. Rice..... 906,933

Tire protector, pneumatic, F. L. & C. C. Smith..... 907,093

Tire puncture closer, pneumatic, D. Apstein..... 906,601

Tires, etc., filling for rubber, H. J. John..... 906,633

Tobacco lath holder, L. Anderson..... 906,847

Tobacco receptacle, J. J. Meade..... 906,644

Tonsilotome, R. H. Rice..... 907,090

Tool arbor, shell, E. C. Peck..... 906,656

Tool, portable grooving, slotting, and cutting, H. Koester..... 906,724

Tooth crown or plate and swaging device therefor, P. B. McCullough..... 906,911

Toy, A. Schoenbut..... 907,092

Toy, mechanical, F. Hoffmann..... 906,581

Truck and hanger, J. Smith..... 906,948

Train stopper, automatic, C. D. Tisdale..... 906,582

Transportation system, W. C. Carr..... 906,689

Tray and bag, combined extension, Schweitzer & Labadie..... 906,568

Trench excavator, G. W. Parsons..... 906,655

Trolley, C. Olberg..... 906,552

Trolley, Bauer & Bauer..... 906,994

Trolley pole retrieving mechanism, M. L. Addington..... 906,984

Truck, F. T. Gracey..... 907,085

The Automobile Number of the Scientific American
Will issue on January 16, 1909

THIS YEAR WE HAVE DONE SOMETHING ENTIRELY NEW

WE called on 1200 manufacturers of automobiles and accessories for suggestions. The result was eye-opening. For days and days suggestions came in, most of them illuminating, helpful, and instructive. We read over every one of those letters and made up our minds to use each in some way. We classified them carefully and turned them over to a corps of expert writers on automobiles, with instructions to EMBODY THESE IDEAS IN THE BEST SERIES OF PRACTICAL ARTICLES AND SHORT MEATY NOTES that ever appeared in any one issue of a magazine.

Among the articles will be one on the commercial truck and delivery wagon. It tells just what the commercial self-propelled vehicle is capable of doing, compared with the horse-drawn vehicle of the same type.

The average automobilist is not an engineer. When his machine stops, he is all but helpless. Many of the 1200 thought it would be an act of mercy to help him out. Mr. Roger Whitman, technical director of the New York School of Automobile Engineers, has prepared a "TROUBLE CHART," which a man can carry in his hat, if need be, and consult if he finds himself in mechanical straits. A glance at that chart will tell any intelligent man, woman, or child how to locate a defect and what to do if a car refuses to run.

Magneto Ignition, because it is comparatively new, is a subject on which the automobile user needs enlightenment. Just what magneto ignition is, how it compares with coil ignition, and the comparative advantages of high and low tension, are ably explained in a lucid article.

The Two-cycle Engine is another innovation which ought to be dealt with in the opinion of the trade. Mr. E. W. Roberts, a well-known authority on the subject, has prepared an article which sets forth simply and accurately what the two-cycle engine is, and what it will do to simplify and improve the automobile.

Tires are found to demand more in the way of repair and renewals than any other part of the car. A tire expert has prepared an article, which the tire manufacturer ought to welcome, simply because it informs the chauffeur what he ought to do and what he ought not to do, and places the blame for much tire trouble where it properly belongs—on the man who drives the car. We think we have succeeded in explaining some of the mysteries of tire construction, and that we have laid a heavy finger on the cause of the trouble.

"Lubricants and Lubrication" is made the subject of some straight talk by Mr. Hanauer, whose chief business in life at present is to lecture on oil and oil devices at the New York School of Automobile Engineers. The driver of a car is set right on the subject of lubricants, and informed what lubricant to use for the various parts of his car. Mr. Hanauer explains all this clearly. What is more, he gives a few simple tests which will indicate whether the oils are what they purport to be.

Repairs are charged for at piratical prices. Automobile manufacturers rail at the garage keeper, because he is not fair to their cars. He puts them in a bad light. No manufacturer cares to learn how many dollars his car cost in repairs, particularly if most of the repairs are easily made. So we intend to publish an article "Making Your Own Repairs," which will pluck out a painful thorn and make the owner of a car at least partly independent of the exorbitant garage man.

There will be a page full of novelties—short, illustrated articles about clever automobile inventions that save time and labor. Many of them will give the reader a little thrill of mechanical pleasure to learn that such simple—we might almost say obvious—devices are conceived and manufactured. Every one of them is a mechanical short cut.

The number will contain about 40 pages and will have a striking colored cover. The price will remain the same—10 cents.

MUNN & COMPANY 361 Broadway, New York

Classified Advertisements

Advertising in this column is 75 cents a line. No less than four nor more than ten lines accepted. Count seven words to the line. All orders must be accompanied by a remittance. Further information sent on request.

MUNN & CO.

BUSINESS OPPORTUNITIES.

TO THE MAN WITH A STEADY JOB.—I can add to your salary \$5.00 or \$15 each month, whichever you may select. Write me today. E. M. Nolen, Manager, Room 833, 151 Wabash Ave., Chicago.

Inquiry No. 8687.—Wanted to buy motor plows.

ANNOUNCEMENT.—Mr. Louis M. Fisher, with A. G. Hyde & Sons, the celebrated "Hydegrade" concern, of 361 Broadway, New York, has purchased a one-half interest in a patent fire escape, No. 853,210, and will immediately organize a company to place this wonderful "life saver" on the market. Prospective investors who might wish to become interested can communicate with Louis M. Fisher at above address.

PATENTS FOR SALE.

NECK YOKE CRENTER.—Patent No. 904,934. An improvement making them absolutely safe, frictionless and practically noiseless and no larger than at present. Inexpensive to manufacture. Will sell outright or part cash and royalty. Howard Bromley Milford, Del.

Inquiry No. 8735.—For parties making a still for the purpose of extracting alcohol from saw-dust.

FOR SALE.—Patent No. 904,742, November 24, 1908, to hold a lady's skirt while she is in the shower or in slippy weather. Can be made good, see reasonable and show good profit. Address, H. H. West, 149 Shawnee Ave., Plymouth, Pa.

Inquiry No. 8779.—For parties manufacturing gas, gasoline, steam engines and boilers; also packing and mineral wool, steam supplies, iron and lead pipe, power transmission machinery and steam fitters' tools.

I HAVE THE ONLY ADJUSTABLE WEDGE FOR axes and hammers that will not slip out of the handle. Patented Nov. 24, 1908. Need partner with capital. Will sell. Address, J. W. Hair, Calexico, California.

Inquiry No. 8847.—Wanted laundry tubs.

FOREIGN PATENTS for meritorious and valuable inventions negotiated upon a contingent basis. Absolutely no fees accepted. References given and required. L. Henry, 141 Broadway, New York.

OUTRIGHT OR ROYALTY. No. 892,794.—Guard attachment for sewing machines. Only guard which entirely shields fabric from driving mechanism of machine. Address Miss E. Bailey, Fardoche, Louisiana.

Inquiry No. 8852.—Wanted to have made a concave brass or copper reflector with focus of four or five feet.

HELP WANTED.

LOCAL REPRESENTATIVE WANTED.—Splendid income assured right man to act as our representative after learning our business thoroughly by mail. Former experience unnecessary. All we require is honesty, ability, ambition, and willingness to learn a lucrative business. No soliciting or traveling. This is an exceptional opportunity for a man in your section to get into a big paying business without capital and become independent for life. Write at once for full particulars. Address The National Co-operative Real Estate Company, Dept. 378, Washington, D. C.

Inquiry No. 8859.—Wanted to buy steel gray paint suitable for gasoline engines.

WANTED: A PARTNER with capital to help develop and manufacture a patent propelling device for boats and vessels. Address Capital, Box 773, New York.

Inquiry No. 8860.—Wanted to buy machinery for grinding, washing and drying gum chicle.

MOTION PICTURES.

THE MOVING PICTURE WORLD, weekly, 10 cents per copy; yearly subscription, \$2. The only paper devoted to the moving picture, illustrated songs and lantern lecture field. Moving Picture World, Box 450, N. Y.

Inquiry No. 8863.—Wanted to buy machine to separate pecan nuts into sizes and dust the dirt off.

LISTS OF MANUFACTURERS.

COMPLETE LISTS of manufacturers in all lines supplied at short notice at moderate rates. Small and special lists ordered to order at various prices. Estimates should be obtained in advance. Address Munn & Co., List Department, Box 773, New York.

Inquiry No. 8868.—Wanted to buy nickeloid for buttons.

A LIST OF 1500 mining and consulting engineers on cards. A very valuable list for circularizing, etc. Price \$15.00. Address Munn & Co., List Department, Box 773, New York.

Inquiry No. 8869.—Wanted to buy straw making machinery.

MISCELLANEOUS.

UNITARIAN LITERATURE, including sermons and weekly publications, sent free on application to Miss Peck, 106 George Street, Providence, R. I.

Inquiry No. 8871.—Wanted to buy chimneyless kerosene burners.

Inquiry No. 8872.—Wanted to buy a ball nozzle pump.

Inquiry No. 8874.—For manufacturers of importers of metal known as "Kaiserium."

Inquiry No. 8877.—For manufacturers of convex glass for pictures.

Inquiry No. 8878.—For factory making paper out of peat.

Inquiry No. 8879.—For the manufacturers of steam air pumps such as are used on the Conrad steam cars.

Inquiry No. 8880.—For manufacturers of portable shower baths.

Inquiry No. 8884.—Wanted to buy second-hand "Ganometer Multigraph."

Inquiry No. 8885.—For manufacturers of the "Mysterious Ball" like that of Mr. Lepore's—a man in a ball.

Inquiry No. 8886.—For makers of bean harvestor machines.

Inquiry No. 8887.—For makers of sorghum mills and evaporators.

Inquiry No. 8889.—Wanted to buy a machine which breaks and divides apricot stones.

Inquiry No. 8890.—For manufacturers of a milking machine.

Inquiry No. 8891.—For manufacturers of a patent vise with an attachment for boring small holes.

Inquiry No. 8893.—Wanted to buy a second-hand adding machine.

Inquiry No. 8894.—For manufacturers of an automatic camera for making photographs on pin trays, etc.

Inquiry No. 8896.—For the manufacturers of earthenware vessels.

Inquiry No. 8897.—For the manufacturers of the "Lid on" can opener.

Inquiry No. 8898.—For manufacturers of kites.

Inquiry No. 8899.—For manufacturers of steel balls used for cutting sapphires or jewelry and also corn crisp used in cleaning and polishing sapphires.

Inquiry No. 8900.—For the address of Electric Service Supplies Co.

Inquiry No. 8901.—For the address of the Electro-Manufacturing Co.

Inquiry No. 8902.—For the manufacturers of an axle grease known as "Ironsides."

Inquiry No. 8903.—For firms dealing in motor cars to suit Indian climate.

Inquiry No. 8904.—Wanted to buy new or second hand machinery for making "bow type," mouse and rat trap springs and wire parts, single machine or full outfit.

Inquiry No. 8906.—For the address where Benz Gasoline Engine is built.

Inquiry No. 8907.—For address of New England Coil Winding Co.

Inquiry No. 8908.—For a dealer in tapes and cords for Venetian blinds.

Inquiry No. 8909.—For a machine to paint shade or blind rollers.

Inquiry No. 8910.—Wanted to buy a device for mending tin-ware without soldering.

Inquiry No. 8911.—Wanted to buy steamfitter's tools and screw-cutting lathes.

Inquiry No. 8912.—Wanted to buy an apparatus for counting currency of different denominations.

Inquiry No. 8913.—Wanted to buy machinery for shelling castor beans.

Inquiry No. 8914.—Wanted to buy a kettle without a bail but has a handle on the lid and clasps on the side to hold the lid. The kettle to be about 5 1/2 inches high and 7 inches in diameter.

Inquiry No. 8915.—For parties who sell plans and specifications for building ice boats.

Inquiry No. 8916.—Wanted to buy a shoe-shiner that can be attached to a wall with a last to fit any man's shoe

Truck bolster side bearing, M. Carr..... 906,005

Truck, saw, H. G. Hoovestol..... 906,714

Trunk rope, G. H. Barnum..... 906,853

Tube and rod clamp, A. Burkholder..... 906,505

Tube cleaner, boiler, A. F. Krause..... 906,898

Tube expander and cutter, combined, F. M. Hawkins..... 906,797

Tube heading machine, H. C. Hunter..... 906,885

Tubular articles, machine for drawing, J. H. Harvey..... 906,878

Tunneling machine, J. Retallack..... 906,741

Turbine elastic fluid, B. Ljungstrom..... 906,640

Typewriter, N. L. Anderson..... 906,600

Typewriter carriage return device, H. G. Mills..... 907,079

Typewriting machine, H. L. Wagner..... 906,589

Typewriting machine, W. C. Farnum..... 906,699

Typewriting machine, C. E. Smith..... 906,746

Umbrella handle, E. Herold..... 907,049

Updraft furnace, O. D. Orvis..... 906,737

Valve, H. H. Cramer..... 907,009

Valve, automatic, J. M. G. Beattie..... 906,778

Valve, automatic expansion, G. P. Carroll..... 906,508

Valve, automatic safety gas, W. Bowman..... 907,103

Valve, elastic water, G. P. Carroll..... 906,509

Valve, gas, G. F. Barnard..... 906,852

Valve lever mechanism, throttle, J. F. Murphy..... 906,647

Valves of an air-brake system from the engine, means for operating the retaining, H. P. Zackey..... 906,764

Vegetable peeling and washing machine, S. D. Hyet..... 906,529

Vehicle gear, motor, R. A. Rose..... 906,936

Vehicle, motor, B. Brower..... 907,104

Vehicle speed governing device, motor, R. Huff..... 906,884

Vehicle steering device, motor, J. S. Clarke..... 907,105

Vehicle tongue lock, W. N. Goodwin..... 906,525

Vehicle wheel tire, E. Kempshall..... 906,804

Vending machine, A. Towers..... 906,696

Vessel propelling means, W. T. Nasellus..... 907,086

Vessels, means for raising, sunken, N. Jelpo..... 906,716

Vise head, W. E. Canedy..... 906,507

Voting machine, C. E. Spading..... 906,826

Vulcanizer, F. C. Perkins..... 906,556

Wagon brake lever adjustment, J. H. Huddle..... 907,053

Washbasin, folding, J. G. Bailey..... 906,992

Washing machine, W. S. Nicolson..... 906,816

Watch bow, C. W. W. von Tiedemann..... 906,965

Watches and clocks, electrical apparatus for timing, W. E. Porter..... 906,927

Water alarm, shoal, P. McCarthy..... 906,949

Water closet seat, D. W. McNeill..... 906,734

Water cooler, D. Howarth..... 907,052

Water gage, W. Nelson..... 906,736

Water wheel, A. Tschirgi..... 906,754

Weather strip, F. R. Vordermark..... 906,756

Weighing machine, coin controlled, F. Verplast..... 906,755

Weighing machine or weigh bridge, automatic indicator, H. Pooley..... 906,657

Well blower, J. H. McEvoy..... 906,733

Wheel. See Ditching wheel..... 906,733

Wheel elastic tire, Umlauf & Bohm..... 906,834

Wheel tire, elastic, C. King..... 906,805

Whip socket, B. O. Nelson..... 906,549

Whistle, White & Hof..... 906,594

Window operating apparatus, W. B. Strong..... 906,749

Window platform, S. Pongo..... 906,925

Window screen, J. M. Nelson..... 906,914

Wire basket, A. Kaspar..... 906,834

Wire furniture, W. H. Thomson..... 906,577

Wire lever stopper, W. Ortmann..... 906,817

Wire looper, H. W. Stone..... 907,035

Wire stretcher, Todd & Harrison..... 906,583

Wire stretcher, C. G. Schwarz..... 906,942

Wrench, H. Christopherson..... 906,614

Wrench, Davis & Burrows..... 906,695

Wrench, P. Woodhead..... 906,982

Wrench, E. H. G. Brinser..... 907,001

Wringer, A. Liese..... 906,904

Writing machine numbering device, Jarvis & Enyard..... 906,715

DESIGNS.

Caskets, coffins, or similar articles, name block or saddle for, C. F. Wetmore..... 39,691

Coaster brake hub, A. J. Musselman..... 39,692

Key blank, A. C. Jackson..... 39,689

Medicine dropper and bottle stopper, O. F. Hall..... 39,688

Paper, blotting, J. Gibson, Jr..... 39,690

Spoon, fork, or similar article, J. B. Wendt..... 39,687

TRADE MARKS.

Alfalfa horse feed, Commonwealth Feed-Mills Co..... 71,804

Awls, sewing, C. A. Myers..... 71,856

Bath tubs, lavatories, and closets, Standard Sanitary Mfg..... 71,823

Beer, Cleveland & Sandusky Brewing Co..... 71,803

Beverages, certain, Sheboygan Mineral Water Co..... 71,822

Biscuit and crackers, National Biscuit Co..... 71,785, 71,787

Bituminous compounds, certain, Barber Asphalt Paving Co..... 71,862

Boots and shoes, leather, Roberts, Johnson & Rand Shoe Co..... 71,838

Boots and shoes, rubber, Lambertville Rubber Co..... 71,830

Breath purifying tablets, C. M. Lewis..... 71,714

Butter, creamery, Ohio Dairy Co..... 71,790

Canned fresh cape lobster, H. Dubler..... 71,780

Canned salmon, Alaska Packers Association..... 71,725, 71,733, 71,735, 71,775, 71,841, 71,844

Carpets and rugs, Cascade Carpet Co..... 71,826

Cheese, cream, W. J. Eldridge..... 71,807, 71,808

Chemicals, certain, Joseph Williams Co..... 71,713

Cigars, J. R. Riggles..... 71,819

Cigars, Sanago, Temple & Co..... 71,820

Cigars, A. Sandelbach..... 71,821

Cigars, cheroots, and cigarettes, Cayer-Cagay Tobacco Co..... 71,801

Cloth, leather, and rubber shoes, National Shoemakers..... 71,832

Practical and Instructive Scientific Books

AGRICULTURE.—The New Agriculture. By T. Byard Collins. 12mo.; 374 pages; 106 illustrations..... \$2.00

A popular outline of the many changes which are revolutionizing the methods of farming, and the habits of farm life. It is one of the most practical treatises on the subject which has ever been issued.

ALCOHOL.—Industrial Alcohol. Its Manufacture and Uses. By John K. Brachvogel. 8vo.; 528 pages; 107 illustrations..... \$4.00

A practical treatise based on Dr. Max Maercker's "Introduction to Distillation," as revised by Drs. Delbruck and Lange, comprising raw material, mashing and yeast preparation, fermentation, distillation, rectification and purification of alcohol, alcoholometry, the value and significance of a tax-free alcohol, methods of denaturing, its utilization for light, heat, and power production, a statistical review, and the United States law.

AMATEUR MECHANICS.—Home Mechanics for Amateurs. By George M. Hopkins. 12mo.; 370 pages; 326 illustrations..... \$1.50

This is a thoroughly practical book by the most noted amateur experimenter in America. It appeals to the boy as well as the more mature amateur. Holidays and evenings can be profitably occupied by making useful articles for the home or in the building of small engines or motors or scientific instruments.

AMUSEMENTS.—The Scientific American Boy. By A. Russell Bond. 12mo.; 317 pages; 340 illustrations..... \$2.00

This is a story of outdoor boy life, suggesting a large number of diversions which, aside from affording entertainment, will stimulate in boys the creative spirit. In each instance complete practical instructions are given for building the various articles.

COMPRESSED AIR.—Compressed Air. Its Production, Uses, and Application. By Gardner D. Hiscox. 8vo.; 700 pages; 500 illustrations..... \$5.00

The most complete book on this subject. It treats of its physical and operative properties, and is written by an expert. Taken as a whole it might be called an encyclopedia of compressed air.

DIES.—Their Construction and Use for the Modern Working of Sheet Metals. By Joseph V. Woodworth. 8vo.; 384 pages; 505 illustrations..... \$3.00

A most useful book, and one which should be in the hands of all engaged in the press working of metals; treating of the designing, constructing, and use of tools, fixtures and devices, together with the manner in which they should be used in the power press, for the cheap and rapid production of sheet metal articles.

ELECTRICITY.—The Standard Electrical Dictionary. By T. O'Connor Sloane. 12mo.; 682 pages; 393 illustrations..... \$3.00

A practical handbook of reference containing definitions of about 5,000 distinct words, terms, and phrases. Suitable alike for the student and professional. The definitions are terse and include every term used in electrical science. It is complete, concise, and convenient.

ELECTRICITY.—Electrician's Handy Book. By T. O'Connor Sloane. 761 pages; 556 illustrations. Handsomely bound in red leather, pocket-book style..... \$3.50

This work is intended for the practicing electrician who has to make things go. Although the principles of electricity and magnetism are treated, the greater part of the book is devoted to practical handling of machinery, details of construction, and computations such as will be encountered in every-day practice.

GAS ENGINES.—Modern Gas Engines and Producer Gas Plants. By R. E. Mathot. 8vo.; 314 pages; 152 illustrations..... \$2.50

A practical treatise setting forth the principles of gas engines and producer design, the selection and installation of an engine, conditions of perfect operation, producer gas engines and their possibilities, the care of gas engines and producer gas plants, with a chapter on volatile hydrocarbon, and oil engines.

GAS ENGINES.—Gas, Gasoline, and Oil Engines. Including Producer Gas Plants. By Gardner D. Hiscox. 8vo.; 442 pages; 351 illustrations..... \$2.50

A complete book on the subject for gas engine owners, gas engineers, and intending purchasers of gas engines, treating fully on the construction, installation, operation, and maintenance of gas, gasoline, kerosene, and crude petroleum engines, with special information on producer and suction gases.

GAS ENGINES.—Gas Engine Construction. By H. V. A. Parsell and A. J. Weed. 8vo.; 304 pages; 145 illustrations..... \$2.50

A practical treatise describing the theory and principles of the action of gas engines of various types, and the design and construction of a half-horse-power gas engine, with illustrations of the work in actual progress, together with the dimensioned working drawings giving clearly the sizes of the various details.

HEATING.—Practical Steam and Hot Water Heating and Ventilation. By Alfred G. King. 8vo.; 402 pages; 304 illustrations..... \$3.00

An original and exhaustive treatise, prepared for the use of all engaged in the business of steam, hot water heating, and ventilation. The standard and latest book published. Describes all of the principal systems of steam, hot water, vacuum, vapor, and vacuum-vapor heating, together with the new accelerated systems of hot water circulation, including chapters on up-to-date methods of ventilation.

HYDRAULICS.—Hydraulic Engineering. By Gardner D. Hiscox. 8vo.; 315 pages; 305 illustrations..... \$4.00

A practical work treating of the properties, power, and resources of water for all purposes, including the measurement of streams, the flow of water in pipes or conduits; the horse-power of falling water; turbine and impact water wheels; wave motors; centrifugal, reciprocating, and air-lift pumps, etc.

INDUCTION COILS.—The Design and Construction of Induction Coils. By A. Frederick Collins. 8vo.; 290 pages; 140 illustrations..... \$3.00

This work gives in minute details full practical directions for making eight different sizes of coils, varying from a small one giving a 1/2-inch spark to a large one giving 12-inch sparks. The dimensions of each and every part down to the smallest screw are given, and the descriptions are written in language easily comprehended.

LATHE.—Modern American Lathe Practice. By Oscar E. Perrigo. 8vo.; 424 pages; 314 illustrations..... \$2.50

A new book describing and illustrating the very latest practice in lathe and boring mill operations, as well as the construction of and latest developments in the manufacture of these important classes of machine tools.

Our new 48page catalogue containing description of the above books sent free on application

MUNN & COMPANY, - Publishers, - 361 Broadway, New York City

MAGIC.—Magic, Stage Illusions, and Scientific Diversions. Including Trick Photography. Compiled and edited by Albert A. Hopkins. 8vo.; 568 pages; 420 illustrations..... \$2

INDEX

ILLUSTRATIONS.

A	
Aerial Experiment Association, fourth aeroplane	433
Aerial navigation, first cross-country flight	349
Aeronautic society, first exhib.	338
Aeroplane factory, an	356
Aeroplane, Farman's exper.	468
Aeroplane in France and United States, Wright Brothers'	140
Aeroplane, "June Bug"	13, 45
Aeroplane military scout	445
Aeroplanes, recent foreign	124
Aeroplane trial flight, SCIENTIFIC AMERICAN trophy	30
Aeroplane, Wright, at Fort Myer	169
Aeroplane, Wright, construction	209
Air pump, improved	284
Airships and aeroplanes, latest	357
Airships, United States and British government	125
Anti-plague vaccine	369
Armor-piercing gun, early	210
Arsinoitherium, prehistoric giant	253
Automobile hoe	376
B	
Barge Canal, New York State, construction of	217
Battle practice, British navy	448
Battleship, steam-driven and gas-driven	58
Bottle, non-refillable	79
Beds, bracket attachment for	228
Bird's eye view Manhattan bridges and tunnels	391
Bird's soaring flight attained mechanically	63
Blacksmith's napkin ring	264
Blind, multiple cycle for	336
Blow, evolution of	105
Boat made of newspapers	126
Boats, reinforced concrete for	152
Bob sleds, brake for	340
Bones, opacity of, to Roentgen rays	95
Box, dovetailed, evolution of	247
Bracket attachment for beds	228
Bracket, painter's platform	319
Brake for bob sleds	340
"Braunschweig," German battleship	12
Bread-slicing machine	227
Bridge, Baltimore & Ohio, reconstruction of	184
Bridge, B. & O. Susquehanna, fall of	240
Bridge cable, Manhattan	69
Bridge canilever, Queensborough	400
Bridges, city's giant	397
Bridge, Curzon, construction of	201
Bronze cannon, antique	158
Brooms, holder for	143
Bucket, clamshell, new type	137
Bucket dredger, "Péluse"	165
C	
Canal, Suez, widening of	60
Car fender tests, public service	210
Car service and wheel guard tests, public service	186
Catskill water supply	396
Centers, finding of, round work	456
Clam-shell bucket, new type	137
Clock to open furnace drafts	454
Coke, machine for handling	37
Comets, mystery of	89
Concrete flower pots	380
Concrete steel, is it a permanent construction?	373
Concrete system, novel	472
Condor, the California	17
Coney Island, mechanical joys in	101
Controller, no-segment graphite-resistance	110
Copper-plating flowers, etc.	379
Croton watershed, development of	394
Culebra cut, excavation of	94
Cullinan diamond, polishing	262
Cutter for shrubbery	340
Cyclone, Nebraska, work of	78
Cyclones on the sun	353
D	
Dam, irrigation	3, 293
Dam, Mari Kanavè, India	149
Diamond, polishing the Cullinan	262
Dish-pan and drainer	228
Display box, puzzling	381
Dock and harbor improvements	408
Door check and closer	283
Drainer and dish-pan	228
"Dreadnought," launch of first	334
Dredger, bucket, "Péluse"	165
Drill, mechanism of ovipositor	435
Drilling holes in marbles	456
Drilling horizontal holes, guide	319
Driver for small drills	456
Dry farming, semi-arid districts	120
Drydock construction, modern improvements in	175

E	
Eclipses, recurrence of	171
Eclipse of sun, December, 1908	372
Egg development into an animal	56
Ejector made out of pipe fittings	359
Elevator for ore concentrators	79
English royalty, how it travels	449
Evolution of the blow	105
Eyes of plants	256
F	
Feeling, hearing, seeing, and smelling, curiosities of	6
Fighting tops, past and present	329
Fish hooks, book for	31
Fire service, high-pressure	24
Fire service, high-pressure test of	332
Flexible mirrors	379
Flip-flap, Franco-British Exposi.	190
Flower pots, concrete	380
Flowers, etc., copper-plating	379
Folding tree stand	378
Foot bridge, wire suspension	136
Foot power compound grinder	264
Forest fire, menace of	333
Fossil wonders from Fayum	261
Fountain pen	143
Freight distribution by subway	413
French and German airships, new	43
French navy of to-day	181
Fresh water from sea water	247
Frying pans, cover for	340
Fungus, destructive of white cedar	454
Fuse cap, waterproof	340
G	
Ganges, narrowing the	201
Garden, Christmas tree	379
Gas lighter, automatic	228
Gas mantle, new	475
Gasoline-propelled gunboats, river	140
German navy of to-day	85
"Germania," new German racing schooner	173
Glass-sponges, uses of	318
Gliding boats, paddle wheel for	315
Glue pot, old	319
Grand Central terminal station	410
Granite quarrying, lifting process	301
Grinder, compound, foot-power	264
Guide for drilling horizontal holes	319
Guiding lights of our coasts	377
Gyratory stone crusher	309
H	
Harbor and dock improvements	408
Harmsworth motor boat race	111
Hatching snakes	46
Heavens in August	71
Heavens in September	151
Heavens in October	219
Heavens in November	302
Heavens in December	375
Helicopter, Luyties	21
High-pressure fire service	24
High-pressure fire service, test of	332
High-tension electric currents	142
Hoe, automobile	376
Holder for brooms	143
Hook for garments	31
Human ostrich	139
Hydraulic drive system	429
I	
Ice-making machine, domestic	257
Incandescent gas mantles	300
India fighting the plague, how	369
Irrigation of Yuma Valley	73
J	
Kettle tilter	340
Kite, motor-driven	43
L	
Lamp extinguisher, automatic	340
Lamp shade, metal, home-made	380
Lathes, fluting and beading attachment for	339
Lathes, screw-slotted attachment	319
Launch of first "Dreadnought"	334
Letter boxes, attachment for	192
Leyden jar, unbreakable	264
Library in miniature	175
Lock for cars	79
Locomotive, a new British	41
London, models of old	29
Lunar appulse, December, 1908	372
M	
Machine for piling timber	88
Machine for handling coke	37
Machine, grain-washing	436
Machine, Wimshurst, home-made	264
Magic, Hindu	228
Mari-Kanavè dam, India	149
Match safe, convenient	228
Measles, cannibal	475
Mechanical joys in Coney Island	101
Metallographs or photographs of metal specimens	317
Microbe farm, a municipal	104
Mine explosives, government tests	27
Miner's gallery and rescue training school	260
Mirrors, flexible	379

Models of Old London	29
Molding machine, multiple	41
Monoplane, No. 8, Bleriot's	44
Motor boat race, Harmsworth trophy	111
Motor cycle, novel	474
Multiple air propeller, possibilities	244
Multiple cycle for blind	336
Municipal microbe farm	104
Music stand or book rest	40
N	
Napkin ring, blacksmith's	264
Naval stores industry	245
Needle, rag carpet	319
No-segment graphite-resistance controller	110
Nut lock and bushing for boxes	283
O	
Opera records, preserving of	62
Optical illusions	158
Ore concentrator	1
P	
Package tie	192
Painter's platform bracket	319
Panama Canal, progress on	431
Paper, consumption of	237
Patuxent, side launching	117
Photometer, a selenium	41
Photographs, stereoscope for	320
Photography, table top	224
Pipe fittings, ejector made out of	359
Pipe wrench, improved	192
Pipe wrench, substitute for	319
Plants, electric currents upon	142
Plants, eyes of	256
Plants, faculties of	174
Plow for turning surface soil	339
Plow, novel type of	340
Police academy at Rome	172
Poncho and tent	339
Punctures, tool for repairing tire	359
R	
Railroad fill, method of making	276
Railroad picks, repairing	155
Railway spike, improved	283
Railroad terminal station, Pennsylvania	409
Railway terminals	409
Reinforced concrete for boats	152
Rescue training school and miner's gallery	260
Revolving Christmas tree	378
Rocking-chair, rubber-tired	228
Roller mounting Christmas tree	378
Roots and shoots, growth	126
Rope bracket for swing seats	47
Roosevelt Dam	3
Rotary, home-made printing press	47
Rubber-tired rocking chair	228
S	
Salt industry, magnitude	465
Salving cruiser "Gladiator"	297
Sandpaper, holder for	359
Sapphires, artificial	452
Sawing a building in two	205
Scout cruiser "Salem," trials of	25
Screw-slotted attachment, lathe	319
Sea water, artificial	88
Seal and protector for knots	47
Seismograph, home-made	263
Shaft sinking by freezing process	191
Shank drills, holder for broken	319
Shaving brushes	143
Ships' bottoms, electric scrubber	316
Shoots and roots, growth	126
Shore anchor	192
Shutter attachment, new	284
Side launching, "Patuxent"	117
Siphons, starting device for	319
Slide rule, how to use	455
Sluice box, improved	79
Snakes, hatching	46
Spring, coiled, method of making	264
Steam driven and gas driven battleships	58
Step-ladder, collapsible	339
Stereoscope for photographs	320
Stone crusher, gyratory	309
Storage battery without chemicals	359
Strains, models for illus.	469
Submarines, transportation	468
Subway, freight distribution by	413
Subways and tunnels	404
Sugar testing in U. S. customs	168
Suez Canal, widening of	60
Sun, cyclones on	353
Sun's radiation, its study	241
Suspension bridge, Manhattan	397
Suspension bridge, Williamsburg	397
"Swift," 38-knot destroyer	156
Swing seats, rope bracket for	47
T	
Table-top photography	224
Tall buildings of New York	400
Telaugraph, new form of	352
Telegraph sounder, improved	283
Telescopes, mountain	277
Tetrahedral steamers	473
Timber, machine for piling	88

Tire for automobile wheels	228
Torpedo, Davis projectile	159
Tourmaline, trick with	381
Toys and tricks, recent	227
Toys, new mechanical	453
Trains under East River	191
Tree candles, Christmas, protect	379
Tunnels and subways	400
Two-thousand-foot building	53
U	
Universal joint, simple design	247
V	
Vacuum cleaner, home-made	320
Vanderbilt cup, fourth automobile	312
W	
Watches, winding indicator for	436
Water, price of	224
Water current motor	283
Water supply, Catskill	396
Waterproof fuse cap	340
Weather instruments, home-made	72
Winch, improved	339
Wire fastener	340
Wire suspension foot bridge	136
Wireless telephony, long-distance, Collins	185
Wireless typewriter, Knudsen	296
Wood, cutting with paper	247
Workshop, construction of	359
Workshop, furnishing the	456
Wrench, handy	228
Wright, Wilbur, at Le Mans	133
Y	
Yuma dam	293
Yuma Valley, irrigation of	73
MISCELLANY.	
Figures preceded by a star (*) refer to illustrated articles.	
A	
Abydos, excavations at	167
Acetylene, gas for street lamps	167
Aerial navigation, first cross-country flight	349
Aerolite, mysterious	315, 374, 431
Aeronautic contests, coming	206
Aeronautic Society, first exhibition	338
Aeronautic Society for Inventors	13
Aeronautical trophy, SCIENTIFIC AMERICAN	38
Aeronautics, home and abroad	240
Aeronautics in war	38
Aeroplane disaster, Wright, lessons of	202
Aeroplane factory, an	356
Aeroplane, Farman's exper.	468
Aeroplane, fourth of Aerial Experimental Association	433
Aeroplane in France and United States, Wright brothers'	140
Aeroplane history, making of	182
Aeroplane, is it practicable for scouting?	166
Aeroplane, "June Bug"	13, 45
Aeroplane military scout	445
Aeroplane, naval	218
Aeroplane records in France, Wilbur Wright's	222
Aeroplanes, Santos Dumont latest	433
Aeroplane test in France, Wright	135
Aeroplane transport	350
Aeroplane trial flight, SCIENTIFIC AMERICAN trophy	30
Aeroplane, what designers ought to consider	315
Aeroplane, Wright, construction	209
Aeroplane, Wright, at Fort Myer	169
Aeroplanes, gear-driven propellers	431
Aeroplanes, military possibilities of	107
Aeroplanes, recent foreign	124
Aeroplanes, twin propellers	279, 315
Air pump, improved	284
Air scouts and artificial fog	223
Airship disaster, Jones	171
Airship disaster, Zeppelin	102
Airships and aeroplanes, latest	357
Airships, United States and British government	125
Ariship, vacuum	450
Amido bodies, absorption of from soil	223
Ant, Argentine	125
Anti-plague vaccine	369
Arc of Peru	358
Armor-piercing gun, an early	210
Arsinoitherium, prehistoric giant	253
Artificial food, fallacy of	310
Aswan Dam, success of	5
Attachment for printing stamps	31
Automobile collisions, force	294
Automobile, commercial, and pneumatic tire	134
Automobile hoe	376
Automobile for horses	276
Automobile road race, grand prize	392
Automobile tour, Glidden Trophy, fifth annual	54

Ayrton, Williams Edward, death	355
Antarctic expedition, Shackleton	135
B	
Balloon in foggy weather	274
Balloons, military dirigible	135
Ballooning, military, in Japan	103
Barge Canal, New York State	217
Barnes, Oliver Weldon, death of	374
Bars at the mouth of the Mississippi	46
Battery for converting energy	47
Battle practice, British navy	448
Battleship, steam-driven and gas-driven	58
Battleship designs, Newport conference on	426
Becquerel, Henri	154
Beds, bracket attachment for	228
Bells of the Metropolitan Tower	91
Bird's eye view, Manhattan bridges and tunnels	391
Bird's soaring flight attained mechanically	63
Blacksmith's napkin ring	264
Blind, multiple cycle for	336
Blow, evolution of	105
Boat made of newspapers	126
Boat-propelling device	436
Boats, reinforced concrete for	152
Bob sleds, brake for	340
Bones, opacity of, to Roentgen rays	95
Bottle, non-refillable	79
Box, dovetailed, evolution of	247
Bracket attachment for beds	228
Bracket, painter's platform	319
Brake for bob sleds	340
Brake mechanism for wagons	436
"Braunschweig," German battleship	12
Bread-slicing machine	227
Bridge, B. & O., reconstruction	184
Bridge, B. & O., Susquehanna, fall of	240
Bridge cables, Manhattan, foot	69
Bridge, cantilever, Queensborough	400
Bridge chord test (Blackwell's Island)	134
Bridge chord, test of full-sized	155
Bridge, Curzon, construction of	201
Bridges, city's giant	397
Bridges, latticed compression members in	43
Bridge, Manh., investig.	466
British Patent Act, manufacturing under	166
Bronze cannon, antique	

Cullinan diamond, polishing...*262
 Curious facts about numbers... 354
 Cutter for shrubbery...*340
 Current rushes during switching...154
 Cyclone, Nebraska, work of...*78
 Cyclones on the sun...*353

D

Dam, irrigation...*3, *293
 Dam, Mari Kanavé, India...*149
 Dams at the Panama Canal, experimental... 150
 Darning, lamp globes for...192
 Darwinian theory, present posi... 39
 Daylight for recreation... 70
 Diamond, Cullinan cut... 352
 Diamond, polishing the Cullinan...*262
 Dish-pan and drainer...*228
 Display box, puzzling...*381
 Dock and harbor improvements...*408
 Door check and closer...*283
 "Dreadnought," launch of first...*334
 "Dreadnoughts," change battle-ships to...107
 Dredger, bucket, "Péluse"...*165
 Drilling holes in marbles...*456
 Drilling horizontal holes, guide...*319
 Drive system, hydraulic...*429
 Dry-blast system, rails by...182
 Drydock construction, modern improvements in...*175
 Dry farming in semi-arid dist...*120
 Drainer and dish-pan...*228
 Driver for small drills...*456

E

Earth, tapping for electricity...278
 Earthquake warning service... 42
 Eclipse of sun, December, 1908...*372
 Eclipses, recurrence of...*171
 Egg, developing into an animal...*56
 Ejector made of pipe fittings...*359
 Electric scrubber, for ships...*316
 Electric supply at Bilbao... 46
 Electrical resistance of human body...126
 Electrical show, Madison Square Garden...258
 Electrical standards, accuracy and uniformity in...330
 Electrical units, international... 118
 Electrification of German railroads...22
 Electricity, tapping earth for...278
 Electro-acoustic measuring of sea distances...375
 Electrocution of animals...123
 Electrolysis, washing fabrics by...171
 Engineers, monuments to...118
 Ethics of criticism...392
 Evolution of the blow...*105
 Excavation at Abydos...167
 Exhaust steam, power generation from...154
 Explosives, how to destroy safely...451
 Exposition, Japanese... 87
 Eyes of plants...*256

F

Fakes, a few facts about...183
 Farman, Henry, at Brighton Beach...75
 Farman, Henry, a talk with... 86
 Fashions, electric syst...466
 Feeling, hearing, seeing and smelling, curiosities of... *6
 Ferment of egg yolk...151
 Ferro-boron, manufacture of...298
 Fighting tops, past and present...*329
 Fire-control masts...299
 Fire service, high-pressure...*24
 Fire service, high-pressure test...*332
 Firebacks in the French navy...274
 Fish hooks, book for...*31
 Flip-mirrors...*379
 "Flip-flap," Franco-British exposi...190
 Flower pots, concrete...*380
 Flowers, etc., copper-plating...*379
 Fog, artificial, and air scouts...223
 Folding tree stand...*378
 Foodstuffs, boric, salicylic, benzoic acids in...450
 Foodstuffs, sulphurous acid in...426
 Foot bridge, wire suspension...*136
 Foot-power compound grinder...*264
 Forest fire, menace of...*333
 Forest fires, legislation...426
 Forest fires, loss by...238
 Forest service...454
 Fossil, wonders from Fayum...*261
 Fourth dimension, explan...355, 374
 Fourth dimension, explanation of...454
 Fourth dimension prize...430
 Fountain pen...*143
 Freight distribution by subway...*413
 Freight tunnel, four-track...238
 French and German airships, new...*43
 French navy of to-day...*181
 Fresh water from sea water...*247
 Frying pans, cover for...*340
 Fuel, government investigation...314
 Fuel resources...4
 Fuel, smokeless...223
 Fuels, relation to gas producer...70
 Fungus, destructive of white cedar...*454
 Fuse cap, waterproof...*340

Ganges, narrowing the...*201
 Garden, Christmas tree...*379
 Gas-driven ship problem...182
 Gas lighter, automatic...*228
 Gas mantle, new...*475
 Gas producer, relation to fuels...70
 Gasoline-propelled gunboats, river...140

Gatun Dam facts perverted...466
 Gear-driven propellers for aeroplanes...431
 German navy of to-day...*85
 "Germania," new German racing schooner...*173
 Glass sponges, uses of...*318
 Glidden tour, termination of...75
 Gliding boats, paddle wheel for...*315
 Glue pot, old...*319
 Gold, optical properties of colloidal solutions of...376
 Grain-washing machine...*436
 Grand Central terminal station, new...*410
 Granite, quarrying, lifting proc...*301
 Green fruit, pre-cooling...372
 Grinder, compound, foot-power...*264
 Growth and evolution, forms of memory and habit...207
 Guide for drilling horizontal holes...*319
 Guiding light of our coasts...*377
 Gun erosion...451
 Gyrotory stone crusher...*309

H

Harbor and dock improvements...*408
 Harbor, New York, pollution of...70
 Hardness, testing for...136
 Harmsworth trophy, motor boat race...111
 Hatching snakes...46
 Heavens in August...71
 Heavens in September...151
 Heavens in October...219
 Heavens in November...302
 Heavens in December...375
 Hedin's, Sven, return...206
 Helicopter, experiments with...26
 Helicopter, Luytjens...21
 Helicopters, inclined propellers...223
 Helium gas heavier than liquid...170
 Helium really liquefied...59
 High-pressure fire service...*24
 High-pressure fire service, test...*332
 High-tension electric currents upon plants...142
 Hiscox, Gardiner D., death of...207
 Hoe, automobile...*376
 Holder for brooms...143
 Hook for garments...31
 Hot-air-driven torpedoes...77
 Human ostrich...139
 Hydraulic drive system...429
 Hydroplane and gliding boat, difference between...40

I

Ice-making machine, domestic...*257
 Ice-making machines, kitchen...155
 Incandescent gas mantles...*300
 India fighting the plague, how...*369
 India rubber, artificial...284
 Insects injurious to vegetation...446
 International electrical units...118
 Invention, question of priority...279
 Inventors, problem to solve...314
 Inventor, tribute to civilian...446
 Irrigation of Egypt...5
 Irrigation of Yuma Valley...*73

J

Japanese navy of to-day...*273
 Junior Aero Club...434
 Jupiter's eighth satellite, theory...74

K

Kaiser's silver flotilla...23
 Kettle tilter...*340
 Kitchen ice-making machines...155
 Kite, motor-driven...*43

L

Laboratory of the physiology of sensation...8
 Lamp extinguisher, automatic...*340
 Lamp globes for darning...192
 Lamp shade, metal, home-made...*380
 Lancehead viper, venom from...426
 Langley—a tribute...254
 Lathes, fluting and beading attachment for...339
 Lathes, screw-slottting attachment...*319
 Launch of first "Dreadnought"...*334
 Lemoine case, outcome of...5
 Letter boxes, attachment for...192
 Levulose or fruit sugar...258
 Leyden jar, unbreakable...*264
 Library in miniature...175
 Life-saving appliance...186
 Light, energy consumed for...206
 Lightning, new discoveries about...430
 Liner "Cleveland" launched...219
 Liner, first 25-knot...38
 Linoleum, making inlaid...106
 Lock for cars...*79
 Locomotive, a new British...*41
 Locomotive, express, powerful...182
 London, models of old...*29
 Luminous projectiles...435
 Lunar apulse, December, 1908...*372
 "Lusitania" record...139

M

Macadamized road fiasco...274
 Machine for handling coke...*37
 Machine for piling timber...*88
 Machine, Wimshurst, home-made...*264
 Magic, Hindu...*226
 Manufacturing under British Patent Act...166
 Mari-Kanavé dam, India...*149
 Marine engine endurance...22
 Marine gas engine...54
 Match safe, convenient...*228
 Matches, waterproof...247

Mathematical prize \$25,000...246
 Measles, cannibal...*475
 Mechanical joys in Coney Island...*101
 Medication, Ionic...211
 Metallographs or photographs of metal specimens...*317
 "Microbe farm," a municipal...*104
 Mitts, waterproof...192
 Mills, John Henry, death of...355
 Military ballooning in Japan...108
 Military dirigible balloons...135
 Military possibilities of aeroplanes...107
 "Minas Geraes," Brazilian "Dreadnought"...*425
 Mine explosions, government tests of...*27
 Miners' gallery and rescue training school...*260
 Mirrors, flexible...*379
 Mitts, waterproof...192
 Models of Old London...29
 Molding machine, multiple...*41
 Monoplane, No. 8 Bleriot's...44
 Monumental blunder...350
 Monuments to engineers...118
 Mosquito larva, electrocuting...187
 Moth trap, electric...138
 Motor accidents in Great Britain...139
 Motor boat cup, defender of...102
 Motor boat race, Harmsworth trophy...111
 Motor bus, is it profitable...134
 Motor-car lock, wanted...219
 Motor cycle, novel...474
 Motors, light-weight, early...392
 Multiple air propeller, possible...244
 Multiple cycle for blind...336
 Municipal microbe farm...*104
 Music stand or book rest...40
 Myths exploded...243

N

Napkin ring, blacksmith's...*264
 Nasmyth, inventor, centenary of...238
 Naval stores industry...245
 Naval aeroplane...218
 Navy Department, reorganization...446
 Needle, rag carpet...319
 Newport conference...294, 426
 Newton, Sir Isaac, and apple...431
 Niagara water power, restriction...22
 Nobel prizes for scientific awards...451
 "North Dakota," launch of...372
 No-segment graphite-resistance controller...110
 Numbers, curiosities of...9, 43, 299
 Numbers, curious facts...451, 471
 Nut lock and bushing for boxes...283

O

Oil pipes, California, rifled...223
 Opera records, preserving of...*62
 Optical illusions...*158
 Optical properties of colloidal solutions of gold...376
 Ore concentrates, elevator for...*79
 Ore concentrator...192
 Ovipositor drill, mechanism of...*435

P

Package tie...192
 Painter's platform bracket...*319
 Panama Canal, progress on...*431
 Panama and Erie canals compared...218
 Panama hat, cost of...258
 Panama, work in rainy season...70
 Paper, consumption of...*237
 Paper from cornstalks, manufacturing...274
 Paper industry related to forests and education...243
 Patent law, important...259
 Patent, may a manufacturer buy...102
 Patents, report of Commissioner...284
 "Patuxent," side launching...*117
 Pearls, a farm for cultivating...78
 Peary's polar expedition...27, 38
 Perrine, Dr. F. A. C., death of...298
 Petroleum, India's resources...46
 Photographs, stereoscope for...*320
 Photography, table-top...*224
 Photometer, a selenium...*42
 Picture post-card industry, Ger...318
 Piles, wooden, electrical tere-doproof...47
 Pipe fittings, ejector made of...*359
 Pipe wrench, improved...192
 Pipe wrench, substitute for...*319
 Plants, electric currents upon...*142
 Plants, eyes of...256
 Plants, faculties of...174
 Plow, novel type of...*340
 Plow for turning surface soil...*339
 Pneumatic vs. solid tires...335
 Pneumatic tire, and commercial automobile...134
 Police academy at Rome...*172
 Polishing a varnished surface...126
 Poncho and tent...*339
 Postal rates to England...246
 Postal tubes in subways...238
 Pre-cooling green fruit...372
 Producer gas for steam generation...94
 Propellers, Wright syst...471
 Punctures, tool for repairing tire...359

Q

Quebec bridge, rebuilding the...91, 182

R

Radio-activity, doubtful cases of...182
 Radio-activity of sodium...62

Rail joint and street noise crusade...150
 Rails by the dry-blast system...182
 Rails, to prevent spreading of...107
 Railroad fill, method of making...*276
 Railroad picks, repairing...155
 Railroad spike, obsolete...107
 Railroad spike, 20th century...86
 Railroad terminal station, Pennsylvania...409
 Railroad tie, improved...*436
 Railroad ties, future of...74
 Railroad tree planting...63
 Railway accidents...9
 Railway to Mecca...186
 Railway, Pan-American...4
 Railway progress, Northern Nigeria...155
 Railway spike, improved...*283
 Rateau system, power generat...154
 Rearing of warships...155
 Red Cross Christmas stamp...454
 Reinforced concrete for boats...*152
 Reorganization, Navy Department...446
 Rescue training school and miners' gallery...260
 Revolving Christmas tree...*378
 Roads, political economy of good...451
 Rocking chair, rubber-tired...228
 Rocks and minerals, making...370
 Roller mounting Christmas tree...*378
 Roosevelt dam...3
 Roots and shoots, growth...126
 Rope bracket for swing seats...*47
 Rotary home-made printing press...*47
 Royalty, how it travels...449
 Rubber-tired rocking chair...*228

S

Safety devices, suggestions for inventors...203
 Safety devices, test of...38
 Salt industry...465
 Salving, British cruiser "Gladia-tor"...297
 Sandpaper, holder for...*359
 Sanitary railroad car, wanted...254
 Santos Dumont's aeroplane...433
 Sapphires, artificial...452
 Sawing building in two...205
 Schoolboy mind and science, 119, 223
 Schools, special for gifted pupils...5
 Science and the schoolboy mind...119
 SCIENTIFIC AMERICAN trophy, second contest...258
 Schooners, international yacht racing...392
 Scout cruiser "Salem," trials of...25
 Screw-slottting attachment, lathe...*319
 Sea water, artificial...88
 Seal and protector for knots...*47
 Seismograph, home-made...*263
 Selfridge, Lieut., funeral of...222
 Sewage, electrolytic purification...11
 Shaft sinking by freezing proc...*191
 Shank drills, holder for broken...*319
 Shaving brushes...143
 Ships' bottoms, electric scrubber...*316
 Shoe varnish...143
 Shoots and roots, growth...126
 Shore anchor...192
 Shutter attachment, new...*284
 Side launching, "Patuxent"...*117
 Silica, melting...222
 Siphons, starting device for...*319
 Sky glows...139
 Slaughtering, humane...23
 Slide rule, how to use...*455
 Sluice box, improved...*79
 Smoke problem, solution of...314
 Smokeless fuel...223
 Snakes, hatching...46
 Soap bark, detection of...434
 Sodium, radio-activity of...62
 Solar eclipse, total, 1908...55
 Solid vs. pneumatic tires...335
 Soundings in Niagara Falls...77
 South Pole trip...169
 Speed, question of...22
 Spike, railroad, 20th century...85
 Spring, coiled, making...*264
 Staining wood, process for...155
 Star and crescent, notes on...23
 Steam-driven and gas-driven battleship...*58
 Steam generation, producer gas...94
 Stellar streams, the two...106
 Step-ladder, collapsible...*339
 Stereoscope for photographs...*320
 Stoking, mechanical...352
 Stone crusher, gyrotory...*309
 Stope drill competition...74
 Storage battery without chemicals...*359
 Strains, models for illus...*469
 Street cars, prizes for essays on...278
 Street lamps and acetylene gas...167
 Street noise crusade and rail joint...150
 Street noises, prevention of...187, 223
 Structures, ornamental elevated...150
 Submarine successes...202
 Submarines, transportation...*468
 Subscribers, to our...454
 Suburban service, N. Y. and N. J...118, 166
 Subway cars, side doors for...22
 Subway, freight distribution by...*413
 Subway, power consumption in...4
 Subway, proposals for cooling...166
 Subways and tunnels...*404
 Suez Canal, widening of...*60, 107
 Sugar, as disinfectant...246
 Sugar, price of, in olden times...138

Sugar testing in U. S. customs...*168
 Sulphurous acid in foodstuffs...426
 Sulphurous acid in sugar refin...139
 Sun, cyclones on...*353
 Sun's radiation, its study...241
 Surgery, thoracic, new method...8
 Suspension bridge, Manhattan...*397
 Suspension bridge, Williamsburg...*397
 "Swift," 38-knot destroyer...*156
 Swing seats, rope brackets for...*47

T

Table-top photography...*224
 Tall buildings of New York...*400
 Technical heads for technical city departments...370
 Telautograph, new form of...*352
 Temperature, the earth's...46
 Telegraph sounder, improved...*283
 Telegraphic cables, and fishing methods...298
 Telephotographic process, new...190
 Telescopes, mountains of Switzerland...*277
 Tetrahedral steamers...*473
 Theories verified, some...254
 Thunder storms, young girl's theory of...123
 Tie, improved railroad...*436
 Ties, steel...4
 Timber, machine for piling...*88
 Tire for automobile wheels...*228
 Torpedo craft, tactical value of...330
 Torpedo, Davis projectile...*159
 Torpedo, delayed-action...150
 Torpedoes, hot-air-driven...77
 Tourmaline, trick with...*381
 Toys and tricks, recent...*227
 Toys, new mechanical...*453
 Trains under the East River...*191
 Trap, moth, electric...138
 Tree candles, Christmas, protect...*379
 Tree planting, railroad...63
 Tuberculosis Congress, Sixth, 222, 242
 Tuberculosis exposition in New York...451
 Tubes and sheets, Cowper-Coles process...9
 Tunnels and subways...*404
 Turbine propellers...259
 Twin propellers for aeroplanes...279
 Two thousand-foot building...*53
 Typhoid bacillus, destroyed by water storage...218

U

Ultra-violet rays, effects on eye...278
 Umbrellas, method of christening...143
 Universal joint, simple design...*247

V

Vacuum cleaner, home-made...*320
 Valve gear, Walschaert...335
 Valves, expansion at high temperature...314
 Vanderbilt cup race, 1908...294, *312
 Varnish made with carbon tetrachloride...313
 Veneer and waste wood...256
 Venom from the lancehead viper...426
 Venus, calendar of inhabitants...87
 Villages at great altitudes...169, 315
 Volcanic ash as building material...335

W

Wagons, brake mechanism for...*436
 Wall paper, sanitary...79
 Walls, cement-coated enameling...106
 Warship, the fastest...4, 59
 Warships, rearming of...155, 279
 Waste wood and veneer...256
 Water current motor...*283
 Water famine, precaution against...310
 Water, price of...224
 Water sterilized at the tap...276
 Water storage destroys typhoid bacillus...218
 Water supply, Catskill...*396
 Waterproof fuse cap...*340
 Waterproof matches...247
 Waterproof mitts...92
 Waterways, useful artificial...5
 Weather charts, of high seas...8
 Weather instruments, home-made...2
 Welding, electric, new method...4
 Whaling methods, improvements...5
 White Mountain express, wreck...223
 Winch, improved...339
 Winding indicator for watches...436
 Wire fastener...340
 Wire suspension foot bridge...136
 Wireless telephony, long-distance, Collins...*185
 Wireless typewriter, Knudsen...*296
 Wood, cutting with paper...*247
 Wood, microscopic tests of...257
 Workshop, construction of...*359
 Workshop, furnishing the...456
 Workshop, handy man's...350
 Wreck of White Mountain ex...54
 Wrench, handy...228
 Wright, Wilbur, at Le Man...133
 Wright, Wilbur, in France...169
 Wright, Wilbur, fulfills French contract...258
 Wright, Wilbur, record for height...350

Y

Yacht racing in 1908...218
 Yacht racing, schooners, for international...392
 Yuma dam...*293
 Yuma Valley, irrigation of...*73



HARDERFOLD HYGIENIC UNDERWEAR Inter-Air-Space System

LET US BE YOUR FACTORY STAMPINGS, MODELS, EXPERT WORK

ICE MACHINES Corliss Engines, Brewers' and Bottlers' Machinery, THE VILTER MFG. CO.

MODELS & EXPERIMENTAL WORK. Inventions developed. Special Machinery.

RUBBER Expert Manufacturers Fine Jobbing Work

ELECTRIC GOODS.—Big Cat. 3 cts. Want Agents. Ohio Electric Works, Cleveland, O.

HOEFT & COMPANY Die Makers, Model Makers, Machinery Builders, Punch Presses.

MODELS CHICAGO MODEL WORKS ESTABLISHED 1867

MOORE Special Machinery, Dies, Tools, Models, Metal Specialties, Inventions perfected.

DRYING MACHINES For Steamed Rice Paddy and many other granular and pulverized materials.

Experimental & Model Work Cir. & advice free. Wm. Gardam & Son, 221 Fulton St., N.Y.

NOVELTIES & PATENTED ARTICLES MANUFACTURED BY CONTRACT, PUNCHING DIES, SPECIAL MACHINERY.

Model & Experimental Work Mechanical & Electrical Devices. J. LENZ, 161 Washington St., N.Y.

ASPARAGUS SEED.—1,000 lbs. Palmetto, 2,000 lbs. Argenteuil saved from crop 1908.

MASON'S NEW PAT. WHIP HOISTS save expense and liability incident to Elevators.

THE SCHWERDTLE STAMP CO. STEEL STAMPS, LETTERS & FIGURES

Magical Apparatus. Grand Book Catalogue. Over 700 engravings

LEARN WATCHMAKING We teach it thoroughly in as many months as it formerly took years.

ST. LOUIS WATCHMAKING SCHOOL, St. Louis, Mo.

Duryea's Buggyaut The winter vehicle. Few parts, few troubles

HOW Manufacturers Can Increase Their Business. Read carefully, every week, the Classified Advertising Column in the SCIENTIFIC AMERICAN

Table listing various products and their prices, including clothing, machinery, and household goods.

Table listing various labels and their prices, including 'Black Beauty Stove Polish' and 'Britton's Carbollized Ointment'.

Table listing various prints and their prices, including 'Forged Steel Vehicles' and 'The Free Sewing Machine'.

The Latest and Best A. W. FABER "CASTELL" DRAWING PENCILS. Made of the purest graphite in 16 degrees of hardness.

WHO OWNS THE EARTH? The great natural resources of this country—the coal, oil, iron, wood, water, and the land itself—are the rightful heritage of the people.

HOW DID THEY GET IT?

American Homes and Gardens gives its readers the experience of experts in solving the most difficult HOME PROBLEMS. It is a thoroughly practical magazine, having the word "Home" for its keynote.



WE MANUFACTURE MOULDED AND SPECIAL RUBBER GOODS OF EVERY DESCRIPTION AND CAN FURNISH ANY SPECIAL RUBBER ARTICLE TO YOUR SATISFACTION

NEW YORK BELTING & PACKING CO.
91-93 CHAMBERS STREET, NEW YORK.

WRITE FOR THIS BOOK ON THIS FULL 18-20-Horse Power Goes the Route CAR that ALWAYS




Not "an engine in a buggy" but built up from highest type Chassis carrying powerful water-cooled motor. Speed 1 to 30 miles. Goes 25 miles on one gallon of gasoline.

THE INVINCIBLE AUTO-RUNABOUT SCHACHT

Handsome lines and finish—Regular auto appearance—High wheel style best for all roads—sand, mud and mountain climbing. Economy of first cost and long life durability. Quick control from steering wheel—Friction drive—Double chain to each rear wheel—Absolutely gearless and clutchless—Puncture proof Goodrich solid rubber tires—Timken roller bearings—Schebler carburetor, etc. All of highest quality. Write for price—Free books as prospective buyer or special offer to agents.

THE SCHACHT MANUFACTURING CO., 2700 Spring Grove Ave., Cincinnati, Ohio
We will exhibit at the N. Y. show, Dec. 31 to Jan. 7 and at the Chicago show, Feb. 6 to 13.

Model "G" Special



Glide \$2500

Needless to Pay More—Do Not Expect Mechanical Perfection for Less

If you are willing to be done, any machine will do. —And that is just as true of an automobile as it is of any machinery you use in your business. —Sometimes in the manufacturing business, it seems wise, for reasons of expediency to buy cheaply. But there is too much demanded from an automobile to expect a cheaply bought car to give satisfaction even temporarily. —As is the case with other machinery, when you are ready to part with it, you will find your cheap automobile nothing but a pile of junk and your pocketbook suffers by a many times multiplied percentage of depreciation. —You should exercise the same common sense and business judgment in buying an automobile that you would use in any business investment. —Don't be misled by the extravagant claims made for very low-priced cars—nor the claims made for a very high-priced car. —The features of the GLIDE are revolutionary and distinctive when the price is considered. They are built in, made an integral part of the car. —None of them are found in very low-priced cars. But few of them are found in very high-priced cars.


But Read and See—Then Ride and Know

- The power plant is a 4-cylinder (cast separately) 45 actual not theoretical) H. P. Rutenber engine. This is a grade never found in the widely heralded low-priced cars. The price alone makes it possible in the Glide.
- An improved form, selective type of transmission which eliminates jerks when starting and jolts when stopping.
- A bevel driving gear of ample size—held always in mesh by its own special bearings.
- Vanadium steel springs which do away with the need of shock absorbers.
- A double-hinged hood—power plant instantly accessible.
- An improved type of multiple disc clutch that cannot get out of order.
- A lubricating system which is positive—requiring no attention.
- A double set of brakes—distinct from the axle—internal expanding and external contracting—will hold the car on any grade.
- 34 1/2 tires all around—Wheel base—120 inches.
- All the features of the Glide are built in. It wouldn't be a Glide if it didn't have them all.
- There is no more graceful car made. Its appearance suggests strength, reliability and that quiet purposeful performance which gives it the name Glide.
- Detailed information will interest you if you are seeking a standard car of the best type at a price fixed at the point of safety. Write us today. We invite comparison and an opportunity to demonstrate.

THE BARTHOLOMEW COMPANY
Standard Manufacturers A. M. C. M. A.
603 Glide St., Peoria, Ill.
Roadster—same chassis—wheel base 106 inches; seats four; 36 x 4 inch tires—\$2,000.

COLD GALVANIZING. AMERICAN PROCESS. NO ROYALTIES. SAMPLES AND INFORMATION ON APPLICATION.

NICKEL
Electro-Plating Apparatus and Material
THE Hanson & VanWinkle Co., Newark, N. J. 28 & 30 S. Canal St. Chicago.



GOERZ BINOCULAR "PAGOR"



The smallest and newest PRISM GLASS made. Has not its Equal. Possesses extraordinary sharpness and clearness. Descriptive catalogue sent on request.

C. P. GOERZ AMERICAN OPTICAL CO.
52 Union Square, E., New York
CHICAGO, ILL. 1514 Heyworth Building
SAN FRANCISCO, CAL. 703 Claus Spreckels Building

Bristol's Recording Instruments



For PRESSURE TEMPERATURE & ELECTRICITY
Write for Catalogues
THE BRISTOL CO., Waterbury, Conn.

CRUDE ASBESTOS DIRECT FROM MINES

PREPARED ASBESTOS FIBRE for Manufacturers use
R. H. MARTIN, OFFICE, ST. PAUL BUILDING 220 B'way, New York.

LEARN TO BE A WATCHMAKER

Bradley Polytechnic Institute
Horological Department
Peoria, Illinois
Formerly Parsons Horological Inst. Largest and Best Watch School in America

We teach Watch Work, Jewelry, Engraving, Clock Work, Optics. Tuition reasonable. Board and rooms near school at moderate rates. Send for Catalogue of Information.

HELMETOIL LUBRICATES ANYTHING

15-21 S. CLINTON ST. CHICAGO, ILL. U.S.A.
C. H. BESLY & CO.

THE BERKEFELD FILTER

The Standard of the World. The only filter removing typhoid and cholera bacilli from the water. Tested and recommended by Bacteriologists all over the world. The greatest invention in the filter technic during the last ten years. The filter gives water in small and large quantities according to the sizes. Easily cleaned, filter cylinders sterilized by boiling in water. Send for circulars to **BERKEFELD FILTER CO.** 4 Cedar Street, New York



"WELL, WELL! I HEAR YOU PERFECTLY NOW!"



"I hear you anywhere in the room; why I could not hear ordinary conversation one foot away."
"I have had the Acousticon now for nearly a year and it is all in all to me. Gold could not buy it if I could not get another." GARRETT BROWN, St. Louis, Mo.

The experience of Mr. Brown (see photo herewith) is the same as that of thousands who are now using the Acousticon—to them we have said as we now say to you.

"Test the Acousticon and let us prove that it will make you hear easily, distinctly and clearly ENTIRELY AT OUR EXPENSE."

If you are not convenient to one of our many offices, you can test it at your own home, and if you do not hear satisfactorily the trial will not cost you one cent. No trial fee, no penalty, no expense whatever if you do not hear.

A very light and unnoticeable head band is furnished with the ear-piece; its use makes it unnecessary to hold the ear-piece and leaves both hands perfectly free. Ladies who use the Acousticon dress their hair so as to make both the head band and ear-piece invisible.

The Acousticon is the original electrical hearing device, fully protected by U. S. patents, and you cannot secure anything as efficient under another name. Write for particulars of the Free Test, Booklet, etc., to

THE GENERAL ACOUSTIC CO.
848 BROWNING BLDG.
Broadway and 32d Street, New York

BOUND VOLUMES OF American Homes and Gardens

1908

494 Pages. 1,100 Illustrations. Price \$5.00


American Homes and Gardens covers a wide scope; it deals with house building from the design and construction of modest cottages on tiny lots to the building of mansions on large estates. All degrees of gardening, from laying out a landscape to the planting of a window-box, are dealt with. Practical questions of water supply, of sanitation, or of the arrangement of the kitchen receive equal treatment with draping of windows or the arrangement of old china.

American Homes and Gardens is beautifully printed. The year's volume contains more than a thousand engravings, as full of detail and finish as actual photographs. They depict some of the old and historic mansions of America, and the most beautiful of gardens or of natural scenery. The following list of a few of the principal practical articles which appear in *American Homes and Gardens* during 1908 will show the wide choice of subjects:

NOTABLE AMERICAN HOMES (12 descriptive articles)—THE ROSE AS A SUMMER BEDDER—PRIVATE AUTOMOBILE GARAGES—LEADED GLASS WINDOWS—ETCHING ON COPPER AND BRASS—PROBLEMS IN HOUSE FURNISHING (12 papers)—GARDEN WORK ABOUT THE HOME (12 papers)—INDOOR BULB CULTURE—FARMING EXPERIMENT OF A WOMAN—RUGS FROM THE SCRAP BAG—WATER PARKS—OLD TIME LIGHTS—LATCHES AND KNOCKERS—THE SUN ROOM—JAPANESE GARDENS IN AMERICA—SUN DIALS—HEATING AND LIGHTING WITH ALCOHOL—SPRING HOUSES OLD AND NEW—PLANNING A COUNTRY HOME—THE HOUSE ROOF AND ITS GARDEN—THE PLANT AND THE SEASON—GARDEN STREAMS AND BRIDGES—STENCIL WORK IN HOME DECORATION—BUNGALOWS (12 articles)—SCIENTIFIC POULTRY BREEDING.

A limited number of volumes for 1907 are available. 480 pages. 1,050 illustrations. Price \$5.00. Volume for 1906, \$5.00. Volume for 1905, \$3.50.

MUNN & CO., Publishers, 361 Broadway, New York



Save Money by Machinery!

You can do this easily with the right machine in all furniture factories.

DODDS' TILTING CIRCULAR SAW
uplifts to 45 degrees, simplifies the work and insures perfect accuracy in cutting. Removable throat in table. 12-inch rip or cross-cut saw with each machine. Write for free illustrated catalogue and price list.

ALEXANDER DODDS, Grand Rapids, Mich., U. S. A.

AUTOMOBILE BARGAINS—New and Used.

New Cars. Swell, roomy, 4 cylinder fully guaranteed of a number of the most popular makes bought from overstocked manufacturers, are now selling at actually half of list price. Send for particulars.

Used Cars. Several hundred of the most popular and reliable makes of cars, equal to new, now on our sales-floors at from \$500 to \$1,000. Also best makes of runabouts at from \$100 to \$1,000. Bargain sheet on request. Cut the cost of maintenance in half by buying judiciously, both as to price and quality. Our 100 page catalogue, No. 129, will guide you. Sent promptly. Times Square Automobile Company, largest dealers of new and second hand automobiles in the world, 1597-99-1601 Broadway, New York City, 1332-34 Michigan Ave, Chicago, Ill.

GROBET Swiss Files

and other tools shown in catalog 27. Sent free if you mention this paper when writing.

MONTGOMERY & CO., 109 Fulton Street, New York City



The Ball Transmission FOR Automobiles & Motor Boats

NEW YORK GEAR WORKS
56 GREENPOINT AVE. BROOKLYN, N. Y.

Engineering News

(ILLUSTRATED)

The Leading Engineering Paper of the World. For Civil, Mechanical, Mining and Electrical Engineers 100 to 125 pages, 9" x 13", weekly. Send ten cents for sample copy.

If you cannot locate desired engineering equipment write our "Readers Want" department.

THE ENGINEERING NEWS PUBLISHING CO. 214 Broadway, New York

DO YOU HAVE KNIVES TO GRIND, SILVER TO POLISH, SMALL TOOLS TO OPERATE. WASHING MACHINES OR WRINGERS TO RUN? LET THE RED DEVIL

WATER MOTOR DO YOUR WORK
Attached to any water faucet will develop up to 3 Horse Power according to size of pipe and water pressure. Only perfect small motor made. Improved bucket wheel construction. 6-inch Motor for Mechanics, Butchers, Grocers, small tools and Washing Machine, 1/2 H. P. on 1/2 inch pipe, 80 lbs. water pressure. Net price \$5 cash with order.

4-inch Motor for grinding, polishing, fans, sewing machine, Doctors, Dentists, Druggists. Net price Motor with Pulley \$2.50; with emery, buffing wheel, silver polish and pulley \$3 cash with order.

Money back for any reason. Send for illustrated catalogue. Order your motor before Xmas from dealer or from us.

DIVINE WATER MOTOR CO. DEPT. 12, UTICA, N. Y.

RUNNING WATER IN COUNTRY HOUSES

Every country resident, if there's a stream on his land can have running water in his house, giving him city conveniences and in his barn, saving him the drudgery of hand pumping. Simply install a

NIAGARA HYDRAULIC RAM

Works day and night without attention. Better than a gasoline engine or windmill. Send for booklet AA and estimate. We furnish Caldwell Tanks and Towers.

NIAGARA HYDRAULIC ENGINE CO.
140 Nassau St., N. Y. Factory, Chester, Pa.



BENJAMIN AIR RIFLE FOR MEN AND OLDER BOYS

NOT A TOY but a pneumatic gun operated by compressed air. Shoots with ten times the force of an ordinary spring gun, accurately. 10 or 15 cents pays for 1,000 shots. Barrel full nickel, walnut stock.

The ideal gun for shooting small game, a perfect rifle for target practice. Shoots through one-half inch pine board and more. Fully guaranteed. Sold by dealers and jobbers everywhere. If your dealer does not sell it, write us. Sent prepaid in U. S. and Parcel Post countries upon receipt of price, \$2.50. Address

BENJAMIN AIR RIFLE & MFG. CO., 601 N. Broadway, St. Louis, Mo.



Musical Tubular Bells

Highest Mechanical and Musical Art

Have you a taste for MUSIC? No talent required. Not only increases social standing, but it some people have had their salary increased five fold by using our Musical Novelties. Can be learned in hours where ordinary instruments takes months.

Send for our new 100-page illustrated catalogue free. Also 24 pages standard and popular sheet music arranged for one or two people, showing how to play our instruments, for 24 cents in stamps.

J. C. DEAGAN
2157 No. Clark St., Chicago, Ill.



TYPEWRITERS ALL MAKES

Visible Writers or otherwise **Olivers, Remingtons, Smiths, etc.**

Shipped ANYWHERE for Free Trial, or RENTED, allowing RENT to APPLY.

Prices \$15.00 Up

First class Machines fresh from the Manufacturers. Write for Illustrated Catalogue. Your opportunity.

TYPEWRITER EMPORIUM, (Est. 1892) 92 & 94 Lake St. Chicago

