#### A WEEKLY JOURNAL OF PRACTICAL INFORMATION, ART, SCIENCE, MECHANICS, CHEMISTRY, AND MANUFACTURES.

Vol. LVI. No. 3.

NEW YORK, JANUARY 15, 1887.

Price 10 Cents. \$3.00 per Year.

#### IMPROVED ONE HUNDRED TON FLOATING CRANE.

This crane, which was constructed for the Mersey Dock and Harbor Board by Sir W. G. Armstrong, Mitchell & Co., Limited, of Newcastle-upon-Tyne, has a jib of sufficient rake and height to command the hatches of the largest ocean steamers, and is also adapted for lifting dock gates in and out of place for repair. For this latter purpose it was necessary to provide lifting power for 100 tons, with a projection of about 6 ft. over the side. The extreme rake of the jib is 49 ft., which gives a projection of 22 ft. 6 in. over the outside of the fender timbers when the jib is athwartship, and the weight which can be lifted at this rake is 30 tons. Any load between 30 and 100 tons can, of course, be lifted at an intermediate rake. The crane is mounted on rollers running on a roller path fixed on the top of a circular girder built into the barge, and the steam engine by which the lifting, turning, and "topping" gear is driven is planted on the crane, and revolves with it. To avoid the inconvenience of using an unnecessarily heavy block and chain when lifting moderate loads, the crane is furnished with two purchases, one for loads up to 30 tons, and the other up to 100


Great attention has been paid to the provision for counterbalancing the load lifted by the crane, so as to avoid change of trim in the vessel as the crane turns and as the weight upon it varies. The plan adopted is a combination of fixed and shifting ballast, so designed as to reduce the weight of the latter to a minimum, and so facilitate its manipulation. Water is used for the shifting ballast, a centrifugal pump driven by an independent engine being provided for pumping it from the front tank to that at the rear, while it returns by gravitation.

The barge upon which the crane is mounted is 130 ft. long and 48 ft. beam, the draught being about 5 ft. 6 in. Twin screws with independent engines are used in order to give greater handiness, and the after body of the barge being of twin form, the screws are well protected from injury when lying alongside a quay or another vessel. The forward partof the barge is strengthened, and a bed is formed on the deck on which a beavy load can be deposited. The speed over the measured mile was a little over five knots per hour. The London *Engineer*, to which we are indebted for our engraving, regards this as the most powerful floating crane in the world.

#### Blectric Lamp.

Dr. Fleming says an incandescent lamp is not only a useful thing, but it has about it many points of great interest in physics. Many persons had the impression that the interior of a glow lamp was a place that was empty of all air particles, but this was not the case; it was as full as it well could be. Maxwell had shown that in a small cube of 1-100,000 of an inch there would be found 100,000,000 molecules of ordinary air, so that in a cubic inch of air there were a number of molecules represented by 100,000,000,000,000,000. In a Swan lamp when exhausted to one-millionth of an atmosphere. there remained some 400,000,000,000 molecules of air. As it took about ten days to count a million, a simple calculation would show that to count the number of molecules in such a vacuum would take 120,000 years of continual counting.

THE oldest person in France, perhaps in the world, is said to be a woman who lives in the village of Auberive, in Royans. She was born March 16, 1761, and is therefore 125 years old. The authentic record of her birth is to be found in the parish register of St. Just de Claix, in the Department of the Isere.



IMPROVED ONE HUNDRED TON FLOATING CRANK.

# Scientific American.

ESTABLISHED 1845.

MUNN & CO., Editors and Proprietors. PUBLISHED WEEKLY AT

No. 361 BROADWAY, NEW YORK.

O. D. MUNN.

A. E. BEACH.

#### TERMS FOR THE SCIENTIFIC AMERICAN.

py, six months, postage included...... 1 50 Clubs.—One extra copy of THE SCIENTIFIC AMERICAN will be supplied gratis for every club of five subscribers at \$3.00 each; additional copies at ame proportionate rate. Postage prepaid.

Remit by postal or express money order. Address

MUNN & CO., 361 Broadway, corner of Franklin Street, New York.

#### The Scientific American Supplement

is a distinct paper from the Scientific American. The Supplement is issued weekly. Every unmbor centains 16 octavo pages, uniform in size th SCIENTIFIC AMERICAN. Terms of subscription for SUPPLEMENT, 5.00 a year, postage paid, to subscribers. Single copies, Id centa. Sold by all newsdealers throughout the country.

Combined Rates.-The SCIENTIFIC AMERICAN and SUPPLEMENT will be sent for one year, postage free, on receipt of seven dollars. Both papers to one address or different addresses as desired.

The safest way to remit is by draft, postal order, express money order, or

Address MUNN & CO., 361 Broadway, cornerof Franklin Street, New York

#### Scientific American Export Edition.

The SCIENTIFIC AMERICAN Export Edition is a large and splendid periodical, issued once a month. Each number contains about one hundred large quarto pages, profusely illustrated, embracing: (i.) Most of the plates andpages of the four preceding wockly issues of the SCIENTIFIC AMERI-CAN with its spiendid engravings and valuable information; (2.) Commercial, frade, and manufacturing announcements of leading houses Terms for Export Edition, \$5.00 a year, sent prepaid to any part of the world. Single caples, 50 cents. 23 Manufacturers and others who desire to secure foreign trade may have large and bandsomely displayed an-nouncements published in this edition at a very moderate cost. The SCIENTIFIC AMERICAN EXPORT Edition has a large guaranteed cir-

culationin all commercial places throughout the world. Address MUNN & CO., 331 Broadway, corner of Franklin Street, New York.

NEW YORK, SATURDAY, JANUARY 15, 1887.

#### Contents.

(Illustrated articles are marked with an sateriak.)

Alloys call	THEORY, BURD, TOTALING
Ant eater, porcupine	Lamp, electric
Asparagus, culture of 36	Man and the wild animal
Boller, steam, improved*	Monument, Grant, design for a,
Books and publications 43	Echteler's 41
Business and personal 43	Notes and queries
Chimaeys 34	Oil cup, improved* 35
Comfort and style too* 36	Pendulum, moving, photography
Crane. floating, 100-ton, improved*31	of*
Dam, Holyoke, the	Photographic notes
Disinfection by heat	Picture frame attachment* 25
Duinth, what about? 36	Porcupine ant eater, the 59
Engine, runsway of, remarkable 37	Prizes, industrial, French 57
Explosion, planing mill 37	Promotion by seniority
Fish story, a scientific 85	Pulverizer and plow, combined* 36
Finid, mixing of* 38	Punching and shearing machine.
Ges burner, incandercept, new* 41	large* 34
Gauge, water, for steam boilers* 34	Puzzie, 8* 36
Gold, how exported 36	Ray, green, the
Heat, expansion of*	Snow melting apparatus 40
Hydraulic jack patent 89	Spring and dust guard for watch
Incandescent burner of Dr. Aper* 41	cases, improved*
Invention, agricultural 42	Talcum tilter 40
Inventions, engineering 42	Toys, science in* 40
Inventions, index of	Twin screw torpedo cruiser De-
Inventions, miscellaneous 42	structor, Spanish, trial of 36
Inventors, encouraging 40	Varnish, creeping of
Inventors, important to 37	War and invention 82
Labrador	Welding by electricity 40
****	· ·

TABLE OF CONTENTS OF

#### SCIENTIFIC AMERICAN SUPPLEMENT No. 576.

For the Week Ending January 15, 1887.

Price 10 cents. For sale by all newsdealers.

- Ef.ECTRICITY.—An Electrical Tachometer.—A new apparatus, the invention of Dr. T. Horn, of Leipsic, for slowing continuously the speed of rotation of alarie.—5 illustrations.

- III. GEOLOGY.—Some Features of the Recent Earthquake.—By W. T. MCGEE.—Personal experience and observations on the force and
- IV. MEDICINE.—Pepsir.—Its properties, methods of assay, relative merits, and standards of different kinds.
- V. METALLUBGY.—Improved Direct-acting Gas Furnace.—By JAMES HENDERSON.—A new furnace and process for the treatment of pig iron and ore, including a flame dephosphorizing.—I illustration.
- VI. MISCELLANEOUS.—Notes of a Voyage on the Nite.—Methods of irrigation by the chadoure and saghieb; extent of area thus wa-
- VIII. PHYSICS.—Fuel Calorimetry.—By B. H. THWAITE, F.C.S E., etc.—Different calorimeters described; the work of Dol

#### WAR AND INVENTION.

In view of the possibility-not to say strong probability-of war between two or more of the great European powers, it is desirable to note the immediate effect of such a war upon American interests. Its influence upon grain, stocks, petroleum, cotton, and manufactures will be, or has already been, discussed by the daily newspapers; but its importance to American inventors would be very great, and they will naturally be alert to take advantage of every opportunity if war should come. At first glance, a superficial thinker might imagine that war would interest a limited circle of inventors, those who deal with arms, ammunition, projectiles, great guns, armor, war, ships, torpedoes, and similar weapons or defensive devices but this would be taking a narrow view of the field open to the fertile inventor. Indeed, it is impossible. in the limits of a single article, to particularize and discuss the great array of devices with which the inventor could profitably deal just before and during a great war. It will be necessary, therefore, to treat the subject of war inventions under classified heads, and extend this article over more than one

Of course, as the primary object of war is to over power the enemy, and as that result is reached by killing or disabling men and by destroying fortifications, ships, railroads, and other important public property, the first place in war invention is properly given to engines of war, their equipment and their auxiliary attachments. Then would naturally follow the defensive class of inventions—forts, armor, floating batteries, and guns, carriages, and shields for barbor protection. But connected with these in operation. though not necessarily a part of them, are a thousand and one devices in almost every channel of inventive research; and doubtless it will be necessary to do little more than to suggest them, or to imply their want, to induce hundreds of active minds to follow up the suggestion to a practical and profitable result.

In arms, there is a pressing demand--hitherto only partly and unsatisfactorily filled—for magazine small arms. It is true that Germany has adopted the converted Mauser, and bas armed a number of her troops therewith; that France has also manufactured several thousands of modified breech loaders; that Austria has appropriated about four millions for the conversion of her present breech loader into a magazine gun; and that Great Britain is only deterred from expending an enormous sum on magazine guns by the fact that no satisfactory arm has yet been presented to her, although a few thousands of the Martini-Henry have been altered to carry seven cartridges in the stock. But in all these countries, military experts unhesitatingly admit that, while it may be, and doubtless is, a necessity to manufacture some kind of a magazine gun in order to keep pace with their possible antagonists, it is a practical certainty that all the present issues will be recalled and replaced by a more perfect weapon as soon asit is invented.

The improvement of heavy ordnance, armor, shells and other projectiles, fuses, ammunition, and fortifications, offers a wide field. Similarly, the construction of ships, both armor-clads, fast cruisers, rams, torpedo craft, and floating hatteries, presents opportunitles for novel designs and valuable invention, such as could make the fortunes of scores of inventors. All the varieties of mechanical contrivance needed for driving and working ships, pumping, steering, lightand pointing the heavy gnns—all these openings for inventive talent are made more accessible to inventors by the outbreak of a war.

Of course, attention is centered on explosive substances. While new combinations may be worked corporal's guard at the pass, upon which they were ont to produce greater explosive effect with more rapidly moving. But from Kenesaw Mount to the certainty of safety to the operator, there are numerous improvements possible in our mode of treating the little signal flags flashed a message over the heads those explosives already known. A great deal is yet of the enemy to Rome, where General Corse's brigade uncertain as to the proper kind of chargeof gunpowder for both ordnance and small arms. It is claimed time to repel one of the most bloody assaults of the that even in field pieces a considerable quantity of war, and Sherman's communications were saved. powder is blown out of the gun unconsumed, and Thus the importance of accurate and improved signal therefore wasted. There are many experiments needed to determine the proper size of grain and quality of powder used, and also the weight of charge for given weights of projectile, diameters and lengths of barrel. For small arms the test under water seems to present the most uniform and otherwise most satisfactory conditions. A tank strongly built, 12 feet long, 2 feet wide, and 8 feet deep, would enable a careful experimenter to make innumerable comparisons, such as: With a given charge of powder, to determine the weight of hall that will have the greatest range; with a given ball, to determine the most effective compare the range of different rifles; to compare difthe hest conditions for each arm and length of bore have been learned. These are only a few of the important tests that may be made.

The comfort and health of soldiers and sailors have brings a staff appointment; but when the service

become among the most important conditions of military and naval success. The healthy, well fed, and well clothed man will be effective at the and of a campaign, while the same amount of labor and hardship might kill or disable three men whose welfare had been neglected. Consequently, improved food and clothing will be readily adopted by military authorities. It is not to be expected that any one will try to invent or discover a food like Zucci's mysterious liquid, to sustain life without other sustenance; and the mere preservation of food is already brought to high perfection; but it is not impossible that a condensed, but palatable, food, of great nutritive value in proportion to its weight and bulk, would be acceptable to a war-making power for use on forced marches, especially now that promptness and speed are so important, and that the rapid moving of great bodies of men has been rendered so difficult by the necessity of moving their supplies with them. Equipments and accouterments are also susceptible of improvement. In the first two years of the civil war thirty-five patents were granted for inventions connected with the slinging of accouterments alone, but a great advance on those ideas is still possible.

It is a well known fact that inventions for preserving the health of the soldiers and sailors in war time have not kept pace with the devices for killing and wounding them. The application of sanitary laws to camps and ships may profitably be studied. The demand for all the articles needed in hospitals and on the field for the treatment of the wounded and the sick would be enormously increased by a general European war. Ambulances, stretchers, tourniquets, bandages, splints, surgical instruments, disinfectants, anæsthetics, and artificial limbs are a few of the subjects deserving attention.

The limited, yet important, use of the balloon during the Franco-Prussian war, 1870-71, showed that much might be expected of this machine in future wars. It is true that little progress toward perfection has been made, and the balloon to-day is but little better than in the days of Montgolfier and Pilatre de Rozier, about 100 years ago; but this fact is all the more reason for encouraging inventive genius to devote itself to the balloon, especially for use in war. In the Franco-Prussian war it was found that balloons could be penetrated by bullets at a height of 3,000 to 3,600 feet; but the escape of gas from one bullet hole was so slow that the balloon might desceud several miles from where it was hit. At a height of about 8,000 feet the best shots failed to hit the balloon, and that height was regarded as sufficient to insure safety from an enemy on the ground. It is not improbable that late improved firearms, machineguns, and shell rockets would destroy a balloon, even at a higher elevation than 8,000 feet; and anyhow it would be easy to invent counter balloons for attacking observation balloons sent up by an enemy, or shell balloons sent up to drop enormous projectiles into camps and cities. Some such devices are sure to be used in any great war if they give a reasonable promise of

All kinds of successful signal plans will be required in war time. During our civil war the Signal Corps performed work whose importance has never been popularly known or appreciated. Thus, at Allatoona Pass, in 1864, when General Hoodswung back upon General Sherman's line of communication between Nashville, Sherman's base of supplies, and Atlanta, ing, handling shot, shell, and torpedoes, and loading his headquarters, there is no doubt that, but for the Signal Corps, the pass would have been taken and held in such force that Sherman's whole army might have been unable to carry it. The Confederates held every road to the north, and there was a mere next Union signal station, 15 miles to the northwest, was waiting orders. Corse reached the pass just in work has been demonstrated.

(To be continued.)

#### PROMOTION BY SENIORITY.

Whether or no an officer should be promoted because of seniority or merit is a question which just now is attracting some attention in military circles; and justly, too, for, in the present attempt at reorganization of army and navy, it would seem essential that some reward he offered for efficiency and diligence. The necessity was long ago seen for offering to the men in the ranks of the army some inducement for weight of powder; with given charge and ball, to the exhibition of zeal and soldierly qualities, and a law was passed making it possible for merit, ferent lengths of bore in the same rifle, varying the regardless of length of service, to obtain a commission. powder charge both in quantity and character until But once an officer, nothing will avail, either in the army or navy, to press merit to the front. Capacity and industry may receive acknowledgment by detached and special service, just as favoritism or influence often waits to get from time what faithfulness has failed to

Those familiar with the military or naval station will scarcely fail to have been struck with the relative difference in the capacity and performance of the various officers. One devotes all his spare time to the study of some special department of the art of war; let it be small arms, heavy guns, torpedoes, powder, propulsion of ships, construction of forts, or the like. Another, and perhaps his superior officer, does not do anything save what is actually required of him in the discharge of his duties. He cannot find the road to diligence himself, nor is willing to take it when it is pointed out by others. But if his commission antedates the commissions of those who do work, he is secure. Let him devote a modicum of time to his studies—just enough to pass a possible or pending examination for promotion-and they cannot hope to pass him.

The annals of the civil war clearly illustrate how pernicious is this system of promotion by priority. Regular officers, of high rank too, were constantly found incapable of important command. They were slow and often stupid, neither progressive nor alert their chief ambition and occupation was to see that the ordinary routine of discipline was maintained, wholly forgetful that this was but secondary, and not the main object of keeping men afoot and ships afloat in time of war.

They could let an enemy escape or neglect to follow up an advantage, and lay themselves down to rest with ardent satisfaction that at least good order and 'military discipline was being observed throughout their commands; that aboard their ships the daily routine of detail and assignment was working smoothly, or in their camps that the proper disposition and alignment of tents was rigidly enforced.

There is another side, however, to this question of promotion by seniority, and one that should not be overlooked in its discussion. There are evils and abuses in the system of promotion by preferment quite as menacing, perhaps, as those which inhere in that of promotion by seniority. They are caused by favoritism and political influence. It is surely less disheartening to an officer, less demoralizing to a corps, to see merit go unrewarded than to witness incapacity go forward through the pressure of political "backing," or because of the whim or favoritism of a commanding officer. In the navy, because of the technicality of the duty, favoritism could perhaps do little to press incapables into important positions. It might serve to give them easy and pleasant posts, and that much it does at present; but in the army, promotion by seniority being displaced, influence and favoritism might, up to a certain point, lead to gross injustice, while yet its effects would scarcely be discernible, save to those immediately interested. As an example of this, a second lieutenant in the army might be jumped over the heads of several files of more efficient officers, and made a first lientenant, without such change materially endangering the proper ordering of a company or of the regiment of which it formed a part. But should an incapable naval lieutenant be promoted to a position where he was called upon to exercise the functions of navigating or executive officer, his incapacity would he at once apparent, might imperil the safety of his ship, and could not, therefore, be endured.

It would seem as if some means might be found of promoting, and thus encouraging, the efficient and faithful and industrious officer, whether in the army or navy, and, at the same time, maintaining a safeguard against unjust discrimination. Then, even the boy who is at Annapolis or West Point, and who to-day has little to look forward to, might, if possessed of soldierly qualities, ambition, and ability, be enabled, before his hair has turned white with age, to make a name for himself, and there would be nothing left for indolent officers, whether old or young, but toapply themselves to their profession or leave it.

#### MAN AND THE WILD ANIMAL.

Those who have carefully observed the management of wild animals in menageries, zoological gardens, and over the plates. in the pens of the animal dealers, must, at times, have been astonished at the ease with which hired men, comparatively unarmed, subdue beasts which we have been taught yield only to the blazing rifle, and fight gamely until death. A lion escapes from his cage, and cronches at the darkened end of the menagerie, Remembering the stories we have read of the ferocity of this beast and of the terrible scenes at the lion hunt, we can imagine only one mode of action. The keepers should arm themselves with rifles, hide behind barriers, and open a rapid fire upon him. To our surprise, they don't do this. They simply wheel a great cage up to him, fall upon him with clubs, and thrash away until he enters it.

A few weeks ago, an anaconda 17 feet long broke we expect to see him fall upon the nearest human a slight washing, the developed plate is fixed in a often looked for it in the tropics.

Surely, it will take armed and resolute men to capture him! No; on the contrary, this is not required; and it must have been with a feeling akin to disappointment that those who bad read of the ferocity of the anaconda saw one man, armed only with a blanket, advance and seize him by the throat, while two others, also unarmed, grasp bis tail, and then the trio, still holding on, carry him through the streets and thrust him back into the den whence he had been

Not long since, the writer saw Mr. Thomson, a dealer in live animals, open a box containing an anaconda, quite as long as this one, take the reptile by the throat, and cannly examine his mouth, opened though it was in rage, to look for cancerous humors. Then from adjoining shelves he took python after py thon, each about 10 feet long, and examined them in like manner. Only last week, at the place of another dealer (Reiche), a big, powerful Syrian bear, a type known for its ferocity, was subdued without thefiring of a shot. The bear broke through iron bars half an inch thick, and, standing up with his back against a cage of monkeys, thrust his terrible paws threaten 170 sections, 6 ft. apart. The ends of these sloping ingly toward three keepers gathered about him. He didn't have a chance to use them, however, for he was the river with 11/4 in, iron bolts, and 4,000,000 ft. of timbelabored with clubs until glad to get back again into his cage. On a pedestal near the gate of the Cincinnati Zoological Gardens, there recently stood the stuffed figure of a donkey which, when alive, withstood the attack of a lion and beat him off. The lion, it seems, had broken out of his cage and escaped to a wood near by. On a grassy hillock adjoining, a donkey lay stretched in placid slumber—a slumber that was rudely disturbed, by the lion, who, in a few bounds, was upon him. When the donkey felt the great mass of flesh descend upon him as if from the clouds. he was stunned and indignant, but not frightened, perhaps because he had never read any of the wonderful stories about the lion. He quickly recovered from the blow, and, rising, shot out both hind feet at the same time, and caught the lion squarely in the forehead. Badly hnrt, the lion skulked off, and later the donkey died of the wound he received at the onset.

#### PHOTOGRAPHIC NOTES,

Development of Dry Plate Lantern Slides.-Plates having a sensitometer register of 12 or 13 are mostly used for making lantern slides, and it is generally advised that they be developed with the ferrous oxalate, or more commonly called iron, developer, if clear high lights and a warm brown color is desired.

The use of the pyro developer is now so general for negatives that it affords a great convenience to the amateur in case it can also be employed for the development of transparencies.

It is only within a recent period that it has been recommended for this purpose, one method being the use of dry pyro in connection with sulphite and carbonate of soda.

From some experiments we have lately made, we have ascertained that it is possible to obtain lantern transparencies of superior merit very easily and quickly by using Beach's sulphurous acid pyro and potash solutions.

We repeat the formula as heretofore published:

No. 1.—PYRO SOLUTION.
Sulphite woda chem. pure,
When cool to 70% Fah., add:
Sulphurous acid
No. 2.—POTASH SOLUTION.
A. {Carbonate of potash chem, pure

Combine A and B in one solution. •

To develop four 31/4×4 lantern slide plates at one time, place them in a  $6\frac{1}{2} \times 8\frac{1}{2}$  developing tray, then prepare a developer as follows: 3 ounces of water and 40 minims of No. 1 and 30 minims of No. 2; flow it

will commence and the image will appear very slowly. Continue the development until the shadows look quite black, otherwise the plates will fix out too thin. In case the development hangs back, a few drops of the potash solution should be sided.

If the exposure is correct, a clear, crisp, blackisb brown transparency will result. The method we employed was, to place the printing frame holding the sensitive plate in contact with the negative, at a distance of two feet froin the flame of a one inch wick of a kerosene lamp, making an exposure of from 25 to 40 seconds, according to the density of the negative. No staining of the plate appeared, which indicated that as long as sufficient sulphite of soda is employed, the

is performed, the officer returns to his old place, and being, infold him in his toils, and crush him to a saturated solution of fresh hypo, then washed in changing water for one hour and dried. After mounting, it is then ready to be shown in the lantern. The process as a whole is exceedingly simple, and affords a pleasant and profitable amusement for long winter evenings.

#### The Holyoke Dam.

In a recent number of the Transactions of the American Society of Civil Engineers, an elaborate illustrated paper is given by Mr. Clemens Herschell, a member, on the work done for preserving the dam at Holyoke, Mass., in 1885. The dam belongs to the Holyoke Water Power Company. The second and present dam at Holyoke, that succeeded the first construction, which gave way in 1848, was begun and finished a year later. The length is 1,017 ft., or one-fifth of a mile. At the end are abutments of heavy masonry, between which the dam is composed of heavy timbers, which are built up so as to present on the upper side a surface of plank at an angle of 21 degrees 45 minutes to the water. The timbers, which cross the river transversely, are supported by other timbers at right angles, arranged in timbers are spiked to the solid rock at the bottom of ber are contained in the structure, which, being under water, is protected from decay.

Gravel was filled in and pounded down at the foot of dam, which is protected also by concrete. The open spaces were packed solidly with stone to the height of 10 ft. The height of dam vertically is 30 ft. The sloped top is planked to a thickness of 18 in., in three layers of 6 in., all spiked and bound together. The rolling top or combing was covered with sheets of hoiler plate extending the whole length of dam. The graveling on the bed of river begins 70 ft. above the dam, and is carried over 30 ft. of the sloping surface, which is 92 ft. in length from the foot to the crest.

A section of the structure shows the transverse and sloping timbers, and the filling of stone, and a description is given of the experiences of 1849 to 1868, and of the damaging effect of the falling water over the dam, which reached 121/2 ft. in 1862. The fall of such a volume of water for 30 ft. naturally cut a seam in the layers of rock, and the falling over of logs of timber and ice did serious damage to the foundation and structure of the face of dam. It was found on inspection that the ledge had been washed out in places to a considerable depth, and caused the dam to be seriously undermined and the timbers to give way. To remedy these defects, an apron was built on the down stream in section exceeding the old dam. It was built of round logs laid up in perpendicular bins, 6 ft. square, and filled up to the top with stone, and covered at the sloped top with maple, beech, and other hard woud planks, 6 in. thick. The lower courses were built afloat, and in sections 150 ft. long, fitted to the irregular bottom of the river, and sunk by loading with stone. The effect of the apron has been to prevent further undermining action next the heel of the dam, though a new pool was formed below the dam.

The author goes on to describe the breaks in the crest of dam and the cribs used for repairing them. These cribs were sunk so as to inclose the breaks in the plank covering of dams, and consisted of boxes without top or bottom, the under side cut off on a level to fit the back of dam. Sketches of the large 40 ft. by 45 ft. crib used in 1884 to cover a hole in the dam are given. These are framed together with upright and horizontal pieces planked over.

The author describes other plans to meet breaks in the dam covering by subcutaneous injection of gravel, and the use of coffer dams to reach the crest of dain, by which means a length of a hundred feet, 20 ft. wide, could be laid dry. Drawings of the coffer dams used, a design for a stone dam, and several photographic views illustrate the work.

#### The Green Ray.

The green ray is a flash of emerald colored light, said to be observed sometimes for a second or half a second at the moment the sun's disk disappears below the .In the course of three or four minutes development horizon, and just when one sees only a very small segment of its surface. Tourists in Egypt and the Red Sea testify to the phenomenon. Some consider it objective, and others believe it to be subjective. According to a letter of M. De Maubeuge to M. Mascart, the well known French physicist, the phenomenon has been several times observed in the Red Sea at the rising of the sun. M. De Maubeuge particularly noticed it, he states, in October, and the first impression of his eye and that of his assistant was a beautiful emerald green. He has also seen it at sunrises behind mountains elevated from 1 deg. to 2 deg. above the horizon. These observations tend to prove that it is an objective phenomenon. He has also observed it at the setting of the sun. There was not the least cloud between the away while being carried across a public park in New pyro stain will be prevented; no after clearing solution orb and spectator, and the air was pure, but humid. York city. With vivid pictures of the exploits of of citric acid or alum was used. Several plates may the same phenomenon has not been observed by him this reptile in the Amazon watersbed before our eyes, be developed successively in the same solution. After from the moon, Venus, or any star, although he has

WATER GAUGE FOR STEAM BOILERS.

shell closed at the ends, and made with side openings

near the top and bottom, and having projecting flanges

that form connections with the steam and water space

of the boiler. A narrow chamber is formed in the

gauge by a partition that is perforated near its top


and bottom, to permit the entrance of steam and water, and equalize the pressure which preserves the equili-

brium of the water, and also checks its agitation.

The body of the gauge consists of a hollow metallic

#### IMPROVED STEAM BOILER.

The upper ends of the flues of vertical boilers, as commonly constructed, are exposed to hot steam noon the cranes. In a machine of this kind, of course cranes one side and the heat of the fire upon the other, and are requisite with jibs having range enough to deal steam and fire. The result is that the flues become carry upward of two tons at the point of the jib safely. leaky, and are eventually destroyed. In the boiler here But hitherto, with the "cam and lever" type of maillustrated, and which is the invention of Mr. Wm. J. chine, now so greatly preferred by ship platers, it has Chapman, of 97 Forest Street, Rutland, Vt., the upper ends and the flues are continuously submerged in positions without coming in the way of the driving water. The body of the boiler is formed with a recessed



CHAPMAN'S IMPROVED STEAM BOILER.

head, surrounding which is an annular space provided with outlet pipes. Resting upon the head is a chamber of the same diameter as the boiler, and within which is a hollow cone. The internal diameter of the base of the cone is the same as that of the recessed head, and the cone and head together form a smoke chamber, in which are received the products of combustion passing through the flues. In the side of the chamber, near the bottom, are inserted tubes that connect with the tubes in the body of the boiler. These tubes establish communication between the upper part of the body and the lower part of the chamber. As the water level is maintained above the mouths of the tubes, the submerging of the flues is always insured. The chamber, in addition to raising the water level

so that the flues are protected, provides efficient steam room, increases the heating surface, and utilizes the heat of the flues, which would otherwise pass directly to the smoke pipe and be lost. Whenever necessary, the chamber can be readily removed.

#### LARGE PUNCHING AND SHEARING MACHINE.

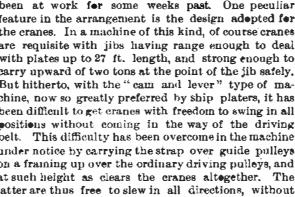
Owing to the great breadth, as well as length, of steel plates which shipbuilders can now procure, and which it has been found most advantageous in many ways to adoptparticularly in the plating of large vessels-a necessity has arisen for punching and shearing machines with gaps of a depth not hitherto thought of. The machine which we now illustrate has to punch and shear 11/2 in, steel plates, but the power required to do that is not the only element which renders necessary so large and heavy a machine. The depth of the gap, more than anything else, regulates the size and weight of such a tool; and as the gaps on the above machine are 42 in. deep, admitting of punching holes in the center of a plate 7ft. wide. some idea may be formed of the proportions of the machine. Messrs. James Bennie & Co., says The Engineer, have just completed two of these for Mesers. Harland & Wolff's extensive ship yard at Belfast, and one of them has

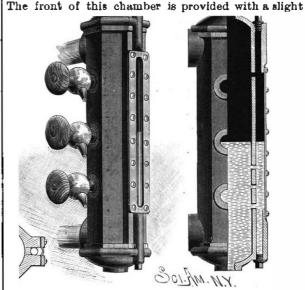
been at work for some weeks past. One peculiar feature in the arrangement is the design adopted for the flue sheet is similarly subjected to the action of with plates up to 27 ft. length, and strong enough to been difficult to get cranes with freedom to swing in all belt. This difficulty has been overcome in the machine under notice by carrying the strap over guide pulleys on a framing up over the ordinary driving pulleys, and at such height as clears the cranes altegether. The latter are thus free to slew in all directions, without being interfered with by the driving belt.

The design will be readily understood from the illustration, although, to save space, the cranes are shown with the jibs cut off short. It is well known that, for obvious reasons, it is a bad practice to carry the upper end of a crane post up to the roof of the building for support there. By the above arrangement the framing carrying the guide pulleys is made to form a substantial support for the top end of the crane post, and thus the mathine becomes self-contained, and might be placed in any outside shed or building.

#### Alloys.

In a recent lecture, Professor Austen Roberts mentioned that the union of copper and antimony by fusion produces a violet alloy when the propertions are so arranged that there is 51 per cent of copper and 49 per cent of antimony in the mixture. This alloy was well known to the early chemists, but, unfortunately, it is brittle and difficult to work, so that its beautiful color can hardly be utilized in art. The addition of a small quantity of tin to copper hardens it, and converts it, from a physical and mechanical point of view, into a different metal. The addition of zinc and a certain amount of lead to tin and copper confers upon the metal copper the property of receiving, when exposed to the atmosphere, varying shades of deep velvety brown, characteristic of the bronze which has from remote antiquity been used for artistic purposes.





CHERR'S WATER GAUGE FOR STEAM BOILERS,

opening, covered with a plate of mica, through which the height of the water can be seen. The mica is held in place by a flat metallic frame, secured to the body of the gauge by screws, and is swelled outwardly so as to present a convex surface, as shown in the cross sectional view, so that the water may be seen by the attendant when in a position at an angle to the gauge. Openings in the opposite ends of the chamber are closed by screw plugs, which can be removed when it is necessary to clear the chamber or clean the mica. The advantages attending the use of mica in this situation are


manifest as compared with glass, there being no danger of fracture resulting from fluctuations of temperature or pressure to which the gauge may be subjected. The gauge may be provided with

This invention has been patented by Mr. Thomas H. Cheek, of Chattanooga, Tenn.

#### Chimneys.

For those parts of a chimney which are supported throughout, stone may, under some circumstances, be admissible, but brick is always preferable for the purpose. The abutments of a chimney should be tied into the walls by wrought iron bars of sufficient number and strength, turned up and down at the ends, and built into the jambs for several inches on each side. No part of a flue should be of less thickness than half a brick, or

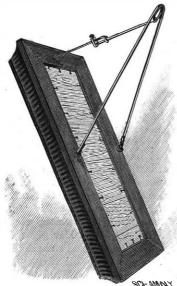
41/2 inches. Where slabs of stone or slate are placed level with a floor before the opening of a chimney, they should invariably be laid in sound mortar, cement, or other incombustible and non-conducting substance, and it should be at a distance of not less than 41/2 inches from the joists, flooring, or any other woodwork. A chimney built only up to the roof and stepping at that point is always dangerous. Every chimney in a house should be perfectly distinct and separate from every other chimney. from the hearth to the external opening. Chimneys may safely be built in stacks, but they should on no account have any connection within the stacks. Brickwork around flues should not be less than 41/2 inches thick in any part. By the Code Napoleon it was not permitted to build a chimney against the wall of an adjoining house without isolating it by an intermediate wall of sufficient thickness to prevent heat passing to the neighboring premises .- The Architect.



LARGE PUNCHING AND SHEARING MACHINE

#### PICTURE FRAME ATTACRMENT.

This simple and efficient device is for suspending picture frames and mirrors at a fixed angle against the wall. The ends of the holding wire are bent into the



form of hooks, which engage and encircling the main wire.

opposite end/of the wire is pointed, so that it will retain its position when brought into engagement with the back of the frame. In order not to injure the frame, the pointed end may be replaced by a rubber pad to bear against the frame. It is evident that by means of this device, the frame may be placed at any desired inclination in regard to the surface against which it

This invention has been patented by Messrs. M. A. Gerber & E. J. Nicholas, of Lost Creek, Pa.

#### COMBINED PULVEBIZER AND PLOW.

This combined pulverizer and plow is so designed as to cut the furrow slices into strips, pulverize them, and

with screw eyes back of the frame, form a spiral loop, upon which is rewith a slide having a set screw. the slide passes a wire having a angles at one end,

EVANS' COMBINED PULVERIZER AND PLOW.

to the axle of the driving wheels. To the opposite side standards, in the inner sides of which are vertical grooves, in which slide bars carrying the ends of a shaft upon which are placed loose circular colters which, as the machine is drawn forward, cut the furrow slice into narrow strips. Retween the lower parts of the colters are placed the points of narrow, slightly curved plows, whose shanks are attached to the forward end of an arched trough, so that the narrow strips of the slice will pass through the trough and fall in front of the turn plow, which can be adjusted so as to govern the depth to which it enters the ground. By means of a suitably arranged lever, the forward end of the trough. the narrow plows, and the circular colters can be raised by one movement. The arched middle part of the trough has slots formed in it in line with the plows, to receive the fingers attached to a cylinder revolved by endless bands passing around pulleys on the drive wheels. These fingers move much faster than the strips of the furrow slice through the trough, so that they will tear in pieces and pulverize the strips. With this construction the furrow slice will be cut into strips, pulverized, and deposited in front of the plow, which will then turn it under. This invention has been patented by Mr. Daniel W. Evans, of Sherman, Ohio.

SOMEBODY has compared the world to a beehive The empty comb represents the possibilities of life, which may be filled with honey or stuffed with bee bread; and as in gathering honey the bee uses the sting as a spatula, and mingles a portion of its sting poison with the sweet for the sake of preserving it, so the wealth which the human bee accumulates lasts all the better when deposited little at a time at an expense of much care and labor.

#### Creeping of Varnish.

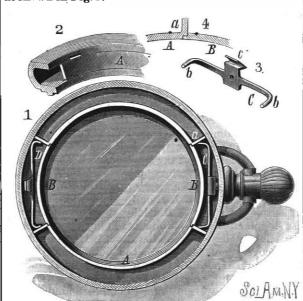
We often meet with this trouble, especially in light colored gears, where oil has been used in the colors, and in almost every case where oil and varnish are combined in the varnish and color. One way to get over the difficulty is to give the job two coats of the true color, and then a light coat of pure varnish without any inserted in the in; but when you cannot take the time for that, and are compelled to have your varnish and color strong, The middle of the you can adopt the following two plans, which we have wire is bent to found have answered the purpose. As creeping is caused principally by sweating, which throws off from it instead of attracting to it, we must try and get rid of ceived an eye that false tack, which is nothing but a thin crust of oil formed on the end | held in its place by the other ingredients in the color, of a wire, provid- just as gold sizing standing over night exposed to ed at its free end sulphur from the stove will have a thin coating of sulphur; and although you might lay the gold on, and to all appearance it would be all right, yet if you attempted Through a hole in to wash it off, you would find it would leave solidly.

The oil in the color acts in conjunction with the var nish just the same; the oil, being lighter in body than loop bent at right | the varnish, rises to the surface, and, although seemingly hard, has that false gloss and tack which must be taken away before you can proceed. Where you can-The not with safety rub it off, without running the risk of marring the looks of the job, take castile soap, and, instead of rubbing it, wash it. It is best, if you can, to take each part separate, except when you are varnishing, which in that case involves the washing of the whole job at once. You should always wipe off with a medium damp chamois skin, one not too dry, so as to retain enough dampness to insure safety. Even after you have gone through the above, if, after all your trouble; you still find places that have probably been missed or slighted in the washing, and detect the creeping, just throw a little pure water into your varnish, stir up thoroughly, and proceed just as you would if you had no trouble. Sometimes the creeping will occur in spots, and can, in striping, he stopped by then turn them under. The forward end of the frame | breathing heavily upon the place, running over it at once with the stripe.—Carriage Monthly.

#### IMPROVED SPRING AND DUST GUARD FOR WATCH CASES.

The object of this invention, which has been patented by Mr. Robert L. Stufft, of Scottdale, Pa., is to provide for watch cases a dust guard which may be readily applied and removed, and which will support the lifting and catch springs. The strips, A, forming the side pieces of the guard, are of sufficient width to fit into the band of the case, and their ends, a, are bent outward and fitted into the space in the central part of the watch case body. Between the ends are fitted the curved strips, B, which complete the metallic circle around the movement. In the chamber opposite the pendant is fitted a flat spring, C, having its ends, b, turned backward and resting against the ends,  $a_i$  of the strips, A. Upon the middle of the spring is formed a catch, c, which engages with the rim of the cover. This spring is acted on by the push pin in the usual way. In the chamber in the opposite side of

is supported by a wheel, and the rear part is attached the case is a flat spring, D, provided with a curved being cut away, to arm which engages the shoulder of the case cover. of the forward part of the frame are attached wide The springgare light, easily applied, and readily replaced in case of breakage, it being only becessary to spindle is an index remove one of the curved strips, B, to gain access to the chamber. The sections of the dust guard, being indicates on a graduclosely fitted and pressed into place between the ated scale, on top of the flanges of the center ring of the case, afford a strong oil cup body, the extent protection, and add to the stiffness and strength of of opening of the spinthat part of the case. The sections can be removed by inserting an edged tool in a small opening arranged as shown in Fig. 2.



STUFFT'S IMPROVED SPRING AND DUST GUARD FOR WATOR CARRE

#### FOLDING STEP LADDER.

The accompanying cut represents a folding step ladder, opened and closed, made of hard wood and ingeniously bolted and braced in such a manner as to form a strong, complete, useful, and handy ladder.

When folded it occupies a space of only four inches, so that it may be put in the pantry or behind any door where it will be out of the way, and yet be within convenient reach, thus saving the trouble of searching the cellar and garret, and perhaps finding the ladder in the yard in a condition unfit to be brought in the house. This compactness is of advantage to dealers, owing to the small amount of space occupied and the low cost of transportation. When used by painters, it can

#### RUSSELL'S FOLDING STEP LADDER,


easily be carried under the arm, and for use as an article of household furniture it can be converted into a very neat hall rack.

This invention has been patented by Mr. H. C. Russell, of 240 Robert Street, Toronto, Canada.

#### IMPROVED OIL CUP.

This oil cup may be applied to the journal bearings and moving parts of machinery, but is especially adapted to the lubrication of the rod and wrist pin connections of locomotive and other engines. It can be easily adjusted to regulate the feed of oil. The body of the cup is chambered to receive the oil, and has a neck by which it may be attached to the bearing. At the bottom of a central hole in the base is a tapering seat, below which is a passage through which the oil flows. The hole is threaded to receive the lower end of a spindle, which is beveled to fit the seat. The upper end of the spindle is steadied by bent arms or elastic wires, which bear against the

inner part of the body. The end of the spindle has an oblique passage which communicates with the oil chamber and with the hole, the threads on the spindle below the opening allow the oil to escape freely. Fixed to the finger, or pointer, which dle at the seat. A recess around the bottom of the chamber forms a pocket to hold sedi-



ment and prevent its passage to the parts to be oiled. When the cup is used on a wrist pin, it is provided with a screw cap fitting air tight, the bodily swing of the cup then insuring proper feed of the oil. When the cup is used on stationary bearings, it is fitted with a slip cap or cover, having a vent hole to insure flow of the lubricant. It is obvious that the cap can be removed to replenish the oil or clean the cup without altering the adjustment of the spindle, while the index finger and scale previde for almost instantly resetting the spindle to continue the same feed of oil, should the spindle be removed for any purpose.

This invention has been patented by Mr. Herman A. Todd, of Evanston, Wyoming.

A SCIENTIFIC FISH STORY.—An Italian has discovered that fishes are fond of music. To one Signor Garetti the honor of the discovery is said to be due; and recently, with a party of friends, he is said to have tried the experiment on Lake Geneva, which proved quite successful. Musical notes, especially those produced by the human voice, attracted the fishes in great numbers around the boat. Fishermen should try the experiment.

#### Trial of the Spanish Twin Screw Torpedo Cruiser

The development of high-speed vessels is one of the development is due to improvements in the system of construction of hull, improvements in forms of vessels, improvements in forms of propellers, and, more than these, in the development of the locomotive type of boiler for marine purposes and in the increased speed at which engines are now run. The most recent development of this combination has been made in the

She was prejected by Admiral Pezuela, who was then the Spanish Minister of Marine, who requested several British shipbuilders to submit a design of a sea-going vessel of about 350 tons displacement, with as high a speed as could be obtained. Messrs. Thomson's design was accepted, on account of the high speed promised. The vessel has since been built, and was put through her first official trial successfully. The conditions of trial proposed by the builders, and accepted by the Spanish Covernment, were that she was first to be run three times upon the measured mile, then to run at full speed for three consecutive hours; after this she was again to be run three times upon the measured mile. From the results of the mile runs the speeds upon the three hours' run were to be deter-

This severe trial was successfully carried out on Dec. 18, in the presence of a commission of Spanish naval officers appointed by the Minister of Marine. The following were the members of the commission: Commo dore Casariego, Commodore Montojo, Captains Villaamil, Romero, Elduaven, and Goitia. The vessel was tried at the Admiralty knot, at Wemyss Bay, Firth of Clyde, and afterward ran out to sea about thirty-five knots. The results of the whole day's running show that the Destructor attained a mean speed of 22:65 knots(a little over 26 miles) per hour continuously for four hours, including the time occupied in running the mile. The weights carried on this trial were equivalent to having the vessel's armament of one 9 centimeter gun, four 6 pounder rapid firing, and atwo 47 milli meter Hotchkiss revolving cannon, with all ammunition complete, five torpedo tubes, and ten torpedoes the crew and their provisions and effects, all spare gear, tools, and fresh water for machinery; the vessel complete in all respects for sea, and with sufficient coa on board to carry her at 111/2 knots for 1,800 knots.

The machinery of this vessel is of the high-speed torpedo boat type, but is very much larger. There are two sets, each developing 2,000 indicated horse power. They are triple expansion, and have been designed to run at 350 revolutions per minute. The engine room is divided into two separate watertight compartments, each side being protected by a three quarter inch bulk head and coal bunkers. The boilers are of the locomo tive type, but have several important improvements introduced by the builders. They are four in number. sach in a separate watertight compartment. The advantage of this minute subdivision is obvious, not only most excellent reason. for purposes of buoyancy, but for subdivision of effects of accident of any kind. These boilers are protected by coal bunkers in the same way as the engines. There is a transverse bunker before the boilers, and before this is a bulkhead 11/4 inches thick, which protects the machinery from raking fire. Abaft of the engines is a cross bunker, which affords similar protection from aft. The machinery worked very successfully, the boilers showing no sign of priming or leakage. The forced draught was very moderate, being only 2 inches. The results of these trials will be particularly interesting to war-ship engineers at the present time, as attempts have been made by the Admiralty to introduce this type of machinery more generally into war ships, but they have not yet been very successful. It is only by great care and fortunate experience that it is possible to avoid disaster in this type of boiler and engine when worked in groups in large ships.

The vessel had a run of 185 knots, in order to determine her consumption at about 11 knots; and it was determined that with the amount of coal she can carry in her bunkers, she can steam 5,100 knots at 111/2 knots per hour. This same quantity of coal will carry her 700 knots at full speed. In addition to the members of about the slope. The hill commences at the edge of the Spanish commission, there were present at the trials Mr. Bakewell and Mr. Bennett, of the Admiralty, Mr. J. R. Thomson, Mr. G. P. Thomson, Mr. Parker, Mr. C. D. Haynes, Mr. Biles, Captain Celies.

This vessel is interesting in many respects. She is not the first bigh-speed twin-screw vessel built in this country, but she is the second, the first being the Russian torpedo boat Wiborg, of 168 tons displacement, which also was built by Messrs. Thomson. The Destructor's value consists not only in her high speed, but in the fact that she is able to maintain this sneed in a seaway. Recently she was taken to sea with the Spanish commission on board, and in a heavy sea she maintained a speed of 22 knots for four hours. The duplication of her machinery is an enormous advantage to her, compared with a single-screw ship. Her turning powers are good, as she has a very large afterrudder, and also an auxiliary bow rudder. She turns a

complete circle in about 11/4 minutes and of less than three times her length. The protection by thick plates of the vital parts will be of value to her if she features of naval architecture of the present day. This is ever attacked by machine guns. As it seems to be almost certain that high speed cannot be maintained in a seaway in a vessel of smaller size than this, we may confidently look to the Destructor as the forerunner of a large number of other similar vessels, whose chief characteristic will be their speed at sea. It is to be regretted that this vessel is not the property of our own Admiralty, but we have no doubt that the Grass hopper type, though slower, will, if their machinery is successful, be useful ships of the same type. -The En-

#### COMFORT AND STYLE TOO.

So long as it is the fashion for ladies to wear bustless of the pronounced amplitude now favored by so many of the fair sex, we do not see why the fact may not be taken advantage of to introduce an invention calculated to make it convenient for them frequently to rest

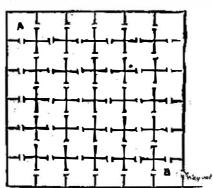


COMBINED STOOL AND BUSTLE.

from the fatigue of long standing or walking. Such at least, we presume to be the idea of the inventor of the device shown in the accompanying illustration, for which a patent bas recently been issued. The transformation the style bas effected in the appearance of a lady properly fitted out in walking costume is something really wonderful, and we are not surprised, therefore, that several other inventors have rushed into the same field, with devices which would not otherwise have been thought of.

#### A PUZZLE.

The following I believe has a solution, but what that solution may be I by no means promise to tell—for a



The figure represents the plan of a prison with intercommunicating cells(bless the Latin); a prisoner in A is offered his freedom if he can make his way to B after passing once, and once only, through all the \$6 cells. How is he to do it ?-Knowledge.

#### What About Duluth

the lake. Ten minutes' climbing from the docks takes one through the railroad yards, the business section, and into the suburbs. Still there is plenty of hill-ahead. You are not much more than half way up when you reach the outerfringe of the handsome residences. But there is no need of going higher just now, for an "about face" presents a view of all Duluth, and at left as you stand facing the lake there stretches out that singular formation, Minnesota Point. Seven miles long, slightly curved, averaging about 700 feet in width, with a covering of, pine trees, the point looks like a ged shore line of Wisconsin for the other boundary, is an inner harbor. Away in the distance a headland clover, peas, and beans."

from the Wisconsin shore extends into the lake toward the extremity of Minnesota Point. That is Wisconsin Point; and between the two points was formerly the entrance to this harbor, seven miles long and from two to three miles wide.

But Duluth saw an opportunity to improve upon nature. She cut a canal 200 feet wide and 30 feet deep across Minnesota Point a few furlongs out, and now the largest steamships move into the improved harbor between Minnesota and Rice's Points, and take their places at elevator or warehouse or dock, as business requires, while the sailing vessels furl their canvas at the mouth of the canal and in five minutes are towed to their destination. This was a natural harbor, but it was susceptible of considerable improvement. Dredges have worked out slips and basins, piling the gravel within the shore line until the harbor is deep water, and the docks are to a considerable extent of solid earth. The largest lake vessels lie alongside the warehouses and elevators, and all around is a network of railroad tracks. It matters little to Duluth, commercially speaking, if the bill is steep. Her gigantic trade is handled on the water fronts, and such facilities never were surpassed. When the full advantage is taken of what nature has here provided, Duluth will have fifty miles of dock line.—Coal Trade Journal.

#### ----How Gold is Exported.

The process of shipping gold across the ocean is thus described by the Boston Commercial Bulletin:

Each keg contains \$50,000 in clear gold. It is from the Bank of America, at New York, that most of the gold is shipped from that city. The foreign steamships sailing from Boston now carry little or no gold, although the reverse was the case years ago.

The shipments of gold are not generally on the bank's account. At a first glance, persons might well suppose that when the demand arises for gold to send abroad, the shipper would only have to send in his order for his hundreds of thousands to the sub-treasury, where millions of specie are on deposit. But there are sufficient reasons why this plan will not work. The sub-treasury can pay out its coin only to creditors of the government. With the Bank of America the associated banks keep on deposit constantly an enormous sum of gold, sometimes amounting to \$40,000,000. To the members of the bank association the Bank of America issues its own certificates against these deposits, redeemable on demand. So, when there is occasion for making a gold shipment, the coin is prepared for that purpose in the rear office of that bank; here it is bagged and kegged and made ready for ship-

Kegs in which gold is packed—"specie kegs" as they are called-are made of extra hard wood. They must have an extra iron hoop. Specie is not thrown loosely into a keg, nor, upon the other hand, is it carefully wrapped in tissue paper and piled up one coin upon another. The keg serves only as a protection for canvas bags, into which the gold is placed in the ordinary hit and miss fashion of pennies in a man's pocket. Into each bag go \$5,000, and ten bags fill a

In the interests of security, each keg is treated to what is technically known among the shippers as the "red taping" process. At each end of the keg, in the projecting rim of the staves above the head, are bored four holes at equidistant intervals. A piece of red tape is run through these holes, crossing on the head of the keg, and the ends finally meet in the center. At the point of meeting, the tape is sealed to the keg's head by wax bearing the stamp of the shipper. Gold crosses the ocean very much as does every other kind of freight, without any special looking after. The average rate of insurance is about \$2,000 on a shipment of \$1,000,000. There are shippers wbo do not insure. Having to ship \$1,000,000, they give it in equal parts to half a dozen different vessels. It is a strict rule with some firms never to trust more than \$250,000 at a time on any one ship.

A certain party furnishes all the kegs for gold, and packs them. The man who does this is a monopolist Duluth is a side hill city. There is nothing gentle in his way. Shippers of large amounts always lose a few dollars by abrasion, but not exceeding sixteen ounces on a million dollar shipment. The only protection to be found against abrasion lies in the shipment of gold in bars instead of coin. Gold bars are not readily obtained.

#### Culture of Asparagus,

Mr. Joseph Harris argues, in the American Agriculyour feet lies the finest harbor in the world. On the turist, that "the plants which contain comparatively little nitrogen require a 'sap of the soil,' rich, rather than poor, in nitrogen. Turnips contain comparatively little phosphates, and yet soluble phosphates are found of special value as a manure for turnips. gigantic green needle. It is a natural breakwater. Wheat and barley contain comparatively little nitro-Outside the point is a great lake. Inside, with the rag- gen, while clover, peas, and beans contain a high proportion of nitrogen; and yet it is a well known a harbor. At your feet on the right, Rice's Point jute fact that to produce a good crop of wheat or barley, out and curves toward the Minnesota Point, making the sap of the soil must be richer in nitrogenthan for

#### Carrespondence.

#### Remarkable Runaway of an Engine.

To the Editor of the Scientific American:

We had a runaway of an engine here Friday afternoon, Dec. 17, about 1 o'clock. As engine No. 27 of the C., H. & D. R.R. was backing around the curve from the bridge for the purpose of taking water, the second section of train No. 17, engine 73, in charge of engineer ◆eorge Long and fireman ◆eorge Reaves, was sighted. Engineer W. . Stump, of 27, reversed his engine and threw her wide open, in hope of getting her out of the way, but was too late, and the engine, coming down. crashed into the other, stove in the rear end of the tender and broke the tender loose from the engine, whose throttle valve had been thrown wide open. The men jumped to save theirlives, and the engine proper, not being hurt, started forward at a frightful speed, tearing down the main track toward the Union Depot at the rate of about 55 or 60 miles an hour. When she struck 6th St., she jumped the track and ran along ou the ground, breaking the heavy steel rails and knocking off five switch standards, finally finding her way back on the C., C., C. & I. track, on which she rushed through the depot out to Carlton, seven miles distant, where she stopped on account of steam going down. No one was killed or injured by this remarkable runaway. O. E. V.

Dayton, O., Dec. 18, 1886.

#### Planing Mill Explosion.

To the Editor of the Scientific American:

The recent explosion at East Cambridge, Mass., said to be attributable to the ignition of "minute wood dust," has suddenly become important to planing mill owners. Whether wood dust is explosive or not is a question to be considered.

I think it was settled not long ago that the dust in flouring mills is explosive, but I have never heard that wood dust, whether fine or otherwise, is explosive. Judging from my own observation for the last twentyfive years of the firing of steam boilers with shavings, the most reasonable theory that I am able to form is this. That the East Cambridge furnace was stuffed so full of shavings as to smother the flame; the furnace door was closed before the flame had started; the grates being completely covered, the fuel smouldered, accumulating gases for some little time, which, if left to itself, would soon have exploded without the intervention of the puff of air from the trapdoor which "bulg-

If dust had anything to do with the explosion (which I doubt), it may have been like the priming in an oldfashioned flint lock gun, which explodes the charge in the barrel; and, in the case referred to, the trap door was the flint that struck the spark.

WM. W. HUBBARD.

Manchester, N. H., Dec. 20, 1886.

#### Important to Inventors.

To the Editor of the Scientific American:

In your issue of Nov. 13, 1886, in an article on the "Bell Telephone Monopoly," you use these words, when descanting upon the House Telephone of 1868: "But a device is protected by letters patent for all possible uses."

What I desire to know, and what others would like to have your opinion upon, is whether it is a settled, unquestioned principle of patent law that an inventor is the absolute ownerunder his patent of every use to which his invention may be put, in case his specifications and claims do not mention them? To illustrate An inveutor makes a new and novel hen's nest-one that the egg, to prevent the encroachment of egg-suck ing dogs, rats, "varmints," etc., falls through a little trap door in the bottom into a close receptacle. Now if it should be found that said hen's nest was an excellent nest patent? In other words, Royal E. House, in 1868, made a delicate receiver for receiving the Morse ticks or pulsations, and nearly twenty years afterward some inquiring mind discovered that it was a machine that would take on and convey sounds made by air waves of breath. Now are the late discovered possibilities of his invention public property by ceason of the expiration of the patent? Or, would the subsequent discov ery of the possibilities of such instrument be the subject of a true and valid patent? It seems to me that the only thing an inventor can claim would be the use to which it could be applied, as eliminated and described by himself, and that if the same mechanical contrivance, as in the case of the House telephone, should by some one else be used for another purpose, the discovery would belong to him. It seems that the courts will rule in this way. Let us hear from you.

Lincoln, Ill., Dec. 9, 1886.

Answer.—If a man patents a hen's nest, the patent | American Republic.

secures to him the exclusive right to make, use, and sell the article. How could he enjoy such right if another party could step in and obtain a patent for using the article, no matter for what purpose? If the hen's nest will serve equally wellas a rattrap, such fact adds to the merit and value of the original patent. The man who used it for rate did not invent anything, and therefore is not entitled to a patent. The courts have decided that the mere use of a well-known device in a well-known way is not sufficient to support a patent.

The patent of Royal E. House, of 1868, bas expired, and its use is free to the public. Any one has the right to make, use, and sell it, and purchasers may use it as a telephone if they so desire. It was not new when House's patent was granted to operate the diaphragms of electro-magnetic instruments by the human voice. This was done by Philipp Reis, with his electric telephone, prior to 1862.

#### Labrador.

To the Editor of the Scientific American:

In your issue of November 20, I notice an article headed "The New North." It has set me thinking: and a flood of recollection comes over me. It was once a dream of my childhood, a realization, in part at least, of my more mature manhood, and

> "The memory of that summer dream Is pleasant to me yet."

I hesitate to speak the name of my subject, for, as I have talked of it and written about it until it is well nigh threadbare, I actually fear that at its mention your readers, or some of them, may crook their arm and revolve their hands with a rotary motion, while a slightly sarcastic smile illumines their countenances, as they recognize a familiar friend. "Can any good thing come out of Nazareth?" they ask: or "Old friends with new faces;" though most likely an audible sigh or expression akin to sadness will result from its disclosure. Yet old as it is, there may be a drop in the bucket to some poor thirsty seeker after "something new." So I will proceed. And why go searching about for latitude 0, longitude 0, or something equally at present inaccessible, monstrosity of nature, when you can find all the beauties of an Arctic winter, with none of its startling horrors, or see the peaceful moon arise, or the generous sun set upon placid ripples, as the moment's glimpse might truly call them, of old ocean stretching far away into apparent nothing but a halo of beautiful light; and all this within the pale of humanity? Why seek a new "New North," when there be such a grand old "New North" attainable with no pain and one tenth the cost? Now this is not an advertisement. I have made four trips to this region, and know it pretty thoroughly by this time; but there are, to my mind, certain invincible arguments why I cannot again plow these seas and coast these mains. I have led three expeditions thither and returned in safety, but these lovely scenes now only recall, they do not possess my memory.

Now the great pity is that some enterprising person does not establish a yearly summer excursion to this region. It is easy of access, and it is beautiful when viewed without fog, rain, or black flies. Go to your New North, or Alaska, or your own seashore, in fact, and you are liable to these pests, though here we will substitute mosquitoes for the black flies; and the chances fare that you will have enough days clear to show you the sights. Icebergs in summer! I have counted over two hundred in plain eight, the farthest one scarce half a mile away—some of them bigger than the hugest pile of single buildings in New York city. It was in this region that Mr. Bradford gathered brought him so much renown. I have seen them of its application. all shapes and sizes, heard them go to pieces with a noise like thunder, viewed them covered with a bassrelief of seals and turreted with sea birds, and felt their cold breath. I have caught cold fish in their own the manufacture of glasses for chemical purposes. 3. rattrap, and proved better for that business than for homes, trout in an angler's paradise, birds in a hunter's For the mannfacture of fine stoneware. 4. For the the object claimed in his specifications, would be be en- heaven, and eaten, slept, and talked Labrador until construction of a simple and solid appliance which will titled to go on and manufacture rat traps under his hen's | I am already a veteran in my youth, and almost in indicate the progress of a train at any distance, in a my second childhood regarding it. Some time ago, your pages put forth a scheme for diking the straits of Belle Isle, to change the climate of Canada and the Atlantic seaboard, at the cost of forty millions of dollars. Time and again have I passed the sounding lead over the very path marked out for this gigantic scheme. Gigantic humbug? I will not even veuture an opinion. Spend that money and buy Canadian North America, and the enemies' bullets will not reap a harvest of widows and orphans who will clamor for pensions to feed their hungry mouths, while the day will surely come when we may utilize every foot of sea and soil. But why proceed? My object is accomplished if my words are read, even if they are not acted soon. Labrador is much nearer than Alaska. It is a valuable and beautiful region in spite of its harren bottles. When this powerful remedy cannot be aprocks and "rock bound" coast, and certainly deserves the attention of gamers, fishers, pleasurers, and the ened with it may be scattered over the floor of a dark-

#### Philipp Reis, Inventor of the Telephone.

There has been much discussion whether the Rels telephone was able to transmit only tones or also words. From the documents at hand, we consider it beyond all doubt that words were also transmitted; and as a proof of this, we would add to the material which Thompson, in his biography of Reis, has most carefully collected, a letter written by Reis to F. J. Pisko, on the 18th of October, 1863:

MOST HONORED SIR: In answer to your distinguished favor of the 16th inst., allow me first to express to you my thanks for your friendly interest in my invention, and for kindly sending me your interesting article.

Your wish regarding the sending of articles and drawings I can fulfill only very imperfectly, as my time does not permit me to comply with the demands in this regard that are made upon me from all sides.

I therefore refer you to the only article published by me (Bericht des physikal, Vereins zu Frankfort a. M., 1860-1861), which you surely can obtain there. Furthermore, the apparatus of the latest construction will be described in Pouillet-Mueller's "Lehrhuch der Physik," last edition (in press). Moreover, I add description, as is done with each instrument, and would say to you that Mr. Hauck, mechanician in your place, has ordered an instrument, and can certainly give you information.

Regarding the explanation upon page 15 of your programme, I must say that the conclusions drawn, although rightly based upon former suppositions, are totally false (simply because the suppositions are false). The apparatus produces whole melodies, the scale between C and c very well, and I assnre that, if you will visit me here, I will convince you that one is able to understand also words.

How is it that the tympanum of our ear can reproduce all tones with their quality (Klankfarbe), accords,

It would certainly be best if you would convince yourself of the simplicity and correctness of the facts. With especial regard, yours obediently,

(Signed) PH. REIS.

Friedrichsdorf, 18-10-63.

Far in advance of his age, misunderstood, and poorly encouraged, a disease of the lungs completed what sickness and discouragement had begun. In 1873 his illness brought the inventor to his sick bed, after he had already, in 1871, lost his voice. He seemed, however, to recover, and again took up his duties as teacher.

He died January 14, 1874, and rests in the churchyard at Friedrichsdorf, where a monument was erected to him by the Physical Society of Frankfort-on-the-

#### French Industrial Prizes.

Among the prizes offered for 1887 by the French Societe d'Encouragement for discoveries and inventions of value to French industry, the following have been quoted in the Continental press: Prizes of 1,000f. (£40) each: 1. For the utilization of residue in factories. 2. For the discovery of a new alloy for iudustrial purposes. 3. For the industrial utilization of a cheap and abundant mineral substance. 4. For the useful application of metals which have hitherto been only used to a limited extent for industrial purposes. 5. For the construction of a heating appliance to produce, insmall industrial workshops, elevated temperatures by a quick and economical method.

Prizes of 2,000f. (£80) each: 1. For a small motor for workshops, acting for itself or in connection with a larger factory. 2. For suitable improvements in the mechanical spinning of flax. 3. For improvements in the usual form of grain mills. 4. For a motor for heavy the materials for his famous iceberg scene, which oils. 5. For the economical production of ozone, and

Prizes of 3,000f. (£120) each: 1. For a mode of transmitting natural mechanical forces over long distances, when their immediate utilization is impossible. 2. For reliable, automatic, and regular manner. 5. For the construction of an appliance which will indicate, at a distant point, the temperature of a heated room. It is stated that models, etc., must be sent to the secretary of the society, 44 Rue de Rennes, Paris, by January 1. Competitors are reminded that the communication of processes to the society does not afford them the protection of a patent, which should be applied for before the competition.

THE Pharmaceutische Rundschau gives the recipe for an excellent disinfectant: Four pounds of crude sulphate of iron or two pounds of sulphate of copper are dissolved in hot water, to which two ounces of sulupon. Yet, to my mind, they cannot be acted upon too phuric acid are added. Mix with the solution while still hot eight ounces of carbolic acid, filter, and fill in plied in its fluid state, dry sawdust thoroughly moistroom or other places to be disinfected,

#### MIXING OF FLUIDS-EXPANSION BY HEAT.

T. O'CONOR SLOANE, PH.D.

The phenomena of diffusing fluids have already been alluded to, in an early article of this series. The mix-shake, or they may be screwed or nailed directly to the ing of thick silicate of soda solution with water was used as the illustration. To a suggestion from Mr. C. Trautwine, Jr., of Philadelphia, the experiment here illustrated is due. He observed that, in dropping whisky into glycerine, a peculiar effect was obtained. The whisky by its energy, due to falling, penetrated deep into the thick and heavier glycerine, and immediately tended to rise to the surface. In so doing, it subdivided the glycerine into veins, and seemed incapable of mixing perfectly with it.

In the illustration, a glass containing some glycerine is shown. From a height, in order to obtain im-



THE MIXING OF GLYCERINE AND ALCOHOL.

petus, alcohol is poured into the center of the surface. The effect described above is produced. rightly done, the veins of subdivided glycerine will extend quite deeply into the center of the fluid, and produce a very curious and striking effect.

The subject of heat is susceptible of illustration by a number of experiments. Until reduced to the absolute zero, -273° Cent., the constituent molecules of all substances are assumed to be in intense and rapid vibration. This implies that they do not touch each other. By their oscillatory motion under the influence of the kinetic force, or objective heat, they are not allowed to rest touching each other. Hence, it follows that by applying more heat, their paths of vibration should be lengthened, and they should occupy more space. An a priori consideration would therefore lead to the conclusion that bodies increase index wire perceptibly.

in size as they growhotter. Such is actually the case. The statement that heat expands and cold contracts is so old as to be known to all. It is a crude expression of a universal law.

To illustrate its universality, it should be shown experimentally as applying to all three states of matter-the solid, the liquid, and the gaseous. The expansion of solids shall first be considered here.

In general terms it is the most difficult of the three forms to use as the basis of a satisfactory experiment. Iron, per degree Centigrade, only expands 0 000012, brass 0 000018, and zinc 0.000029. Non-metallic substances are not so available as the metals, because they cannot, as a rule, be heated so highly. If a bar of metal is adopted, its expansion can only be shown by multiplying its movements very largely.

From the coefficients of expansion given above, it will be seen that zinc is a very suitable metal for the purpose. It is fusible at a rather low point, but not so much so as to impair it for experimental use where the temperature need not rise very high. The apparatus for exhibiting the expansion of metals is shown in the cut.

**∆** wooden base, provided with two standards, is first constructed. It may be about twelve inches long and three wide. The standards are best mortised into the base, and glued or keyed so as to be free from



SOLDERING HEAD ON SCREW.


ends of the base piece. These uprights should be about four inches high. Through one of them, the left hand one in the cut, a hole is bored, near the top, through which a wood screw passes freely, screwing in and out. In the inner face of the opposite standard, at the same height, two sharply pointed pieces of wire (about onesixteenth inch in thickness) are inserted, whose points project about an eighth of an inch from the wood.

The rod or piece of metal to be expanded comes next. Several are shown lying in front of the apparatus. A perfectly straight piece of brass, copper, or iron wire, or a corresponding rod of zinc is needed. The piece should be of slightly less length. than that of the space between the standards. One end is filed off square. and a slight excavation is drilled or punched in its center. This is to receive the point of the wood screw. The other end is filed off obliquely, and a slit filed in the center axis of the rod. If the rod is very thin, less than a quarter of an inch, its end may also be slightly upturned, so as to produce a larger oblique surface. One of the pieces is shown thus constructed. In any case, a shape is given the end somewhat similar to that of the claws of a carpenter's hammer.

A short piece of wire has two holes punched or drilled in its surface, to receive the two points projecting from the right hand standard. Another very fine hole is drilled almost orquite through its center, in which a pin about the diameter of a ladies' hair pin is soldered. This pin should project a quarter of an inch, and soldered are cleaned and filed up bright, and a little of should be about 135° from the two holes, as referred to the "seldering acid," as it is called, is placed on them the circumference of the wire. Finally, in the end of with a wire or a match. In heating one of the pieces Abitahort piece of wire another hole is drilled, and the in an alcohol lamp, with a bit of solder resting on it, long arm eeen in the drawing is soldered therein. The the solder will melt and flow over the metal. This is experimental rod is placed in the position shown, and adjusted by serewing in or out the screw until the least heated until the solder melts, and pressed together motion affects the movements of the long index wire. Now if the rod be heated, it will expand, and raise the | In the cut the operation is shown of attaching a head,

To still further multiply the extent of motion, the index attached to the left hand standard is provided. A wire axis is thrust into the wood. A thin tube, which may be of glass, is placed over this axis, a paper index is secured thereto by sealing wax, and the end of the wire is bent to secure all. If desired, a graduated dial may also be pasted to the standard. A thread is attached to the end of the wire index, is carried three or four times around the tube. At its end is a small weight.

By the wire index every movement of the rod in the direction of its length is multiplied, perhaps eighty or a hundred times. This, by the paper index, is again multiplied probably twenty times, giving a total increase of motion of two thousandfold. Hence the sen-



APPARATUS FOR ILLUSTRATING THE EXPANSION OF METALS BY HEAT,


sitiveness is very great. A match held under the rod will produce a visible movement in the index, while a candle or alcohol lamp will produce more than a full rotation of the index.

The soldering is very easily done. A little hydrochloric acid is neutralized with zinc. The places to be done to both pieces separately, and afterward they are while held in the flame, removed, and allowed to cool. which may be a copper cent, to the wood screw, to

facilitate its manipulation. After tinning or coating with solder one side of the cent and the screw head separately, the screw and cent are placed as shown, are heated until the solder melts, and allowed to cool, when the union will be secure.

#### PHOTOGRAPHY MOVING PENDULUM.

We represent in the cut accompanying this article an interesting achievement in photography. It is not only of value in itself as a perfect production of the art, but is very suggestive. It opens the question as to how much movement can be allowed to an object which shall not be detected in the blurring of its image, and also as to the relation between the distance, speed of object, and time for instantaneous exposure in photographing a moving object. Thus the onehundredth of an inch is a distinctly visible quantity. A movement during the time of exposure which would, on the plate, produce this amount of displacement would tend to cause a blur. By one high authority the amount allowable is placed at 1-10 millimeter, or the 1-250of an inch. It is uncertain how far this can be accepted as an absolute law.



PHOTOGRAPHY OF A MOVING PENDULUM.

If a moving steamer were photographed so as to be reduced to 1-1000 of her size, a displacement on the plate of 1250 inch would represent on the part of the steamer a movement of 1000-250 inches, or four inches. At a speed of 15 miles an hour, this would occupy a period of 1-66 second. This reduction would represent the City of Rome as a little over six inches long.

In photographs of distant objects, there would be a certain difficulty in determining the blur. The grain of the paper would tend to conceal it. When a near object is photographed so as to be reduced to one-half only of its natural size, any displacement in the time of exposure is much more easily detected. It is such subjects that test most rigorously the limitations of the photographic art as affected by the shutter mechanism and sensitiveness of the plate.

The cut represents almost of full size a photograph of a swinging pendulum. It was taken by Dr. J. J. Higgins, an amateur photographer of this city. The conditions were as follows:

ter and pendulum. The pendulum swung down, passed the lowest point of its arc, consuming very nearly 1/4 second in the journey, and just as it was rising on the epposite side was photographed. The sharpness of the image is surprising. Absolutely nothing can be detected to indicate the motion of the pendulum. The length of the pendulum is known; the divisions of the are can be reduced to degrees, so as to give its angular displacement, and thus we are in possession of the data necessary to arrive at an idea of the time of exposure.


The pendulum in its journey from starting point to the place where it was photographed had spent about 14 second. It was at this point moving at the rate of 25'8 inches per second. Taking the reduction as onehalf, which is not far from the truth, and allowing for a displacement of image on the plate of 1-200 inch,

1-2580 second. For Mr. Muybridge's exposures the time The pendulum was eight inches long as regards the of 1 500 of a second has been claimed. Mr. E. J. Marey, distance from its point of suspension to its center of who in France has done the most important work of accompanying cut, taken from the Illustrirte Zeitung)

#### THE PORCUPINE ANT EATER.

An important question in natural history can now be answered. There are egg-laying mammals. This fact, which has long been believed by scientists, has finally been proved, and the link between mammals and birds, which, according to the saying that "Nature makes no jumps," must necessarily exist, has been found. It is worthy of note that Darwin was interested in this question.

August 25, 1884, Dr. Wilhelm Haacke, former assistant of Haeckel and Director of the South Australian Museum in Adelaide, discovered that the porcupine ant eater (Echidna hystrix) laid eggs, and the same discovery was made a few days later by W. H. Caldwell, a young English naturalist who went to New Holland to study the development of animals of the duckbill species. The anatomical construction of these animals and their position in the zoological system has been a subject of discussion among naturalists, but they have finally been classed as mammals. The particular animal to which we wish to call attention (see



THE PORCUPINE ANT EATER.

about 0.1 sec., and for a longer arc such as indicated by the divided circle a very little more. It was held at one extremity of the graduated are by a catch attached to the telegraphic sounder, so as to be released when a current of electricity was passed through the magnet. In the circuit with the sounder were included a key, a resistance coil, and an electrical detent of similar character to the sounder, for holding and releasing the shutter of the camera. The paper arc was divided into inches, and the general data of the experiment were written on the cards seen attached to the standard. The apparatus was set upon the roof of Dr. Higgins residence. To make the print a certificate of its own authenticity, a goblet of mercury was placed by the side of the apparatus, and was photographed with it. This proved that the table was level. Otherwise, by inclining the apparatus, the pendulum could be taken by a time exposure in any desired position. At the upper end of the rod, two threads were used for suspending the pendulum. This precluded the possibility of the pendulum being mechanically held to one side, as it would be impossible to de this and keep the threads aligned with the rod. The camera was then placed a short distance from the apparatus, focused, the shutter detent arranged, a mirror was placed so as to reflect the sunlight directly upon the pendulum, and all was ready.

A touch of the finger on the key released both shut- inferior quality of both articles.

of a second. Dr. Higgins, therefore, seems to have porcupine. Its body is plump, and its short legs are about reached the same limit, for when the sharpness each provided with five strong toes armed with sharp of the image is considered, it. is not easy to admit a nails, well adapted for burrowing. Its beak resembles greater displacement than that used in the calculation.

cient period and mechanically opening period of a for the passage of the worm-like; rough-pointed tongue, shutter. Little effect is produced upon the plate until which can be extended some distance beyond the beak the chutt great extent to act before the shutter is fully closed. No ears are visible, but there are hearing passages, The exposure, however, was wonderfully short. When the nearness of the object to the camera is taken into upper part of the body is covered with black, pointed account, the perfection of the photograph produced is quills, the roots of which are surrounded by short hair, very remarkable.

#### Hydraulic Jack Patent.

In the U.S. Court, Southern District of New York, in the case of Richard Dudgeon v. Watson & Stillman, for infringement, Judge Coxe sustained the plaintiff's claims and granted an injunction. The defense was want of novelty and non-infringement. The Judge in his opinion describes at length the workings of hydraulic jacks, and says there is no doubt as to the infringement of the patent, as the jack made by defendants works in substantially the same manner.

Some one truthfully asserts that it is cheaper to get a good engineer and a good engine than to procure an

animals, has used a regular exposure period of 1.2500 smallest of the monotremes, and reminds one of the closely that of the woodcock, being thin and tube-Again, it is necessary to distinguish between the effi-shaped. The mouth is very small, only large enough er is partly open, and the light ceases to a and is used for drawing in food (ants and other insects). which can be opened and closed by folds of skin. The and the head, legs, and other parts of the body are also covered with hair.

This ant eater lives in mountainous districts and in high, dry woods in South Australia, where he burrows under the roots of the trees. In his hole he makes a nest which he lines with parts of plants. To protect himself from an enemy, he rolls himself up like a porcupine.

The Northwestern Miller, of Minneapolis, Minn., is a weekly publication which has attained a deservedly high position as a representative of the milling interests of the country. It celebrated the holiday season this year by issuing an unusually attractive number, a prominent feature of which was the presentation of pictures of a large number of leading members of the trade.

#### Welding by Electricity.

Recently, at the Institute of Technology, Boston, Professor Thomson, of the Thomson-Houston Company, of Lynn, made known to the public his new and remarkable method of welding, by which a broken bar of metal can be easily reunited, or bars of different metals welded together; and those materials which previously resisted welding most strenuously are now joined with ease, while those previously easily welded remain the same by the new process. Differences in specific electrical and heat conductivity are the properties which are most troublesome. The method consists in simply forcing the ends to be welded together tightly and passing a sufficiently powerful current of electricity through the joint. The resistance raises the metal to a welding heat, and the pressure makes the joint. The speaker enumer ated some of the practical results obtained personally within a recent period. Iron and copper wires of varying dimensions have been joined end to end. Steel or iron bars nearly an inch in diameter have been solidly welded together, and steel has also been joined to brass. A copper rod nearly one half an inch in diameter has been welded, requiring a current of 20,000 amperes. Steel pointed tools may be cheaply made of inferior metal, and new points welded on as

The cost of the new process is uudoubtedly less than by the old method of forge and hammer, while the time required is very short and no heat is wasted. Mr. Thomson stated that in welding a steel bar 11/2 inches in diameter, a current of 6,000 amperes in volume and having an electromotive force of onehalf a volt was necessary. The use of 35 horse power for one minute is another way to state it.

#### SCIENCE IN TOYS.

The pulse glass, shown in the annexed engraving, is due to Franklin. It consists of two glass bulbs, formed on opposite ends of a tube bent twice at right angles, the system being partly filled alcohol or ether, the air hav-



PULSE GLASS.


ing been expelled by boiling the inclosed fluid before sealing the tube. When the bulb containing the liquid is held in the

hand, and the tube is placed in a horizontal position, the rapid evaporation of the liquid by the warmth of the hand creates a pressure which causes the transfer of the liquid to the cooler bulb. The quick evaporation of the liquid adhering to the sides of the now empty bulb increases the pressure, and causes a rapid ebullition of the liquid in the full bulb, and at the same time carries off the heat to such an extent as to produce a very decided sensation of cold.

When the bulb is held at an inclination of about 40°. the liquid pulsates from one bulb to the other. The expulsion of the liquid from the bulb in the hand produces cold, which is quickly dissipated; and when equilibrium is restored, the liquid contained by the tube condenses the vapor in the empty bulb, and enters that bulb, to be again expelled as before.

The instrument operates continuously and very regularly when placed in a horizontal position upon a table, with one of the bulbs in the vicinity of a lamp, that is, within eight or ten inches of the flame, the other bulb being placed as far as possible away from the flame and shaded.

Wollaston's cryophorus is similar to the pulse glass,



WOLLASTON'S CRYOPHORUS.

the only difference being that the tube connecting the two bulbs is made much larger, to avoid choking by ice, a thing sure to occur when the tube is of small diameter—the water vapor which is drawn toward the empty bulb (in a manner presently to be described) being condensed and frozen on the walls of the tube to such an extent as to entirely close it.

The cryophorus in process of construction is partly filled with water, which is boiled in the bulbs before sealing, to drive out the air. When the empty bulb of the apparatus is placed in a freezing mixture of ice

vapor in the empty bulb, is so rapid as to carry off the heat to such an extent as to cause the water to freeze. Instead of employing the freezing mixture, a spray of ether or bisulphide of carbon may be projected upon the empty bulb with the same results.

This is a very interesting experiment, illustrating the principle of freezing by evaporation. It is the opposite of the popgun experiment illustrated and described in the last article on this subject. That was heat by compression. This is cold by rarefaction.

The candle bomb, shown in the annexed engraving, exhibits in a forcible way the explosive power of steam.



loop, it soon explodes violently.\* The least expensive machine

for applying to mechanical work the force exhibited by the candle bomb is the fifty cent engine, shown in the engraving below. It is a small and simple ma-

It consists of a small bulb of

glass filled with water and seal-

ed. When held in a candle or

lamp flame by means of a wire

chine, but it is far more perfect than the steam engines of our forefathers. It will readily make 800 to 1,000 revolutions per minute. It is a wonderfully inexpens-

ive example of the world's greatest motive power. Its construction is so well known as to require no description.

The radiometer is one of those instruments which should perhaps be classed with scientific apparatus, but it may, neverthe-. less, be properly called a toy. It is a heat engine remarkable for its delicacy as well as its great simplicity. It illustrates a class of phenomena discovered by Crookes, which are complicated and difficult to explain in a brief



FIFTY CENT ENGINE.

and popular way. The instrument consists of a very

slight spider of aluminum, supporting on the end of each of its four arms a very thin mica plate blackened on one side and silvered on the other side.

The aluminum spider is provided with a jewel, which rests upon a delicate needle point supported at the center of the glass globe.

The spider is retained on its pivot by a small tube extending downward from the top of the globe. When placed in sunlight or near a gas or lamp flame, the

RADIOMETER.

vanes revolve rapidly. Crookes' explanation of the radiometer is as follows: "The interior of the glass vessel being highly vacuous, the light or the total bundle of rays included in the term light, falling upon the blackened side of the vanes, becomes absorbed, and thereby raises the temperature of the black side. This causes extra excitement of the air molecules which come in contact with it, and pressure is produced, causing the fly of the radiometer to turn round." G. M. H.

#### Encouraging Inventors.

Until very recently the propriety of rewarding inventive genius, by securing to the originator of a public benefit certain rights, by which he might obtain remuneration for the labor and time expended by him in perfecting his invention, has not been questioned. A uniformly healthy sentiment has prevailed on this subject, which has materially assisted in increasing novelties of a useful character. The incentive of a pecuniary reward has stimulated the efforts of men of ability in every walk of life, and as a consequence there has been a marked improvement in the domestic economy of all civilized peoples.

The advantages of the patent right system are proably more apparent in the United States than in any other country. No nation has produced so many useful inventions as this, and to the efforts of American genius may be ascribed the complete revolution in several fields of labor which has rendered it possible for men who were once slaves of toil to work and at the same time enjoy life. This has a forcible illustration in the changed system of farming brought about by the patent agricultural implements now in general use. Before the introduction of these useful articles every grain of wheat was paid for, literally, by a drop of sweat; but now, although the farmer is still compelled to labor, he does it under such improved circumstances that it scarcely seems burdensome, and agriculture, as a consequence, has become a favorite pursuit, instead of being avoided, as it was at one period.

It would be idle to attribute the great strides made \* When experimenting with candle bombs, a guard of some sort should be provided, to prevent injury to the experimenter.

and salt, for example, the evaporation of the water in in mechanics to any other cause than the protection the filled bulb, due to the cooling and condensation of afforded to inventors by the patent laws. It is unfortunately true that the deserving originator is often deprived of his just rights by his inability to comply with the requirements of the law governing the granting of patents, or, as sometimes happens, through ignorance; but this does not affect the general result. It has been asserted, also, that irregularities occur in the issuance of patents by the commissioner, by which inventions are rejected as valueless on the ground that they do not possess sufficient novelty to entitle them to the protection of a patent, and subsequently another applicant is awarded letters for substantially the same thing originally declined. Such mistakes should not militate against the system.

The truth of the matter is, that the law in its present shape is a very good one, and it has the indorsement of all who are interested in the prosperity of the nation. That it may sometimes be abused is no argument against its advisability, for very few acts are absolutely perfect. So long as a reasonable protection is accorded to inventors, no one will have cause for faultfinding. Public opinion is strong enough, as was evinced recently in the sewing machine case, to restrain those having the power to give extensions from using their privilege when it is liable to work injury to the country at large. Those who have commenced a senseless opposition to the entire system because a few grasping men, following the natural instincts of human kind, have attempted to derive more benefit from it than they deserve, will see their error, and unite with us in expressing the belief that the encouragement of genius is the product of an advanced state of civilization, and for that reason merits the friendship of sensible men.-The Manufacturers' Gazette.

#### Snow Melting Apparatus.

A system of snow melting has been devised by Mr. F. Lyon, of 94 Harleyford Road, London. When it is considered that a fall of snow 6 inches deep, over one mile of road 60 feet wide, amounts to 5,866 cubic yards, the impossibility of removing it promptly by means of horses and carts is at once apparent—the more so when it is remembered that some metropolitan vestries have from 50 to 100 miles of road, and thus would have to deal with from 300,000 to 600,000 cubic yards of snow, assuming a 6 inch fall to occur. The principle of Mr. Lyon's invention is that the snow can be dealt with in the roads on which it falls when it is in a light and fleecy condition, and therefore easily melted. The apparatus consists of a wrought iron tube about 35 feet long, having a furnace at one end and a short length of vertical pipe for a chimney at the other. The tube is made in lengths of 6 feet, and each length is tapered so that they all fit into each other and are closely packed for transport on wheels. When a fall of snow occurs, the apparatus is to be laid along the gutters of the roads to be cleared, the width occupied being about 4 feet. A fire is then to be lighted in the furnace, the heat from which will pass along the horizontal tube, which has a flatly arched top. The snow is then to be shoveled on to the heated tube, which will melt it, the resulting water flowing away to the nearest gully. A trial of this apparatus took place in the St. Marylebone district in February, 1885, on some snow which had fallen long previously and had been twice carted. Notwithstanding the solidified condition of the snow and the imperfect condition of the experimental apparatus, it is stated that 21 yards of the consolidated snow, weighing 10 tons 8 cwt. 3 qrs., and equal to 198 yards of freshly fallen snow, were melted in 10 hours with a consumption of coke of the value of 1s. 7d., or under 1¾d. per ton.

#### Talcum Filter.

Talcum as a filtering medium, recommended by Dr. Fr. Hoffmann, is reported by the Committee on the National Formulary to be better, cheaper, and affording quicker filtration and clearer filtrates than other media previously used. Finely powdered white talcum should be well washed with hot water, slightly acidulated with hydrochloric acid, and again washed with pure hot water until no trace of acid can be detected. It is then dried, and may be used by adding the dry powder to the cloudy mixture, and filtering through paper; or the talcum filter may be constructed in the following manner:

Make a double filter out of white filtering paper, and insert it in a quart glass funnel; mix about half an ounce of talcum with one pint of hot water in a bottle and shake well, then pour it immediately upon the paper filter, taking care so to distribute the mixture that the entire filter from bottom to top is evenly covered with the fine powder. The water will be found to pass off rapidly and perfectly clear, after which the filter is ready for filtering any cloudy mixtures. The same filter may be used frequently for the same substances; but after it has been used the funnel should be covered with a glass plate, to exclude the dust and preserve the filter clean for the next operation.

#### INCANDESCENT BURNER OF DR. AUER.

The peculiar feature of the gas lamp of Dr. Auer von Welsbach consists in the incandescence of certain metallic salts placed in the middle of the flame



NEW INCANDESCENT GAS BURNER.

of a Bunsen burner. The principleis not new; it is the same as that in the Clamond lamp, in which, as may be remembered, the incandescent substance is formed by a little thimble of magnesia threads. On the other hand, the arrangement of the Auer burner is very simple, and appears to possess many advantages. It consists of an ordinary Bunsen burner, the end of which is covered by a hood of cotton or woolen tissue washed in a special preparation. The hood, about 6 or 7 centimeters in height, is slightly flaring and is held by a platinum thread which passes around it and is fixed to two rods of iron connected with a ring above. The longer of the two is the pipe which supports the burner.

As soon as the burner is lighted, considerable heat is generated within the hood, which, in a few seconds, becomes aglow with a whitish blue light, remarkable for its steadiness and intensity.

It is not perfectly well known how the hood is made,

but here are a few details from the patent of Dr. Aner, which throw some light on the subject: Take a solution of zircon and nitrate or acetate of lanthanum or yttrium, and soak in it the woolen or cotton that is to form the hood. The tissue is then carbonized, and leaves a sort of network, which is applied to the Bunsen. The nets thus procured appear more favorable to the production of light than the massive cylinders of zircon tested in 1868 by Tessie de Mottay on oxyhydrogen burners.

According to the inventor, each hood costs about 1 cent, and will last 1,000 hours, or until the dust of the atmosphere is sufficiently incrusted thereon to diminish the strength of the light. Finally, with equal lighting power, the consumption of gas in the Auer burner will be about one-half less than that of an ordinary burner, which should show an economy of 50 for 100, but these figures ought to be verified. The

durability of the hood ought also to be determined by exact tests.—La Nature.

## JOSEPH ECHTELER'S DESIGN FOR A GRANT MONUMENT.

Fourteen competitive designs for a monument to General Grant, to be erected in New York, have been sent in, and among these the design of a German who has lived in America for two years is especially noteworthy. Thinking that many of our readers may be interested in the design of Joseph Echteler, we give a cut of it, taken from the terra-cotta model.

The monument is to be about 71 or 72 ft. high, the lower part consisting of a mausoleum. It will cost about half a million dollars. The memorial is crowned by an equestrian statue of Grant. This represents the General as commander, riding to battle on a rearing horse, his cloak flying, and his head turned to look back, while he points in the direction of the enemy with a field glass held in his right hand.

about 6 or 7 centimeters in female figures representing Peace and Prosperity, Inheight, is slightly flaring and dustry and Invention, Commerce and the Marine, Statesmanship and Law. On the front is a battle scene, Grant with outstretched sword riding at the head of a column of infantry, while at the left the cannonected with a ring above. The longer of the two is held by a thumb screw to engaged in a mortal hand to hand combat, and in the midst of the confusion of the battle rises the imposing figure of a commanding general of the Southern army.

The group in the middle part of the monument is specially well conceived; two female figures, the North and the South, grasp hands in token of eternal friendship. The North is represented as having beautiful classic features and wearing the Phrygian cap—she is laying the palm branch of peace on the shattered weapons of war; while the South is characterized by features of the Southern type and light clothing, the figure being partly nude—she is laying a laurel wreath at the feet of an eagle whose outstretched wings spread over the scene. The background of this principal group is filled with an architectural design of arches.


On the opposite side of this part of the monument is the figure of General Grant in uniform and fully equip-

ped for war. He is seated with his left hand on his sword, and about him and on a staircase behind him are grouped the members of a negro family. The negress, on whose wriststhe fetters are still visible, raises her hands to Grant, praying him to deliver her from slavery, while the negro tries to express his gratitude by pressing the General's hand, resting his left hand on the forearm of his deliverer. In the foreground a little negro boy is playing with the broken chains. The left face of this portion represents, in high relief, the scene under the memorable tree at Appointatox, where General Lee surrendered his sword to the victor Grant. In high relief, at the right, the artist has shown the steps of the White House at Washington. On the upperstep Grant is taking the Presidential oath before Chief Justice Chase, while in the background stand Grant's predecessor, Johnson, and several Senators, as witnesses. The front of the principal part of the monument bears the inscription. "Gen. U. S. Grant." The coats of arms of the different States are arranged on the under socle.

The mausoleum, which is 59 feet in depth, is provided in front and at the back with three terraces. The cap of the menument, the main part of the mausoleum, the pertals, and the balustrades are to be made of polished granite, the foundation of rough-hewn stone, and the figures and coats of arms of the best bronze. The completion of the work would require about five years.—Illustrirte Zeitung.

#### Disinfection by Heat.

The disinfection of articles of clothing, and of dwellings, after infectious ailments, is admittedly one of the most important duties which attends the work of preventing disease. A recent report of the medical officer of the local government beard, London, presents the entire question of the destruction of germ life in a new aspect, including, as it does, a memoir on disinfection by heat, from the pen of Dr. Parsons. The degree of dry heat necessary to kill the germs of diseases well known to be infectious was first investigated. The bacilli of splenic fever, for example, were killed by exposure for five minutes in a dry heat varying from 212° to 218° F., but their spores did not yield to two hours at 220°. One hour at 245°, and four hours at 220°, achieved the result. Some very remarkable practical instances are given of the difficulty with which dry heat penetrates such articles as bedding, blankets, and pillows. For example: A thermometer enveloped in a roll of flannel, placed in a hot air bath at 212°, only registered 130° at the end one hour! Dr. Parsons demonstrated by numerous experiments that steam at or above 212° possesses a very much greater power of penetration and disinfection than dry heat, and that, where actual steam cannot be employed, moistening the air of the heated chamber materially reduces the time required for efficient disinfection. Apparatus for thus treating the clothes, etc., of the sick poor ought to be a feature of the municipal arrangements of every



ECHTRIER'S DESIGN FOR THE GRANT MONUMENT NEW YORK

#### ENGINEERING INVENTIONS.

A locomotive spring has been patented by Mr. John R. Fish, of Grand Rapids, Mich. The construction is such that hangers are dispensed with, the invention being an improvement on a former pattented invention of the same inventor, touching a special construction formse in connection with the frame supporting the driving wheels of a locomotive.

A steam condenser bas been patented by Mr. Talmadge Blass, of Millerton, N. Y. It is so de signed that every part is accessible, that clogging by foreign matters may be prevented, being intended for the exhaust of steam engines, for producing a high vacuum without the use of a pomp, and to so regulate the flow of water that the temperature of the hot well can be kept as desired.

A steam condenser has been patented by Mr. John McIntyre, of West Hoboken, N. J. This invention relates to surface condensers of the Lighthall type, wherein water pipes are used, and consists principally in dividing the pipes into nests or tiers by the intervention of platee that compel the steam to spread and circulate more perfectly among the pipes, together with other novel features.

A railroad cattle guard has been patented by Mr. Delvin & Lermond, of Delphl, Ind. It is so made as to be bolted down on common track ties without disturbing the roadbed, with slats arranged to slant from the center toward each end, so that when stock step on the guard their feet will slide down between the slats, and thus prevent their welking on the guard, while there is nothing to prevent their backing off.

A water or other engine has been patented by Mr. Parker F. Morey, of Portland, Ore. The engine has a system of automatically operating differentlal valves controlled by the action of smechanically setuated anxillary valve, the reciprocating piston being also a differential one, in combination with a general receiving chamber, whereby all valves for directly controlling the supply and discharge of water to and from the smaller end of the piston are dispensed with.

#### AGRICULTURAL INVENTION.

A seeder has been patented by Mr. William H. Holcomb, of Cora, Micb. This invention covera a novel construction of a machine which may be used to plant almost any kind of seed, irrespective of its size, and which may also be adjusted to deliver a certainrequired amount of seed to the running foot or yard.

#### MISCELLANEOUS INVENTIONS.

A pneumatic dredging machine has been patented by Mr. William P. Lewls, of Proville, Cal. It consists of an agilator, an extensible cylinder, and a vacuum chamber provided with induction and selection ports, and a means for producing the vacuum required to begrate the machine.

A water closet indicator has been patented by Mr. Joseph H. Potls, of Toronto, Cat., Canada. The indicator has a suitable inscription and is adapted to slide between goides fastened in the upper inner face of the door, to indicate from the outside simultaneously with the holting of the door that the room is occupied.

A drum tightener has been patented by Mr. Robert Buchanan, of Sioux City, Iowa. Single and double apertured hooks are used, in connection with a cord or rope and straps, with the drum body, whereby the rope employed to tighten the drum heads and bind the hoops may be passed in parallel lines from hoop to hoop.

An automatic grain measure has been patented by Mr. Samuel E. Crosbaw, of Three Cake, with. This invention covers novel features of construction and combination of parts in a machine for measure ingrain and similar substances delivered by aspont or chute, and is calculated to measure by weight or stroke measure as may be desired.

A fence has been patented by Mr. Lafayette Sams, of near Wolcottville, Ind. It is a Portable fence, in which each panel is made separate, and it has an irrn poet support to prevent the wood from touching the groundand decaying, with adjustable conactions for holding the panels together, and various

A wagon seat has been patented by Mr. John W. Bunch, of Keoknk, Iowa. Combined with the seat are L-shaped sopports, plvoted to the sides of the wagon box for holding the seat in position for use, and for supporting it out of the way of the load of the wagon when it is desired to employ the entire wagon box for carrying purposes.

A washing machine has been patented by Sabina W. Cook, of Dayton, Wash. Ter. The invention consists in a tube connected at one end with an inverted funnel, and having a flaring mouth at the opposite end in which is an air valve, allowing air to enter the tube and funnel, but preventing its escape, forcing air and water through the clothes to carry off the dirk.

A clamp for holding gun barrels while being cleaned has been patented by Mr. Frank M. Everett, of Washington, D. C. It is a portable apparatus consisting of a bar to which are applied clamps formed of laterally adjustable right metal parts having standing and horizontal portions, with vertical screw bolts passing through the bar, and other novel features.

A 'stovepipe holder has been patented by Mr. Edwin Hayes, of Kirkin, Ind. It consists of a wire band, with angle plates having apertores to receive the ends of the band, a binding screw and hook formed with an eye npox one side of the body to receive the budding screw between the angle plates, making a simple device for holding a stovepipe in a fine.

A milk pail holder has been patented by Mr. Granville Abbott, of Harrison, Minn. The bolder is made of a single piece of wire or other suitable mate-

rial bent to form a pail-holding hoop, with arms and loosely attached catches, making a simple device for holding milk pails while milking, and relieve the milker from the fatigue of holding the pail between the knees.

A reel for barbed wire has been patented by Mr. Matthlas Kampf, of Minier, Ill. It consists of a suitable frame to be attached to a sled or other convenient vehicle, carrying a reel and ratchet wheel, with other novel features, and operated by a handle, whereby barbed wire can be readily wound and nuwound, or easily stretched, as may be required in making fences.

Dress trimming forms the subject of a patent issued to Mr. Joachim Maidbof, of New York city. The invention relates to ball edgings such as used for ladies' dress goods, and provides for apertured cores strung on heads on the cord, so as to be free to turn transversely to the length of the trimming, to expose different portions as the flock becomes rubbed or word off.

A paper box has been patented by Messrs. John F. Diemer, of Elizabeth. N. J., and Paul E. Gonon, of New York city. Combined with a body having flaps is a metallic slide and a locking plate, the metallic slide being held in place by the flaps on the ends of the sides, and a locking plate holding all the parts in position, making a box which is simple and durable.

An adjustable seat for vehicles has been patented by Mr. Michel Guiet, of Paris, France. This invention covers mesns of controlling and sceuring the sliding or movable seats of two-wheeled vehicles which have a front seat and a rearseat, one fixed and the other adjustable relatively thereto, to balance the vehicle or regulate the position of the load, making the adjustment quick and easy.

A scraper has been patented by Mr. James Hocking, of Denton, Neb. Adjustable shovels are mounted on a rotating frame, to be raised and lowered, there being a device for imparting the rotary motion from the driving wheel, and a device for raising and lowering the rotating frame, the dirt being deposited in a drum which can be readily opened and closed by the operator.

A tamping bar has been patented by Mr. Timothy Gleason, of Red Wing, Minn. It has a yielding bandle which lessens the labor in nee and obvlates the jar and shock usually experienced by workmen, baving in suilable position adjustable collars with spiral springs juclosed in a casing or hollow handle, by which movement is imparted to the bar through the medium of the springs.

A safety helmet has been patented by Messrs. Gustav Rnnge and Alexander Stude, of Bremen, Germany. It has a double lining, and fits the head closely, but leaves part of the face uncovered, there being means for forcing freshair into the double lining, to pass to the uncovered part of the face, and keep off poisonous smoke or gases, so that a person wearing the helmet causafely work in a room filled therewith.

Automatic safe boltwork forms the subject of a patent issued to Mr. Thomas W. Brintnall, of Maryville, Mo. This invention relates to locks arranged to be opened by clockwork, and combined with the bolts and springs is an intermediate mechanism with a cylinder and piston connected with the parts, whereby a gradually diminishing resistance is offered to the bolts in both directions of movement.

A velocipede has been patented by Mr. George W. Rodecap, of Middletown, Ind. This invention covers a novel construction, arrangement, and combination of parts, in which the power is transmitted from the pedals by wheels or pulleys and levers to the main drive wheel, making a machine which can be easily guided, and economically operated with a minimum expenditure of power.

A cigar wrapper cutter has been patented by Mr. Ledyard D. Bailey, of Central City, Neb. It is acircular rotary enter of novel design, a ferrule projecting beyond the bandle to form a shield or guard to the blade, the Enife being intended for cutting the tobacco leaf for wrappers, and to cut near the edge of the leaf and across the stems and veins without tearlug the leaf.

A wheelbarrow has been patented by Mr. Joseph Annin, of Brooklyn, N. Y. This invention covers novel features of construction and combination of parts tonching the handles and wheel healings, the legs, and devices for attaching both bandles and legs to the body of the harrow, making a firm and rigid attachment, but so that the legs and bandles can be easily and quickly detached when desired.

A road cart has been patented by Mr. William R. Church, of Yorkville, Ill. The shaft coupling consists of rods to which the thills are to be pivoted, with clips at their rear ends, and sections braces connected by a turn buckle, the forward sections of the braces being pivoted to the thills and the rear sections rigidly, secured to the rods, making it convenient to ralse or lower the shaftato suit the helpht of the horse.

A shoe fastener has been patented by Messrs. Samnel S. Knapp and Elliot Browne, of Ablugton, Mass. It consists of a wire bent in opposite directions at each side of its center to form two side rings, for nee in connection with a single lace, being adjustable npon the lace at such distance from the end that sufficient length only intervenes to properly lace the boot or shoe and unite it at the top.

A sandpapering machine has been patented by Mr. Daniel Poncaster, of Mechanicaville, N. Y. The machine is so constructed that its working head has a universal movement which accommodates itself when in operation to the wind or twist in doors or the springs in panels, or to an nneven bench that is not horizontal or level, for doing all kinds of sandpapering rapidly and economically.

A riding eaddle has been patented by Mr. Joseph F. Bennett, of Pellville, Ky. It has wire aprings torender the saddleessy to the rider, the springs being attached to strue, and over them placed a shield connected at its forward end directly to the tree, while connected at its sides and rear edge to the tree by means

of straps, the saddle to contain about twenty springs, or as many more or less as required.

A heating attachment for cooking stoves has been patented by Mr. Richard A. Rew, of Pomeroy, Wash. Ter. It consists of a peculiarly constructed chamber, with smoke drums, and in combination with the smoke flue, for converting cooking stoves and ranges into bot air and ventilating stoves, to ntilize them for the double purpose of cooking and heating the rooms above.

A drying machine has been patented by Mr. Joseph Hanson, of Philadelphia, Pa. This invention relates to a machine formerly patented by the same inventor, and covers a double construction or duplicate arrangement of the swifts and rods or reels, with a central arrangement of main bars, ways, and operating mechanism, whereby the capacity of the machine is doubled, and a desirable equipoles of paris effected.

A bottle washer has been patented by Mr. Peter A. Bennett, of New York city. It is a device for washing the interior of bottles with a brush, the brush being attached to a spiral spindle adapted to be moved longitudinally in a suitable apertured plate for cansing it, while the brush is revolved axially, there being a fixed and a spring-actuated slidingframe carrying the spiral spindle.

A bottle stopper has been patented by Mr. Theodore G. Maler, of Camden, N.J. It is an elastic stopper, with an eccentric for forcing it into a bottle neck, meausfor attaching the eccentric, and a wire connected to the eccentric at one side of its pivotal point and passed through and connected to the lower end of the bottle stopper, being particularly adapted forbottles containing effervescing liquids.

An incidence window, for lighting basements, vaults, etc., has been patented by Mr. Isidor Schoenhere, of Baltimore, Md. It is composed of frame with a parallel series of gless blocks of right-angled triangular shape, with their long sides in the plang of the frame, the blocks projecting upwardly to expose their two sides, so as to give the greatest amount of exposed reflecting surface without shoulders, while the faces of the prism are readily accessible for cleaning.

A ladder has been patented by Messrs. John McDonough and Walter B. Cox, of New York city. It is composed of sections hinged together, each section having a joint clasp or eleeve for locking the sections in line with each other, the sleeves being operated automatically, and there being an automatically operated locking device attached to each sleeve, making a flexible fireladder adapted to be wound upon a drum and elevated by turning a drum.

A frame for drying houses has been patented by Mr. George E. Mills, of No. 612 Pacific Street, Brooklyn, N. Y. This invention relates to a drying frame in which horizontal trays are arranged to support the fruits, vegetables, etc., to be dried, the trays to be guided between vertical parts and heid in parallel position in series, with novel means for raising and lowering and dumping them; the frame is also well calculated for drying malt.

A sash holder has been patented hy Mr. James P. Hendrick, of Flemingsburg, Ky. The catch bar of the holder consists of a lower portion to be secured within the outer sash groove of the window frame, and an upper part which has an ontward top or head plate, with various other novel features, making a device which can be readily applied, and will hold the sashes open at either the top or bottom, or at both places.

A sad-iron has been patented by Mr. Angust F Chable, of Evanaville, Ind. It is adapted to be reversed or turned on the handle, so that any one or two or more working faces may be used, and these faces are heated by the burning of fluid or gasoline from a perforated tube connected with a small recervoir, the flow being easily regulated, and the heating arrangement of the iron being such that it can be conveniently used for many other purposes.

A method of purifying water has been patented by Meses. William J. Merrison and John C. Wbarton, of Nashville, Tenn. The invention covers a method of adding to the water, a mixture of lime, soda, and sand, and then a mixture of alum, permanganate of potassium, and sand, the method being advantageons for all waters to be need for domestic purposes, as also in the preparation of various beverages, and for steam hoilers, laundry and bathing purposes.

The construction of sash windows forms the subject of a patent issued to Mesers. Vaelav Klan and Rudolf Seltz of Prague, Bohemia, Austria-Hungary. The invention is for windows having an upper and lower outer and an upper and lower inner sash, all the sashes being mounted to slide and to swing on pivets and counterbalanced by weights in such manner that they can be swung inward on binges to facilitate eleaning or repairing.

A rotary system of stage scenery has been patented by Mr. Roderick G. Guptill, of Chicago, Ill. The construction of this ecenery is such that it may be shifted by simply turning a pulley, so the scenes may be changed very easily and rapidly; and when the seenery is taken down it may all be rolled upon the rollers that support it, and the bars and braces being made in sections, the whole may be packed in small compass and easily transported.

A shingle-sawing machine basbeen patented by Mesars. Francie M. Hanks and Horace N. Sibley, of Midway, La. It is a band saw machine, with a reciprocating earnings carrying two sets of block holders, two sets of set works, and a mechanism whereby oneset is actuated to feed its block forward wbile the block of the other set is operated upon by the saw, with other novel features, the in vention particularly relating to a former patented invention of the same inventors.

An exhibitor for wall papers, borders, and ceiling decorations has been parented by Mr. Lewellen A. Ely, of Mnlr, Mieb. It has interphangeable wings or frames, which can be removed ingiantly and held together for comparison of samples, the apparatus being light, sirong, and durable, and one that can be

worked and operated very easily, so that without change of position a costomer can see samples of horders in combination with different styles of paper, etc.

A device for sorting horseshoe nails has been patented by Mesers. William M. Stone and Henry Dundas, of Keeseville, N. Y. This invention consists of a ring revolving on a block, and having recesses, with an adjustable stationary camattached to the block, and a bent arm for separating the nails and leading them to a discharge opening in the block, making an improved device for sorting long and short nails rapidly and accurately.

A photographic apparatus has been patented by Mr. David H. Houston, of Hunter, Dakota Ter. A removable box with sliding shutter fits in the rear of the camera, and contains the sensitized paper wound upon two spools so that a straight part of the sensitized film passes over a plate or partition directly behind the sliding shutter, with other novel features, the invention helig an improvement on a former patented invention of the same inventor.

A grub catcher has been patented by Mr. Frank linkse, of Goshen, N.Y. The body of the implement is a sort of sheet metal pan, over which extends a wire spring in such way that, as the pan is pushed between rows of onion and other plants, the spring will act as a finger to jar and knock the grubs off into the pan, a small lanteru stand being also attached to the implement for holding a lantern in position to ald in the work.

A picture-exhibiting musical box has been patented by Mr. Charles E. Joillerat, of New York city. The box has a ring or circular frame carrying pictures, the same being operated by the mechanism that produces the musical tones, so that the pictures are made to show through openings in the sides of the box, the idea being also applicable to the rotation of a disk, and exhibition of pictures in the top instead of the sides of a box.

The purifying of water for steam boilers forms the subject of a patent issued to Mr. Wilhelm Friede, of Hamburg, Germany. The invention consists in the use of a composition of matter to be disselved in the water to prevent the formation of scale or incrnstation, the composition including catechu, caustio soda, codinm hyposulphite, glycerine, and tanner's bark, the use of the compound not affecting the taste, smell, or purify of the steam, and not affecting it for any purpose for which steam is ordinarily applied.

A watch regulator has been patented by Mr. Jules C. Levasseur, of Milianab, Algeria. This invention provides means for adjusting the halance regulator of a watch without opening the case, and consists of a segmental gear wheel attached to or formed npon the regulator, and mechanism in gear therewith, whereby the regulator may be adjusted by means of the winding stem, when arranged for setting the bands, or by an independent stem fitted in the case, with other novel features.

#### Business and Personal.

The charge for Insertim under this head is One Dollar a line for each insertion; about sight words to a line, advertisements must be received at publicance of give ascarty as Thursday morning to appearinnest issue.

The Sturtevant Mill Co., whose offices are at 89 Mason Building, Boston, Mass. Is receiving many vatued orders for the Sturtevant Mill (cuts and description of which appeared in our issue of May 8, 1886), for crushing and poliverizing ores, phosphates, rocks, cement, etc. One of the main features in favor of this millisits great economy over any other pracess, the priociple being very unique and novel, the material pulverizing Itself, thus avoiding the usual wear of machinery. This machine both crushes and pulverizes the material, from large sizes to the required fineness. Circulars, with full information, furnished on application, with references to parties using these mills in all sections of the country.

All Books and App. Cheap. School Electricity, N. Y.

Mr. O. Frink, 234Broadway, New York, publishes a neat little pamphlet describing the common forms of hernia or rupture, and explaining how all cases can be quickly cuced by FRINK'S RUPTURE REMEDY. A copy will be mailed in a plain, sealed envelope, to any address upon request.

First class tool maker wanted. B. W. Payne & Sons, Elmtra, N. Y.

Wanted—To manufacture on royalty patented articles capable of being made in tinor other light metalls. Rearden & Ennis, 311 RiverStreet. Troy, N. Y.

Link Belling and Wheels. LinkBelt M. Co., Chicago. Boilers for sale.—Excellent, Rebuilt, Second hand.

Plain Tubular, Hartsonial Bollows.
One 100 H. P., \$' x 18', 3" tubes, \$\$50.
Two 80 H. P., \$' x 17', 3" tubes, each, \$560.
Two 75 M. P., 43' x 16', 3" tubes, each, \$655.
Two 60 H. P., 43' x 15', 3" tubes, each, \$400.
Three 50 H. P., 4' x 16', 3" tubes, each, \$400.

350. Four 45 H. P., 4' x 15', 3'' tnbes, \$2'6, \$800, \$825, and \$860. One 40 H. P., 4' x 13', \$275.

Vertical Bollers.
Three 150 H. P., Corliss, 2" tubes, each \$500.
Three 125 H. P., 2" submerged tubes, each, \$575.
One100 H. P., 2" tubes, \$560.
Oue 80 H. P., 2%" tubes, \$400.
Oue 22 H. P., 2%" tubes, \$300.

One 30 H. P., \$250.

Locomotive, Firs Box Pattern.
Three 109 H. P., 4" tubes, \$500, \$550, and \$600.
Threa 99 H. P., 2" tubes, \$650, \$700, and \$700.
Five 89 H. P., 2" tubes, \$600 each.
One 50 H. P., 3" tubes, \$575.

Engines and hollers, portable and stationary; weodworking and general machinery. Sand for estimates, statingeractly what you want. W. E. Drew, agent S. C. Forsalth Mach. Co., Manchester, N. H.

The Ratiroad Gazette, handsomely, illustrated, published weekly, at 73 Broadway, New York. Specimen copies free. Sand for catalogue of railroad books.

Friction Clutches from \$3.25 on. J. C. Blevney, New ark. N. J

Wanted by a Manufacturing Company, Superintendent, competent to take charge of a Foundry and Machine Shop. One familiar with painting, graining, and general jobbing work preferred. Address. etating salary expected, "Metals," P. O. Box 773, N. X. City. Protection for Watches

Anti-magnetic shields—an absolute protection from all electric and magnetlo lofinences. Can be applied to any watch. Experimental exhibition and explanation at "Anti-Magnetic Shield & Watch Case Co.," 18 John St., New York. F. S. Glies. Agt., or Giles Bro. & Co., Chicago, wherefull assortment of Anti-Magnetic Watches can

be bad. Send for full descriptive circular.

Harvell's Engineer's Postal-Book. By Charles H. Haswell, Civil, Merine, and Mechanical Engineer. Giving Tables. Rules, and Formulas pertaining to Mechanics, Mathematics, and Physics, Architecture, Masonry, Steam Vessels, Mills, Limes, Mortars, Cements, etc. 960 pages, leather, pocket-book form, \$4.00. For sale by Munn & Co. 861 Breadway, New York.

Woodworking Machinery of all kinds. The Bentel & Markedant Co.. 118 Fourth St., Hamilton, O.

Gnild & Garrison's Steam Pump Works, Brooklyn, N. Y. Pumps for liquida, air, and gases. Newestalogue

Concrete patents for sale. E. L. Ransome, S. F., Cal. The Knowles Steam Pump Works, 44 Washington St.. Boston, and St Liberty St., New York, have just issued a new catalegue, in which are many new and improved forms of Pumping Machinery of the single and duplex, steam and power type. This catalogue will be mailed free of charge on application.

Presses & Dies. Ferracute Mach. Co., Bridgeton, N. J. Complete-Practical Machinist, embracing lathe work,

wise work, drills and drilling, tape and dies, hardening and tempering, the making and use of tools, tool grinding, marking out work, etc. By Joshua Rose. Hinstrated by \$56 engravings. Thirteenth edition, thoroughly revised and in great part rewritten. In one volume, 12mo, 439 pages. \$2.50. For sale by Mnnn & Co.. 361 Broadway,

Nickel Plating. - Sole manufacturere cast nickel anodes, pure nlokel salts, pelishing compositions, etc. \$100 "Little Wonder." A perfect Electro Plating Machine. Sole manufacturers of the new Dip Lacquer Kristaline Complete ontat for plating, etc. Hanson, van Winkie & Co., Newark, N. J., and 92 and 94 Liberty St., New York. Iron Planer, Lathe, Drill, and other machine tools of

modern design. New Haven Mfg. Co., New Haven, Conn. Wrinkles and Recipes. Compiled from the SCIENTIS Piclamerican. A collection of practical suggestions, processes, and directions, for the Mechanic, Engineer, Farmer, and Housekeeper. With a Color Tempering Scale, and numerous word engravings. Revised by Prof Thurston and Vander Weyde, and Engineers Buel and Rese. 12mo, cloth, \$2.00. For sale by Munn & Co., 361 Broadway, New York.

The Improved Hydranlic Jacks, Punches, and Tobe Expanders. R. Dudgeon, & Celumbia St., New York.

Friction Clutch Polleys. D. Frisbie & Co., N.Y.city. If an invention has not been patented in the United States formore than one year, it may still bepatentedin Canada. CostforCanadian patent. \$40. Various other foreign patents may also be obtained. For instructions address Munn & Co., Scientific American patent agency, 361 Broadway, New York.

Tight and Slack Barrel Machinery a specialty. John Greeuwood & Co., Rochester, N.Y., See illus. adv., p.28. Inventors wishing to sell their inventions, address with patticulars, Chas. Babson. Jr., 24 Congress St., Bos

Catarrh Cured

A oleggyman, after years of snuering from that loath some disease, extarrh, and vainly trying every known remedy, at last found a prescription which completely our ed and saved him from death. Any antierer from this dreadful ase sending a self-addressed stamped envelope to Dr. Lawrence 212 Rast 9th St., New York, will receive the recipe free of charge.

Supplement Catalogne.-Persons in pursuit of information of any special erulineering, mechanical, or scientific subject, can have catalogue of contents of the Sct-INTIFIC AMERICAN SUPPLEMENT sent to them free The Supplement contains lengthyarticles embracing the whole range of engineering, mechanics, and physical science. Address Mnnn & Co., Publishers, New York.

Timber Gaining Machine. All kinds Wood Working Machinery. C. B. Rogers & Co., Nerwich, Conn.

Lick Telescope and all smaller sizes boilt by Warner & Swasey, Cleveland, Ohio.

Gardner & Miller's Patent Belt Clamps, 8 eizes. Billings & Spencer Co., Hartford, Conn.

Send for catalogue of Scientific Books for sale-by Munn & Co., 381 Broadway, N. Y. Free on application

#### NEW BOOKS AND PUBLICATIONS.

Modern Architectural Practice. No. 1. A Large Country House. Bruce Price, Architect. New York: William T. Comstock.

This book is a large and beautiful quarto, containing perspective views, elevations, plane, and detail for a large country house, to be built in California. The specifications are given in full the general conditione being put in the form of an actual contract, the mason work commencing with the excavation, and describing the stone masonry, cut stone, and brick work; the plastering and iron work come next in order, and the carpenter work la, described with much detail, accompanied by many sketches; the inside finish and trim, the tin, copper, and galvanized iron work, the cabinet work, mantels, and fireplaces, the painting and glazing, plumbing, gas fitting, hardware, and heating, all are treated with a minutise which would seem to make a complete working chart for the intelligent workman in the building of a large and heantifol country mausion.

DIE GALVANOSTEGIR. Jos. Schasehl. Vienna, Perth, Leipsic, 1886. 72 cuts.

This is the thirtieth volume of the "Elektrotechnieches Bibliothek," published by A. Hartleben. It is a neeful little work, treating in a very practical way of the art of electroplating with the differentmetale. The general division of the subject includes the fundamental principles; the chemicals need; sonrces of electric currents; their measurement and cootrol; prelimi. pary treatment of the objects; composition of baths and after treatment of the plated articles. The baths given comprise, besides those of the more ordinary electro-plating metals, baths of sinc, Irou, lead, cobalt, antimony, cafiminm, and aluminum. The work through out bears the mark of practicability and sufficient thoroughness. A cuncinding section speaks of the sanitary features of the business, of poisoning, and antidotes



#### HINTS TO CORRESPONDENTS.

Names and Address must accompany all letters, or no attention will be paid thereto. This is for our information, and not for publication.

References to former articles or answers should give date of paper and page or number of question.

Inquiries not answered in reasonable time should be repeated; correspondents will bear in mind that some answers require not a little research, and, though we endeavor to reply to all, either by letter or in this department, each must take his turn.

Special Written Information on matters of personal rather than general interest cannot be expected without remuneration.

Scientific American Supplements referred to may be had at the office. Price to cents each.

Books referred to promptly supplied on receipt of price.

Winarals sent for examination should be distinctly

Minerals sent for examination should be distinctly marked or labeled.

(1) F. McF. asks: 1. Do certain sounds produce allence? If so, how can it be illustrated? A. Two sounds may come from cources so situated that a deadening of both by interference will be produced. It is hard to produce absolute silence thus. Apparatus for the experiment is illustrated in text books. 2. Does sound exist without an ear to hear it, or is soond produced byvibrations on the ear? A. Scientifically speaking, it does. S. Where can I get a thorough description with engravings of the combination lock? A There are many pateouson combination locks. 4. What if any, is the present variation of the magnetic needle from the truenorth pole? A. In Bostonin 1880, 11:418; in in the United States, and where are they situated? A. We believe three crematories are now in operation, and veral others proposed. 6. Are colors carried to the eye by vibrations, or is it by other means? A. Colors it is esnmed are carried to the eye by vibrations of the luminiferons ether. It is all theory, 7. What is the office of the little cylinder on the right hand side of a locomotive, just in front of the cabt A. The cylinder is the air pump of the airbrake. 8. Is the moon farther away from the earth when directly overhead than when just rising? Why does it look larger when rising than when setting? A. It is not. It is not known why the rising moon looks larger, unless by association and comparison with objects on the horizon, or between

(2) G. E. P. asks: 1. Are there any locomotive works in this country turning out as many as two complete engines in one week? A. Yes. In hailding a large number of locomotives there are shops that ean turn out two locomotives a week, but they are not built from the raw material within the week that they are finished. The various parts may have been severs weeks in passing through the various stages of the work. 2. Is there such a process as photo.electro, or photo-electrotype, for printing or copying? A. There is aprocess of engraving or reproducing prints ordrawings by photo-electric manipulation, and is called "photo-electrotype" and "photo-engraving."

(3) M. L. W.-We recommend you to make a study of what has been done in the way of compressed air motors for atreet railways and other purposes. See Scientific American Supplement, Nos. 18, 176, 177, 238, 248, 309, 328.

(4) N. A. H. asks: Why does placing. essel of water on a stoye in a close room prevent a headache or feeling of closeness in the room? A Any beneficial effect from placing a vessel of water on a stove is doe to the imparting of molature to the air.

(5) • R. L. D. asks: 1. Can I make a telescope finder by putting hair lines across the diaphragm of a small spyglass? Do I want two or four lenses for the eyepiece? A. Yes, provided it has an eyepiece formed of convex lenses. 2. Can the dynamo in Supplement, No. 16t; be arranged so as to give a shattle current by drilling the journals of the armature and running termlosls from the afmature through, so as to connect with coutact aprings? If so, how ehould these contact springs be connected? Woold like it arranged so as to give either current by eimply changing a switch. A. Excite the field magnet by means of a direct current from a battery or another dynamo. Connect one terminal of the armature wire with the armature chaft and attach the othertermlual to a eleeve carried by the shaft, butinsulated therefrom. One collecting brash or spring should press on the sleeve, the other should touch the shaft. or better, a brass or copper rlug driven on the shaft. To secure a direct enrrent you will need the ordinary two part commutator, which may he arranged beside the two rings for alternating currents. 3. Have you ever given directions for making a diagonal eyepiece for a telescope? If so, where will a email piece of mirror anewer? A. A piece of mirror will not answer, as it will yield two images, one being reflected from the INDEX OF INVENTIONS froot the other from the back of the glass. Use plate of speculum metal or a glass plate silvered on its

(6) M. H. asks: 1. Can dynamo de scribed in Supplement, No. 161, bensed for a motor as well as a dynamo? A. It can be done by making the total reaistance of the motor equal to one of lamps which It is to replace in the circuit. 2. If eo, what size wire and how much should be used to wind AND BACH BEARING THAT DATE, armstore and field magnets to make motor fit to run on ordinary Edison (100 volt) circuit? A. Wind the field magnet with 225 feet of No. 26 wire, Am. W. G., and the Irmature with about 500 feet of No. 32. Place the armature and magnet in series.

(7) J. R. K. asks: 1. Is there a dvnamo made just big enough to faraleh six to ten 16 candle power incandescent lampe? A. Anyof the electric manufacturing companies can furnleb soch a machine. 2. Will dynamo described in Supplement. No. 181, have power enough for 16 candle incandes. cent lights, and how many? A. It is not adapted to tamps of high resistance. 8. Could one man, with

enough to make light? A. He could run it so as to light two or three 5candle lamps.

(8) H. A. D. asks what sheet metal, some lnexpensive kind, say of thickness of about twice that of heavy writing paper, will bear the most bending at a given line without hreaking. A. Soft Bessemer steel or copper.

(9) W. S. B. asks: 1. In a dynamo having only electro magneta, what first generates the corrent in the field magnet coils to cause them (the field magnets) to become electro magneta, there being no permanent magnets in the machine? A. The magnet cores retain a little "residuat" magnetism which is enough to start the current, which then in creases until it reaches the maximum. 2. What is the difference of arranging electric lamp in parallel and In aeriest A. In parallel arrangement the current is divided among a number of tamps; In series it goes successively through the lamps.

(10) E. L. B. asks: 1. Can you give me receipt for making a solder that may be used with ontacidorregin? A. We cannot give any receiptfor a solder that will work satisfactorily without a flux. 2. How many Fuller batteries will it take to rnn 16 candle power lamp? A. It would take about 100 cells of Fuller battery to give satisfaction. 8. is the Fuller hatterywell adapted to electro plating? A. The Fuller battery is not recommended for plating pur-

(11) T. E. K. asks: 1. How can I make a simple and good hair pomade? A. Take 1/2 onuce each good washed lard and clarified beef euet, balsam of Peruk ounce, melt them together in a pot placed in boiling water, atirring the mixture all the while, adding 1/4 fluid drachm oil of nutmeg or a little oil of lavender. When thoroughly mixed pour the mixture into pots while hot. 2. How to make the right kind of paper banger's paste, something that will stick on whitewashed or calcimine walls? A. Any way of pasting over whitewash or kalsomine is tedions, and may turn ont uneatiefactory. Bettereoak and acrape off to the plaster and on this good flour paste will etick

(12) H. M. E. asks how to treat wood for cells so that it will satisfactorily resist the action of electropoion? A. Use white wood boiled in paraffine. 2. How should steel be tempered and otherwise treated making compass needles and tother small magnetes A. Steel for magnets should should be of good quality, such as used for tools, and made hard by heating to a cherry red and dipping in water. For compassencedles or any magnet always plunge endwise, to avoid springing. They may be draw-tempered to a straw color and sprung straightif required. 8. How to pronounce dynamo? A. Accent on the first syllable.

(13) J. M.-You cannot harden cast ron to be of any value. It has already too much caroon. Wrought iron that has been cleaned fromecale will only take a very thin bard surface by heating with ferro-cyanide of potassinm, covering the surface before thearticle ismadered bot and has gathered a scale. Treatment with shavings of horse hoofe, with the ferrocyanide in an iron how, in which the article to be casehardened ie placed, and beated red hot for an hour, is

(14) F. W. B. asks how the black is put oz parts of optical instruments, as on the inside of telescopes. A. Verythinshellac varnish and lampblack need for this purpose. Mix the lempbleck with alcohol andadd a few drops of shellac varnish, not enengh to make it shine when dry.

(15) F. M. asks: Can a fly wheel 32 feet in diameter be speeded to 100 revolutions per mlnute, with safety. Can the shaft and hearings be made strong enough to stand it? A. Any shaft and bearings that will carry the fly wheelst anyspeed is strong enough for 100 revolutions per minute, provided the wheel is halanced and strong enough in the rim to resist centrifugal force with a large factor of safety. Such a speed ie high for eo large a wheel. See article on the Strength of Fly Wheele in Scientific American Sur-PLEMENT, No. 574. We do not know the size of the largest fly wheel in the world.

#### TO INVENTORS.

An experience of forty years, and the preparation of more than one hundred thousand applications for patents at home and abroad, enable us to inderstand the laws and practice on both continents, and to possess unequaled facilities for procuring patents everywhere. A synopsis of the Patent laws of the United States and all foreign countries may be had on application, and persons contemplating the securing of patents, either at home or bread, are invited to write to this office for prices which are low, in accordance with the times and our extensive factilities for conducting the business. Address MUNN & CO., office Scientific American, 361 Broad way, New York.

Cultivator, wheel, J.C. Schwaller

Cutter. See Bark eutter. Cheese cutter. Clear wrapper entter.

Door, L. S. Enos......
Doorand windowicsaing, H. Lucht.....

Drier. See Clothes drier. Mait drier.

Drill. See Rock drill.

Cutting or severing device...l. A. Bunnell .......... 856.126

Dish washer, centrifugal, A. G. Ingalle ............ 365,088

Door check, Hinkle & Jeffery. ...... 25,040

Dredging apparatus, hydraulic, A. B. Bowers...... 365,251
Dredging machine, pneumatic, W. P. Lewis...... 365,354

Culvert or water-way. J. C. Goodridge, Jr...

For which Letters Patent of the United States Were Granted

December 28, 1888,

Begnote at end of list about copies of these patents.]

Adjustable hanger. C. O. Yale. ....... Air, drying compressed, G. R. Cullingworth...... 355,002 Alarm. See Borglar alarm. Alarm.J. R. Branden...... BSL/884 Buby walker, S. E. Gleason 354,896 Bag. See Paper bag. 

	13
Barrels, means for attaching heads to. T. P.	
Walsh	854,958
Beating and mixing machine. F. V. Raymond Beltgearing, Wittmann & Yingling Bit stock, A. W. Morgan	854,284 358,289
Blast cupola, hot and force, M. Hamm.	
Blind, tuside, W.A. Holbrook	356,168
Blind, incide window, J. Auld	\$66,167
Block. See Fedder block. Blower, pressure. W. C. Winfield Boller. See Steam boller.	365,111
Bolt. See Track bolt. Bolt machine, A. W. Rose	866,109
Books with metallic staples, machine for stitch-	<b>84.3</b> 0
ing, W.J. Brown, Jr  Boot and natting machine, H. S. Bacon	
Boot or shoe stretcher, J. Donovao	
Spice box. Bottle, muclage, E. R. Cahoone	866.000
Bottlie atopper, T. G. Maier	356.096
Bottle washer, P. A. Bennett	200,404
Bracket. See Wall bracket. Bracket, L. E. Hastings	354,908
Breid roll and case therefor, J. Keleher Brake. See Car brake.	354,964
Broom, Smith & Yaeger	866, <b>23</b> 3.
Broom wiring machine, Smith & Yaeger	865,224
Brusb shield and binder, W. L. Barnes Buckle cover, J. P. Scollay	355,107
Bung for cans, G. E. Perkins Bungs to cans, implement for inserting, Perkins	36 <b>4,0</b> 25
& Transom	
Burglar alarm, H. Ferria	
Butter, machine for printing or moniding, P. I.	<b>~. 6</b> 0r
Kimball Butter package, G. W. Bradley	366,262
Button, H. B. Robiosou	356,029 8 <b>54,</b> 989
& Beale	
Buttons, implement for making covered, T. G. Roebuck.	
Cabinet, filing, P. J. Schlicht	366,219
Cabinet for holding spoolsof thread, etc., J. A. Law.	354,912
Cane, cutting augar and sorghum, H. A. Hughes Capsule cutting machine, T. C. Mers	366,193
Car brake, I. Dube	
Car brake, automatic, K. H. H. Leineweber Car coupling, H. C. Horoish	
Car coupling, H. A. Jukes.	
Car doors, adjustable attachment for freight, T. H. Duran	
Car driving mechantsm, E. Dederick	854.889
Car, dumping, S. B. Spence	265,197
Car, stock, O. Newelt	855,140
Carpets sweeper, W.T. Johnston	854,908 856,145
Carriage curtain (asteulng, W.S. Dnnn	. <b>333</b> (33)
Carrier. See Trace carrier. Cart and weighing scale, combined coal, Arteague	
& Del Valle	854,998
Cart, road, W. R. Church	<b>356,080</b>
Cartridges, resizing implement for, T. G. Bennett Case. See Packing case. Show case. Ticket	
case.	. 885, 196
Casks, head staying device for, T. P. Walsh	. 335,IED
Casting machine, type, il. Reitig	364,936 365,188
Chair. See Nursing chair. Tilting and swive	
chair. Chart for draughting garments, E. Gartland	
Cholera, remedy for, A. T. Estabrook	. 354.975
Chuck, lathe, J. C. Williams	
Circuit closer, W. B. Manny	
Cloth cutting machines, sharpening mechanism	1
Cloth laylog and cutting machine, A. J. Tower	854,962
Condegaer, steam. T. Biass.	. 555,250
Conveyer, spiral, R. Birkhois	. 866,124
Coop, folding, A. Gamard	. 354,994 . 356,211
Corn sheller elevator, C. Roberts	366,212
Corset stays, machine for covering, Nettleton	t i
Littlejohn	<b>-</b>
Cetton gin cylinder, C. R. Valk	. 356_199 . 664_945
Coupling. See Car coupling. Shaft coupling. Thill coupling.	
Creamer, centrifugal, C. A. Backstrom	
mnnd, Jr	. 854,956

	44	
	Elevator. See Coru sheller elevator. Hydraulic	Ores
	elevator. Elevator, H. Aibert	Ores
	Rievator, W. Greb	Over Pack
	Elevator gare, V. E. Paulin	Pack Pad.
	Rotary engine. Water and other engine.	Pan Palo
	Engine crosshead, G. R. Cullingworth	Pant Pape
	Envelope scaler and opener, J. W. Turner 354,964 Evaporuting and distilling apparatus, vacuum, H.	Pape Pape
	T. Yaryan	Pape
	extractor. Fabric. See Vulcanized fabric.	Pape
	Fabrica, machinery for manufacturing felted and	Pave
	and napped, J. Broadhead	Perf Perm
	Saxton	Phot Phot
•	Boggs	Pian Pipe
	Fence, W. M. Berry	Plan Plan
	Fence, L. Sams	Plan
	Fender, W. F. L. Gentry	Plan
	Fiber machine for cleansing and extracting, J. Garcia	Plan
	Files, making, J. W. Denmead	Plate
	Firearm, breech-loading, A. Dickerman	Plug Pow
	Flab trap, J. S. Johnson       355,269         Fodder block, E. W. Dieterichs       355,257	Prin Prin
	Furnace. See Heating furnace. Gauge. See Micrometer pipegauge.	Prot Pum
	Gas burner, J. M. Fo ter	Pum Pum
	Gas engine, N. B. Raudall	Reoi
	Gate. See Elevatorgate. Generator. See Steam generator.	Radi Rail
	Grub catcher, F. Hules	Rail:
	Gnn barrels while being cleaned.clamp for holding. F. M. Everett	Rail
	Hammer, power, M. Deering	Rec
:	Hanger. See Adjustable banger. Lamp banger. Harrow, H. W. Alshouse	Refr
	Harvester reel, E. A. Peck	Rev
	Hat, T. W. Bracher	Rive
	Hat awant band, V. Moeslein	Roci
	Hay loader, F. Lnther	Roo
	Hay rack, A. J. Wright.       355,241         Hay stacker, J. H. & T. K. Barley.       855,119	Rote
	Heatregulator, electric, R. L. (lulon	Sadd Sadd
	Heel and attaching the same, F. F. Raymond, 2d 355,427 Heel brace, C. J. Edney	Sand Sash
	Heel, spring, C. H. Martin       354,986         Hinge for bexes or trunks, J. V. Snyder       855,227	Saw.
	Hinge mortising machine, S.A. Mackenzie 855,272  Hosting and growing machine, J. S. & Brien 854,326	Sawl Scaff
	Holder. See Mop holder. Pail holder. Photo- grapher's plate bolder. Stove pipe holder.	Scar Seat
	Horseshee nails, device for sorting, Stone &	Sepa Sepa
	Dundae	Sew.
	Hub. wagon, Conrad & Hots       355,141         Hydraulic elevator, W. T. Fex       355,159	Shaf Shaf
	Ice breeking vessel. R. Romaine	Shea Shea
	Indiator. See Station indicator. Water closetin- dicator.	Sbel Sblo
	Insulators, pin holder for electric wire, M. Hanks 355,165 Jack. See Lifting luck.	Shoo
	Joining metallic sections, A. McKellar	Shoo
	Kiln. See Lime kiln. Kolfe. See Nail cutting machine knife. Under-	Sign
	eutting knife. Knitting machine, J. Auredenn	Slat
	Label, cigar box, C. B. Hensehel       355,015         Label, shee box, S. Goodman       354,896	Sple Spin
	Ladder, step, Q. Macnider       \$65,085         Lamp, J. Kirby, Jr       \$54,910	Spla
	Lamp. F. Meyrese         855,194           Lamp, electric arc. J. Brady         355, 129	Spli Spor
	Lamp, electric arc. R. F. Jones	Spri Stag
	Lantern, L. B. Wood	Star
	Leather loop fastenings, manufacture of E. Felds- berg	Stat
	Lifter. See Transom lifter. Lifting jack, R. Jones	Stee
	Limekin, A. Weber. 365,043 Liquidjeparator, centrifugal, C. A. Backstrom,	
	Lock. See Nut lock. Permutation lock.	Sto
	Locomotive spring, J. R. Fish	Sto
	Lubricator, B. Fleming.       355,155         Malt drier, C. Brada       355,128         Measure, automatic grein, S. E. Crowshaw.       855,064	. 1
	Metalic plates, tool for interlocking the edges of,	Sto
	E. Smail	Sto
	Micrometer pipe gange, D. G. Brown	Sto
	Mining machine, coal, J. Walton	
	Motor. See Electric motor.  Mo wer attachment, [awn, J. Given	Sus
	Mower, lawn, G. R. Tyrrell	Tab
	Hunt. 854,906 Music, apparatus for use in teaching, W. L. Fitch 355,281	Tac
	Musics box, H. Zumstes	Tal
	Musical instrument actions, pnenmatic engine for, F. Stone	
	W. D. Parker	Tel Tel
	Nail entting machine knife, Z. W. Dean	Tel Tel
	Rame plates, adjustable inscription for, Brown &	Tel Tel
	Roller	Ter The
	Nut lock, L. D. Warner	The Th
	Otler, piston rod, Teoff & Smith	Th
	Oze Sector, W. S. Sharpmeck 854,94	

		ΟΧ.	_
Ì	Ores, apparatus for desulphurizing, F. Sibley		TI
	Ores, extracting nickel and cobalt from, D. Minde-		TI
l	Overalls, C. V. Osborn. Packing case, C. F. & J. A. Schoeberlein, Jr	866.105	T
l	Packing for piston rods, C. Rohn	ł	T
ļ	Pan holder, mllk, G. Abbott	855,019	T <sub>1</sub>
ŀ	Panta, I., Decker Paper bag, H. M. Farnsworth	355,010	Tr Tr
	Paper calendering roll, B. F. Perkins	355,026	Tı
Ì	tearing wrapping, A. W. Jerome	854,981	T
١	J. Leidl Paper pulp from wood, manufacture of, G. H.	355,022	T
l	Pond	354, <b>98</b> 1 365,0 <b>28</b>	Tr Tt
ľ	Perforating machine, Laymen & Hansen Permutation lock, A. J. Haley	354,918	T
	Photographer's plate holder, N. S. Bowdish Photographic apparatus, D. H. Houston	355,056	Uı
İ	Plano-for(e, upright, J. Casey	356,001	U
Ì	Plane, bench, S. D. Sargent	355,031	U
	Planter, corn and cotton. Armstrong & Lowrey	354,983	V
	Planter, corn and pea. L.F. Edwards	855,009	V
ļ	Planter, pea, J. T. Martin		V
ł	Plates, manufacture of compound, Manly & Tay-		V
l	Plug. vent, M. Schuetz	855,206	V
l	Printing, M. A. Bancroft		W
١	Protector. See Plant protector. Pump, S. W. Martin		W
	Pumps, winding up mechanism for rotary air, C.		W
	F. Hovey		w
	Rallway cattleguard, D. S. Lermoud		w
Į	Railwayerossing, E. Fontaine		W
ļ	Railway signal, S. T. Street	354,992	W
	Recorder. See Watchman's time recorder. Reel. See Harvester reel. Wire reel.	,	W
ļ	Refrigerator, J. Lindle	354,916 .	W
	Regulator. See Heat regulator. Watch regulato Revolver extractor, D. L. Tower	355,283	W
	Rivet, L. O. Dion		W
ļ	Rock drill, double acting, H. G. Walker	854,957	"   w
	Roller mills, feeder for basese, A. Haueberg Roof, glazed, T. W. Helliwell	355,079	Ι ¨
1	Rotary englue, Brockie & Mackle	855,266	W
1	Saddle, riding, J. F. Bennett	354,951	W
1	Sandpapering machine, D. Doncaster	354,914	W
	Saw R. E. Poindexter	355,071	***
۱.	Sawiog machine, circular, W. H. Gray	854,880	W
	Scarf pin and other pinned lewelry, C. H. Morrell Seat. See Carriage seat. Wagon seat.		W
İ	Separator. See Liquid separator.		W
ì	Sewer system. C. E. Gronsky	355,068	W
ŀ	Shaftconpiling, G. F. Barker	555,082	W
İ	Shaftcoupling, C. S. Higgins, Jr	<b>355,267</b> <b>355,103</b>	W
١	Sheller. See Corn cheller. Shingle sawing machine, Manks & Sibley		¥
	Shoe, A.T. Cushing	255,092	
	Show case, J. E. Fox		В
	Signal. See Rallway signal. Sink trap, J. R. Pike	864.990	В
,	Slate, machine for dressing, F. Shenton Smoke bonnet, W. Rose	855,279	D
,	Spice box, A. W. Cram	865.255	F
5	Spinning machine, spindle bearing for, H. P. Chase		8
•	Splice bar, H. Greer	354,898	8
2	Spring. See Car spring. Locomotive spring. Stage scenery, rotary system, R. G. Guptill		
)	Stand. See Toilet stand. Starching machine, J. H. Toof		В
3	Station indicator, W. H. Pierce	354,929	c
3	Steam boiler, W. A. Kirby	<b>355,17</b> 8	c
3	Steam generator, J. B. Doolittle	355,152	F
7	Stopper. See Bottle stopper.		G H
9	Stove, air heating, W. Tuttle	354,994	J
8	for, I. Van Hagen	355,295	.   O
•	Stove, dnal gas and spirit, W. P. Houchin	855,268	F
	Stove, gas, C. A. Cusbing Stove pipe holder, E. Hayes	. <b>85</b> 5,078	S
9 3 4	Steve, receverative hot blast, H. A. Laughlin Stoves, antomatic sliding shelf for cook, M. Kuehnie		[
9	Stoves, heating attachment for cosking, R. A		1
4	Rew	355,134	8
4	Switch. See Telegraphic switch.  Tablets, device for gauging and binding, J. D		l
6	Tracey  Tack sorting machine, double pointed, J. F. King	. 354,953 •	V
9	Tailor's chalk, implement for sharpening, H		1.
9	Wyatt	. 354,996	١.
1	Telephone appliance, J. F. McLaughlin	. 355,226	1
8	Telephone receiver, A. E. Dolbear	. <b>35</b> 5,149	9
0	Telephone reciver, H. A. Schneekloth Telephonic apparatus, J. F. McLaughlin	. 855,189	
12 0	Thermometer, metallic, G. B. St. John	. 856,281	1
r	Thermometer, recording, Black & Pfister	. 024.955	- T

	···· t
Titing and swivel chair, combined, A. B. Stevens	356,280
Timc.eheek, J. Eilist	854,921
Time recorder, watchman's, A. C. Howard	
Timerecorder, watcombile, A. C. Moward	254 045
Toboggan, H. W. Stearns	
Tottet stand, H.C. Lowrie	864,917
Tongue and shovel, cultivator, J. M. Sanders	355,104
Tool handle, J. Donoghue	
Tool Dandle, J. Donoghue	955 130
Tooth, artifictal, C. E. Blake, Sr	200,140
Trace carrier, D. R. Cotner	354,967
Track bolt, C. C. Wrenshall	855,112
Transom lifter, W. W. Nener	365,290
Transcommitter, vv. vv. Neuer	1
Trap. See Animal trap. Fish trap. Impalement	- 1
trap. Stok trap.	- 1
Tree. See Saddle tree.	1
Trimmer. See b'abric trimmer.	- 1
Truck, Merrill & Wing	255 100
Truck, Merrill & Wing	900, 182
Truck, D.S. Wing	
Truck, W. S. G. Baker	854.984
Tubes, coupling for connecting a series of, H.	
	956 1797
Bushneil	300,101
Type writing and other machines, paper bolding	- 1
attachment for, C. Haven	855,264
Umbrella, T. A. Crabtree	855.142
Undercutting knife, W. M. Dwight	
Underground conduit. J. S. Du Bois	
Urn, coffee, C. Halstead	855,013
Valve controller and thermostat combined, elec-	
trio. F. A. Price	254 099
Valvegear foreteam engines, G. S. Strong	
Valve, watergange, Nelson & Lauderholm	855,098
Velocipede, A. Burdess	365,258
Velocipede, O. Unzicker	
Velocipede saddle, T. B. Jeffery	
	905,007
Ventilaticg sewers, drains, mines, hospitals, etc.,	1
R. S. Ash	356,116
Vulcapized fabric from gunis and raiote and simi-	·
lar fibers. W. A. Torrey	854,963
Wagon, buckboard, E. H. Rousseau	
Wagon rack, H. G. T. Glazebrook	365,262
Wagon seat, J. W. Bunch	355,068
Wall bracket, pneumatic, W. Lang	365,021
Wall papers, borders, and celling decorations, ex-	
hibitor for, L. A. Ely	355,087
Warp threads, machine for drawing in, L. P. Sher-	
man	986 920
Washer. See Bottle washer. Dish washer.	
Washer. See Bottle washer. Dish washer. Washing machine, S. W. Cook	855,061
Washer. See Bottle washer. Dish washer. Washing machine, S. W. Cook	855,061 354,948
Washer. See Bottle washer. Dish washer. Washing machine, S. W. Cook	855,061 354,948
Washer. See Bottle washer. Dish washer. Washing machine, S. W. Cook	855,061 354,948 366,144
Washer. See Bottle washer. Dish washer. Washing machine, S. W. Cook Washing machine, A. Stuart, Jr. Watch crown cores, device for capping, A. C. Dalzell Watch regulator, J. C. Levasseur	855,061 354,948 366,144 ,355,083
Washer. See Bottle washer. Dish washer. Washing machine, S. W. Cook	855,061 354,948 366,144 ,355,083
Washer. See Bottle washer. Dish washer. Washing machine, S. W. Cook. Washing machine, A. Stuart, Jr. Watch crown cores, device for capping, A. C. Dalzell. Watch regulator, J. C. Levasseur. Water closet indicator, J. H. Potts	855,061 354,948 386,144 355,093 855,099
Washer. See Bottle washer. Dish washer. Washing machine, S. W. Cook Washing machine, A. Stuart, Jr Watch crown cores, device for capping, A. C. Dal- zell. Watch regulator, J. C. Levasseur Water closet indicator, J. H. Potts Water meter, piston, E. C. Terry.	855,061 354,948 355,093 855,099 365,037
Washer. See Bottle washer. Dish washer. Washing machine, S. W. Cook. Washing machine, A. Stuart, Jr. Watch crown cores, device for capping, A. C. Dalzell. Watch regulator, J. C. Levasseur. Water closet indicator, J. H. Potts. Water meter, piston, E. C. Terry. Water or other engine, P. F. Morey.	855,061 854,948 856,144 ,355,093 855,099 365,097 855,097
Washer. See Bottle washer. Dish washer. Washing machine, S. W. Cook. Washing machine, A. Stuart, Jr. Watch crown cores, device for capping, A. C. Dalzell. Watch regulator, J. C. Levasseur. Water closet indicator, J. H. Potts. Water meter, piston, E. C. Terry. Water or other engine, P. F. Morey Waterproof garment, B. Robinson.	855,061 354,948 366,144 ,355,093 855,099 365,097 365,219
Washer. See Bottle washer. Dish washer. Washing machine, S. W. Cook. Washing machine, A. Stuart, Jr. Watch crown cores, device for capping, A. C. Dalzell. Watch regulator, J. C. Levasseur. Water recloset indicator, J. H. Potts. Water meter, piston, E. C. Terry. Water or other engine, P. F. Morey. Waterproof garment, B. Robinson. Weeder, hand, F. G. Lafavour.	855,061 354,948 365,144 ,355,093 855,099 365,097 355,219 355,182
Washer. See Bottle washer. Dish washer. Washing machine, S. W. Cook. Washing machine, A. Stuart, Jr. Watch crown cores, device for capping, A. C. Dalzell. Watch regulator, J. C. Levasseur. Water closet indicator, J. H. Potts. Water meter, piston, E. C. Terry. Water or other engine, P. F. Morey Waterproof garment, B. Robinson.	855,061 354,948 365,144 ,355,093 855,099 365,097 355,219 355,182
Washer. See Bottle washer. Dish washer. Washing machine, S. W. Cook. Washing machine, A. Stuart, Jr. Watch crown cores, device for capping, A. C. Dal- zell. Watch regulator, J. C. Levasseur. Water closet indicator, J. H. Potts. Water meter, piston, E. C. Terry. Water or other engine, P. F. Morey. Waterproof garment, B. Robinson. Weeder, hand, F. G. Lafavour. Weigher, grain, G. D. Baird.	855,061 354,948 366,144 355,093 855,099 365,097 355,218 355,182 365,248
Washer. See Bottle washer. Dish washer. Washing machine, S. W. Cook. Washing machine, A. Stuart, Jr. Watch crown cores, device for capping, A. C. Dalzell. Watch regulator, J. C. Levasseur. Water closet indicator, J. H. Potts. Water meter, piston, E. C. Terry. Water or other engine, P. F. Morey. Waterproof garment, B. Robinson. Weeder, hand, F. G. Lafavour. Weigher, grain, G. D. Baird. Weighing machine, automatic [grain, D. D. Kuhl-	855,061 354,948 366,144 ,355,083 855,099 365,097 355,213 365,248
Washer. See Bottle washer. Dish washer. Washing machine, S. W. Cook. Washing machine, A. Stuart, Jr. Watch crown cores, device for capping, A. C. Dalzell. Watch regulator, J. C. Levasseur. Water recloset indicator, J. H. Potts. Water meter, piston, E. C. Terry. Water or other engine, P. F. Morey. Waterproof garment, B. Robinson. Weeder, hand, F. G. Lafavour. Weigher, grain, G. D. Baird. Weighing machine, automatic [grain, D. D. Kuhlman.	855,061 354,948 356,144 355,083 855,099 365,097 355,218 355,182 365,248
Washer. See Bottle washer. Dish washer. Washing machine, S. W. Cook. Washing machine, A. Stuart, Jr. Watch crown cores, device for capping, A. C. Dalzell. Watch regulator, J. C. Levasseur. Water closet indicator, J. H. Potts. Water meter, piston, E. C. Terry. Water or other engine, P. F. Morey. Waterproof garment, B. Robinson. Weeder, hand, F. G. Lefavour. Weigher, grain, G. D. Baird. Weighing machine, automatic grain, D. D. Kuhlman. Welding plow shares and landsides, device tor, L.	855,061 354,948 356,144 355,083 855,099 365,097 355,218 355,182 365,248
Washer. See Bottle washer. Dish washer. Washing machine, S. W. Cook. Washing machine, A. Stuart, Jr. Watch crown cores, device for capping, A. C. Dal- zell. Watch regulator, J. C. Levasseur. Water closet indicator, J. H. Potts. Water meter, piston, E. C. Terry. Water or other engine, P. F. Morey. Waterproof garment, B. Robinson. Weeder, hand, F. G. Lefavour. Weigher, grain, G. D. Baird. Weighing machine, automatic [grain, D. D. Kuhlman. Welding plow shares and landsides, device tor, L. A. Weyburn.	855,061 354,948 356,144 355,083 855,099 365,097 355,218 355,182 365,248
Washer. See Bottle washer. Dish washer. Washing machine, S. W. Cook. Washing machine, A. Stuart, Jr. Watch crown cores, device for capping, A. C. Dalzell. Watch regulator, J. C. Levasseur. Water recloset indicator, J. H. Potts. Water meter, piston, E. C. Terry. Water or other engine, P. F. Morey. Waterproof garment, B. Robinson. Weeder, hand, F. G. Lafavour. Weigher, grain, G. D. Baird. Weighing machine, automatic [grain, D. D. Kuhlman.	855,061 354,948 356,144 355,083 855,099 365,097 355,218 355,182 365,248
Washer. See Bottle washer. Dish washer. Washing machine, S. W. Cook. Washing machine, A. Stuart, Jr. Watch crown cores, device for capping, A. C. Dalzell. Watch regulator, J. C. Levasseur. Water recloset indicator, J. H. Potts. Water meter, piston, E. C. Terry. Water or other engine, P. F. Morey. Waterproof garment, B. Robinson. Weeder, hand, F. G. Lafavour. Weigher, grain, G. D. Baird. Weighing machine, automatic [grain, D. D. Kuhlman. Welding plow shares and landsides, device tor, L. A. Weyburn. Wheel. See Wind wheel.	855,061 354,948 366,144 ,355,063 355,099 365,097 365,097 365,218 365,218 365,218 365,248 854,911
Washer. See Bottle washer. Dish washer. Washing machine, S. W. Cook. Washing machine, A. Stuart, Jr. Watch crown cores, device for capping, A. C. Dalzell. Watch regulator, J. C. Levasseur. Water closet indicator, J. H. Potts. Water meter, piston, E. C. Terry. Water or other engine, P. F. Morey. Waterproof garment, B. Robinson. Weeder, hand, F. G. Lafavour. Weigher, grain, G. D. Baird. Weighing machine, automatic [grain, D. D. Kuhlman. Welding plow shares and landsides, device tor, L. A. Weyburn. Wheel. See Wind wheel. Wheelbarrow, J. Annin.	855,061 354,948 366,144 ,355,063 855,099 955,097 355,213 355,182 366,248 864,911 355,170 855,170
Washer. See Bottle washer. Dish washer. Washing machine, S. W. Cook. Washing machine, A. Stuart, Jr. Watch crown cores, device for capping, A. C. Dalzell. Watch regulator, J. C. Levasseur. Water closet indicator, J. H. Potts. Water meter, piston, E. C. Terry. Water or other engine, P. F. Morey. Waterproof garment, B. Robinson. Wedgher, grain, G. D. Baird. Weighing machine, automatic grain, D. D. Kuhlman. Welding plow shares and landsides, device tor, L. A. Weyburn. Wheel. See Wind wheel. Wheelbarrow, J. Aunin. Wheelbarrow and barrel truck. combined, J. S.	855,061 354,948 365,144 355,083 855,099 365,037 365,213 365,213 365,248 864,911 855,110 856,246
Washer. See Bottle washer. Dish washer. Washing machine, S. W. Cook. Washing machine, A. Stuart, Jr. Watch crown cores, device for capping, A. C. Dalzell. Watch regulator, J. C. Levasseur. Water closet indicator, J. H. Potts. Water meter, piston, E. C. Terry. Water or other engine, P. F. Morey. Waterproof garment, B. Robinson. Weeder, hand, F. G. Lafavour. Weigher, grain, G. D. Baird. Weighing machine, automatic grain, D. D. Kuhlman. Welding plow shares and landsides, device tor, L. A. Weyburn. Wheel See Wind wheel. Wheelbarrow, J. Annin. Wheelbarrow and barrel truck. combined, J. S. Gourlay.	855,061 354,948 366,144 ,355,093 355,097 365,219 355,182 365,248 854,911 855,190 855,346 365,246
Washer. See Bottle washer. Dish washer. Washing machine, S. W. Cook. Washing machine, A. Stuart, Jr. Watch crown cores, device for capping, A. C. Dalzell. Watch regulator, J. C. Levasseur. Water regulator, J. H. Potts. Water meter, piston, E. C. Terry. Water or other engine, P. F. Morey. Waterproof garment, B. Robinson. Weeder, hand, F. G. Lafavour. Weigher, grain, G. D. Baird. Weighing machine, automatic [grain, D. D. Kuhlman. Welding plow shares and landsides, device tor, L. A. Weyburn. Wheel. See Wind wheel. Wheelbarrow, J. Annin. Wheelbarrow and barrel truck. combined, J. S. Gourlay. Windwheel, T. Schulze.	855,061 354,948 365,083 355,083 355,097 355,219 355,182 365,248 854,911 355,120 855,245 356,245
Washer. See Bottle washer. Dish washer. Washing machine, S. W. Cook. Washing machine, A. Stuart, Jr. Watch crown cores, device for capping, A. C. Dalzell. Watch regulator, J. C. Levasseur. Water regulator, J. H. Potts. Water meter, piston, E. C. Terry. Water or other engine, P. F. Morey. Waterproof garment, B. Robinson. Weeder, hand, F. G. Lafavour. Weigher, grain, G. D. Baird. Weighing machine, automatic [grain, D. D. Kuhlman. Welding plow shares and landsides, device tor, L. A. Weyburn. Wheel. See Wind wheel. Wheelbarrow, J. Annin. Wheelbarrow and barrel truck. combined, J. S. Gourlay. Windwheel, T. Schulze.	855,061 354,948 365,083 355,083 355,097 355,219 355,182 365,248 854,911 355,120 855,245 356,245
Washer. See Bottle washer. Dish washer. Washing machine, S. W. Cook. Washing machine, A. Stuart, Jr. Watch crown cores, device for capping, A. C. Dalzell. Watch regulator, J. C. Levasseur. Water closet indicator, J. H. Potts. Water meter, piston, E. C. Terry. Water or other engine, P. F. Morey. Waterproof garment, B. Robinson. Weeder, hand, F. G. Lafavour. Weigher, grain, G. D. Baird. Weighing machine, automatic [grain, D. D. Kuhlman. Welding plow shares and landsides, device tor, L. A. Weyburn. Wheel. See Wind wheel. Wheelbarrow, J. Annin. Wheelbarrow and barrel truck. combined, J. S. Gourlay. Windwheel, T. Schulze. Windlass, oyster dredge, H. Lawson.	855,061 354,948 356,144 355,083 355,097 355,097 355,182 365,218 854,911 855,110 855,246 365,263 355,084 355,084 355,084
Washer. See Bottle washer. Dish washer. Washing machine, S. W. Cook. Washing machine, A. Stuart, Jr. Watch crown cores, device for capping, A. C. Dalzell. Watch regulator, J. C. Levasseur. Water closet indicator, J. H. Potts. Water meter, piston, E. C. Terry. Water or other engine, P. F. Morey. Waterproof garment, B. Robinson. Weeder, hand, F. G. Lafavour. Weigher, grain, G. D. Baird. Weighing machine, automatic grain, D. D. Kuhlman. Welding plow shares and landsides, device tor, L. A. Weyburn. Wheel See Wind wheel. Wheelbarrow, J. Annin. Wheelbarrow and barrel truck. combined, J. S. Gourlay. Windwheel, T. Schulze. Windlass, oyster dredge, H. Lawson. Windmill, Dodds & Inmang.	855,061 354,948 356,144 ,355,083 855,097 355,219 355,182 355,182 355,248 854,911 855,146 356,263 356,084 854,977 355,277 355,277 355,277
Washer. See Bottle washer. Dish washer. Washing machine, S. W. Cook. Washing machine, A. Stuart, Jr. Watch crown cores, device for capping, A. C. Dalzell. Watch regulator, J. C. Levasseur. Water closet indicator, J. H. Potts. Water meter, piston, E. C. Terry. Water or other engine, P. F. Morey. Waterproof garment, B. Robinson. Weeder, hand, F. G. Lafavour. Weigher, grain, G. D. Baird. Weighing machine, automatic [grain, D. D. Kuhlman. Welding plow shares and landsides, device tor, L. A. Weyburn. Wheel See Wind wheel. Wheelbarrow, J. Annin. Wheelbarrow and barrel truck. combined, J. B. Gourlay. Windmeel, T. Schulze. Windmeel, T. Schulze. Windmeel, Dodds & Inmang. Windmill, Dodds & Inmang. Windmill, G. W. Pean.	855,061 354,948 356,144 355,083 855,097 355,097 355,182 355,182 365,248 854,911 855,110 855,246 356,263 356,084 955,271 955,272 955,273
Washer. See Bottle washer. Dish washer. Washing machine, S. W. Cook. Washing machine, A. Stuart, Jr. Watch crown cores, device for capping, A. C. Dalzell. Watch regulator, J. C. Levasseur. Water closet indicator, J. H. Potts. Water meter, piston, E. C. Terry. Water or other engine, P. F. Morey. Waterproof garment, B. Robinson. Weeder, hand, F. G. Lafavour. Weigher, grain, G. D. Baird. Weighing machine, automatic [grain, D. D. Kuhlman. Welding plow shares and landsides, device tor, L. A. Weyburn. Wheel. See Wind wheel. Wheelbarrow, J. Annin. Wheelbarrow and barrel truck. combined, J. S. Gourlay. Windwheel, T. Schulze. Windmill, O. dds & Inmany. Windmill, G. W. Penn. Windmill, W. C. Westaway.	855,061 354,948 356,144 355,083 855,097 355,097 355,182 365,218 854,911 855,110 856,246 365,263 356,084 955,771 354,972 355,293 365,236
Washer. See Bottle washer. Dish washer. Washing machine, S. W. Cook. Washing machine, A. Stuart, Jr. Watch crown cores, device for capping, A. C. Dalzell. Watch regulator, J. C. Levasseur. Water closet indicator, J. H. Potts. Water meter, piston, E. C. Terry. Water or other engine, P. F. Morey. Waterproof garment, B. Robinson. Weeder, hand, F. G. Lafavour. Weigher, grain, G. D. Baird. Weighing machine, automatic [grain, D. D. Kuhlman. Welding plow shares and landsides, device tor, L. A. Weyburn. Wheel See Wind wheel. Wheelbarrow, J. Annin. Wheelbarrow and barrel truck. combined, J. B. Gourlay. Windmeel, T. Schulze. Windmeel, T. Schulze. Windmeel, Dodds & Inmang. Windmill, Dodds & Inmang. Windmill, G. W. Pean.	855,061 354,948 356,144 355,083 855,097 355,097 355,182 365,218 854,911 855,110 856,246 365,263 356,084 955,771 354,972 355,293 365,236
Washer. See Bottle washer. Dish washer. Washing machine, S. W. Cook. Washing machine, A. Stuart, Jr. Watch crown cores, device for capping, A. C. Dalzell. Watch regulator, J. C. Levasseur. Water closet indicator, J. H. Potts. Water meter, piston, E. C. Terry. Water or other engine, P. F. Morey. Waterproof garment, B. Robinson. Weeder, hand, F. G. Lafavour. Weigher, grain, G. D. Baird. Weighing machine, automatic [grain, D. D. Kuhlman. Welding plow shares and landsides, device tor, L. A. Weyburn. Wheelbarrow, J. Annin. Wheelbarrow and barrel truck. combined, J. S. Gourlay. Windwheel, T. Schulze. Windlass, oyater dredge, H. Lawson. Windmill, Dodds & Inman. Windmill, G. W. Penn. Windmill, W. C. Westawsy Windmill, W. C. Westawsy Windmill, W. C. Westawsy Windmill, W. C. Westawsy Windmill, W. C. Westawsy Windmill, W. C. Westawsy Windmill, W. C. Westawsy	855,061 354,948 356,144 355,033 355,037 355,213 355,182 365,248 854,911 355,146 355,246 356,263 356,084 356,084 356,263 356,084 356,263 356,084 356,263 356,084 356,263 356,084
Washer. See Bottle washer. Dish washer. Washing machine, S. W. Cook. Washing machine, A. Stuart, Jr. Watch crown cores, device for capping, A. C. Dalzell. Watch regulator, J. C. Levasseur. Water closet indicator, J. H. Potts. Water meter, piston, E. C. Terry. Water or other engine, P. F. Morey. Waterproof garment, B. Robinson. Weeder, hand, F. G. Lafavour. Weigher, grain, G. D. Baird. Weighing machine, automatic grain, D. D. Kuhlman. Welding plow shares and landsides, device tor, L. A. Weyburn. Wheelbarrow, J. Annin. Wheelbarrow and barrel truck combined, J. S. Gourlay. Windmill, G. W. Penn. Windmill, G. W. Penn. Windmill, G. W. Penn. Windmill, W. C. Weetaway. Windmill, W. C. Weetaway. Wire and pipe supporting and snow removing ap-	855,061 364,948 366,144 355,063 355,073 355,273 355,182 365,248 864,911 355,120 356,263 356,084 555,271 355,293 365,293 365,293 365,293
Washer. See Bottle washer. Dish washer. Washing machine, S. W. Cook. Washing machine, A. Stuart, Jr. Watch regulator, J. C. Levasseur. Water regulator, J. C. Levasseur. Water regulator, J. C. Levasseur. Water meter, piston, E. C. Terry. Water or other engine, P. F. Morey. Waterproof garment, B. Robinson. Weeder, hand, F. G. Lafavour. Weigher, grain, G. D. Baird. Weighing machine, automatic [grain, D. D. Kuhlman. Welding plow shares and landsides, device tor, L. A. Weyburn. Wheel See Wind wheel. Wheelbarrow and barrel truck. combined, J. S. Gourlay. Windwheel, T. Schulze. Windass, oyster dredge, H. Lawson. Windmill, Dodds & Inman. Windmill, O. W. Penn. Windows, construction of sash, Klan & Seitz. Wire and pipe supporting and snow removing apparatus, S. D. Locke.	855,061 354,948 356,144 355,093 355,097 355,097 355,182 365,248 854,911 855,110 855,245 355,263 356,084 855,271 354,972 355,293 365,283 365,283 365,283 365,283 365,283
Washer. See Bottle washer. Dish washer. Washing machine, S. W. Cook. Washing machine, A. Stuart, Jr. Watch crown cores, device for capping, A. C. Dalzell. Watch regulator, J. C. Levasseur. Water closet indicator, J. H. Potts. Water meter, piston, E. C. Terry. Water or other engine, P. F. Morey. Waterproof garment, B. Robinson. Weeder, hand, F. G. Lafavour. Weigher, grain, G. D. Baird. Weighing machine, automatic [grain, D. D. Kuhlman. Welding plow shares and landsides, device tor, L. A. Weyburn. Wheelbarrow, J. Annin. Wheelbarrow and barrel truck. combined, J. S. Gourlay. Windwheel, T. Schulze. Windmill, Dodds & Inman. Windmill, G. W. Penn. Windmill, G. W. Penn. Windmill, W. C. Westawsy Windmill, W. C. Westawsy Windmill, W. C. Westawsy Windmill, W. C. Westawsy Windmill, W. C. Westawsy Windmill, S. D. Locke. Wire drawing device, T. P. Straup.	855,061 354,948 356,144 355,089 355,097 355,293 355,182 365,248 854,911 355,146 355,246 356,263 356,084 \$55,271 356,293 356,293 356,293 356,293 356,293 356,293
Washer. See Bottle washer. Dish washer. Washing machine, S. W. Cook. Washing machine, A. Stuart, Jr. Watch crown cores, device for capping, A. C. Dalzell. Watch regulator, J. C. Levasseur. Water closet indicator, J. H. Potts. Water meter, piston, E. C. Terry. Water or other engine, P. F. Morey. Waterproof garment, B. Robinson. Weeder, hand, F. G. Lafavour. Weigher, grain, G. D. Baird. Weighing machine, automatic grain, D. D. Kuhlman. Welding plow shares and landsides, device tor, L. A. Weyburn. Wheelbarrow, J. Annin. Wheelbarrow and barrel truck. combined, J. S. Gourlay. Windwheel, T. Schulze. Windmill, G. W. Penn. Windmill, W. C. Weetaway. Windmill, W. C. Weetaway. Wird combined supporting and snow removing apparatus, S. D. Locke. Wire drawing device, T. P. Straup. Wire ceel, barbed, M. Kampf.	855,061 364,948 366,144 355,009 365,009 365,009 365,218 365,248 864,911 365,246 366,263 356,084 565,271 354,972 355,208 366,236 366,236 356,091 355,208 366,236 355,091 355,208
Washer. See Bottle washer. Dish washer. Washing machine, S. W. Cook. Washing machine, A. Stuart, Jr. Watch regulator, J. C. Levasseur. Water regulator, J. C. Levasseur. Water regulator, J. C. Levasseur. Water meter, piston, E. C. Terry. Water or other engine, P. F. Morey. Waterproof garment, B. Robinson. Weeder, hand, F. G. Lafavour. Weigher, grain, G. D. Baird. Weighing machine, automatic [grain, D. D. Kuhlman. Welding plow shares and landsides, device tor, L. A. Weyburn. Wheelbarrow, J. Annin. Wheelbarrow and barrel truck. combined, J. S. Gourlay. Windwheel, T. Schulze. Windlass, oyster dredge, H. Lawson. Windmill, Dodds & Inman. Windmill, O. W. Penn. Windmill, W. C. Westaway. Windows, construction of sash, Klan & Seitz. Wire and pipe supporting and snow removing apparatus, S. D. Locke. Wire drawing device, T. P. Straup. Wire reel, barbed, M. Kampf.	855,061 354,948 356,144 355,093 355,097 355,097 355,182 365,248 854,911 355,246 355,263 356,084 855,271 354,972 355,293 365,283 365,283 365,283 355,293 365,295 355,295 355,295 355,295 355,295 355,295 355,295 355,295 355,295
Washer. See Bottle washer. Dish washer. Washing machine, S. W. Cook. Washing machine, A. Stuart, Jr. Watch regulator, J. C. Levasseur. Water regulator, J. C. Levasseur. Water regulator, J. C. Levasseur. Water meter, piston, E. C. Terry. Water or other engine, P. F. Morey. Waterproof garment, B. Robinson. Weeder, hand, F. G. Lafavour. Weigher, grain, G. D. Baird. Weighing machine, automatic [grain, D. D. Kuhlman. Welding plow shares and landsides, device tor, L. A. Weyburn. Wheelbarrow, J. Annin. Wheelbarrow and barrel truck. combined, J. S. Gourlay. Windwheel, T. Schulze. Windlass, oyster dredge, H. Lawson. Windmill, Dodds & Inman. Windmill, O. W. Penn. Windmill, W. C. Westaway. Windows, construction of sash, Klan & Seitz. Wire and pipe supporting and snow removing apparatus, S. D. Locke. Wire drawing device, T. P. Straup. Wire reel, barbed, M. Kampf.	855,061 354,948 356,144 355,093 355,097 355,097 355,182 365,248 854,911 355,246 355,263 356,084 855,271 354,972 355,293 365,283 365,283 365,283 355,293 365,295 355,295 355,295 355,295 355,295 355,295 355,295 355,295 355,295
Washer. See Bottle washer. Dish washer. Washing machine, S. W. Cook. Washing machine, A. Stuart, Jr. Watch regulator, J. C. Levasseur. Watch regulator, J. C. Levasseur. Water recloset indicator, J. H. Potts. Water meter, piston, E. C. Terry. Water or other engine, P. F. Morey. Waterproof garment, B. Robinson. Weeder, hand, F. G. Lafavour. Weigher, grain, G. D. Baird. Weighing machine, automatic [grain, D. D. Kuhlman. Welding plow shares and landsides, device tor, L. A. Weyburn. Wheel. See Wind wheel. Wheelbarrow J. Annin. Wheelbarrow and barrel truck. combined, J. S. Gourlay. Windmill, G. W. Penn. Windmill, G. W. Penn. Windmill, G. W. Penn. Windmill, G. W. Penn. Windmill, G. W. C. Westaway. Windews. construction of saah, Klan & Seitz. Wire and pipe supporting and snow removing apparatus, S. D. Locke. Wire drawing device, T. P. Straup. Wire extretcher, E. Bunch. Wire stretcher, E. Bunch.	855,061 354,948 366,144 355,083 355,097 355,097 355,182 365,248 854,911 855,110 855,246 356,263 356,084 955,271 954,972 955,293 965,236 965,236 965,236 965,236 965,236 965,236 965,236 965,236 965,236 965,236 965,236
Washer. See Bottle washer. Dish washer. Washing machine, S. W. Cook. Washing machine, A. Stuart, Jr. Watch crown cores, device for capping, A. C. Dalzell. Watch regulator, J. C. Levasseur. Water closet indicator, J. H. Potts. Water meter, piston, E. C. Terry. Water or other engine, P. F. Morey. Waterproof garment, B. Robinson. Weeder, hand, F. G. Lafavour. Weigher, grain, G. D. Baird. Weighing machine, automatic grain, D. D. Kuhlman. Welding plow shares and landsides, device tor, L. A. Weyburn. Wheel See Wind wheel. Wheelbarrow, J. Annin. Wheelbarrow and barrel truck. combined, J. S. Gourlay. Windwheel, T. Schulze. Windmill, G. W. Penn. Windmill, G. W. Penn. Windmill, W. C. Weetaway. Windmill, W. C. Weetaway. Wird and pipe supporting and snow removing apparatus, S. D. Locke. Wire arretcher, E. Bunch. Wire stretcher, E. Bunch. Wire stretching machine, Henn & Thoma. Wood surfacing machine, W. H. Gray.	855,061 364,948 366,144 355,039 365,037 365,273 365,218 365,248 864,911 365,246 365,263 365,283 365,283 365,283 365,283 365,286 365,084 365
Washer. See Bottle washer. Dish washer. Washing machine, S. W. Cook. Washing machine, A. Stuart, Jr. Watch crown cores, device for capping, A. C. Dalzell. Watch regulator, J. C. Levasseur. Water recording the state of the stat	855,061 354,948 356,144 355,083 855,097 355,097 355,182 365,248 854,911 355,110 855,26 356,283 356,283 356,283 356,283 356,293 356,
Washer. See Bottle washer. Dish washer. Washing machine, S. W. Cook. Washing machine, A. Stuart, Jr. Watch regulator, J. C. Levasseur. Water closet indicator, J. H. Potts. Water meter, piston, E. C. Terry. Water or other engine, P. F. Morey. Waterproof garment, B. Robinson. Weeder, hand, F. G. Lafavour. Weigher, grain, G. D. Baird. Weighing machine, automatic (grain, D. D. Kuhlman. Welding plow shares and landsides, device tor, L. A. Weyburn. Wheelbarrow, J. Annin. Wheelbarrow and barrel truck. combined, J. S. Gourlay. Windwheel, T. Schulze. Windmill, Dodds & Inman. Windmill, W. C. Westaway. Windows, construction of sash, Klan & Seitz. Wire and pipe supporting and snow removing apparatus, S. D. Locke. Wire drawing device, T. P. Straup. Wire treet, barbed, M. Kampf. Wire stretching machine, W. H. Gray. Wood working machine, W. H. Gray. Wood working machine, W. Lund.	855,061 354,948 356,144 355,083 855,097 355,097 355,182 365,248 854,911 355,110 855,26 356,283 356,283 356,283 356,283 356,293 356,
Washer. See Bottle washer. Dish washer. Washing machine, S. W. Cook. Washing machine, A. Stuart, Jr. Watch crown cores, device for capping, A. C. Dalzell. Watch regulator, J. C. Levasseur. Water posterindicator, J. H. Potts. Water meter, piston, E. C. Terry. Water or other engine, P. F. Morey. Waterproof garment, B. Robinson. Weeder, hand, F. G. Lafavour. Weigher, grain, G. D. Baird. Weighing machine, automatic grain, D. D. Kuhlman. Welding plow shares and landsides, device tor, L. A. Weyburn. Wheel See Wind wheel. Wheelbarrow, J. Annin. Wheelbarrow and barrel truck combined, J. S. Gourlay. Windwheel, T. Schulze. Windmill, G. W. Penn. Windmill, G. W. Penn. Windmill, G. W. Penn. Windmill, G. W. Penn. Windmill, G. W. Penn. Windmill, G. W. Penn. Wird drawing device, T. P. Straup. Wire reel, barbed, M. Kampf. Wire stretcher, E. Bunch. Wire, stretching machine, H. M. Albee. Wood working machine, W. Lund. Wenelb. See Pipe wrench.	855,061 364,948 366,144 355,089 365,097 365,293 365,218 365,248 864,911 365,246 366,263 356,084 554,972 355,293 366,266 365,091 355,185 355,091 355,185 355,091 355,185 356,091 355,185 356,091 355,185 356,091 355,185 356,091 355,185 356,091 355,185 356,091 355,185 356,091 355,185 356,091 355,185 356,091 355,185 356,091 355,185 356,091 355,185 356,091 355,185 356,091 355,185 356,091 355,185 356,091
Washer. See Bottle washer. Dish washer. Washing machine, S. W. Cook. Washing machine, A. Stuart, Jr. Watch crown cores, device for capping, A. C. Dalzell. Watch regulator, J. C. Levasseur. Water posterindicator, J. H. Potts. Water meter, piston, E. C. Terry. Water or other engine, P. F. Morey. Waterproof garment, B. Robinson. Weeder, hand, F. G. Lafavour. Weigher, grain, G. D. Baird. Weighing machine, automatic grain, D. D. Kuhlman. Welding plow shares and landsides, device tor, L. A. Weyburn. Wheel See Wind wheel. Wheelbarrow, J. Annin. Wheelbarrow and barrel truck combined, J. S. Gourlay. Windwheel, T. Schulze. Windmill, G. W. Penn. Windmill, G. W. Penn. Windmill, G. W. Penn. Windmill, G. W. Penn. Windmill, G. W. Penn. Windmill, G. W. Penn. Wird drawing device, T. P. Straup. Wire reel, barbed, M. Kampf. Wire stretcher, E. Bunch. Wire, stretching machine, H. M. Albee. Wood working machine, W. Lund. Wenelb. See Pipe wrench.	855,061 364,948 366,144 355,089 365,097 365,293 365,218 365,248 864,911 365,246 366,263 356,084 554,972 355,293 366,266 365,091 355,185 355,091 355,185 355,091 355,185 356,091 355,185 356,091 355,185 356,091 355,185 356,091 355,185 356,091 355,185 356,091 355,185 356,091 355,185 356,091 355,185 356,091 355,185 356,091 355,185 356,091 355,185 356,091 355,185 356,091 355,185 356,091 355,185 356,091
Washer. See Bottle washer. Dish washer. Washing machine, S. W. Cook. Washing machine, A. Stuart, Jr. Watch crown cores, device for capping, A. C. Dalzell. Watch regulator, J. C. Levasseur. Water closet indicator, J. H. Potts. Water meter, piston, E. C. Terry. Water or other engine, P. F. Morey. Waterproof garment, B. Robinson. Weeder, hand, F. G. Lafavour. Weigher, grain, G. D. Baird. Weighing machine, automatic [grain, D. D. Kuhlman. Welding plow shares and landsides, device tor, L. A. Weyburn. Wheel See Wind wheel. Wheelbarrow, J. Annin. Wheelbarrow and barrel truck. combined, J. S. Gourlay. Windmill, Dodds & Inmany. Windmill, Dodds & Inmany. Windmill, G. W. Penn. Windmill, G. W. Penn. Windmill, G. W. Penn. Windmill, G. W. Penn. Windmill, G. W. Penn. Windmill, G. W. Penn. Windmill, G. W. Penn. Windmill, G. W. Penn. Wire drawing device, T. P. Straup. Wire etractching machine, H. M. Albee. Wood working machine, H. M. Albee. Wood working machine, W. Lund. Wrench. See Pipe wrench. Wrindn or blotting pad, J. M. Rimington.	855,061 364,948 366,144 355,083 855,097 355,097 355,182 365,248 864,911 855,110 856,246 365,263 356,283 356,283 356,283 356,291 355,293 365,293 354,972 355,890 355,185 356,091 355,891 356,014 856,014
Washer. See Bottle washer. Dish washer. Washing machine, S. W. Cook. Washing machine, A. Stuart, Jr. Watch crown cores, device for capping, A. C. Dalzell. Watch regulator, J. C. Levasseur. Water posterindicator, J. H. Potts. Water meter, piston, E. C. Terry. Water or other engine, P. F. Morey. Waterproof garment, B. Robinson. Weeder, hand, F. G. Lafavour. Weigher, grain, G. D. Baird. Weighing machine, automatic grain, D. D. Kuhlman. Welding plow shares and landsides, device tor, L. A. Weyburn. Wheel See Wind wheel. Wheelbarrow, J. Annin. Wheelbarrow and barrel truck combined, J. S. Gourlay. Windwheel, T. Schulze. Windmill, G. W. Penn. Windmill, G. W. Penn. Windmill, G. W. Penn. Windmill, G. W. Penn. Windmill, G. W. Penn. Windmill, G. W. Penn. Wird drawing device, T. P. Straup. Wire reel, barbed, M. Kampf. Wire stretcher, E. Bunch. Wire, stretching machine, H. M. Albee. Wood working machine, W. Lund. Wenelb. See Pipe wrench.	855,061 364,948 366,144 355,083 855,097 355,097 355,182 365,248 864,911 855,110 856,246 365,263 356,283 356,283 356,283 356,291 355,293 365,293 354,972 355,890 355,185 356,091 355,891 356,014 856,014
Washer. See Bottle washer. Dish washer. Washing machine, S. W. Cook. Washing machine, A. Stuart, Jr. Watch crown cores, device for capping, A. C. Dalzell. Watch regulator, J. C. Levasseur. Water closet indicator, J. H. Potts. Water meter, piston, E. C. Terry. Water or other engine, P. F. Morey. Waterproof garment, B. Robinson. Weeder, hand, F. G. Lafavour. Weigher, grain, G. D. Baird. Weighing machine, automatic [grain, D. D. Kuhlman. Welding plow shares and landsides, device tor, L. A. Weyburn. Wheel See Wind wheel. Wheelbarrow, J. Annin. Wheelbarrow and barrel truck. combined, J. S. Gourlay. Windmill, Dodds & Inmany. Windmill, Dodds & Inmany. Windmill, G. W. Penn. Windmill, G. W. Penn. Windmill, G. W. Penn. Windmill, G. W. Penn. Windmill, G. W. Penn. Windmill, G. W. Penn. Windmill, G. W. Penn. Windmill, G. W. Penn. Wire drawing device, T. P. Straup. Wire etractching machine, H. M. Albee. Wood working machine, H. M. Albee. Wood working machine, W. Lund. Wrench. See Pipe wrench. Wrindn or blotting pad, J. M. Rimington.	855,061 364,948 366,144 355,083 855,097 355,097 355,182 365,248 864,911 855,110 856,246 365,263 356,283 356,283 356,283 356,291 355,293 365,293 354,972 355,890 355,185 356,091 355,891 356,014 856,014
Washer. See Bottle washer. Dish washer. Washing machine, S. W. Cook. Washing machine, A. Stuart, Jr. Watch crown cores, device for capping, A. C. Dalzell. Watch regulator, J. C. Levasseur. Water postering the control of the control	855,061 364,948 366,144 355,083 855,097 355,097 355,182 365,248 864,911 855,110 856,246 365,263 356,283 356,283 356,283 356,291 355,293 365,293 354,972 355,890 355,185 356,091 355,891 356,014 856,014
Washer. See Bottle washer. Dish washer. Washing machine, S. W. Cook. Washing machine, A. Stuart, Jr. Watch crown cores, device for capping, A. C. Dalzell. Watch regulator, J. C. Levasseur. Water closet indicator, J. H. Potts. Water meter, piston, E. C. Terry. Water or other engine, P. F. Morey. Waterproof garment, B. Robinson. Weeder, hand, F. G. Lafavour. Weigher, grain, G. D. Baird. Weighing machine, automatic [grain, D. D. Kuhlman. Welding plow shares and landsides, device tor, L. A. Weyburn. Wheel See Wind wheel. Wheelbarrow, J. Annin. Wheelbarrow and barrel truck. combined, J. S. Gourlay. Windmill, Dodds & Inmany. Windmill, Dodds & Inmany. Windmill, G. W. Penn. Windmill, G. W. Penn. Windmill, G. W. Penn. Windmill, G. W. Penn. Windmill, G. W. Penn. Windmill, G. W. Penn. Windmill, G. W. Penn. Windmill, G. W. Penn. Wire drawing device, T. P. Straup. Wire etractching machine, H. M. Albee. Wood working machine, H. M. Albee. Wood working machine, W. Lund. Wrench. See Pipe wrench. Wrindn or blotting pad, J. M. Rimington.	855,061 364,948 366,144 355,083 855,097 355,097 355,182 365,248 864,911 855,110 856,246 365,263 356,283 356,283 356,283 356,291 355,293 365,293 354,972 355,890 355,185 356,091 355,891 356,014 856,014
Washer. See Bottle washer. Dish washer. Washing machine, S. W. Cook. Washing machine, A. Stuart, Jr. Watch crown cores, device for capping, A. C. Dalzell. Watch regulator, J. C. Levasseur. Water posterindicator, J. H. Potts. Water meter, piston, E. C. Terry. Water or other engine, P. F. Morey. Waterproof garment, B. Robinson. Weeder, hand, F. G. Lafavour. Weigher, grain, G. D. Baird. Weighing machine, automatic grain, D. D. Kuhlman. Welding plow shares and landsides, device tor, L. A. Weyburn. Wheel See Wind wheel. Wheelbarrow, J. Annin. Wheelbarrow and barrel truck. combined, J. S. Gourlay. Windwheel, T. Schulze. Windmill, G. W. Penn. Windmill, G. W. Penn. Windmill, G. W. Penn. Windmill, W. C. Weetaway. Wire and pipe supporting and snow removing apparatus, S. D. Locke. Wire drawing device, T. P. Straup. Wire tretcher, E. Bunch. Wire, stretcher, E. Bunch. Wire, stretching machine, H. M. Albee. Wood combing machine, W. H. Gray. Wood working machine, H. M. Albee. Wrench. See Pipe wrench. Wring or blotting pad, J. M. Rimington Yoke cepter, neck, C. R. Furey.	855,061 364,948 366,144 355,009 365,009 365,007 365,218 365,248 864,911 365,246 366,263 356,084 356,084 356,084 356,084 356,266 356,091 355,190 355
Washer. See Bottle washer. Dish washer. Washing machine, S. W. Cook. Washing machine, A. Stuart, Jr. Watch crown cores, device for capping, A. C. Dalzell. Watch regulator, J. C. Levasseur. Water recording the control of the control	855,061 354,948 356,144 355,093 355,097 355,097 355,182 355,182 365,248 854,911 855,110 855,26 356,263 356,293 355,273 355,273 355,273 355,273 355,273 355,185 354,991 355,185 354,991 355,185 354,991 355,185 354,997 355,185
Washer. See Bottle washer. Dish washer. Washing machine, S. W. Cook. Washing machine, A. Stuart, Jr. Watch crown cores, device for capping, A. C. Dalzell. Watch regulator, J. C. Levasseur. Water posterindicator, J. H. Potts. Water meter, piston, E. C. Terry. Water or other engine, P. F. Morey. Waterproof garment, B. Robinson. Weeder, hand, F. G. Lafavour. Weigher, grain, G. D. Baird. Weighing machine, automatic grain, D. D. Kuhlman. Welding plow shares and landsides, device tor, L. A. Weyburn. Wheel See Wind wheel. Wheelbarrow, J. Annin. Wheelbarrow and barrel truck. combined, J. S. Gourlay. Windwheel, T. Schulze. Windmill, G. W. Penn. Windmill, G. W. Penn. Windmill, G. W. Penn. Windmill, W. C. Weetaway. Wire and pipe supporting and snow removing apparatus, S. D. Locke. Wire drawing device, T. P. Straup. Wire tretcher, E. Bunch. Wire, stretcher, E. Bunch. Wire, stretching machine, H. M. Albee. Wood combing machine, W. H. Gray. Wood working machine, H. M. Albee. Wrench. See Pipe wrench. Wring or blotting pad, J. M. Rimington Yoke cepter, neck, C. R. Furey.	855,061 354,948 356,144 355,093 355,097 355,097 355,182 355,182 365,248 854,911 855,110 855,26 356,263 356,293 355,273 355,273 355,273 355,273 355,273 355,185 354,991 355,185 354,991 355,185 354,991 355,185 354,997 355,185
Washer. See Bottle washer. Dish washer. Washing machine. S. W. Cook. Washing machine. A. Stuart. Jr. Watch crown cores, device for capping, A. C. Dalzell. Watch regulator, J. C. Levasseur. Water meter, piston, E. C. Terry. Water or other engine. P. F. Morey. Waterproof garment, B. Robinson. Weeder, hand. F. G. Lafavour. Weigher, grain. G. D. Baird. Weighing machine, automatic [grain, D. D. Kuhlman. Welding plow shares and landsides, device tor, L. A. Weyburn. Wheelbarrow J. Annin. Wheelbarrow J. C. Lewasseur. Windwheel, T. Schulze. Windwheel, T. Schulze. Windmill, G. W. Penn. Windmill, G. W. Penn. Windmill, W. C. Westaway. Windows. construction of sath, Kian & Seitz. Wire and pipe supporting and snow removing apparatus. S. D. Locke. Wire drawing device, T. P. Straup. Wire stretcher, E. Bunch. Wire stretching machine, H. M. Albee. Wood combing machine, H. M. Albee. Wood combing machine, W. H. Gray. Wood working machine, W. H. Gray. Wood oworking machine, W. H. M. Albee. Wool combing machine, W. Lind. Wrench. See Pipe wrench. Wring of blotting pad, J. M. Rimington Yoke cepter, neck, C. R. Furey.  DESIGNS. Bag, J. Lyall. Bride bit, F. M. Gilbam	855,061 354,948 356,144 355,033 355,037 355,213 355,182 365,248 854,911 355,146 355,263 356,084 356,263 356,084 356,263 356,084 356,263 356,084 356,203 356,091 355,185 356,185 356,091 356,185 356,091 356,185 356,091 356,185 356,091 356,185 356,091 356,091 356,091 356,091 356,091 356,091 356,091 356,091 356,091
Washer. See Bottle washer. Dish washer. Washing machine, S. W. Cook. Washing machine, A. Stuart, Jr. Watch crown cores, device for capping, A. C. Dalzell. Watch regulator, J. C. Levasseur. Water peter, piston, E. C. Terry. Water or other engine, P. F. Morey. Waterproof garment, B. Robinson. Weeder, hand, F. G. Lafavour. Weigher, grain, G. D. Baird. Weighing machine, automatic [grain, D. D. Kuhlman. Welding plow shares and landsides, device tor, L. A. Weybura. Wheel See Wind wheel. Wheelbarrow J. Annin. Wheelbarrow J. Annin. Wheelbarrow J. Annin. Wheelbarrow J. Annin. Windmill, G. W. Penn. Windmill, G. W. Penn. Windmill, G. W. Penn. Windmill, W. C. Wegtaway. Windmill, G. W. Penn. Wird and pipe supporting and anow removing apparatus, S. D. Locke. Wire arretcher, E. Bunch. Wire stretching machine, H. M. Albee. Wood working machine, W. H. Gray. Wood working machine, W. H. Gray. Wood working machine, W. H. Gray. Wood working machine, W. Lund. Wrench. See Pipe wrench. Writing or blotting pad, J. M. Rimington Yoke cepter, neck, C. R. Furey.  DESIGNS. Bag, J. Lyall. Bridie bit, F. M. Gilham. Curtain fabric, C. Wheeler.	855,061 364,948 366,144 355,039 365,039 365,039 365,218 365,248 864,911 365,246 365,263 365,283 365,283 365,283 365,286 365,092 365,012 365
Washer. See Bottle washer. Dish washer. Washing machine, S. W. Cook. Washing machine, A. Stuart, Jr. Watch crown cores, device for capping, A. C. Dalzell. Watch regulator, J. C. Levasseur. Water closet indicator, J. H. Potts. Water meter, piston, E. C. Terry. Water or other engine, P. F. Morey. Waterproof garment, B. Robinson. Weeder, hand, F. G. Lafavour. Weigher, grain, G. D. Baird. Weighing machine, automatic [grain, D. D. Kuhlman. Welding plow shares and landsides, device tor, L. A. Weyburn. Wheel See Wind wheel. Wheelbarrow, J. Annin. Wheelbarrow and barrel truck. combined, J. S. Gourlay. Windmill, Dodds & Inmang. Windmill, Dodds & Inmang. Windmill, G. W. Penn. Windmill, G. W. Penn. Windmill, G. W. Penn. Windmill, G. W. Penn. Windmill, G. W. Penn. Windmill, G. W. Penn. Windmill, G. W. Penn. Windmill, G. W. Penn. Wire drawing device, T. P. Straup. Wire treel, barbed, M. Kampf. Wire stretching machine, Hann & Thoma. Wood surfacing machine, H. M. Albee. Wood working machine, H. M. Albee. Wood combing machine, W. Lund. Wrench. See Pipe wrench. Writing or blotting pad, J. M. Rimington Yoke cepter, neck, C. R. Furey.  DESIGNS.  Bag, J. Lyall. Bridde bit, F. M. Gilham.  Curtain fabric, C. Wheeler. Doll, E. S. Peck.	855,061 364,948 366,144 355,093 355,097 355,097 355,097 355,182 365,248 864,911 355,110 856,246 365,263 356,283 356,293 354,972 355,185 354,972 355,185 354,972 355,185 354,972 355,185 354,972 355,185 354,972 355,185 354,972 355,185 354,972 355,185 356,186
Washer. See Bottle washer. Dish washer. Washing machine, S. W. Cook. Washing machine, A. Stuart, Jr. Watch crown cores, device for capping, A. C. Dalzell. Watch regulator, J. C. Levasseur. Water peter, piston, E. C. Terry. Water or other engine, P. F. Morey. Waterproof garment, B. Robinson. Weeder, hand, F. G. Lafavour. Weigher, grain, G. D. Baird. Weighing machine, automatic [grain, D. D. Kuhlman. Welding plow shares and landsides, device tor, L. A. Weybura. Wheel See Wind wheel. Wheelbarrow J. Annin. Wheelbarrow J. Annin. Wheelbarrow J. Annin. Wheelbarrow J. Annin. Windmill, G. W. Penn. Windmill, G. W. Penn. Windmill, G. W. Penn. Windmill, W. C. Wegtaway. Windmill, G. W. Penn. Wird and pipe supporting and anow removing apparatus, S. D. Locke. Wire arretcher, E. Bunch. Wire stretching machine, H. M. Albee. Wood working machine, W. H. Gray. Wood working machine, W. H. Gray. Wood working machine, W. H. Gray. Wood working machine, W. Lund. Wrench. See Pipe wrench. Writing or blotting pad, J. M. Rimington Yoke cepter, neck, C. R. Furey.  DESIGNS. Bag, J. Lyall. Bridie bit, F. M. Gilham. Curtain fabric, C. Wheeler.	855,061 354,948 355,037 355,037 355,037 355,182 365,248 854,911 355,146 355,268 355,084 355,084 355,238 356,084 355,238 356,248 356,268 356,084 355,120 355,185 355,185 355,185 355,185 355,185 355,185 355,091 355,185 355,091 355,185 355,091 355,185 355,091 355,185 355,091 355,185 355,091 355,185 355,091 355,185 355,091 355,185 355,091 355,185 355,091 355,185 355,091 355,185 355,091 355,185 355,091 355,185 355,091 355,185 355,091 355,185 355,091 355,185 355,091 355,185 355,091 355,185 355,091 355,185 355,197 355,185 355,197 355,185 355,197

Dak, v. Lyan	11.04
Bridle bit, F. M. Gilbam	17,040
Curtain faoric, C. Wheeler	17,046
Doll, E. S. Peck	17,042
Fork or apoon handle, E. T. Schoonmaker	17,043
Necktie-J.H. Flelsch	17,033
Oil can head, L. E. & D. F. Bowker	17,03
spoons, forks, etc., handle for, G. W. Shiebler	17,04
Stove. G. O. Bergstrom	17,03

#### TRADE MARKS.

Boots and shoes, Wearing plates for, A. W. Greeu-
wood
Carriage top dressing, Dodge's clarified petroleum.
W. D. Dodge & Co
Cement, Portland, London Portland Cement Com-
pany
Flour. S. W. Weldler 13,996
Gas burners, G. K. Cooke
Hair tonic, J. Bodin 19,917
Jet goods, Veit & Nelson 13,935
Looking glass plates, P. Semmer & Co 18,981
Oil, lubricating, Fiske Brothers 18.924
Perfumery and cosmetics, H. Whiting 18,937
Perfumery and powders, McKesson & Robbins 13,933
Ranges, cooking, Janes & Kirtland
Rubber goods, Boston Rubber Company18,915, 13.919
Sauce, Crosse & Blackwell
Sewing machines, bottonhole attachment for,
Smith & Egge Manufacturing Company 13,933
Soda and potash, manganate of soda chlorate of
potash, and bleaching powder, caustic. Widnes
Alkali Co 13,938
Stirrups and bridle bits, V. Brodhurst 18,920
Underwear and boys' shirts and walsts, ladies' and
children's, A. L. Singer
Washing or soap powders, J. C. Keilogg 13,929
Wine, Rhine, F. Handrich
Yarns, woolens, Kammgarn. Spinnerei 13.925
<u>*                                      </u>
A Printed copy of the specifications and drawing of
any patent in the foregoing list, also of any patent

ssued since 1866, will be furnished from this office for 25 sents. In ordering please state the number and date of the patent desired, and remit to Munn & Co., 361 Broadway, New York. We also furnish copies of patents granted prior to 1836; but at increased cost, as the specifications, not being printed, must be copied by

Canadian Patents may now be obtained by the 

#### Advertisements.

Inside Page, each insertion - - - 75 cents a line. Back Page, each insertion - - - \$1.00 a line. The above are charges per agate line—about eight words per line. This notice shows the width of the line, and is set in agate type. Engravings may head advertisements at the same rate per agate line, by measurement, as the letter press. Advertisements must be received at publication office as early as Thursday morning to appear in next issue.

CET THE BEST AND CHEAPEST

GINEINNATI O.
SOLE AGENTS I MATED STATES (Cincinnati, Ohio, U. S. A.)

Exclusive Agents and Importers for the United States of the

CELEBRATED PERIN BAND SAW BLADES,

Warranted superior to all others in quality. finish, uniformity of temper, and general durability. One Perin Saw outwarm three ordinary assw. Mianufacturers of Planing Muchines and other Patent Wood Working Machinery.





Zd AND MACHINET PROPERTY No. Y. Machinery Depot, Bridge Store No. 15, Frankfort Street, N. Y.



\$525.00 Agents' Profits per month, will just out. A \$3.50 sample sent free to al. New Portraits W. H. CHIDESTER & SON, 28 Boud St., New York.

EXCELLENT BLACK Copies of ongthing writen or drawn with any Pen (or Type Writer) by the Patent Only equalled by LithOr, app. 1. Specimens Free AUTOCOPYIST Co., 3 Thomas Street, New York,



PEROXYD OF HYDROGEN. -THE method of preparing it, and its use as a bleaching agent. Contained in Scientific American Surflement, No. 545. Price 10 cents. To be had at this office and from all newsdenlers.



INGERSOLL ROCK DRILL CO.,

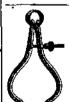
INGERSOLL ROCK DRILL CO.,

10 PARK PLACE, NEW YORK.

Improved "Eclipse"

For Mining, Tunneling, ShartSinking, Quarrying, Submarine
drilling, and for all kinds of rock axStraight Line" Air Compressors, Boilers, Steam and Horne Power
Hoisis, Electric Blasting Batteries
and General Mining Machinery,
Send for full descriptive Catalogue.

GLUCOSE.—BYW. H. BREWER, Ph.D.—Glucose, its chemical and trade-names. Production and consumption. Chemistry of Sugars. Processes of making glucose or starch sugar. Becomenic uses. Use as an adulterant. Contained in Scientific American Supplement. No. 537. Price 10 cents. To be had at this office and from all newsdealers.



Chandler & Farquhar, 177 Washington St., BOSTON.

Agents for Fay's "Yankee" CALIPERS Barnes' Foot Power Machinery, Machinists' Supplies of Every Kind. Send two stamps for llius. catalogue.



DIETETIC DELUSIONS .--- A DEFINITE DEFINITIONS.—A PAPER by Dr. R. M. Hodges, pointing ont some of the popular delusions in regard to the quantity of food to be ealen, and when it is to be taken, and showing the true way of regulating such matters so as to prevent deleterious consequences. Contained in STENTUPIC AMERICAN SUPPLEMENT, NO. 5349. Price 10 cents. To be had a this office and from all newedealers.



CHLORINATION OF GOLD ORES.—A paper by G. W. Small, E.M., detailing the method of chlorinating gold adopted by the Plymonth Consolidated Gold Mining Co. Contained in SCIENTIFIC AMERICAN SUPPLYMENT, No. 545. Price 10 cents. To be had at this office and from all newsdealers.

Of Arc and lacandescent Lighting.

Blectric Light and Power.

Metors, Dynamos, Lamps, and Batteries in all varieties.

Ricotro-Dynamic Co., 22 Carter St., Philadelphia.

W.W. Griscem, Connelling Electrical Engineer,

#### LEADING BOOKS

# Chemical Technology.

Andres.—A Practical Treatise on Volatile and Fat Varnishes, Lacquers, Siccatives, and Sealing Waxes, From the German, with additions, by William T. Brant, Illustrated. Bro.

Bird.—The American Practical Dyers' Companion for Bleaching, Dyeing Silk, Wool, Cotton, Linen, Flannel, Felt, Dress Goods, Yarns, Feathers, Grass, Hats, Skins, Furs, etc. With 500 receipts and 170 dyed samples of raw materials and fabrics, 8vo.

Iframi.—A Practical Treatise on the Raw Materials, and Distillation and Rectification of Alcohol and the Preparation of Alcoholic Liquors, Cordisis, Bitters, etc.

The Maillation and Rectification of Alcohol and the Preparation of Alcoholic Liquors, Cordisis, Bitters, etc.

The Maillation and Rectification of Alcohol and the Preparation of Alcoholic Liquors, Cordisis, Bitters, etc.

The Illustrated,

Cylistian — Perfumery and Kindred Arts. A courpelensive treatise on Perfumery. Svo,

Cylistian — A Technical Treatise on Boap and Candes: With a Glance at the Industry of Fats and Ols.

Richert Strams. Så pages. Svo.

Davis.—The Manniacture of Paper: A description of the various processes for the Fabrication and Finishing of every kind of Faper, including the materials, tools, machines, etc. Ble engravings, Svo.

Bavis.—The Manniacture of Leather. A Description of the Valley Raw Materials. Tools, Machines, etc. Illustrated by 300 angravings and 12 Samples of Dyed Leather, Sousses, Flore Market, Collage of Edwards and String Payles.—A Practical Treasities on the Manniacture of Payles.—A Practical Treasities on the Manniacture of British Papers.

trated by 302 engravings and to campute with \$10.00 \$\text{870}, \$34 pages,\$\$\text{Payton-A Practical Treatise on the Mannfacture of Bricks, Tiles, Terra-Cotta, etc. Illustrated by 228 engravings and 6 plates, \$vo, 472 pages,\$5.00 \$\text{Duplats.}\$\$-A Treatise on the Mannfacture and Distillation of Aicoholic Liquors. Illustrated by 14 folding plates, and several wood engravings. 748 pages, \$vo, \$10.00 \$\text{\$10}\$\$.

Deserance.—A General Treatise on the Manufacture Vinegar. 8vo.

Dessenuce.—A General Treatise on the Manufacture of Vinegar.

No. 15.00

Dawidowsky-Brannt,—A Practical Treatise on the Raw Materials and Fabincation of Gine, Gelatine, Gelatine Veneers, and Folls, Isinglass, Cements, Pastes. Mucilagus, etc. Scengravings, 12mo.

Frankel-Rhetter.—A Fractical Treatise on the Manufacture of Starch, Guecoe, Starch Sugar and Devine. See engravings, 8vo, 34 pages.

Guettier.—Metallic Alloys: A Practical Guide to their Chemical and Physical Properties, Preparation, Composition and Uses. Emo.

Hoffer.—A Practical Treatise on Cacutchouc and Guita Forcha, comprising the Properties of the Raw Materials, and Mixing and Working them. With the Fabrication of Vulcasuized and Hard Rubbers, Compositions, etc., etc. Edited by Wm. T. Brant. Illustrated. Lino.

Eff The above or any of our Books sent by mail, at the publication prices, to any address in the world.

Eff One large descriptive Outdogue of Practical and Scientific Books, 98 pages, 3vo., and our other Catalogues and Circulars, including a new and compilete Last of Books on Bleaching. Dye Stuffs and Dyeing, Caico Trinting, Cotton, and Wook, and Cotton, Wooten, Worsted and Flax Manufacture, Sising, etc., sent free and free of postage to any one on any of the world who wild furnish the address.

HENRY CAREY BAIRD & CO., NDUSTRIAL PUBLISHERS, BOOKSELLERS & IMPORTERS 810 Walugt St., Philadelphin, Pa., U. S. A.

The Techno-Chemical Receipt Book.

Containing Several Thousand Receipts, covering the Latest, most important, and most Useful Discoveries in Chemical Technology, and their Practical Application in the Arts and Industries. Edited chiefly from the German of Drs. Winckler, Elsner, Heintze, Miersinski, Jacobsen, Koller, and Heinserling, with additions by William T. Branut, Graduate of the Royal Agricultural College of Eldens, Prussia, and William H. Wahl, Ph. D. (Heid.), Secretary of the Franklin Institute, Philadelphia, author of "Galvanoplastic Maniputations." Illustrated by '8 engravings, in one volume, over 50 pages, Imp. closely printed, containing an immense amount and a great variety of matter. Elegantly bound in scarlest cooth, glit. Price \$2, free of postage to any address in the technology.

he world. EFF A circular of 81 pages, showing the full Table of Con-ents of this important Book, sent by mad, free of pastage o any one in any part of the World who will furnish his

HENRY CAREY BAIRD & CO., Industrial Publishers, Booksellers, and Importers. 810 Walnut St., Philadelphia, Pa., U. S. A.

#### FOREIGN PATENTS. Their Cost Reduced.

The expenses attending the procuring of patents in most fereign countries baving been considerably reduced the obstacle of cost is no longer in the way of a large proportion of our inventer patenting their inven-

CANADA.—The cost of a patent in Canada is even less than the cost of a United States patent, and the former rucludes the Provinces of Ontario, Quebes, Rou Brunswick, Nova Scotla, British Columbia, and Mani.

The number of our patentees who avail themselves of the cheap and easy method nowoffered for obtaining patents in Causda is very large, and is steadily inci

ENGLAND. -The new English law, which went into force on Jan. 1et. 1885, enables parties to secure patents in Great Britain on very moderate terms. A British patentincindes Engiand, Soutland, Was Jreland and the Channel Islands. Great Britain is the acknowledged Ana cial and commercial center of the world, and her goods are sent to every quarter of the globe. A good invention is likely to realize as much for the patentee in England as his United States patent produces for him at home, and the small cost now renders it possible for almost every patentee in this country to secure a pa tent in Great Britain, where his rights are as well pro-ected as in the United States.

OTHER COUNTRIES.—Patents are also obtained erma in France, Belginm, Germanz Austria, Russia, Italy, Spain (the latter includes Cubs and all the other Spanish Colonies), Brazil, British India Australia, and the other British Colonies.

An experience of FORTY years has enabled the publishers of THE SCIENTIFIC AMERICAN to establish competent and trustworthy agencies in all the principal foreign countries, and it has always been their aim to have the business of their clients promptly and properly done and their interescs faithfully guarded

A pampblet containing a synopsis of the patent laws of all countries, including the cost for each, and other information usefuito persons contemplating the pro cartes of patents abroad, may be had on application to

MUNN & CO., Editors and Proprietors of THE SCI-ENTIFIC AMERICAN, cordially invite all persons desiring my information relative to patents, or the registry of trade-marks in this country or abroad, to call at their offices, 261 Broad way . Examination of inventions, con sul asion, and edvice free. Inquiries by mail promptly THE POPULATION OF THE POPULATI

Address MUNN & CO., Publishers and Patent Solicitors. Building, near 7th Street, Washinston, D. C.



HARRISON CONVEYOR! ಸ್ತಾರ್ಡ್ಬ್ಲ್ Grain, Coal, Sand, Clay, Tan Bark, Cinders, Ores, Seeds, ೩೯. Send for BORDEN, SELLECK & CO., (Manuffers, ) Chicago, IL.

PULLEYS, HANCERS, PROGRESS MACHINE WORKS, A. & F. BROWN, FRICTION CLUTCHES. 48 Park Place, N. Y.



ICE-HOUSE AND COLD ROOM.-BY R. G. Hatfield. With directions for construction. Four engravings. Contained in SCIENTIFIC AMERICAN SUP-PLEMENT, 59. 17-to-10 cents. To be had at this office and of all newsdealers.



FOR BOILERS and STEAM PIPES
Reduces Condensation of Steams.
FOR GASAND WATER PIPES.
Provents Sweating and Freezing.
The Best Non-Conductor of Heat and Cold in the World
Send for Unitrated descriptive Circular, and name this paper.
143 Worth Street, New York.
78 and 80 Lake Street, Chicago.

WANTED.—American invention, really good and novel, not yet represented in England. Write at once. C. L. ANDRE, Hackney, London, E, England, or Andre, 310 East lith Street. New York.

YELLOWSTONE PARK.—AN INTEResting description, by A. Tissendier, of Yellowstone Park and its natural curiosities. With 6 illustrations. Contained in SCIENTIFIC AMERICAN SUPPLEMENT, No. 546. Frice 16 cents. To be had at this office and from all newsdealers.

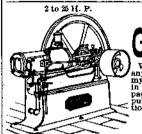


#### THE CURTIS RETURN

STEAM TRAP For returning steam condensed under pressure automatically into the boiler, whether taken from above or below the boiler lever, without loss or waste. Manufactured by THE CURTIS REGULATUR CO.,

BOSTON, MASS. Send for Circular No. 19. \$10.00 to \$50.00 per night. A light and propers. Maric Lanterm and Views of popular subjects. Catalogues on application. Part 1 Optical, 2 Mathematical, 3 Meteorological, 4 Magic Lanterns, etc. L. MANASSE, 88 Madison Street, Chicago, 111.

SOURCES OF SALTPETER—A PAper by C. G. W. Lock, indicating the chief localities of production, and describing processes of extraction, Contained in SCIENTIFIC AMERICAN SOFFICEMENT No. 528. Price 10 cents. To be had at this office and from all newsdealers.



CHARTER'S

Warranted equal to any in Power and Econo-my, and superior to all in Simplicity, and Com-pactness. Gives an Im-pulse at every Revolu-tion. CHICAGO AGENT: H. H. Latham, 115 Monroe Street.

NEW YORK AGENT: Zell Engineering Co., 112 Liberty Street

Williams & Orton Mfg. Co.,

STERLING, ILL. For Sale.—Scientific American, unbound, Jan. 1, 1886, to Jan. 1, 1887, complete except 10 Nos. best offer before Feb. 15 takes them. O. O. WITHERELL, Latcha, Chio

THE TROCHOIDED PLANE.-A PAper by Lawrence Hargrave, describing some experiments with the trocholded plane, pointing out where nature may be seen working with it, and showing how it can be used by man for the transmission of force. With Tigures, Contained in SCIENTIFIC AMERICAN SUPPLEMENT, No. 410. Price il cents. To be had at this office and from all newsdealers.

WANTED.—I want some reliable party to take full control of a useful toy, and manufacture same on royalty, or woold sell it at a bargain. Pat. No. 346,586, date, Aug. 8, 1886. Address W. F. Hopkins, Sturgis, Dak.

THE HAMMER TELEPHONE.—BY L. De Locht Labye. Description of the apparatus. Its operation, and the apparent contradiction by it of the Bell theory of continuous and undusting currents in telephonic transmission. With 2 illustrations. Contained in SCIENTIFIO AMERICAN SUPPLIEMENT No. 435. Price 10 cents. To be had at this office and from all newsdealers.

## gas engines.

All unequated small Motor adapted Wall uses. When the motor is not at work, the expense of running it ceases. Simple, Safe. Economical, Darable. No extra insurance. Four sizes: IH. P., M. H. P., I man power, and Dental Engine. These Engines are especially suited for Gasoline Gas for country use.

ECONOMIC MOTOR CO., os and salesrooms - PADER AT. IN. Y. Office and Salesrooms



SHEPARD'S NEW 560 Screw-Cutting Foot Lathe.

Foot and Power Lathes, Drill Presses, Scroll-saw Attach-ments, Chucks, Mandrels, Twist Drills, Dogs, Calipers, etc. Lathes on trial. Lathes on payment. Send for catalogue of Outils for Amateurs or Artlans.


Address H. L. Shepard, Agent, 134 E. 2d St. Cincinnati, O. ALKALOIDS AND OTHER CRYSTAL-line Bodies.—Identification of by the Microscope. By A. Percy Smith, F.C.S. With 50 figures of microcrystals. Contained in SCIENTIFIC AMERICAN SUPPLEMENT, No. 545. Price 10 cents, To be had at this office and from all newsdealers.

MACHINERY. BARREL E. & B. HOLMES,

ELECTRICAL Edward P. Thompson, Solicitor of Education Patents, 3 Beekman Street, N. Y. Write for testimonials and instructions.

COLORS, COMMON AND POISONOUS. —A table showing the composition of some of the pig-ments in common use, with a classification of the latter based upon pelsonous properties. Contained in Sofien-Tipic AMERICAN BUFFLEMENT, NO. 346. Price-10 cents. To be had at the loudies and from all newedshers.

A. C. Beckwith, Practical Metal Pattern Maker for Competition, Melleable and Grey IronCastings, 33 Bank Street, Newark, N. J.



WITHERBY, RUGG & RIGHA ADBON. Manufacturers of fatent wood Working Machinery of every descrip-tion. Facilities unsurpassed. Shop formerly complete by B. Ball & Co., Worcester, Mass. Send for Catalogue

BIC OFFER. To introduce them we self-Operating Washing Machines. If you want one send us your name, F. O, and express office at once. The National Co., 23 Der St., N.Y.

ICE-BOATS — THEIR CONSTRUCTION and management. With working drawings, details, and directions in full. Four engravings, showing mode of construction. Views of the two fastest lee-salling hosts used on the Hudson fiver in winter. By H. A. Horfail, M.E. Contained in Scientific American Supplement, 1. The same number also contains the rules and regulations for the formation of lee-host clubs, the sail MENT, 1. The same number also contains the rul regulations for the formation of ice-boat clubs, th ing and management of ice-boats. Price 10 cents.

## VALUABLE BOOKS.

Sinchiniet, the Complete Practical.—By Jeshua Rose. Embracing lathe work, vise-work, drills and drilling, tape and dies hardeulus and tempering, the making and use of tools, tool grinding, marking out work, etc. Hiustrated by 366 engravings. Thirteenth edition, thoroughly revised and in great part rewritten in one volume, 12mo, 429 pages.

Engineer's Handy Book.—By Stephen Roper. The most comprehensive and best illustrated book ever published in this country on the steam engine; stationary, locomotive and marine, and the steam engine indicator. It contains nearly 300 main subjects; 1.816 paragraphs, 376 questions and answers, 32 suggestions and instructions, 115 rules, formules, and examples, 149 tables, 156 illustrations, 31 indicator diagrams, and 157 technical terms; over 3,000 different subjects, with the questions most likely to be asked when under examination, before being commissioned as an engineer in the U. S. Navy & Revenue Service, or Ilcensed as an Engineer in the Marcantile Martine Service, . 32.59

Engineer's Packet-Book.—By Charles H. Haswell,

Engineer's Packat-Rook.—By Charles H. Haswell, civil, marine, and mechanical engineer. Giving tables, rules, and formulas pertaining to mechanics, mathematics, and physics, architecture, masonry, steam vessels, mills, limes, mortars, cements, etc. New edition, entirely rewritten, containing much new matter, as masonry, canals, dams, building materials, floor beams, optics, logarithms, etc., with 2% additional pages, maing 322 pages. Forty-ninth edition, pocket-book form, leather,

Locametive.—Cathechism of the locamotive, by W. N. Forney, mechanical engineer, with tables, 19 plates, and 227 wood engravings, crown 8vo, cloth, \$2.50

Steam Engineer's Guide in the design, construc-tion, and management of American stationary, porta-ble and steam fire argines, steam pumps, boilers, injec-tors, governors, indicators, pistons, and rings, safety valves, and steam gauges. For the use of engineers, fremer and steam users. By Emory Edwards. Illus-trated by 119 eagravings. 420 pages, 12mo,

Steam Engine.—A catechism of the steam engine in its various applications in the srts, to which is now added a chapter on Afr and Gas Engines, and another devoted to useful rules, tables and memorands. By John Bourne, C.E. New edition, much enlarged, and mostly rewritten. Illustrated by 212 woodcuts, for the most part new in this edition. 12mo, cloth, \$2.00 The above books sent by mail, postpaid, on receipt of se price.

Send for our complete Catalogue of books, free to to a dress. MUNN & CO., Publishers of "Scientific American."

361 Broadway, New York.

PERFECT

#### NEWSPAPER FILE

The Koch Patent File, for preserving newspapers, magazines, and pamphlets. Into been recently improved and price reduced. Subscribers to the Scientific A. ERIGAN and Scientific A. MERICAN SUPPLEMENT can be supplied for the low price of \$1.50 mm and, or \$1.55 at the office of this paper. Heavy bear dides: inscription "SCIENTIFIC AMERICAN," in gift. Necessary for every one who wishes to preserve the paper.

Address

MUNN & CO. Publishers SCILLITIES AMBRICAN

BE BROADWR, New York.

BRANCH OFFICE: No. 622 and 64 F Street, Passes ICE & REFRIGERATING Machines. York Passed in the Street, Washington, D.C.

BRANCH OFFICE: No. 622 and 64 F Street, Passes ICE & REFRIGERATING CO., Yark, Pa.

made to order from honest all-wool goods of our own manufacture. One pair of these Pants will outwear any \$5.00 pants in the market, and just what working men need. Remit \$5.00, together with waistland inside of leg measure and we will send you a sample pair, express paid to any place in the United States, or will send the goods C. O. D. with an additional charge of from 18 to 25 cts. for returning the money, or if you prefer to see the goods, send for samples. Mention this paper.

WHITTELSEY & CO., Malone, N. Y.

BALL UNIPOLAR System of Electric Lighting is cheapest and best for Arc or Incandescent. For information, guarantees, and estimates, address NOVEL'SY ELECTRIC CO., Sth & Lecust Sts., Philadelphia.

MARVELLOUS MEMORY DISCOVERY Wholly unlike Artificial Systems—Cure of Mind Wandering—Any book learned in one reading. Prospectus with opinions of Mr. PROCTOR, the Astronomer, JUDAH P. BENJAMIN, Drs. VALENTINE, SMITH and others, sent post FREE, by PROF. LOISETTE, 237 Fifth Avenue.



The most successful Lubricater for these Palleys in use. VAN OUZEN'S PATENT.
LOOSE PULLEY OILER.
Highly recommended by those who have used them for the past two years. Prices very reasonable. Every user of machinery should have our "Catalogue No. 5;" sent free.
VAN DUZEN & TIPT, Cincinnatio.

Special Rubber Mould Work. Retinates CANFIELD RUBBER CO., Bridgeport, Conn.

# MODEL AND SERVICIONER, SERVINCIONER, C.E.JORES& BIO. CHICAGO OLIVE PROPER (MOREOR OLIVE PROPER)

IMPROVED BLEACHING PROCESS. DESCRIPTION OF A NEW PROCESS, THE TYPE CONTROL AND PARTY FOR THE PROCESS, THE TYPE CONTROL OF A NEW PROCESS, THE TYPE CONTROL OF A NEW PROCESS, THE PROCESS AND PARTY OF A NEW PARTY OF A



A New Drill Chuck. THE MARTFORD.

No. 1 holds 0 to 1/4 in. Price, \$2.00.

No. 2 holds 0 to 3/4 in. Price, \$8.00.

EFF It cannot be excelled. Address

THE CUSHMAN CHUCK CO.,

Hartford, Coun.

Or any dealer in machinists' Tonia.

VELOCITY OF ICE BOATS. A COLLEC vertice of the Science and from all newsdesiers.

To be had at this office and from all newsdesiers.

## ACAALADAWAEALALASA COONVELYOR CALDWELL'S SPIRAL STEEL CONVEYOR, 131-133 West Washington St., Chicago, Ill.

GEOLOGY OF NATURAL GAS.-BY Chas. Ashburuer.—Conditions under which natural case occurs. The anticultus telectry. Opinions as to the strained the supply. Contained in SCIENTIFIC AMERICAN BUPPLEMENT. No. 343. Price 10 cents. To be hed at this office and from all newsdesiers.

PLAYS Dialegues, Tableaux, Speakers, for School, Club, & Parlor, Best out. Catalogue free. T.S. Denison, Chicago.

#### ළී New Catalogue of Valuable Papers contained in Scienturo American supplement. sent freed characte suy address. MUNN & CO., 381 Broadway, N Y

SOLID EMERY WHEELS.—BY T. D. Part.—Early forms of emery wheels and their defects. Vulcanite wheels. The tanke wheels. Testing of tapile wheels at Strondsbury. Best working speeds famery wheels. Bursting of emery wheels. Tests for emery wheels. Bursting of emery wheels. Tests for emery wheels. With 2 engravings. Contained in Ecientisto American Suppliement, No. 335. 171ce 10 cents. To be had at this office and from all new dealers.

### **QPECIAL MACHINERY** For Grinding and Polishing

Manufactured by The Semersworth Machine Co., E. R. WARE, Ast., CHICAGO

154 Lake Street,

FIRE-BRICK .-- BY R. A. COOK, A.M. An interesting description of the mining of fire lay and the manufacture of fire brick at Mt. Savage, Maryland where is located one of the largest establishments in the country devoted to this industry. Contained in SCIENTIFIC AMERICAN SUPPLEMENT, No. 538. Price II cents. To be had at this office and from all news-dealers.

# CURE FOR DEAF

DEAFNESS lts causes, and a new and sno-cessful CURR at your own home, by one who was deaf specialists without benefit. Our a winself in three months, and since the hundreds of others. Fall particulars sent on application. T. S. PAGE, No. 41 West 31st St., New York City,

# CONSUMPTION CURED AND LUNG AFFECTIONS COLOR A DOSITIVE remedy lately discovered by a celebrated German physician by which hundreds of cases have been cured. Treatise with directions for home treatment sent FREE to any sufferer. Dr. W. F. G. NOETLING A CO., Box 450, East Hampton, Cons.



ELECTRIC BELT, Suspensory etc., for Kidneys, Pain, Nervous and Weak, Fortune for Agents. Book free. United Electric Co., Cleveland, O.

Ping Instant relief. Final cure and never knife, pures, are or suppository. Liver, kidney and all bowel troubles—suppository continuion—suppositive of like marie. Sufferers will learn of a simple remody free, by addressing. J. H. SERY 188, 6 Remark 88.

#### Advertisements.

Inside Page, each insertion - - - 25 cents a line. Back Page, each insertion - - - \$1.00 a line.

The above are charges per agate line—about eight words per line. This notice shows the width of the line, and is set in agate type. Engravings may head advertisements at the same rate per agate line, by measurement, as the letter press. Advertisements must be received at publication office as early as Thursday morning to appear in next issue.



Send \$1, for sample, by mail. Utility Wrench Co. (Ltd.), 231 East Ninth Street, New York city, U. S. A.

INDUCTION AND CONDUCTION—
A paper by Willoughby Smith, describing numerous interesting experiments demonstrating the truth of Farstay's theory and laws of induction and conduction. Illustrated with 8 figures. Contained in Scientific America, Supplement No. 485. Price 10 cents. To be had at this office and from all newsdealers.



For Users of Steam Pumps.

Van Duzen's Patent Steam Pumps.

Van Duzen's Patent Steam Pump

No Packing or Oil.

Requires No Repairs or Skill.

No Care or Attendance.) able.

Can pump any kind of liquid; ever ready; no moving parts; all brass; cannotelog nor getout of order; fully tested; hundreds in daily use; every pump guaranteed; not like cheap Fumps made of Iron; all sizes to 6 inch discharge; prices from \$7 upward; capacities from 100 to 20,000 gallons per hour. Btate for what purpose wanted and eend for Catalogue of "Pumps."

VAN BUZEN & TIFT, Uncinnati, 0.



Mention this paper.

THE COPYING PAD.—HOW TO MAKE and how to use; with an engraving. Practical directions how to prepare the gelatine pad, and also the aniline ink by which the copies are made; how to apply the written letter to the pad; how to take off copies of the letter. Contained in SCIENTIFIC AMPRICAN SUPPLEMENT, No. 438. Price 10 cents. For sale at this office and by all newschelers in all parts of the country.



and furnish everything required to drill and complete same. Port-sble Horse Power and Mounted Steam Drilling Machines for 100 to 600 ft. Send Scents for illustrated catalogue. catalogue. Pierce Well Excavator Co. New York.

Mineral Lands Prospected.

Artesian Wells Rored. Superior Stationary. Engines, specially adapted to Electric Light purposes.

Built by PA. DIAMOND DRILL Co., Birdsboro, Pa.

ARTESIAN WELLS.-BY T. C. CHAM-ARTESIAN WELLS.—BY T. C. CHAMberiain.—Principle of artesian wells. Essential features. The water-bearing bods. The confining beds. Inclination of the beds. Advantages of low inclination of the trats. Surface condition of the porous bed. Rain-fall. Irrigation by artesian wells. Escape of water at lower levels than the well. Conditions relating to the well. Height of flow. Detection of flow. Effect of time on flow. Character of the water. Limits in depth. Art of sinking wells. Record of drillings. Areas of favorable, doubting, and adverse probabilities. Illustrated with 31 engravings. Contained in SCRATIFIC AMERICAN SUPPLEMENT, Nos. 342, 543 and 344. Frice 10 cents. To be had at this office and from all newsdealers.

PHOTOGRAPHIC OUTFITS for Amateurs
Accorded Figure 3. Amount of the state of the sta



at \$4, \$8, \$15 and \$25 each. Send Stamp for Beautiful Illustrated Spage Catalogue of Violins, Guitars, Banjos, Cornets, Flutes, Strings, etc. Lowest prices. Mail orders a specialty. C. W. STORY, 26 Central Street, Boston. Mass.

MESSES, MUNN & CO., in connection with the publication of the SCIENTIFIC AMERICAN, continue to examine improvements, and to act as Solicitors of Patents for Inventors

In this line of business they have had forty-one year experience, and now have unequaled facilities for the preparation of Patent Drawings, Specifications, and the prosecution of Applications for Patents in the United States, Canada, and Foreign Countries. Messrs Muan & Co. also attend to the preparation of Caveata, Copyrights for Books, Labels, Reissues, Assignments, and Reports on Infringements of Patents. All business intrusted to them is done with special care and promptness, on very reasonable terms

A pamphlet sent free of charge, on application, containing full information about Fatents and how to procure them; directions concerning Labels, Copyrights, Designa, Patenta, Appeals, Roiseues, Infringements, Assignments, Rejected Cases, Hints on the Saie of Patenta, std.

We also send, free of charge, a Synopsus of Foreign Patent Laws, showing the cost and method of securing patents in all the principal countries of the world.

MUNN & CO., Solicitors of Patents,

361 Broadway, New York.

BRANCH OFFICES.—No. 672 and 694 F Street, Pacine Building, near 7th Street, Washington, D. C.



UsetbeJENKINS STANDARDPACKING in the worst joint you have, and if, after following directions, it is not what we claim, WE WILL BEFUND THE MONEY. Our "Trade Mark" is stamped on every sheet. Nongenuine unless so stamped. Send for Price List.

JENKINS BROS. 71 John Street, N. Y. 79 Kilby Street, Boston. 13 So. Fourth Street, Phila.

and Boilers for every possible duty. HOISTING ENGINES and Botlers for every possible duty.

New catalogue ready.

LIDGERWOOD MANUFACTURING CO., 96 LIBERTY STREET, NEW YORK.

# WIRE ROPE

Address JOHN A. ROEBLING'S SONS, Manufactur-ers, Trenton, N. J., or Il? Liberty Street, New York. Wheels and Rope for conveying power long distances. Send for circular.

COLD AS A CAUSE OF DEAFNESS. short but comprehensive paper by Dr. Theodore Griffin, answering the two important questions: How can the injurious effects of cold upon the ears be prevented; and secondly, How can they be cured after they have been developed? Contained in Scientific American Scientific American Scientific and from all newsdealers.

## REMINGTON Standard Typewriter.



The Remington Typewriter has mood every test, and we are adding every improvement, however costly, that can increase its efficiency. Buy it with the privilege of returning unbroken within 30 days C.O. D., if not absolutely satisfactory in severy respect.

APPLICATION,

FULL PARTICULARS UPON APPLICATION, Wyckoff, Seamans & Benedict, 339 BROADWAY, NEW YORK.

RECENT PROGRESS IN CHEMISTRY.

By Prof. H. C. Boltom.—Chemical societies, new elements, atomic weights, spectrum analysis, form of matcher, affinity and chemical scatton, electrolytic thermal chemistry, new views of chemical reaction, chemical dramamics, ohemical physics. Il questaction of gases, chemical industries, nomenciature, progress in organic chemistry, the aromatic series of compounds, synthesis of organic compounds, physiological and sanitary chemistry, tendency of modern chemistry. Contained in SCIENTIFIC AMERICAN EXPLICITED AMERICAN SCIENTIFIC AMERICAN STREET AMERICAN SCIENTIFIC AMERICAN

SAWS Wanted 2000 Sawyers and SAW S full address for a copy of Emerson's Law Book At GAS for beating and tempering Saws with wonderful effect upon improving their with wonderful effect upon improving their with wonderful effect upon improving their with wonderful effect upon improving their with wonderful effect upon improving their with wonderful effect upon improving their with wonderful effect upon improving their with wonderful effect. Address EMERS Address ices. Address EMERSON, SMITH & CO. (Ltd.), Beaver Falls, Pa.

ansmission of Power.
Suspension Bridges,
Tramways,
and other applications of


WORKS and OFFICE, TRENTON, N. J.
New York Office—Cooper. Hewitt & Co., 17 Burling
Slip. Philadelphia Office—21 North Fourth Street. Chiago Office—146 Lake Street.



COVERINGS

Absolutely Fire Proof.

BRAIDED PACKING, MIEL BOARD, SHEATHING, CEMENT, FIBRE AND SPECIALTIES. CHALMERS-SPENCE CO., FOOT E. STE ST., N. Y.



KADH OF CURVATURE GEOMETRI-cally considered. By Prof. C. MacCord, Sc.D.—Explana-tion of a new method of determining the radii of curva-ture of many plane curves by very simple graphic con-struction, the proposed mode of, operation being based upon the fundamental ideas of regarding a line as gen-erated by the motion of a point, the tangent as the di-rection of that motion at given instant, and the normal also as a line in motion. With 12 squres. Contained in SCHENTIFIC AMERICAN SUPPLEMENTS, Nos. 537 and 538. Ten centre each. To be had at this office and from all newsdeslets. RADII OF CURVATURE GEOMETRI-

Barnes' Pat. Foot Hand Power Contractors and Builders, Cabinet Makers and Jobbers in Wood or Metal, who Jobbers in Wood or Metal, who have no steam power, can, by its ing outlits of these machines, bid lower and save more money than by any other means for doing their work. Sold on trial. Hustrated Oxfo. Sold on trial. W. F. & JOHN BARNES CO..




RIBBE!

Bibb's Celebrated Origina
RALTIMORE FALTIMORE
FIRE-PLACE HEATERS,
To warm appear and lower recent.
The handsomest, most comonical
Cost Stoves in the world.
B. C. BIBB & SON
Foundry Office and Sales. Fo and ry Office and Bale grooms \$9 and 41 Light Street, But timere, Ed. MADI. STREET SLATE CAPTURE.

ICE-HOUSE AND REFRIGERATOR 10.-II OUSE AND KEFKIGERATOR.
Directions and Dimensions for construction, with one
illustration of cold house for preserving fruit from
season to season. The air is kept fly and pure throughout the year at a temperature of from 30 to 30 Contained in Schending American Supplement No. 116.
Price 10 cents. To be had at this office and of all newsdesigns.

## WONDERS.



Tools for Emery Wheels



And shaped Diamond Carbon Points, indepensable for Truing Porceign. Hardened Steel. Chilled Iron, and Paper Calender Rolls. Practical Mechadics and Paper Male Reissusing them pronounce these Points a marvel of the age for efficiency and durability, doing that which no steel tool can do. After turning the Rolls, when inspected by a microscope, there is no perceptible wear. They are now extensively used in Rolling and Paper Mills; both in this country and in Europe.

The subscriber is "Identified" with the "Emery Wheel" irede since introducing the use of his Points and tools for the shove purpose. Numerous composite wheels and new industries have been created where their "other bay proved incident and the subscriber of the same. Also gistiamonds reset. Send number of Tool desired to ICKINSON, 64 Nassau 84.

J. DICKINSON, 64 Nassau St., N. Y.

The STATUE of LIBERTY, NEW YORK. The great work of Bartholdt, the largest statue ever erected by man, just inaugurated on Bedloc's Island, New York Harbor, fully described. The history of its inception, how the work was carried out. chronology of the operations and full engineering and popular details as to construction, mode of erection, size, thickness of metal, etc. Fully illustrated by drawings, showing the work as completed, the elevation of the pedeatal and framework, and the statue as it appeared in process of construction. Contained in SCHENTIFIC AMERICAN SUPPLEMENT, No. Má. Pice 10 cents. To be had on application, or by mail, at this offlice and from all newsdealers.

RUBBER R BELTING, PACKING, Oldert and Larrest Managements in the United States. HOSE

**VULCANIZED RUBBER FABRICS** 

For Mechanical Purposes. Air Brake Hose

A Specialty. BUBBER MATS. RUBBER MATTING

AND STAIR TREADS NEW YORK BELTING & PACKING CO., 15 PARK ROW, N. Y. JOHN H. CHEEVER, Treas. Branches: 167 Lake St., Chicago; 328 Chestnut St., Phila. 53 Summer St., Boston.

# THE AMERICAN BELL TELEPHONE CO.

95 MILK ST., BOSTON, MASS.

This Company owns the Letters Patent granted to Alexander Graham Bell, March 7th, 1876, No. 174,465, and January 30th, 1877, No. 186,787.

The transmission of Speech by all known forms of Electric Speaking Telephones infringes the right secured to this Company by the above patents, and renders each individual user of telephones not furnished by it or its licensees responsible for such unlawful use, and all the consequences thereof, and liable to suit therefor.

PULLEYS. Order from our "Special List." THE JOHN T. NOVE MFG. CO., BUFFALO, N. Y.



#### STEAM ENGINES.

Horizontal and Vertical.

Dredging Machinery, Flour, Powder, Slate and Flint Mill Machinery, Tur-bing Water Wheels. York Mfg Co., York, Pa. U. S. A.



#### Scientific American FOR 1887.

The Most Popular Scientific Paper in the World. Only \$3.00 a Venr, including Postage. Weekly. 32 Numbers a Year.

This widely circulated and splendidly illustrated paper is published weekly. Every number contains str-teen pages of useful information and a large number of original engravings of new inventions and discoveries, representing Engineering Works, Steam Machinery New Inventions, Novelties in Mechanics, Manufactures, Chemistry, Electricity Telegraphy, Photography, Archi-tecture, Agriculture, Horticulture, Natural History, etc. All Classes of Readers and in the SCIENTIFIC Ambancian a popular resume of the best scientific in-formation of the day; and it is the aim of the publishers

to present in an attractive form, avoiding as much as possible abstruse terms. To every intelligent mind, this journal affords a constant supply of instructive reading. It is promotive of knowledge and progress in every community where it circulates. Torms of Subscription.—One copy of the SCIEN-TIFIC AMERICAN will be sent for one year—52 numbers—

postage prepaid, to any subscriber in the United St tea or Canada, on receipt of three deliars by the publishers; six months, \$1.60; three months, \$1.00.

Clubs.—One extrn copy of the Scientific American will be supplied gratisfor every club of five subscribers at \$3.00 each; additional copies at same proportionate

The safest way to remit is by Postal Order. Draft, or Express Money Order. Money carefully placed inside of envelopes, securely sealed, and correctly addressed, seldom goes astray, but is at the sender's risk. Address all letters and make allorders, drafts, etc., pay-

MUNN & OO., 361 Broadway, New York.

Scientific American Supplement.

This is a separate and distinct publication from THE SCIENTIFIC AMERICAN, but is uniform therewith in size, every number containing sixteen large pages. THE SCIENTIFIC AMERICAN SUPPLEMENT IS published weekly, and includes a very wide range of contents. It weekly, and includes a very wide range or contents. It presents the most recent papers by eminent writers in all the principal departments of Science and the Useful Arts, embracing Biology, Geclosy, Mineratory, Natural History, Geography, Archeelopy, Astronomy, Chemistry, Electricity, Light, Heat, Mechanical Engineering, Steam and Ballway Engineering, Mining, Ship Building, Marine Engineering, Photography, Technology, Manufacturing industries, Sanitary Engineering, Agriculture, Horticulture, Domestic Economy, Biography, Medicine, etc. A vast amount of fresh and valuable information pertaining to these and allied subjects is given the whole profusely illustrated with engraviogs.

The most important Engineering Works, Mechanisms, and Manufactures at home and abroad are represented and described in the Supplement.

Price for the SUPPLEMENT for the United States and Canada. \$5.00 a year, or one copy of the Scientific Am-Buildan and one copy of the SUPPLEMENT, both mailed for one year for \$7.00. Address and remit by postal order, express money order, or check.

MUNN & Co., 361 Brendway, N. Y., Publishers SCIENTIFIC AMERICAN.

To Foreign Subscribers,—Under the facilities of the Postal Union, the SCIENTIFIC AMERICAN ISDOWSON by post direct from New York, with regularity, to subscribers in Great Britain India, Australia and all other British colonies; to France, Austria, Belgium, Germany, Russia, and all other European States; Japan, Brazi, Mexico, and all States of Central and South America. Terms, when sent to foreign countries. Canada excepted. \$4, gold, for SCIENTIFIC AMERICAN, one year; \$9, gold for both Scientific American and Supplement for one year. This includes postage, which we pay. Rem by postal or express money order, or draft to order of MUNN & CO. 861 Broadway, New York.

PRINTING INKS. THE "Scientific American" is printed with CHAS ENEU JOHNSON & CO.'S INK. Tenth and Lembard Sts., Phila., and 47 Rose St., pop. Duane St., N. Y.

© 1887 SCIENTIFIC AMERICAN, INC.