A WEEKLY JOURNAL OF PRACTICAL INFORMATION, ART, SCIENCE, MECHANICS, CHEMISTRY, AND MANUFACTURES.

Vol. XXIV.--No. 13. (NEW SERIES.)

NEW YORK, MARCH 25, 1871.

§ \$3 per Annum. [IN ADVANCE.]

Improvement in Heavy Ordnance.

The principle of this gun was first suggested by the explosion of the great wrought-iron gun "Peacemaker," on board the Princeton, on the Potomac river, in 1843, by which Secretaries Upshur and Gilmer, of President Tyler's Cabinet, and others, lost their lives. A model of it was exhibited at the Ordnance Office, in 1852, but the theory of its construction was then regarded as paradoxical, and no attention was paid to it. Letters patent upon it were obtained in December, 1868, and, at the same time, steps were taken to secure patents in Europe.

The part which contains the bore is a steel cylinder, cast with walls of a uniform thickness of two inches, which secures homogeneousness in the casting, and provides against cooling strains and flaws. To receive this steel barrel, an iron reinforce of great thickness is cast, with a caliber a little less than the entire diameter of the barrel. In the walls of the reinforce are eight rows of perforations, having the outlines of truncated cones, disposed in equilateral triangles, the small end of the openings, two inches in diameter, being upon the internal surface of the reinforce. These perforations and the bore are formed by cores, fixed on the fiask or pit when the metal is cast. By thus multiplying the cooling surface, the requisite tensile strength may be obtained with less danger of flaws and neutralizing strains, when the mass of metal "sets," as all foundrymen know.

To receive the steel barrel, the reinforce is ex-

panded by heat. It may be cast in sections, thus saving the great inconvenience attending the handling of the same if cast entire, and, in case of flaws in the casting, involving only the loss of the section in which they occur.

The barrel, when inserted, is firmly compressed as the iron cools; but since it is not otherwise secured, its longitudinal expansion, from the heat of discharges, is not so cramped as to cause a rupture. The radial expansion of heat is partly provided for by the elasticity resulting from the internal support received from the reinforce; but in this regard the main reliance is upon the immense radiating surface, penetrating to the very core of the gun, and preventing the ac cumulation of heat, at the dangerous points within the walls.

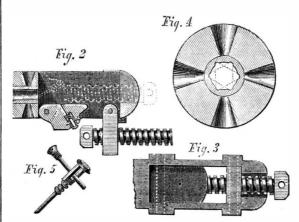
A gun thus constructed will, it is claimed, stand the rapid and continuous firing of solid shot indefinitely, without danger of bursting. The theory is, that the rapid firing of a thick-walled gun, made after any of the present approved models, must necessarily produce a degree of heat sufficient to cause unequal expansion in the mass of metal, and thus create cracks, or, at least, strains that will inevitably result in rupture when reinforced by the pressure of subsequent discharges. No gun now in use is so constructed as to be guarded against the silent power of this insidious and tremendous agent. The inventor believes that, with the requisite strength of wall, durability can only be obtained by providing for the harmless and safe escape of this force, and that his perforated reinforce supplies this provision.

Another original feature of Colonel Terrell's invention is its ingenious breech-loading apparatus. Reference to the engravings will enable the reader to understand the details of this feature. Fig. 1 is a perspective view of the gun. Fig. 2 is a vertical longitudinal section, showing the hinged breech plate and devices for holding it in position. The dotted outlines show the parts in position for firing. Fig. 3 is a top view of the hinged breech plate, and the screw which holds it in its place when adjusted for firing, the screw being in the position shown in the dotted outline, Fig. 2, but the breech plate being dropped into position for loading. Fig. 4 is a cross section showing the form of the rifled grooves, tion is limited to fifty years, and its capital stock is to be and conical perforations in the reinforce. Fig. 5 is a detail view of the device for expending the charge.

A massive slotted breech is cast to the reinforce. In the walls of this slot is hinged the solid and close-fitting breechplate. This is firmly compressed against the chamber by the powerful set screw, turning in a swinging nut, hinged in the rear end of the slot, and resting against its shoulders when in position. This screw is located out of all danger of fouling, which occurs when the screw is inserted in the rear end of the bore. By giving the screw a turn or two, it and the breech plate are loosened, and swing by their own gravity through the slot, thus leaving the way clear for swabbing and charging the piece.

TERRELL'S PERFORATED REINFORCE GUN.

To raise or lower the muzzle without loss of time, elevat- center of it 4 threads of copper twisted together, form ing screws of various lengths are screwed into a revolving bar, which has its bearings in the gun carriage, below the cascabel. To prevent the injuries which result from priming tubes located in the body of the gun, the device for exploding metallic cartridges, Fig. 5, is fixed in the breech plate; and when such cartridges are not used this contrivance can be withdrawn, and the slanting tube it occupied can be used as a receptacle for priming. The inventor of this gun is Colonel Henry John A. Terrell, of Bloomfield, Ky.; and a model of the gun is exhibited at No. 711 Fourteenth street, Washington, D. C., the patentee's present address.



A joint stock company is organizing under the General Incorporation act of the District of Columbia, in the name of the "Terrell Heavy Ordnance Manufacturing Company," for the purpose of manufacturing heavy ordnance for forts, harbor and coast defence, ships of war, etc., under patents granted to Colonel Terrell by the Government of the United States, with such improvements, in said inventions, as may from time to time be made. The duration of said corpora-\$100,000. This company proposes, first, to have trial guns made and fully tested.

The principal item of cost in the gun is the barrel or inner core. The gun has, we are informed, attracted much attention, and there are not wanting those who predict that it will effect a revolution in heavy ordnance. The tests proposed will be of much interest, and if the results are published, they will be placed before our readers in due time.

Conducting Wires for Military Telegraphs.

The conducting wires of the military telegraphs used in the French army are so made as to be capable of resisting the trampling of horses and the crushing of wheels of the heavi

est vehicles on common roads, but not that of artil lery. Of late the French military authorities have paid great attention to military telegraphy, and before the war broke out they instituted a series of experiments on it at the camp at Chalons. Lines of wire, says Van Nostrand's Magazine, were laid down in every direction on the public roads. and allowed to remain there day and night for whole weeks at a time, subject to all the passing traffic of horses, and vehicles of every description, and to every change of weather; and it was found that, notwithstanding all these trials, messages could be transmitted with perfect accuracy and facility. The wire with which the experiments were tried, and which is used at this moment by the French, is simply a line about one fifth of an inch in thickness. It is a sort of a miniature submarine cable, which, being protected by a strong covering, is capable of resisting the dangers of rupture and crushing, and, to the eye of the uninitiated, presents the appearance of a thin tarred rope. In the

the metallic portion which is to conduct the electric fluid, or rather the electric motion. A final spiral of cotton surrounds them; over this is a thin coating of indiarubber, and the whole, wrapped in a species of vegetable hair, is fastened together and held by two ribbons of impermeable stuff. The cable is wound round enormous bobbins, ranged in military line, 8 and 8, on special vehicles, and is wound off as the army advances. When it is to be used one of the telegraphers fixes it on the ground by double nails, resembling hair pins. But each carriage contains only 1.100 or 1,200 yds. of cable, and it frequently happens that the message has to be sent to a greater distance. In this case it becomes necessary to unite the cable already laid with that contained in another carriage. The telegrapher, therefore, cuts the ends of each wire, lays bare the copper thread, untwists them in a delicate manner, and then plaits the strands of each cable together, or, as sailors would say, splices them; and this operation can be repeated as often as need be. As, in the French service, the rule is to send a train of 8 carriages, laden with cable, with each brigade or division of the army, it is evident that telegraphic communication can be carried on to no greater distance than about 10,000 yds., or not quite six miles. In a great battle, extending over sev eral miles, and in operations such as the recent campaigns, extending over a large area—say forty or fifty miles—these field telegraphs would have to be very numerous in order to keep up communication with all points of the line.

THE result of a curious and beautiful experiment is now on exhibition at the South Kensington Museum, England, It is a honeycomb, of almost white wax, filled with pure limpid honey, of a beautiful dark rose color. It was obtained by limiting the bees to a carefully selected diet. We hope the names of the flowers chosen for them will be made public, and then the investigation can be carried further.

CRANIA AND RELICS.—The crania obtained from the mounds, with other relics, referred to by "Rambler," in our last issues, were sent to the cabinet of Yale College, to be examined by O. C. Marsh, Professor of Palæontology, in the Scientific department of that institution.

THE CONDENSED MILK MANUFACTURE.

[Condensed from the Milk Journal.]

For many years there have been upon the market preparations called "Dessicated Milk," "Milk Powders," "Milk Essence," &c. But these were articles prepared from milk rather than actual milk. They found, however, prior to the introduction of Condensed Milk proper, considerable demand for use at sea, and in the colonies, where anything that has the appearance of milk will, in the nature, of the case, com mand more or less sale. Still they did not enter into family consumption to any extent. The desideratum was a preserv ed milk which should be so pure, wholesome, and palatable as to take the place of crude milk in large cities.

To Mr. Gail Borden, of New York, should be awarded the credit of producing preserved milk that filled all these conditions. Indeed, all the brands of good or even fair quality now sold are prepared substantially under the system originated by him. A man of intense energy and unyielding tenacity of purpose, and an inventor, of great ingenuity if not of marked scientific attainments, he added to all this the enthusiasm of a philanthropist who believed that preserved milk would be a boon to humanity. As long ago as 1846 he began his experiments, conducted simultaneously with others, the aim of which was the preservation of meat. It may be mentioned here that in the London Exhibition of 1851, a gold medal was awarded to Mr. Borden for his "Meat Biscuits.' We believe that he did not at this time exhibit his condensed milk. It was not till about 1856 that he himself arrived at the conviction that he obtained the quality he had been seeking. Meanwhile he had expended energy, time, and quite a fortune in his experiments, for he at length saw that, to experiment to advantage, a large amount of material, involving much expense, must be used in each instance.

At an early stage of his experiments he decided that milk could not be preserved in a dry form, as "dessicated," or "powdered," or "solidified," but must be left in a semi-liquid state. That some preservative agent must be added, and that nothing but water must be eliminated, also became apparent. The result is that condensed milk, as now known to trade and consumers. consists of milk from which only water has been taken, and to which nothing but sugar has been added, the product being of the consistency of honey, and by dilution in water reconvertible to milk itself, somewhat sweetened. It may be stated in this connection that all the dry preserved milks require to be dissolved in hot water while the condensed milk prepared under the Borden system readily dissolves in cold water.

By 1861, Mr. Borden had quite extensively introduced his article, and four or five factories were in operation, capable of producing in the aggregate, perhaps 5,000 tins of one pound each per day. During the war of the rebellion, large quanti ties were required for the Northern Armios, the officers and many privates purchasing it of the sutlers, while the hospitals were supplied by the Government and the various Sanitary and Christian Aid Societies. This gave an impetus to the trade, at the same time that the shipping demand steadily increased.

About this time Mr. Borden put upon the market for city use what he calls "Plain Condensed Milk." This is prepared in the same way as the other, except that no sugar is added, and it is not hermetically sealed. It will remain sound from one to two weeks, and is so pure and so convenient, as well as economical, that it is stated that now more than one third of the milk used in New York City is of this kind. With the end of the war and the dissolution of the armies, the demand for sugared condensed milk fell off, and the manufacturers, who had been stimulated to too great a production, turned their attention to this 'Plain Condensed Milk.' It would be well if enterprise and capital and philanthropy could be enlisted in supplying London with this form of milk to the extent that New York and other American cities are now supplied with it. We have no means of estimating the present extent of the manufacture of condensed milk in the United States. For this we must wait for the returns of the census of 1870. However, we know that the capacity of the eight or ten factories, on the Hudson, in Connecticut, Pennsylvania, and Illinois, is not less than 500 cases of four dozen pound tins per day, equal to 8,500,000 pounds per annum. It may be stated that one pound of the condensed is equivalent to four or five pounds of crudemilk.

The exports from the United States of condensed milk (combined with sugar) during the twelve months ending September 30th, 1870, amounted to a declared Custom House valuation of \$200,000. In the year 1869 it was exported to England from New York to the value of upwards of \$30,000, The bulk of the remainder exported from New York was sent to South America, Australia, India, and China, while that sent to London and Liverpool was mainly held in bond, and sent eventually to the British Colonies or disposed of

We now pass to the introduction of the manufacture of the Borden kind of condensed milk in Europe, and to the development of its manufacture and sale.

In 1865 an American centleman, who had noted the advantages of the article, in the American Army during the four years of the war, became resident in Switzerland in the capacity of United States Consul. Remarking the cheapness and richness of Swiss milk, the cheapness of labor, and other facilities afforded in that country, he conceived the idea of preparing condensed milk in Switzerland. The ultimate success of his project has abundantly proved the soundness of the conception. He promoted the "Anglo-Swiss Con densed Milk Company," the extent of whose present business is set forth in the following extract from "The Grocer" of December 31st:

commune of Cham, the Anglo-Swiss Condensed Milk Company, with a capital of £12,000, employ about sixty operatives in their factory, the tal. chimney of which may be, seen by the railway traveller passing over the line from Lucerne to Zurich. The number of cows hired for the year is 1440, and the average amount of condensed milk prepared daily during the 365 days of the year, (as it is necessary to include the Sundays), is 110 cases of four dozen each of 1lb, tins: these equal 1,927,200 tins as produce of the year. The price of the crude milk is 17c. per mass, or about 1d. per quart, and the daily cost of the tins, made in the establishment, amounts to £16 10s. About one half of the produce is sent direct to London, where one half of this is consumed, whilst the remainder goes for ship stores, is exported to the colonies, and sent to the provincial towns of England. Entering, as it does, into the daily food of the masses, no duty should be imposed upon it; at present it is classed with confectionery, and pays accordingly, whereas it is milk; at all events only the quantum of sugar which it contains should pay duty and this quantum is uniform, and can easily be ascertained. The half of the produce not sent to England is distributed over Germany, and there is some demand from France and Russia. We have been informed that a large shipment was placed in Paris two days before the investment of the city, and balloon letters beg that a large supply may be ready to be sent in so soon as the siege shall terminate. Owing to the demands from the sutlers who supply the armies of Germany and France, and the various aid societies, for the moment this Company is only able, with great difficulty, to keep an adequate supply for the r regular demands.

This Company was the first in Europe to introduce condensed milk to family use. Until its advent, the article was known only as for ships' stores and for colonial consumption. By extensive and systematic advertising, and through the boundless energy which characterizes your business Yankee, this Company has secured a large demand for ordinary family consumption, not only in England, but also in Germany and Rus. ia. Baron Liebig and other authorities on questions of food, supported it hearti y from the first, and allowed the patronage of their names for publication. Its success led naturally to the springing up of competitive companies. These have been organized at Grüyeres and half a dozen other places in Switzerland, in Bavaria, in Holstein, in Ire land, and i. England. But failing to produce a standard quality, and wanting in prestige, they have nearly all ceased to munufacture.

All now known to the London trade are the Anglo-Swiss ("M1'x maid Fr and"); Mr. Newnham's "Irish Condensed Milk, 'from Mallow, near Cork ("Harp Brand"); and the English Condensed Milk Company" ("Lion Brand"), whose works are at Aylesbury, Buckinghamshire.

Electrotypy.

This has taken a very important place among the useful arts, enabling manufacturers to produce cheaply a great many things which were otherwise expensive, and artisans to do many things which were otherwise impossible. The process is not a difficult one to comprehend. A galvanic current has the property, under certain conditions, of decomposing many chemical compounds. If the ends of two wires, connected with a battery, be inserted in a vessel of water, and a current of sufficient power made to pass from one to the other through the water, the latter is decomposed into its elements, which are the gases hydrogen and oxygen. One gas will rise in bubbles from one wire end, and the other from the other, These wire ends are called electrodes. Many other sub stances, if dissolved in water, will decompose much more readily; as, for example, sulphate of copper, commonly known as blue vitriol. This is a compound of sulphuric acid and copper, and it takes much less power to separate the two than to resolve water into its component parts. As the current passes through the solution of blue vitriol the sulphuric acid appears atone electrode, and the pure copper at the other, The sulphuric acid thus set free from its previous combination, will at once attack its electrode, if it be of any metal for which it has affinity. As the wires are generally copper, it, of course, produces new blue vitriol at the expense of the electrode which is thus eaten away. Meanwhile the other electrode is receiving continual accession of copper, which is deposited upon it. If now there be attached to this wire a cast of any kind, which it is desired to reproduce in copper, the metal is deposited upon it as long as the galvanic current is flowing and doing its work. A perfect copy, taking every minutest hair line, is thus obtained in pure copper; and if the surface of the cast or mould be properly protected, the copy may be readily removed after it is complete. The process might be continued until the deposit of copper should become indefinitely thick, but for economy in expense it is usually arrested when there is only a very thin layer, and into this a backing of soft metal is run, in order to give stiffness. By this simple means, anything may be copied with absolute accuracy, whether it be a seal, or a medal, or an engraved plate, or a leaf, or even a photographic negative; the one condition being that the picture or device depend on an unevenness of surface. Engraved plates, especially those of the great masters, are very costly, and yet, after a certain number of proofs have been printed, they lose, by wearing, much of their delicacy in the finest lines and touches. The first thousand impressions are far more valuable than any taken subsequently. The difficulty is now obviated by electrotypy, as the original plate coming from the hand of the artist need never be put under the printing press to lose its sharpness of ment by Mohr's process, gave nearly nine per cent of crystals

"In the canton of Zug there has of late grown up a new of great works preserved for all time. So, also, by some mode of preserving milk, which, owing to the good pastur | newly discovered device, a printed engraving of which the ages of that locality, is very excellent in quality. In the plate is lost or ruined, may be used to reproduce and w plate, as perfect as the original. Thus we have the means of restoring the best productions of the most celebrated masters at a very small cost. A much more extensive application of this art is in the reproduction of printed matter in the permanent form of copper plates. Various metals may be deposited by the same method from suitable solutions—gold, silver, nickel, and platinum, as well as copper. This gives a ready means for covering, or plating inferior metals with the noble metals, which may be done to any desired thickness, as in a multitude of articles for domestic use.

Electrotypy affords an excellent employment for boys, combining entertainment with instruction and the development of skill. They can easily learn how to do it, if they are blessed with any aptitude, and it may lead them to deeper studies in chemistry, greatly to their advantage, and to the exclusion of mischief-making.—Mechanics' Magazine.

Warming Country Houses.

One of the most important items in the preservation of the general health is being comfortably warm all the time, for hen we would never take cold. There should be a room in every farmer's family which should be kept at a temperature of not under 65° Fah., from daylight until bed-time, all winter, by stove or furnace heat; stoves are better, because they will bring up the heat more quickly. When the farmer comes in from his work, he is generally over-heated and tired, both conditions making him greatly more susceptible of taking cold; or, on the other hand, he is very cold from having been riding, or engaged in something which has not involved activity enoug to keep him adequately warm, and then a well-heated room is exceedingly grateful, and gradually raises the temperature of the surface of the body to its natural condition.

Large stoves consume less fuel in proportion than small ones, and give out more heat hence are more economical.

It is a common error in the country to have too small stoves, so as to economize space, and under the mistaken notion that they consume less fuel in proportion. A circular stove, six feet high and about two feet in diameter, lined with fire brick two feet high, will keep a large room more equably warm, and maintain a purer atmosphere, with a very much less amount of fuel, than our common stoves. Stoves of this shape, made of porcelain, are used in Germany and Russia, where wood is grown for fuel; and, from persona observation, we think that about half the amount of wood is consumed, giving a greater, better, and more comfortable heat than we have here. In farmers' houses, an immense amount of heat is used in warming "all out doors. The longer a flue is, the stronger the draft; all flues should be built from the ground, thus securing a good draft, and also saving millions of property every year from being burned, which is the case when flues are built on floors up through the rafters and roof.

Two stting rooms on the same floor, and one or two chambers above, may be adequately warmed by one stove thus: Let the stove stand in one room, and let a pipe of good size be sent through the partition into the adjoining room, where it should expand into a large drum; from this drum the ordinary pipe should extend, through the floor, into the chamber above, with a drum there, if needed. Only a moderate amount of heat is needed in a chamber; but that moderate amount is needed in winter time. There is no advantage in going to bed in a cold room, nor in sleeping in a cold room, nor in getting up and dressing in a cold room; persons may survive it; many have lost health by it. To have the chill taken off the air on going to bed, and when dressing, is comfortable and healthful A room under 45° is a cold room for a sleeping apartment, and sleeping in an atmosphere, indoors, lower than that is always hurtful, is always positively pernicious, for the simple reason that such a temperature causes the carbonic acid gas of a sleeping apartment to condense and settle in the lower part of the room, where it is breathed into the lungs, with the most pernicious results. Sleeping in a room cooler than above named is especially dangerous to aged, feeble, and invalid persons, as it tends to cause inflammation of the lungs. Persons may sleep out of doors with impunity when the temperature is many degrees lower; that is because the out-door air is pure, is full of life, full of oxygen, without any admixture of indoor poisons, and hence gives a vigor of circulation, which keeps the whole body warmed to its natural point, resisting cold and all diseased conditions.—Hall's Journal of Health.

A New Brass.

The difficulty of uniting iron to brass is created by the unequal rate of expansion in the two metals, which destroys the unity when the temperature is changed. A new alloy of copper is announced, and the inventor claims that its expansion by heat is so similar to that of iron and steel, that the surfaces may be regarded, when joined, as permanently united, for all practical purposes. The formula (recently published in the Journal of Applied Chemistry) is as follows: Tin, 3 parts; copper, 39½ parts; zinc, 7½ parts. Any of our readers who have occasion to join iron and brass, can easily try this new "metal," and we shall be glad to hear of the practical value of an idea of such high technical importance.

OPIUM culture has been attempted in Illinois, and although the poppies did not grow to be healthy plants, some opium was obtained, by incision of the capsules, which, on treatoutline. Copies can be taken indefinitely, and the originals of morphia. The grower will experiment further this year.

DYERS' RECIPES.

From Haserick's Secrets of Dyeing.

SCARLET ON WOOL.—For every 100 pounds of fabric, boil, in a suitable kettle, 11 pounds of ground Honduras cochineal, 5 pounds of half-refined tartar or 3 pounds of tartaric acid, 2 pounds of oxalic acid, 1 pound of tin crystals, 11 pounds of flavine, 10 pounds of scarlet spirit. [The latter is prepared as follows: Take 16 pounds muriatic acid, 22° B., 1 pound feathered tin, 2 pounds water. The acid should be put in a stoneware pot, and the tin added, and allowed to dissolve; the mixture should be kept a few days before using.] After it has boiled for about fifteen minutes, cool the dye to 180° Fah.; enter the goods, handle then quickly at first, and let them boil slowly for one hour, when they will be a good scarlet. Take them out, cool, and rinse in cold water. If it should happen that the wool or flannel shows some white hair, which is generally the case when new wool is used, then add 5 pounds of raw muriatic acid to the dye. This powerful agent will work wonders in scarlets, oranges, and pinks, as it tans the wool, which is perhaps a little greasy, and prevents the tin crystals from fastening too quickly to it, and thereby evener colors are obtained. This latter fact is very valuable, an i not generally known,

SCARLET WITH LAC DYE.—For 100 pounds of flannel or yarn, take 25 pounds of ground lac dye, 15 pounds of scarlet spirit, (as above), 5 pounds of tartar, 1 pound of flavine, according to shade 1 pound of tin crystals, 5 pounds of muriatic acid. Boil all for fifteen minutes, then cool the dye to 170° Fah.; enter the goods, and handle them quickly at first; let them boil one hour; rinse them while yet hot, before the gum and impurities harden. This color stands scouring with soap better than cochineal scarlet, but this is in consequence of a larger amount of acid being used than is necessary with cochineal scarlet. To this color, a small quantity of sulphuric acid may be used, as it dissolves the gum. The quantity of lac dye should be regulated by its quality.

COCHINEAL SCARLET, OLD MODE.—In former times, when cochineal was very expensive, the goods were colored in two waters, with nitrate of tin. By this process, the cochineal colors only the outside of the fabric (the cut showing white in broadcloth), and about thirty per cent less of cochineal is used than in scarlet colored with muriate of tin in one operation; but it is useful for braided scallet random. To 100 pounds of fabric dissolve 10 pounds of nitrate of tin, 5 pounds of cream of tartar, 1 pound of flavine. The nitrate of tin should be made thus: 10 pounds nitric acid, 36° B.; 5 pounds muriatic acid, 22° B.; 5 pounds water; mix these ingredients, and add 1 pound feathered tin, in small quantities to prevent overheating. Boil it for ten minutes; cool off to 170°; enter the goods, and boil them for one hour; then take out, cool, and rinse. To fresh water add 7 pounds of cochineal, well ground, and 2 pounds of starch in solution, and strain; let all boil for five minutes; cool the dye to 180°; add 1 pound of nitrate of tin; handle the fabric well, and boil for three quarters of an hour; then take it out, cool, and rinse. This is a very bright scarlet, and is used for scarlet random only use no flavine in the preparation of the random, to secure a good white. This scarlet requires two waters; the cochineal would not adhere to the wool with nitrate of tin, as it lets, the yellow shade is governed by the quantity of citron bark or flavine used. I find a very foolish habit, in many dye houses, of letting the liquor run half away after every dip is colored; the old liquor, or second kettle, makes not only a better color, but will save at least twenty per cent of dve stuff and heat. Of course common sense must govern the judgment of the operator, or the acid will be too strong in the dye, after several dips.

Sundry Notes on Illuminating Gas.

Gas, says Harris' "Gas Superintendent's Pocket Companion," in itself is not explosive; it is only so when mixed with air; one volume of gas to eight volumes of air is the most explosive mixture; one of gas to four of air is not safe, and all mixtures of one of gas to between four and fourteen parts of air are more or less dangerous. It is, however, possible and even probable, that explosions have taken place where only one per cent of gas was present.

Gas, on escaping, being lighter than air, at once takes its place next the ceiling; the law of diffusion of the gases begins to operate, and, in a given time, in proportion to the extent of the escape, about one foot of space from the ceiling will be filled with the most explosive mixtures, while the under part of the room has scarcely any gas in it. When an escape of gas occurs, enter the room without a light, open the top of the window and the door, and, before introducing a light, take means, as by smelling along the ceiling, to ascertain that the gas is all gone. If a light be in the apartment, extinguish it, or lower it to the floor; to lift it to near the ceiling is highly dangerous.

Four tenths of an inch may be fairly put at the disposal of the fitter for the friction of meter, pipes, and fittings. This, added to the pressure required at the burners, will give eight tenths for common gas, and ten tenths for cannel gas, as the minimum pressure to be supplied by the gas company.

The reason that cannel gas requires more pressure, is that it requires more oxygen for combustion, and should be projected into the air in a thinner stream and with greater force

Accidents have sometimes occurred from the use of water slide pendants, when the seal has not been sufficient, or from evaporation of the water. To prevent evaporation, a teaspoonful of good salad oil should be added after the hydraulic tube has been filled up with water.

When the gas goes out suddenly, where the meter used

is what is called a wet one, it is generally on account of a deficiency of water in the meter.

The singing or hissing noise made by gas, in passing through burners, is objectionable, especially in priva te apartments, and may be prevented by fixing a stop-cock in some part of the fittings leading to the burners, but at some distance from them. By regulating the supply by this cock (those at the burners being turned full on), the noise will

If the gas blacken the ceiling, the burner passes more gas than is properly consumed, and carbon, in the form of soot, will be deposited.

Lava or porcelain burners are more suitable than iron ones, when exposed to a moist atmosphere, as in dye houses, print works, etc., on account of their non-liability to rust.

Sparks in gas may be produced by the ignition of particles of matter floating in the air, or, according to some authorities, by the presence of naphthaline in gas.

For cleaning out argand and other perforated burners, a strong darning needle is the best instrument; and for slit burners, a piece of thin watch-spring, or a slip of writing paper.

The proportion of light given by sperm and wax candles is 14 sperm=16 wax; but, though stated as each burning 130 grains per hour, it is found in practice that sperm candles burn 132 grains, and wax candles 172 grains per hour. A sperm candle '85 of an inch in diameter consumes one inch in length in an hour.

On lighting the gas in factories, the warmth diffused renders the oil more limpid, increases its lubricating value, and thereby enables the machinery to be driven with less power.

Family Reading.

That increasing intelligence and morality are lengthening the average duration of human life cannot be disputed: it was twenty years two centuries ago; it is now over forty, in civilized societies. It is just as true that increasing intelligence and a decrease in the moral or religious element, will rapidly abridge the lives of individuals, communities, and nations. Intelligence insures prosperity, pecuniary thrift; but unless there be a corresponding increase of the religious sentiment, and of high moral principle, imposing proper restraints on the facilities of obtaining indulgences which wealth offers, individuals will die, communities will decrease, and nations will become extinct, from their very high est points of grandeur, of cultivation, of art and grace, of power and domain, and hoards of wealth. Egypt, and Babylon, and Greece, and Rome, pagan in principle and practice, went rapidly down to the deepest depths of human depravity and human degradation.

Leaving it to the pulpit to take care of the moral culture, occasion is here taken to suggest that it is of growing importance that every family, claiming in the least to be cultivated, should take, not only one good religious weekly publication and a respectable newspaper, but also some scientific journal, which, in its teachings, wil: certainly elevate and refine, because it addresses the reflective faculties; and whatever makes a man think, raises him upwards to a higher nature. Whatever makes the youngest child think, whatever tends to cultivate "thinking for themselves" in any household, goes far, very far indeed, to make of that household, within a very few years, men and women of which any community may well be proud.

The SCIENTIFIC AMERICAN is the first, the best, and the ablest of its kind in the world. Always of a high moral tone, elegant in its mechanical execution and getting up, it abounds always in practical matter of great value in the workshop, on the farm, in the dairy, the kitchen, the garden, and the orchard; it gives the earliest and most reliable information about all inventions and improvements, saving labor, economizing means, and adding immeasurably to household convenience and comfort. The very sight of it on a gentleman's center table is a guarantee that there is intelligence in that household.—Hall's Journal of Health.

The Nature of Different Gums.

Dr. Sacc, of Neuenburg, Switzerland, has made an extensive inquiry into the nature of different resins. We condense from it the following results. The resins spoken of are copal, amber, dammar, common resin, shellac, elemi, sandarach, mastic, and Caramba wax. All these resins can be reduced to powder.

The following will become pasty before melting: amber, shellac, elemi, sandarach, and mastic; the others will become liquid at once.

In boiling water, Caramba wax will melt; common rosin will form a semifluid mass; dammar, shellac, elemi, and mastic will become sticky; while copal, amber, and sandarach will remain unchanged.

Dammar and amber do not dissolve in alcohol; copal becomes pasty; elemi and Caramba wax dissolve with difficulty; while rosin, shellac, sandarach, and mastic dissolve easy.

Acetic acid makes common resin swell: on all the others it

has no effect.

Caustic soda dissolves shellac readily, rosin partly; but has no influence on the others.

Amber and shellac do not dissolve in sulphate of carbon; copal becomes soft and expands; elemi, sandarach, mastic and Caramba wax dissolve slowly; while rosin and dammar dissolve easily.

Oil of turpentine dissolves neither amber nor shellac, but swells copal; dissolves dammar, rosin, elemi, sandarach, and Caramba wax easily, and mastic very easily.

Boiling linseed oil has no effect on copal, amber, and Caramba wax; shellac, elemi, and sandarach dissolve in it slowly, while dammar, resin, and mastic dissolve easily.

Benzine does not dissolve copal, amber, and shellac, but does elemi and sandarach to a limited extent, and Caramba wax more easily; while dammar, resin, and mastic offer no difficul

Petroleum ether has no effect on copal, amber, and shellac; it is a poor solvent for resin, elemi, sandarach, and Caramba wax, and a good one for dammar and mastic.

Concentrated sulphuric acid is indifferent to Caramba wax; it dissolves all resins, imparting to them a dark brown color, excepting dammar, which takes a brilliant red tint.

Nitric acid imparts to Caramba wax a straw color; to elemi, a dirty yellow; to mastic and sandarach, a light brown; it does not affect the others.

Ammonia is indifferent to amber, dammar, shellac, elemi, and Caramba wax; copal, sandarach, and mastic become soft, and finally dissolve; while rosin will dissolve at once.

It is not difficult by means of these reactions to test the different resins for their purity.—Deuzlin, Polytech. Journal.

The Compass Plant,

The first mention of the so-called "polarity" of the compass plant, Silphium laciniatum, was made in communications addressed to the National Institute, by General Benj. Alvord, then Brevet Major, U. S. A., in 1842; although the fact was well known to many hunters and others.

General Alvord's first conjecture, that the leaves might have taken up so much iron as to become magnetic, having been negatived by analysis, he suggested that the resinous matter, of which the plant was full, and from which it was sometimes called resin weed, might have some agency in producing electrical currents.

As to its geographical distribution, he stated that it extended from Texas on the south, to Iowa on the north, and from Southern Michigan on the east, to three or four hundred miles west of Missouri and Arkansas; its chief habitat being rich prairie land.

Dr. Gray thought "that the hypothesis of electrical currents was hardly probable, as resin was a non-conductor of electricity; but that the polarity was due to the fact that the leaves were inclined to be vertical, and the direction of their edges north and south was the one in which their faces would obtain an equal amount of sunlight."

Mr. Charles E. Bessey, of the Iowa State Agricultural School, says: "We have the curious 'compass plant,' S. laciniatum, growing in great abundance throughout all this region. The polarity of its leaves is very marked. Use is made of it by the settlers, when lost on the prairies in dark nights. By feeling the direction of the leaves, they easily get their bearings."

From the record of these observers, there can be little doubt that the leaves on the prairies do assume a meridional bearing; and the cause assigned for this by Dr. Gray is undoubtedly the correct one, viz.: that both sides of the leaf are equally sensitive. It is well known that the two sides of a leaf usually differ in structure, that the number of stomata, or breathing holes, is much greater on the under than the upper surface; and that the tissue of the upper is denser than that of the lower stratum. As the two surfaces of the leaf of S. laciniatum appeared something alike, Dr. Gray suggested that it would be well to examine the leaf microscopically, in order to see if it corresponded with ordinary leaves in the above respects, or with truly vertical leaves, the two surfaces of which are usually similar, or nearly so. Such an examination was accordingly made, when it appeared that both surfaces of the leaves presented the same number of stomata; while the leaves of other species of Silphium, in which no tendency to assume a north and south position is shown, exhibited great difference in the stomata of their surfaces. The magnifying power used was about four hundred diameters.

The observations here recorded appear to show that the meridional position of the edges of the leaf is to be explained by the structure of the two surfaces, which, being identical, at least in the important respect of the number of the stomata, seek an equal exposure to the light; the mean position of equal exposure, in northern latitudes, being that in which the edges are presented north and south, the latter to the maximum, the former to the minimum of illumination.—W. F. Whitney, in American Naturalist.

Enameled Writing Surfaces.

An useful substance for making glass labels, sign boards, etc., is made as follows: 30 parts, by weight, of pure saltpeter, 90 parts of fine sand (silicic acid), and 250 parts of litharge, to be thoroughly blended, and then melted. The enamel made by these means can be written or draw with the same facility as the best paper; and has the novel, and, we may say, the unprecedented, capability, of perfect permanency, if the ink be properly prepared, as the writing can be burnt in, by means of a muffle, in less than a minute. Another advantage will help to recommend it to ingenious inventors: it can be treated, for photographic purposes, with a substitute for collodion. This substitute can be prepared as follows: 10 parts of gum, 1 part of honey, and 3 parts of bichromate of potash; filtered and dried on the surface of the above-described preparation. The plate is exposed in the usual way. The development is made by dusting, the powder being composed of 10 parts, by weight, of cobalt oxide, 90 parts of iron scales, 100 parts of red lead, and 30 parts of sand. When these components are mixed, the chromate should be decomposed by immersion in a bath of water, acidulated with 5 per cent of muriatic acid. After washing and drying, the enamel should be melted on a piece of iron plate, coated with chalk; a minute's subjection to heat is enough, and the photograph on the enamel, perfectly glazed on, will be apparent.


[For the Scientific American.]

THE FLIGHT OF BIRDS.

BY R. O. DAVIDSON.

In the flight of birds, there is involved a very intricate and equally interesting problem of nature, which seems to have hitherto escaped the observation of men of science. This flying puzzle consists of, first: the constant force of gravity; second, the relative weight of the body and the area of wing, which govern the number of the impulses of the latter in a given time; third, the direction and effect of the stroke of wing; and fourth, the incidental effect of the velocity upon the weight of the bird, which governs the amount of the power exerted in each case. The necessity for, and the combined character of, these several influences in this peculiar mode of locomotion, will be briefly explained in the following treatise, with the aid of two simple diagrams.

Referring to the diagram A, and taking, as an example of swift flight, one of the largest species of the wild duck, whose weight is usually about five pounds, accompanied by



one foot superficial of wing: let it be supposed that one of these birds starts from the ground, and raises himself, upon the angle indicated in the diagram, by the exertion of his wings, at the rate of four strokes per second of time. When he attains the point of intersection of the ascending and horizontal lines, the process of what may be appropriately called flight proper commences, thus: The bird now adjusts his body in a level position upon the horizontal plane of motion, and, at the same time, reduces the number of the strokes of wing to three beats per second, and then proceeds with the current velocity attained in making the ascent—to which is now added accelerated motion—until the resistance of the air in front establishes a uniform rate of progression. And, in this situation, it is evident that the animal must constantly gravitate diagonally, towards a point on the earth at a considerable distance ahead, as indicated by the dotted line in the diagram; which point advances pari passu, with the moving position of the animal in the air; and the equally constant vertical action of his wings tends to raise him upwards upon the dotted line, situated above that of his progression; so, being thus held under the control of these two conflicting influences, in accordance with the laws of the resolution of forces, the body necessarily assumes the diagonal upon the horizontal plane, and proceeds with a uniform velocity, of about one hundred miles an hour in a still atmosphere. This swift motion on the wing, so far reduces the weight of the animal for the time being, that one-pound power, imparted through the superficial foot of his organs of motion, exerted at the rate of three strokes per second, sustains the five pounds weight of body upon the line of flight. Thus the locomotion of birds is placed upon precisely the same footing with that of all terrestrial and aquatic animals, as regards the amount of power, exerted by each, compared with the weight carried.

The above-estimated velocity of the wild duck on the wing is based upon the writer's thirty years' constant observation, and is fully sustained by some interesting experiments with carrier pigeons, made several years ago by men of science in Europe. If the semi-annual migrations of the wild geese of North America, and other birds of passage, be carefully observed, it will be found that the birds alike traverse the atmos phere at the rate stated. The well-known fact that large flocks of wild geese rise from the valley of the Rio Grande in the morning, and descend into the Northern lakes in the evening of the same day—thus traversing a distance of from twelve to fifteen hundred miles without taking food or waterstrikingly illustrates the position here contended for. Moreover, if the flight of birds generally be carefully observed, it will be found that the different species exert their wings with a uniform celerity of stroke, and that they, respectively, traverse the air at a uniform state of velocity; which circumstance can be accounted for alone by the fact that their progression on the wing is incidental: therefore, their velocity cannot be either increased or diminished, while they continue upon the same plane of elevation. The locomotion of all the terrestrial and aquatic animals is effected by propulsion; but that of the birds and bats, is chiefly due to the constant force of gravity, the exertion of the wings being mainly designed to raise and sustain the animal in the air: and hence the weight of the body is the chief means of their flight, and without it they would be entirely at the mercy of the winds, like the balloon.

In regard to the direction of the stroke of wing in flight proper, careful observation will show that it is vertical, and of course must be made at right angles with the line of progression, and hence it is clear that the bird cannot propel such a case, it is evident that the animal would descend conhow a more perfect combustion can reduce its perishability.

himself by such a movement of his organs of aerial motion. But the best argument, in support of the doctrine that the birds and bats do not and cannot propel themselves in flight, is, that it is not necessary in effecting that species of motion. The popular notion and error, derived from the cyclopædias, namely, that the stroke of wing in flight is made in a downward and diagonal direction, and thereby both sustains and propels the animal in the air, has no foundation in nature or truth.

And, concerning the effect of the velocity upon the weight of the bird on the wing, whereby the latter is reduced, as above stated, by four-fifths of its normal specific gravity, such a result is rendered more than probable from the well-known effect produced upon all bodies, animate or inanimate, by both rectilinear and rotary motion, the weight in all cases being, more or less, merged in the velocity. Many familiar instances of such results could be adduced, if deemed necessary, but they will occur to the mind of the intelligent reader; and men of science will see that the position here assumed is fully sustained and exemplified by the extreme cases of the heavenly bodies, the great velocity of which completely suspends the weight of each body in its orbit or revolution.

Birds, in flying, are compelled to make acclivities and declivities in the air, similar to those irregularities met with in travelling upon the surface of the earth; and, in ascending on the wing, more power is required than in traversing a horizontal plane, while nothing but the weight of the body is necessary in effecting the descent. For instance, if the wild duck or any similarly organized bird, after ascending up to the line of flight proper, upon the angle indicated in the diagram, should cease to exert his wings, but keep them spread, he must descend upon the dotted line marked, on expanded wings-upon the other side of the aerial hill, under the influence of gravity alone. And if, after again repeating the ascent, he should fold his wings, in that case like a stone thrown upward from the hand, or a military projectile in returning to the earth, his body would describe one section of the parabolic curve in its descent, as indicated by the dotted line in the diagram.

Referring again to the diagram, and supposing that a bird, in making his ascent upon the angle indicated, by four strokes per second, should continue to exert his wings at that rate, it will be seen that he must continue to rise upon the same angle of elevation, and thus soon attain a considerable hight above the earth, but with less progress in the same time.

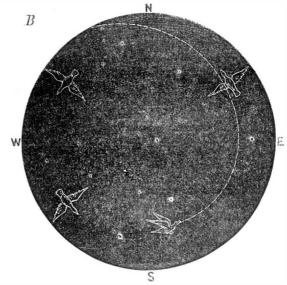
Again: Suppose that, in repeating the ascent, in a similar manner, up to the point of intersection of the ascending and horizontal lines, the bird should then increase the action of his wings to five strokes per second; in that case, it should seem, that, instead of propelling himself faster, upon the line traversed, by four strokes, he must at once assume a wider ascending angle as the line of his motion. But it will be seen that there is a corresponding decrease in the distance made in the same time in both these cases, as indicated by the perpendicular dotted lines connected with the figures 4 and 5. According to the arrangement of this diagram, it must be understood that the wild duck, after making his ascent to the line of "flight proper," traverses the entire length of that line (150 feet) in one second of time, which is the basis of his estimated velocity of one hundred miles an hour, thus: after taking off one third (of the feet per second) the remaining two thirds gives the velocity in miles per hour. Hence it will be seen that, in ascending upon the angular line, marked 4 and 5, the bird falls short of the distance made in the same time, upon the line of flight proper, under the action of his wings exerted at the rate of only three strokes per second. And so in regard to the remaining ascending lines in the diagram, up to and including that marked ten strokes per second, which is designed to show the perpendicular ascension of the bird on the wing. Now, it appears, from this reasoning, that the redoubled exertion of the wings in the flight of birds, instead of propelling them with greater velocity upon the line of motion, results in merely multiplying and widening the angles of ascension above that line, until flight, in any rational sense, is lost in the perpendicular motion of the animal. And, on the other hand, it is equally clear that, after the ascent has been made, a less number of the impulses of wing than the conditions of the organism of each bird requires, especially among those species that make long passages, would inevitably soon result in letting the animal down to the earth, as indicated by that part of the diagram marked 2 strokes per second.

In conclusion, it only remains to give a brief explanation of the peculiar process of motion of certain large-winged species of the feathered tribe, as exhibited in the lofty and graceful soarings of the sociable vulture, and several other terrestrial and aquatic birds, on motionless wings. And it is pleasing to know that this hitherto seemingly mysterious "way of an eagle in the air" may be readily solved by the application of the leading principle of the foregoing new theory of the flight of birds, together with three other elemental eonditions, which combine in producing those beautiful aerial evolutions, namely: first, the distinctive organism of these birds; second, the influence of the winds; and third, circular movements on the wing.

The weight of the male vulture, for example, is about six pounds, accompanied by three feet superficies of wing; and this relation, of the weight of body and area of wing, constitutes an indispensable condition of the organism required in this process of flight, if it may be so called. Referring to the diagram marked B, let it be supposed that one of these birds starts, upon expanded wings, from the top of a pole 100 feet high at the cardinal point east, and moves in a circle formed in passing around by north to west, and thence by south to the place of departure, in a still atmosphere. In such a case, it is evident that the animal would descend con-

siderably below the top of the pole in closing the first circle; and thus, by many repetitions of similar gyratory movements, he would inevitably spiral himself down to the earth, deriving his motion alone from gravity, and descending under its influence, just as he would have done had the movement been made upon a rectilinear line. This case has been cited in order to show the necessity for a current of air, in this process of attaining aerial motion on spread wings.

Now, let it be supposed that the wind blows at the rate of about five miles an hour (a gentle breeze, and all that is required in such cases), from east to west; and that one of these birds starts from the ground, by making a few strokes of wing to clear himself of local obstructions, and then begins to soar in circles, as he always does. It will be seen that, in passing round the northern half of the circle, the winds strike him behind, and thereby accelerate his motion (primarily produced by gravity) towards the westward point, upon



reaching which, he turns his head, and thus comes in contact with the wind, the force of which, pressing against the under surface of the concave wings, gradually raises the animal as he moves, with diminishing velocity, around the southern side of the circle, towards the eastern point. And thus, by many repetitions of these circular movements, gaining a little elevation each time while passing around the southern half of the circle, and losing nothing in rapidly traversing the opposite side, he, and all other similarly organized birds, readily ascends in the air upon motionless wings, where he is enabled by this process to sustain himself at any desirable elevation (below the clouds) for many hours, or even a whole day, without exerting any power, except the little muscular force required to keep the wings expanded, and to guide himself in circles. And the descent from the elevated positions of these birds, is effected by merely ceasing to gyrate: the force of gravity then having the entire control of their bodies, they must gradually return to the earth, upon angles formed by the relative weight of the body, and the area of wing of each.

Unwholesome Candles.

Hermann Endemann, Ph. D., Assistant Chemist to the Health Department of New York, has recently examined a great variety of candies, collected from various dealers by Drs. Loe and Frankell, Assistant Sanitary Inspectors.

Inorganic adulterations were detected in only two cases, in both cases in lozenges, to the extent of 3 and 6 per cent. In one establishment visited a white powder was obtained, which proved to be gypsum, (sulphate of lime).

COLORING MATTERS.—Reds were either carmine or anilin red, both harmless.

Yellows were either saffron, chromate of lime, chromate of baryta, chromate of lead, gamboge, or yellow vegetable colors precipitated by alum and chalk.

Of ten samples examined, five were colored with chromate of lead and one with gamboge, both of which were poison ous.

Greens were found to be harmless.

FLAVORS.—Oil of peppermint is often adulterated with oil of turpentine, The other flavors are generally artificial ethers, as, for example, butyric ether. Many of these are considered injurious.

SUBSTITUTE FOR SUGAR AND GUMARABIC.—Glucose, starch sugar, is common in some kinds of candy. Starch is extensively used as a substitute for the more expensive gum arabic. Both of these substances are harmless.

In conclusion, the public is cautioned against highly colored yellow, orange, and green candies, and against highly flavored candies.—American Chemist.

Coal Slack.

The almost incredible amount of coal dust, made in the mines in England, has induced the invention of a means of burning it profitably; it is now used, in salt works, for the evaporation of brine. Tubes are arranged, projecting from the boiler below the water level, and a large receptacle is placed, over them, of which the bottom is perforated with slits, to allow the coal slack to fall, between the tubes, to the fire below. A rake is moved mechanically, to and fro, to graduate the fall of the coal dust. Thus the supply of air infront of the smoke can be graduated, and the consumption of smoke thereby secured. The saving of fuel by this means is great. and labor is reduced. The inventor claims that the boiler is not so liable to be burned; but as the destruction of iron is owing to the quality of it, we do not see hour a more perfect combustion, can reduce its posiciouslike.

SPRING STEPS FOR STAIRWAYS.

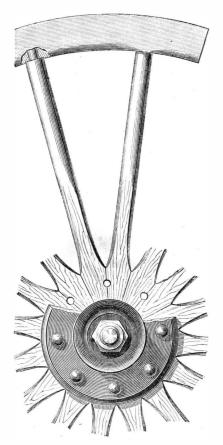
This device is the invention of N. Adkins, of Danbury Conn. It is designed to lessen the fatigue of ascending and descending stairways. It consists of hinged steps, having coiled or rubber springs placed on the under side of the front edge, or tension springs attached to the front corners of the



steps, and extending back to the next step, both methods of attachment being shown in the annexed engraving.

ARCHIBALD'S IMPROVED SPOKED WHEEL.

Our readers will remember an illustration and description of a novel and, in some respects, unique machine for putting together spoked wheels, published on page 151, Vol. XXII. of this journal. The accompanying engraving illustrates the wheels made by the same inventor and manufacturer, for which, we think, he justly claims superiority in design, strength, and facility in manufacture. The spokes and rim are made of the best quality of hickory, and are forced to gether by the powerful compressing apparatus above alluded to, so firmly that subsequent shrinkage cannot loosen any of the parts. The spokes have their ends, which enter between the flanges of the hub, made in the form of truncated wedges and each of them has formed in it a semicircular cutting which, when the spokes are placed together in the wheel, as shown, form a bolt hole to receive one of the bolts which pass through the flanged plates of the hub. They thus act as an arch of solid wood, so firmly clamped together as to give great strength at the part of the wheel receiving the



greatest lateral strain; and the wood being left uncut at the perimeter of the flanges, has a larger sectional area than is found in many other forms of spoked wheels.

In all good wheels the axle boxes should be true with, and so firmly secured to, the hub, as to obviate all danger of displacement. The spokes should be so firm in the hub that neither wear, weight, nor draft will cause them to work toward the center and loosen the tire, and so that the absorption of moisture shall not dish or cramp them. The spokes should be of the greatest size possible, consistent with comely appearance at their juncture with the hub. The spokes should be as many as can be inserted, consistently with the fulfilment of other essentials, to give proper support to the rim, and to permit the fellies to be made as short as possible in order to avoid cross-grained work at their ends or "chins." The spokes should be made to fit the felloes in the most perfect manner, without checking or splitting, which cannot be done as perfectly by driving on the felloes, as by compression. Each joint of the wheel should be brought together with such force that no subsequent pressure can force it further, for similar purposes.

and so that the wheel acts as one homogeneous whole, all strains being distributed to all parts of the wheel, rather than concentrated upon single parts, as is the case when everything is not held firmly in its place.

These requisites are undoubtedly secured in the wheel under consideration, which has been used in the most trying climates, and under the most trying circumstances, and has shown itself capable of great endurance,

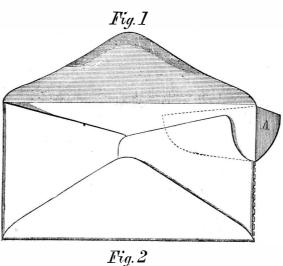
Address, for further information, E. A. Archibald, Methuen, Mass. [See advertisement on another page.]

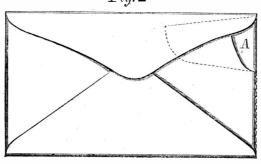
A Novel Water-Pipe Protector.

The unwelcome visit of the plumber to stop the too liberal water supply in our houses has been an incident of unpleasantly frequent occurrence during the late severe frosts. The Building News describes an arrangement in England for the prevention of this domestic nuisance. Certain valves and cocks are connected with the pipes, which, that they may be self-acting, are weighted in such a manner that when left to themselves and unsupported, they immediately shut off the supply of water and empty the pipes. They are prevented from doing this in ordinary weather by being suspended from a small tube of glass containing water, and specially manufactured for the purpose. As soon as a sharp frost occurs it attacks the glass tube, the water within which, quickly becoming frozen, expands and bursts the tube. The weighted valves and cocks, thus losing their support, immediately fall, shut off the water supply, and empty the pipes. The frost thus becomes the active protecting power of the pipes, instead of, as heretofore, being the cause of injury to them. The apparatus cannot fail, it allows water to be easily obtained from the pipes during the continuance of the frost; and when the thaw comes, the trifling cost of the renewal of the glass tube again effectually guards against the enemy.

IMPROVEMENT IN ENVELOPES.

The annexed engravings represent an improved envelope for which the designer has just obtained a patent. It is well known that, as the ordinary letter envelope is made, it is impossible to open it instantly and neatly, without the aid of a knife or other implement; and frequently the envelope is torn to pieces and its inclosure mutilated before the missive can be extracted. The "Improved Envelope" is intended to overcome this difficulty.





When the envelope is sealed the lapel, A (shown in perspective, Fig. 1, its true form and position when closed being shown in dotted outline, Fig. 2), is inside; and when thus closed, the missive is as effectually shut out from view and reach as in the ordinary envelope, the double thickness of A rendering it impossible to withdraw it. The thumb or finger is inserted at A, thrust quickly down the perforated side (shown in the engraving), and the missive is withdrawn without disfiguring the envelope, which can be used as a wrapper in which to preserve the letter.

The envelope was patented, through the Scientific American Patent Agency, March 14, 1871, by Edward S. Ellis, Trenton, N. J., to whom all communications regarding it may be addressed.

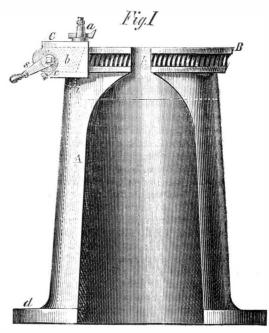
BORAX.—Every day brings us accounts of new discoveries of minerals in the West, the last of which is an enormous deposit of borax in Nevada Territory. The great increase in the use of this invaluable product gives value to the discovery, for the amount of the mineral is such that a very small portion of it would be sufficient for the assayers and druggists, to whom chiefly its consumption was lately limited. Our report says that it is found, over a district of 150 square miles, in large quantities to the acre. A New York firm has made arrangements for working it, having sent some agents out to provide the necessary appliances; and we hear that an English expedition is coming out in the spring of this year for similar purposes.

Correspondence.

The Editors are not responsible for the opinions expressed by their Cor

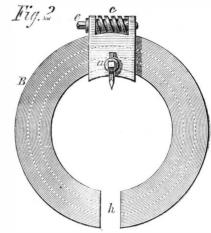
Turning Plunger for Cylindrical Ring.

Messrs. Editors:—I herewith enclose drawings of a tool, to turn a plunger to fit a segment of a cylindrical ring. In Fig. 1, Δ is a cylindrical or hollow tool post, made of wrought



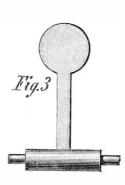
pipe, or cast iron. It has a flange, d, at its base, to secure it in place upon the saddle block of an engine lathe. Upon this hollow post, at its upper end, is secured an annular ring B, by a flange, i, that passes down into the pipe, A. Both the inner and outer sides of this ring are beveled or cut tapering toward the pipe or post, A, as seen at b, Fig. 1, a section of the ring being shown.

This ring, B, has a tool block mounted upon it, as seen in Figs. 1 and 2. The side of the tool block, C, that bears against the inner surface of the ring, B, is curved to fit it exactly. Two flanges or ears project from the outside of said block, which support a worm shaft. This worm or screw meshes into a female worm cut upon the outside of the ring, B. A set screw, c, takes up the lost motion. The ring, B, is cut apart at h; this opening should be large enough to permit the tool block, C, to be placed in position; it is too small as shown in sketch. An opening considerably larger than



the one in the ring is cut in the side of the tool post, A, as seen in Fig. 1.

Fig. 3 shows a section of the plunger to be turned; it is



fastened to a flange plate, or arm that connects it to a central shaft. It is evident that the distance, from the center of the plunger to the center of its carrying shaft, must be the same as the radius of the segment of the cylindrical ring the plunger is desired to fit. Operation as follows: Place the centered shaft of the plunger in the centers of an engine lathe; fasten the tool post, A, upon the saddle block of the lathe, a proper distance from its centers, with the

open side opposite the plunger. Adjust the saddle block by its screw, so that the tool, a, in tool block, C, will conform to the surface of the plunger, when revolved around it, by operating the worm shaft with the socket crank, s, (this handle is made removable to clear the ring, B). The lathe is set in motion, and at every revolution the tool, a, is fed until the plunger is turned up to the size of the bore of the cylindrical ring. The flange can be cut off, if desired, after the plunger is fitted.

It may be mentioned that the opening in the hollow tool post, and slot in ring, B, are also intended to permit the plunger and its supporting arm to pass through, in making a revolution. The plate or arm that connects the plunger to the driving shaft, should be of sufficient thickness and width to prevent springing in the lathe; the shaft being secured by a dog, and back carrier, so that it will revolve properly. This tool would prove a valuable adjunct in many shops that do certain kinds of work, requiring small round-rimmed fly wheels, hand wheels, etc., finished.

Harrisburg, Pa.

WM. P. PATTEN

Loads variously Applied.

MESSRS. EDITORS:—A careful reading of Mr. H. C. Pearson's communication of the 4th inst., on Beams, has failed to impress me in favor of his claim so confidently, if not flippantly, put forth in his criticism of an article on the same subject, November 12, 1870; namely, that he speaks the sentiments of all the "educated engineers of Christiandom." What intercourse I have had with that class of gentlemen leads me to think he cannot be one of them. For, aside from his numerous errors, he appears to be sadly wanting in at least one of their most pleasing characteristics.

But the real question under consideration is: Beams, and how they may be affected by loads. In the solution of this question, something more is required than such education as is taught in the schools. The sense to make a right application of knowledge of known truths, is indispensable. Viewed in this light, Mr. Pearson's criticisms appear but a confused mass of misstatements, errors, and heterogenous absurdities; ending in the perfectly preposterous conclusion that the strength of beams, of uniform transverse size, varies as their lengths; that a beam 10 feet in length, properly proportioned to sustain 10,000 lbs. will, when its length is extended to 100 feet, and having in all other respects the same dimensions as the first, sustain 1,000 lbs., equal to one tenth part of the first load. And in support of this conclusion, as Mr. Pearson claims, he has presented a formidable array of formulæ and deductions of learned men. But unfortunately for his theory, and for his acumen, the formulæ are not complete. They do not embrace or provide for all the conditions involved. And the deductions quoted are not in all respects applicable to the question. They are mainly based on experimental tests of beams of various forms. They do not prove which form is best. This can only be determined from an exact mathematical consideration of the action of all the forces affecting beams.

But owing to the obscurity in which writers have involved the question of beams, or to want of clear perception on the part of Mr. Pearson, he has mistaken their meaning. When they say the strength of beams varies as their length, or span, they mean, or ought to mean, beams of like proportions; that is, with their depths so varied as to correspond with their various lengths. When their dimensions are alike in all respects but in length, their strength varies as the squares of their spans. See "Haswell," 25th edition, page 463, where it is said: "The breaking weights in similar beams are to each other as the squares of their like lineal dimensions;" in which, "similar beams" means the transverse size, or section, and lineal dimensions, the length.

For fuller details on this point, see what is said by the learned and eminent practical engineer, Professor Herman Haupt, in his work on "Bridge Construction." And, I believe, all educated engineers who have given special attention to the question (excepting, of course, Mr. Pearson) coincide with Herr Haupt on this point.

Deeming it to be in bad taste for a man to boast of his own education, I will not follow Mr. Pearson's example in this respect. But as I have had considerable practical experience in designing and constructing beams, girders, bridges, roofs, etc., it may not be improper for me to refer to some of the results thus obtained, in carrying out my views as to the strains on beams, which vary so widely from Mr. Pearson's th ory. For this purpose I refer to a series of articles of my own, published in Vol. XIV., SC.ENTIFIC AMERICAN, old series, commencing October 30, 1858. These articles, and my replies to criticisms upon them, published in the same volume, have at least the merit of being so plainly written as to be understood by plain practical men—the class really most interested in this question—and they are believed to possess the further merit of being reliable. For, notwithstanding that some of the views advanced have been sharply criticised -and I desired to have their soundness tested-I have found no reason to doubt their entire correctness.

It will there also be found that my method of investigation is far more simple than that produced by most writers on beams. Theirs is mainly inductive: mine, deductive. They have experimented on various forms of beams for the purpose of finding the best-rather an awkward expedient for mathematicians.

My method consists in first ascertaining, mathematically, what forces will naturally result from the vertical pressure of loads, their normal directions, magnitude, and intensity of their action at all points. And from these I deduce the form required, and the exact dimensions of each part of the beam. It is similar to the course pursued by a distinguished astronomer for finding the exact position in remote space, of a be-

For the purpose of exhibiting the respective merits of the two systems, I will present two examples.

Prior to the erection of the Britannia bridge, English en gineers expended vast sums on experimental models, for the purpose of obtaining such information as might enable them to determine on the best form for the full size bridge. But by applying the results to that structure, they found the latter so defective as to make it necessary to add largely to

Some seventeen years ago, I commenced constructing iron beams on my improved system; in all of which I acted upon the known fact that the strains on beams of uniform size vary as the squares of the spans, as before mentioned. I adopted a form and details without the least regard to any known form of beam, and wholly ignored the popular, but in fact mythical idea, of a neutral axis. I gave it such proportions as I had found, by purely mathematical calculations,

Beams and Girders---How they are Affected by presence of several scientific as well as practical engineers, no one could discover any defect, or suggest any improvement. Nor have I, up to this time, been able to improve upon it, though I have since that time made many of the same kind, of greatly varying spans; but in none of them have I observed the least indication corresponding with the theory of Mr. Pearson.

The results of the foregoing test were published in the April number, of the Journal of the Franklin Institute, for 1854. The length of the beam was 341 feet; clear span, 33 feet; depth, 21 feet; weight, 3,450 lbs.; load, uniform, 104, 000 lbs.; deflection, $1\frac{5}{8}$ inches. When the load was removed, the beam resumed its original form, thus showing that it had sustained no injury.

In the winter of 1860, I tested a girder of the same kind as the before described beam. Its length was 69 feet; clear span, 66 feet; load, 150,000 lbs.; deflection, 21 inches; and the results generally about the same, proportionately, as in the first.

The value of these results is believed to be one third greater than was obtained from any of the English models. And I am not aware that up to this time a like favorable result has been obtained from any other form of beam. But even these, of unprecedented strength, must have failed under their own weight, if, retaining the depth of the first, their length had been increased tenfold. But, according to Mr. Pearson's theory, the first, having a depth of 21 feet, might have had its span extended to 330 feet, and at that length sustain a load of 10,400 lbs.; and the second to a span of 660 feet, and sustain an applied load of 15,000 lbs. Such assertions, however, prove only—that he knows nothing about such things, practically.

As the strength of a beam is, usually, equal to its capacity to sustain the strains resulting from the applied load, I propose to show how the strains vary in different spans, by the following simple formula, in which the horizontal strains, at the middle of the length of the beam, in both the upper and lower chords, are represented by H. The strain at other points than the middle can be determined by a similar process, rightly applied; but showing exactly, how the strains vary at the middle, will be sufficient to determine the ques tion how the strength varies.

 $\frac{SL}{8D}$ =H: in which the span is represented by S; the uni form load by L; the depth by D; the multiplier of the depth by 8; and the horizontal strain in each of the chords by H. That is: Multiply the load by the span, divide the product by 8 times D, and the quotient will be equal to the horizontal strain. H.

The strain, resulting from a concentrated load applied to the middle of the beam, is obtained by the same formula, when L is taken as equal to that load or concentrated weight, and 4 is substituted for the multiplier 8.

And, by supposing one half of a uniform load to be located at or on the middle of the beam, the same result will be obtained, and require the use of fewer figures; and for a load actually concentrated at that point: by multiplying the concentrated load, or one half of a uniform load, by one fourth of the span, and dividing the product by the depth of the beam, it will also be obtained: for, in both cases, the quotient will be equal to the horizontal strain represented by H.

Thus: W×S÷D=H; in which W represents the weight or load; S, one fourth of the span; D, the depth of the beam: and H, the horizontal strain.

All of these formulæ produce the same result, and their perfect correctness is easily demonstrable, by analytical investigation, or by experimental tests.

And now, for the purpose of illustrating the fact: that in beams of various spans, having equal depths, the strains vary as the squares of their spans, but directly as their lengths, when their depths are so varied as to make them proportional to their spans: I submit the following simple application, of the process described, to beams of three differ ent lengths. The length of the first, 20; of the second, 40, and of the third 200 feet; and all having an equal depth of 2 feet. The span of the second being twice, and the third ten times as great as that of the first, their relations are as 1: 2, and as 1: 10. And as the square of one is equal to 1, of two, equal to 4, of ten, equal to 100, t is only necessary to multiply the strain of the first beam by 4 (the square of the difference between the spans of the first and the second beams) to ascertain whether the strains vary as the squares of their spans. If they do so vary, then the product will be equal to the strain on the second beam. And, by multiplying the strain on the first by 100 (the square of the difference between the spans of the first and third beams), then we shall have a product equal to the strain on the third beam,

Span, 20 feet; first beam,
$$\frac{8}{8} \cdot \frac{1}{20 \times 20,000} = 25,000 = H$$
.
Span, 40 feet; second beam, $\frac{40 \times 40,000}{8 \times 2} = 100,000 = H$.
Span, 200 feet; third beam, $\frac{200 \times 200,000}{8 \times 2} = 2,500,000 = H$.

By which it will be seen that the strain on the second beam is four times as great as that on the first; and on the third. 100 times as great as that of the first, the increase of the strains agreeing exactly with the squares of their differences (as 1:4: and as 1:100), or as the squares of their spans.

But that the strains will vary directly, as the length of the spans of the beams, when their depths are made proportional to their spans, can be demonstrated by making D, representing the depth of the beam, proportional to the length of span. would best answer all the requirements of a beam. The res Thus: In the three foregoing examples, 2 occupies the place self was, that when the beam was to ted, which was done in of D, because the depth of each beam is supposed to be 2 mustard; but, at the same time, a sedative action is perceived,

feet, which is equal to one tenth of the span of the first beam. Now, one tenth of the span of the second beam is equal to 4 feet. Hence, substituting 4 for the 2 (W), then H will become equal to 50,000; just one half its present value, and precisely twice as great as H of the first beam; which shows a direct correspondence between the strains and lengths of the two beams; and that the strain has not in this case increased in the ratio of the square of the length of the second beam to that of the first. Like results will follow by substituting 20 for the 2 in the third example, which is one tenth of that span. And the same may be said of all possible spans, invariably showing that when their depths are uniform, the strains will vary as the squares of their spans, when their depths are made proportional to their spans, then their strains will vary directly as the lengths of their spans. In practice, the weight of the beam must be considered as forming part of the load, B. SEVERSON, C.E.

Washington, D. C.

The Stink Bug.

MESSRS. EDITORS:—I beg leave to make a few remarks, on a notice published on page 162, in the current volume of the SCIENTIFIC AMERICAN, as one "more clearly devoted to entomological studies" than my very worthy friend, Mr. Thomas Meehan. I did not see the article contributed to the Academy of Natural Sciences in Philadelphia, but, from the description of "a singular habit in the common stink bug of gardens" here, I understand that he speaks of the common squash bug, Coreus tristis, but he calls it Reduvius novenarius of Say, which is the insect now known as the Tryonotus novenarius, Latr. The Reduvius serratus, properly Tryonotus serratus, is described by Kirby and Spence as the 'wheel-bug" of the West Indies, so named from the singular pro-thorax, circularly elevated and toothed like a cog-wheel. So far it agrees with our common species, and, for all I know may be the same; but it is not properly called the "stink bug," although an allied species. The collected turpentine, and other gummy exudations, not only from the "Pinus cembra," but from whatever source may yield the requisite material, is for use as a glue, by which the female attaches her eggs. She collects the viscid material, connects it to the end of an egg, and then glues this egg down; so, one egg alongside of another, until a patch of about fifty or one hundred of the eggs are in close proximity. These eggs are ollong, cylindrical, rounded beneath, and contracted and flaring out above the contraction, and appear like miniature sacks, filled and tied up. I observed the female, in the summer of 1862, to use the gum of a cherry tree, and plant a colony on a lath, under an arbor in my garden; and I watched their development (as written out for the Farm and Fireside, April, 1867).

My friend Anthony Iskey, while engaged at varnishing furniture in his vard, observed one of those insects, at stated intervals, come and appropriate drops of the copal varnish, and fly away with it; he thought that there must be more than one. He captured a specimen in the act, and brought the prisoner to me for a verdict, declaring that he was afraid of the thing-it being armed with a circular saw on its back.

Much of interest could be given on this subject, but I am already too lengthy. Suffice it to say, that the "important physiological discovery," to what purpose the insect appropriates the turpentine, is well understood by entomologists.

Yours, for the advance of science, J. STAUFFER.

Lancaster, Pa., March 9, 1871.

More about Hydrate of Chloral--A New Form for its Use as a Remedial Agent.

MESSRS. EDITORS:-Without quoting the various paragraphs devoted to the discussion of the new remedy, Hydrate of chloral, I can conclusively state that a summing up of the experience of a large majority of experimenters, as given to the public, goes far to produce a very strong feeling against its use as an anodyne, a sedative, or a hypnotic, from the evil effects it has occasioned, in many cases, where administered.

Although at present recognized as a valuable remedy by many, it is not probable that it will occupy the high position in our pharmacopæia that the enthusiastic praise, of a few individuals, seems to predict for its future.

Since the date of its addition to our list of medicines, an extensive trial of its properties and effects has been given to it; and as a result, I find, in a recent and reliable paragraph in a medical journal, a recommendation to give up its use altogether; also, any number of cases given in the current news items of the day, record a variety of ill effects resulting from its use.

As far as I have ascertained, or my experience goes, I find it has produced secondary effects of a somewhat serious nature. A gentleman, taking it as an opiate, says: "It is sure to give me a good night's sleep, but I am afraid it has caused the constant dull headache I am troubled with." A lady has found that it brought on an attack of bronchitis, which disappeared on her leaving off her nightly dose of solution o. chloral; another lady became dyspeptic, etc., etc.

Some months ago, when preparing a solution of the chloral, I held the stopper of the bottle containing it between my lips for a few moments. A small quantity of the crystals was sticking to it, and, on replacing the stopper, I found a red spot on my lower lip; this spot became quite sore, and continued so for several days. This fact led me to experiment with the chloral. The result is, I have found it to be one of the best, possibly, the best, suppurative agent known. According to the time it is left on the skin, it becomes a perfect rubefacient, irritant, suppurative, or even escharotic. · I have given it fair tests personally, and strongly recom-

mend its use; but externally only. When applied, the burning is precisely like that produced by a cataplasm of strong

prevent an excessive irritation of the skin. It does not blister, but the part the chloral has been applied to becomes exceedingly inflamed, and more or less swollen; and, according to the length of time of application, shows a merely reddened skin, or a suppuration of several weeks' duration.

I give you my mode of application: Take a piece of fresh adhesive plaster, of the size wanted, and crush fine, on its surface, with an ivory spatula, enough of the crystals of the chloral to powder the piece of adhesive plaster quite evenly; use the edge of the spatula to take off the chloral where it is more than a mere dust in thickness, but distribute evenly, leaving one third of an inch margin for adhesion; heat the back of the plaster for an instant only, and apply. Leave it on about half an hour as a rubefacient, six hours as an irritant. To produce suppuration, put the chloral on the plaster in larger quantities, and leave on from twenty-four to thirty-six hours; on its withdrawal, apply a stimulating salve, and afterwards heal with cerate. For an escharotic effect, apply the chloral, thickly spread, and, after twelve hours, repeat the application, if necessary.

It is surprisingly active as a suppurative, and, for this reason it will not be prudent to apply it to any part of the surface of the abdominal cuticle, as, in one case under my inspection, having been left on too long, it occasioned a deep ulceration that was difficult to heal.

In this new mode of use, the chloral is truly invaluable; it is easily applied, cleanly, and perfectly reliable. It is a firstclass derivative in facial neuralgia, earache, headache, and any affection of the eyes, a small plaster, of a half inch diameter, that can be hidden by the hair, being sufficiently active, if prepared with enough chloral, to irritate in a very short time. I earnestly recommend the above facts to the notice of the medical faculty.

When it is generally known that the hydrate of chloral, when used externally, can produce destructive effects as an irritant, no doubt greater hesitation will be felt to take it as a remedy within the human system. No person is desirous of making any use, internally, of croton oil, cantharides, or lunar caustic, excepting when prescribed in very minute doses; and the hydrate of chloral is only harmless when diluted to an almost inert extent, and given in small quanti-A. M. Lewis.

Harmony, Pa.

Artificial Roman and Egyptian Stones.

MESSRS. EDITORS:—I have had many inquiries from your scientific readers, in different States, relative to the manufacture of Roman and Egyptian stone, Roman stone sanitary tubes (coated inside and outside with glass), and culvert bricks, as found in the sewers of Pompeii.

As the majority of inquiries relate more especially to the latter article: as to what it is composed of, how it is made, and most especially, how it is burned; also, as to what is the best scientific mode of burning bricks generally; I will, with your permission, commence by informing the inquirers, that it is not so much the material of which the bricks are made, as the right composition of the ingredients, and the manner in which the burning is done, which make the bricks hard and imperishable in water. It can only be arrived at by an intense, regular, equalized high pitch of heat. This is one of the secrets or principles, which has so much puzzled the best practical clay workers of the present day. To it, both the Romans and Egyptians seem to have paid particular attention, and to it they appear to have attached the highest importance. For example, take the following composition for either stone of a rough character or waterproof bricks say two parts of a pretty good aluminous clay (common red brick clay will do, provided it be plastic, not loam), four parts of decomposed feldspar, and one of silica, decomposed quartz, or good sand, ground very fine, say in one of James Bogardus' (of New York) machines. This composition, tem pered in a common or ordinary "pug mill," allowed to age for about two days (the older the better), will mold very readily into any shape of brick or block required. This, burned at a high, regular, equalized pitch of heat, will form a close, hard, vitrified body of feldspathic character; and it will greedily take hold of the volatilization of salt, thrown into the retorts or eyes of the furnace or kiln, and becoms coated with glass, or salt glaze, through which coating, and hard, vitrified body, water cannot possibly penetrate. The quality of brick is the old Roman culvert brick, with which the ancient city of Pompeii was sewered, as found by late excavators; which said brick, on examination, was found to be nothing worse for being buried in the sewer over two thousand years.

For building purposes, this brick does not require to be glazed; and still it is imperishable in the atmosphere, being proof against change of temperature, and, consequently, may be said to be almost proof against the ravages of time.

Aye, you say, that is all very well, but how did the an cients burn this material at such a high, regular, equalized pitch of heat you mention? Wel', I will tell you: They build their furnace or kiln on principles (which the editors of this valuable journal are so worthily and energetically advocating), pure, simple, natural, and scientific. Although unacquainted with the manufacture of gas light (I am not aware of any account of their knowing of it), they most certainly had an eye to this very important fact, that the smoke, or crude carbureted hydrogen, arising from the fuel they used, was the very material which they required; and was therefore not allowed to escape, but was changed into flame; and the said flame was drawn, by very simple and scientific arrangement, through every portion of the furnace or kiln, on the natural principle, that where a vacuum is formed by

which somewhat neutralizes the smarting, while it does not by heat, so surely will the preparing heat rush to the vacuum formed. By which means double use was made of the heat, the smoke was consumed, and therefore not one half the fuel was required.

> This kind of furnace or kiln is now fast becoming the great European kiln for burning nearly all kinds of clay articles of a heavy commercial character, especially bricks, blocks, Roman stone sanitary tubes, coated inside and outside with salt glaze, and culvert bricks, for building large culverts, imperishable in water; also other rough heavy clay articles for city purposes, as well as fire-proof goods.

> In this kind of furnace a pitch of heat can be raised, if required, sufficient to melt iron or steel, each and every piece of ware, brick, or stone block being equally burned. It is the system of burning bricks or clay in this country which is so lamentably deficient, causing such fearful waste of fuel, and producing only masses of rubbish. For instance, take brick burning, with which you are, perhaps, most familiar. The American brick-burner, in the first place, builds his kiln, or rather clamp, irrespective of all scientific principles, of such out-of-the-way dimensions, especially hight, that he puts it out of the power of heat, even of flame, to reach the whole mass; and then, for sooth, as a general thing, applies heat without flame, in the shape of carbon or stone coal, melting the eyes of the clamp, in order to get the few courses above the eyes, which are his facing bricks, hard burned. The bricks above them he terms his 'salmon" bricks, but they are, in reality, generally nothing more or less than one complete mass of soft rubbish.

If, out of a clamp containing 100,000 bricks, he gets twenty or thirty per cent of facing bricks, he is doing remarkably well. Hence the high price of facing bricks in this country. Would he not do better, if each and every one of the 100,000 was a beautiful, hard-burned, facing brick, which would most certainly be the case, if he built his kiln on natural and scientific principles, adopting the Roman, Egyptian, or European mode of burning? Of course, if he wanted soit bricks, let him stop short with the fire. But he cannot possibly have bricks melted together, in masses, hard burned, soft burned, or his favorite "salmon" colored brick, ail in one kiln. He must content himself with each and every one alike. In fact, he cannot possibly produce the real Egyptian block-stone brick without a high, regular, equalized pitch of heat.

I have superintended the building of many of this kind of furnaces or kilns in different countries in Europe, and never failed. In fact, failing is out of the question. To fail would be to prove natural laws and scientific principles wrong. On my travels and explorations through "the Pines," in New Jersey, in this country, I built one for a gentleman, Captain Daniel, at Townsend, near Woodmansie, on the Raritan and Delaware Railroad, for the purpose of burning brick and Roman stone sanitary tubes; and another at May's Landing, New Jersey; and on my return from the Blue Ridge and Alleghany Mountains, during my stay in Lynchburg, I have just completed another for a gentleman, Mr. W. B. Snead, the principal builder and brickmaker in the city, for the especial purpose of burning stone, fire-proof, and red building bricks.

The kiln was built in a model form, in order to prove the principle. It was filled with fire-proof, red pressed building bricks, samples of Roman stone, and the like. It was worked by one man and a boy, burned off in about forty-eight hours, and consumed one fourth of a cord of wood per 1,000 bricks, with less than one half the usual manual labor. Out of the whole kiln, containing from 20,000 to 25,000, there is not one soft, cracked, or salmon brick to be seen. From top to bottom, end and side, and in the heart of the whole pile, the bricks present the same beautiful uniform appearance.

What is most surprising about this system of burning is, that the kiln, owing to its natural principles, is self-regulat ing, consumes its own smoke, requires very little fuel, does not require one half the labor, can either be worked with wood or coal, and, what is perhaps more accommodating, costs less, in the first outlay, to erect, than the clumsy, worthless, old-fashioned clamp still in use in most places. It can be so arranged as to burn from 20,000 to 100,000 hard well burned facing bricks per week, if required.

JOHN DIMELOW. Lynchburg, Va.

A Question in Physics.

MESSRS. EDITORS:-"W. P. T., of Ohio. Two teams of horses of equal strength, pulling against each other, by means of a rope, would create the same tension in the rope, as one of the teams, drawing against an immovable object." SCIENTIFIC AMERICAN, of March 18, 1871.

Three times have I read over the answer and as many times have I sighed over my school-boy and college derelictions, that have left me now so devoid of mathematical science that I cannot see how that problem can be so solved. Given a team—and I don't object to such gifts, if good-that will draw a tun-two teams of like force will draw no more. That's about it, isn't it? Either Homer has been nodding, or this is King Charles joke over

Suppose, for instance, that you call the rope itself an immovable object: some ropes are you know (see Davenport's "Reports on Knots"); and you put on one end a force working due north, and then put, on the other end, a similar force working due south; am I to understand and believe that there is no more tension applied to that rope than if there were only one force at work? Are not both teams doing to the rope exactly what they would do if one end only was immovable, and they were pulling together?

case, on true mathematical principle, to the man who keeps the atmospheric or damp air becoming rarefied and expelled my bank account! Now the simpleton thinks that I draw and is, most likely, the northernmost town on the globe.

enough to keep us in constant danger of a solution of the continuity between us. What would he think, if I should have my wife draw as much and as often as I do? Defend your answer, friend Scientific; there is a principle at the bottom; and that principle, when you shall have demonstrated and triumphantly vindicated its truth, I shall immediately apply to the science of banking. H. B.

[There is no need of mathematics to prove the truth of our answer to W. P. T. Let H. B. place two small pulleys, one at each end of a bench or table, and, connecting two cords of equal thickness and weight by a spring balance between the pulleys, hang the cords over the pulleys, and suspend a ten pound weight from each: he will find that the spring balance now indicates ten pounds. Now let him tie one of the cords fast, and leave the weight suspended from the other. The balance will indicate the same as before. Then let him suspend both weights, as in the first instance, and commence adding one pound weights to each of the first weights, and, for each pound added to each cord, he will find the scale indicates one pound more. We are sorry H. B. neglected his opportunities in youth, but that is not our fault, and we hope himself and spouse will continue to draw together, even though they should overdraw their bank ac count. It is getting too rare, of late, that married people "pull together," even at the purse. We venture to say that if H. B. draws no harder than his wife, at the cashier's desk, he will come out all right at the end of the year, and nothing will break. Let H. B. consult the old text-book he neglected at college, and he will find that action and reaction are equal, and always in opposite directions, and that one force can never act without an equal force acting against it. If he cannot comprehend this elementary truth, he may return to his bank book no worse for the attempt at improving his mind.-Eps.

Reciprocating Parts of Steam Engines.

MESSRS. EDITORS:—I wish to add, as a note to my criticism of Mr. Porter's paper, published in your issue of March 4th, that my statement, that the line, H, C, I, was not a straight line, but a curve, was made upon a misconception of what Mr. Porter has said, and is, therefore, not true. On the contrary, assuming that the velocity of the crank is uniform, and that the points on the line of centers, from which the ordinates are drawn, correspond with the co-sines of the angles for which the ordinates are calculated, the ordinates do represent the velocities imparted to the piston, at those points; and the line, HCI, is, at least, practically, a straight

The exception I take to Mr. Porter's conclusion is, however, not affected by this admission, and is briefly this: That the momentum of the reciprocating parts is totally expended when the crank pin crosses the dead centers; and hence, the reciprocating parts can in no way contribute toward carrying the crank through those points, except by imparting, in their approach to the dead centers, their momentum to a balance wheel. Whereas, Mr. Porter affirms that ' the crank will pass the centers under the strain of the centrifugal force of the reciprocating parts.'

J. E. HENDRICKS.

LEECHES.—The universal use of leeches in surgery gives a great importance to their propagation, in the few places where they are raised. They are natives of England, Spain, Germany, and France, and it is in the latter country that they are made an object of cultivation. On the Landes, near Bordeaux, they are bred by hundreds of thousands, the wasted forms of moribund cattle being put into the marshes to supply them with nourishment. A cow is used by preference for this purpose, as, when the poor wretch is drained of her blood, she can be driven to a meadow where there is good feed, and will rapidly recover to furnish a fresh supply; whereas horses and asses sink under the attacks. The inhabitants of the country round the beautiful bay of Arcachon follow this trade largely, and send as many as 1,500,000 leeches to Bordeaux in a year.

CHEAP LECTURES FOR THE PEOPLE.—A series of lectures to working men is announced in London, to which the charge for admission is two cents. The object in making a charge is, no doubt, to secure the progress of the business of the evening, without interruption by noisy idlers and street Arabs, who are always attracted by the words "admission free." But the feature of this series is the names of the lecturers. Professors Huxley, Huggins, and Roscoe, are among those advertised for the first series; and the desire to benefit their less fortunate fellow-citizens may be credited to these gentlemen in the largest manner. The best wishes for the success of so generous and sensible a movement, will be accorded by our readers in both hemispheres.

SAFETY RAILWAY AXLE.—Wm. B. Coates, of Philadelphia, writes to us that he has perfected and secured an invention, simple and reliable, for indicating, by an alarm, when a car axle breaks, and supporting it with safety to the passengers, until repaired. His device operates, by pressure of friction, an alarm, the instant the axle is broken; and also brings into action an apparatus which supports the broken parts.

THE ARCTIC TELEGRAPH.—One of our arctic subscribers, Mr. J. H. Tjorswaag, of Flekkefjord, Norway, informs us that in the latter part of the past year, telegraph stations were opened for public use at the small towns of Vardoe and Vadsoe, on the coast of the Arctic ocean, thereby completing I wish I could believe you were right. Wouldn't I put the the system of telegraph wires over the entire kingdom. Vardoe is situated on the northeastern extremity of Norway,

Improved Spring Bed Bottom.

A great deal of inventive talent has been employed in the improvement of beds. When we reflect, that on the average nearly or quite one third of the life of mankind is spent in bed, it is not strange that there should be a desire to perfect this most important article of domestic furniture. Every year brings forth a variety of new improvements designed to make the bed more luxurious, convenient, or durable, and most of the improvements find market, as the tastes, opinions, and means of people vary, so that inventors are encouraged to introduce any new device having a fair share of practical

Our engraving illustrates a new method of supporting spring bed bottoms, which is cheap, durable, cleanly, and easily made by any ordinary workman in wood, and which, being itself a spring, adds to the elasticity and comfort of the bed.

In the engraving, some of the slats are shown removed. the better to exhibit the manner of attaching the springs to the side rails of the bedstead.

A, is one of the springs, preferably made of strong elastic wood, such as ash, hickory, etc. It is attached to the side rail by screws, as shown, and tapers each way from the point of attachment to the

The springs support at their extremities crossbars, B.which in turn support the bed bottom as shown. The springs are fastened to the side rails nearer to the head than the foot of the bed, so that they may support the greater weight thrown on their upper sections.

Patented May 17, 1870. The right for the New England States has been sold, but territory may be had in

or Post-office Box 5,710, New York city-

Improved Elastic Car Wheel,

For a long time the ingenuity of inventors has been taxed to devise a car wheel having a certain measure of elasticity with sufficient rigidity. The ultimate advantage sought through the employment of such wheels, was the reduction of the shock caused by the impact of solid wheels upon the rails, from which result, in a great measure, the wear and tear of both rolling stock and permanent way. For to the continued and violent vibration caused by this shock, is attributed the crystallization of both axles and rails, their consequent loss of strength, and increased liability to break under the strains to which they are subjected. The reduction of

Fig. 1.

shock also results in the easier carriage, and lessening of the noise of the wheels, adding greatly to the comfort of passengers.

In the attempts hitherto made to secure elasticity by making some part of the wheel of elastic material, vertical elasticity has been secured. Wood used for this purpose, however, being itself a sonorous material, does not deaden the sound of the wheels so much as rubber, and also yields less than rubber under shocks.

The wheel illustrated herewith is constructed with rub ber springs, as hereinafter described, and secures, in addition to vertical elasticity, a certain measure of lateral elasticity not attained in other wheels of its class. Its construction in no way interferes


not increase their cost so that they cannot compete with wheels now in market. Railroad men are well aware of the advantages to be secured by a wheel of this class, from which the objections hitherto met with in practice are eliminated. It is claimed by the parties interested in the manufacture of this wheel, that it is free from every such objection, and that it is now in use on the Morris and Essex Railroad, in New Jersey, giving excellent satisfaction.

The construction shown in Figs. 1 and 2 is extremely simple. Fig. 1 is a section through the center of the wheel, and Fig. 2 an elevation of the wheel with one of the side plates removed.

A, Figs. 1 and 2, is a flanged center piece, having something like the form of a four-rayed star, with the points rounded off. B, Figs. 1 and 2, is the exterior portion of the wheel,

separated from the center piece, A, by the cylindrical rubber springs, C. A side plate, D, Fig. 1, is pressed on to the axle, E, simultaneously with A, after having been made to assume its proper position by bolts, F, passing through A and D. When thus bolted, it, together with the center piece, A, compresses rubber rings, G, Figs. 1 and 2, let into grooves formed in the exterior part of the wheel, B, and also compresses longitudinally the series of cylindrical rubber springs, C. The result is a wheel, elastic vertically and laterally.

The bolts, F, are only necessary to hold the parts in adjustment while the wheel is pressed on the axle in the usual are too weak to make glue or size, they are economically used way. They sustain no strain in use. Fig 3 shows the wheel




PATENT SPRING BED BOTTOM,

Nov. 15, 1869. For further information apply to Israel D. Condit, 30 Vesey street, New York.

Manufacture of Glue.

Common glue is a most useful and important substance. It has been known and used, from time immemorial, for cementing pieces of wood together, and for many other purposes, and is still extensively used in every country. It is generally made from ears of oxen and calves, the parings of the hides, skins, &c. The parings of ox and other thick hides are the strongest, and make about 45 per cent. of glue. The tendons and other like parts of animals make glue, but it is not so strong as that made from hides. Animal skin in every form can be made into glue. The cuttings and parings of



HUNT'S ELASTIC CAR WHEEL

with the pressing on of the wheels to the axles, and does | hides are first macerated, in milk of lime, in pits and vats, | insane for four years, and was approaching her death by con and the liquor is renewed two or three times in the course of two weeks. They are then taken out, with the lime adhering to them, and washed in water in baskets, and are then placed on hurdles to dry. When exposed to the air, whatever lime remains on them is converted into chalk, by absorbing carbonic acid gas from the air. A small portion of chalk will not be injurious for the after processes, although the quick lime would. The next process is the extraction of the gelatine or glue from the pieces of skin, etc., so treated. For this purpose they are placed in a large bag, or rather net, made of thick cord, spread open within a large caldron. A iight framing within the caldron prevents the bag from sticking to its sides. The water of the caldron is then gradually heated up to boiling point, and as the prepared skins in the net gradually melt and mingle with the water, more

are placed in the net, and they are frequently stirred up and pressed with poles. The condition of the caldron is tested occasionally by taking out some of the liquor and setting it aside to cool in a glass. When a clear mass of jelly is pro duced by the boiling, it is judged to be sufficient; the mouth of the net is then closed with its cord, and it is raised or hoist ed above the caldron over a roller and left to drain. The liquor of the caldron, if not strong enough to make glue, may be further concentrated by boiling. The contents of the net are boiled a second time to make size, and when the solutions instead of fresh water. The gelatine liquid of the glue cald

> rons are drawn off into a vessel called a "settling back," which is surrounded with warm water, and the temperature is kept up for about five hours to maintain it in the liquid state until the solid im purities settle to the bottom. The clear liquor is then drawn off into wooden coolers, which are about six feet wide and two feet deep; here it becomes a firm jelly, which is cut out in square cakes with a spade; these are deposited in a wooden box with slits in it, through which a brass wire, attached to a bow, is drawn to cut the glue into thin slices. These are placed on nets stretched on wooden frames, and placed in long lattice sheds, where they are exposed to the air to dry. They are frequently turned and carefully watched until they are about two thirds dry, when they are removed to a room, and they are there left to dry still further, and then they are finally dried in a warm room. The drying of the glue is an operation which requires great care and attention.

> ${\bf Good\ glue\ contains\ no\ specks}$ but is transparent and clear when held up to the light. The

other States by addressing W. B. Willard, 46 Broad street, as completed and placed on the axle ready for use. Patented amber colored glue is the best kind for cabinet makers, not the black kind as some suppose. 'The best glue swells without melting when immersed in cold water, and renews its former size on drying.

The best method of softening and dissolving glue for use is first to immerse it, in small pieces, for about twelve hours in cold water, then set it over a fire and gradually raise its temperature until it is all dissolved.

Fine white glue is made from careful selections of white, clean skin parings; these may be bleached in a degree by immersing them in a weak milk of chloride of lime instead of one of simple lime.

Size for stiffening straw and leghorn hats is made of clippings of parchment and fine white sheepskin, dissolved in boiling water. White glue is employed in the stiffening of

silks and other fabrics which are re-dyed and re-dressed.

If glue which has been steeped in cold water until it has swelled, be then immersed in linseed oil and heated, it dissolves, and forms a glue of greater tenacity, which, when dry, resists damp. Glue is employed for making molds for for castings in wax and plaster of Paris, Mixed with molasses, it forms the ink rollers of the book printer.—Cabinet

Hydrate of Chloral.

The controversy as to the danger in use, and subsequent deleterious effects, of this popular hypnotic, still goes on. A new use of the drug, however, is reported by Dr. A. H. Kunst, of Weston Hospital for the Insane, West Va. A patent, 28 years old, had been

sumption, when she was seized by convulsions. Dr. Kunst, after she had three seizures, injected three grains of hydrate of chloral, with a hypodermic syringe, into her arm. There was an almost instantaneous relaxation of the contracted muscles, which, however, was followed, in half an hour, by another paroxysm. The application of hypodermic injection was repeated, and the trouble then rapidly and entirely sub-

The safe use of the new medicine will no doubt, be found ultimately in its combination with some diluent, so that its undoubted tendency to coagulate the blood may be neutralized, while its valuable sedative properties are preserved.

FROZEN potatoes can be cured by soaking in water for three days, before cooking.

Scientific American.

MUNN & CO., Editors and Proprietors.

PUBLISHED WEEKLY AT

NO. 37 PARK ROW (PARK BUILDING), NEW YORK.

O. D. MUNN.

S. H. WALES.

A. E. BEACH.

TF" The American News Co.," Agents, 121 Nassau street, New York.

FF" The New York News Co.," 8 Spruce street, New York.

FF Messrs. Sampson Low, Son & Marston, Crown Building, 185 Fleet

street, Trubner & Co., 60 Paternoster Row, and Gordon & Gotch, 121 Hol
born Hill, London, are the Agents to receive European subscriptions. Or
ders sent to them will be promptly attended to.

VOL. XXIV., NO. 13 . . . [New Series.] Twenty-sixth Year

NEW YORK, SATURDAY, MARCH 25, 1871.

Contents:

(Illustrated articles are marked with an asterisk.)

*Improvement in Heavy Ordnance 191 Leeches	197
Conducting Wires for Military Tel Chean Lectures for the People	197
Conducting Wires for Military Tel Cheap Lectures for the People Conducting Wires for Military Tel Cheap Lectures for the People Safety Railway Axle	197
The Condensed Milk Manufacture192 The Arctic Telegraph	197
Electrotyny 192 *Improved Spring Red Bottom.	198
Electrotypy	198
A New Brass	198
Dyers' Recipes 193 Hydrate of Choral	198
Sundry Notes on Illuminating Gas. 193 Railway Transit for New York	199
Family Reading	100
Nature of Different Gums	199
The Compact Plant	200
The Compass Plant 193 Use of Microscope. Enameled Writing Surfaces 193 Human Mind and Human Hand 1	
4The Flight of Bide 101 Wood Counciling	200
Unwhologome Canding 194 Cost of Withrin Now York site	200
*The Flight of Birds 194 Wood Carpeting Unwholesome Candies 194 Cost of Water in New York city. Coal Slack 194 Nature and Manufacture of Cha.	200
*Spring Steps for Stairways195 coal	900
*Applied to Starways	200
*Archivald's Improved Spoke Solar Eclipse So	901
Novel Water Pipe Protector 195 New Books and Publications	201
*Turprovement in Enveropes	201
Bing Flunger for Cytharical Answers to Correspondents	201
Popular A Chindren 196 Uncont American and Panelon D.	201
Turning Plunger for Cylindrical Ring Beans and Girders The Stink Bug Th	at -
More than 17 days of Chlorel 106 Inventions Batented in Name of	202
Antifold Description of Chiefal190 Inventions Fatented in England	Dy
Artificial Roman and Egyptian Americans	205
Applications for the Extension	01
Stones 197 Applications for the Extension A Question in Physics 197 Latents List of Patents List of Patents	200
Reciprocating Parts of Steam En- List of Patents	203
gines197	

RAILWAY TRANSIT FOR NEW YORK.

Those who have studied the progress of the question of cheap and rapid railway transit through the length of the narrow island which supports the city of New York, have long since seen that the viaduct plan had a better chance than others, for the simple reason that improvement in immediate surface travel being impracticable, and underground transit not likely to disturb the value of property along the route to so great an extent, the first-named plan afforded the best opportunities to be turned into a "job" profiable to those who have got possession of the city government. This opinion has been verified by the action of the State Legislature this winter. A bill has just beeu introduced by Senator Genet for the construction of such a railway, and as there is considerable probability that it will pass, its main features are of general interest. They are as follows:

It first names, as the Viaduct Railway Company (said corporation to continue for one hundred years), the following gentlemen: Peter B. Sweeny, William M. Tweed, Jr., Hugh Smith, Richard B. Connolly, Forbes Holland, Sheppard F. Knapp, John S. Serrell, Leopold Eidlitz, James S. Burnett, William R. Travers, George A. Osgood, Peter Cooper, Alexander T. Stewart, James G. Bennett, Jr., Simon B. Chittenden Wilson G. Hunt, John T. Agnew, Henry Hilton, John McB. Davidson, Aaron J. Vanderpool, Marc Eidlitz, William A. Booth, Manton Marble, John Taylor Johnston, Oswald Ottendorfer, Richard Schell, William Butler Duncan, William R. Martin, Horace Greeley, Charles A. Dana, James Turner, Walter Shanly, Edward B. Wesley, Terence Farley, Henry Smith, William Turnbull, George M. Van Nort, Edward K. Willard, James M. Sweeny, Edward H. Tracy, Gustave Herter, William T. Blodgett, Bernard Kelly, Henry N. Smith, and Walter Leonard.

The second section provides for the election of the directors, and the manner of their election, and the conduct of the future elections of the company.

The third section defines the powers and privileges of the company, which are those generally given to such corporations, by the act of 1850, except so far as the provisions of that law are modified by, or conflict with, subsequent provisions of the bill.

The fourth section defines the route, which is to "follow, as near as possible, a route commencing at or near to Chambers street, between Broadway and Chatham street, and running from thence northwardly, through the blocks and across the streets between Broadway and Chatham street and the Bowery, to or near to Houston street or Bleecker street, and from thence with one branch of said viaduct and railway diverging easterly through the blocks and across the streets to and across the Bowery, in the vicinity of Bond street or Great Jones street, and from thence passing northeasterly through the blocks and across the streets, roads, or avenues between the Third avenue and the East River; and also with another branch of said viaduct and railway diverging westerly from the first-mentioned line from Houston street or Bleecker street, and running through the blocks and across the streets to and across Broadway, near Houston and Bleecker streets, thence running westerly through the blocks and across the streets to and across Carmine street or the Sixth avenue, and from thence, through the blocks and across the streets, roads, or avenues west of the Sixth avenue and west of Central Park, to the Harlem River or Spuyten Duyvil

The fifth section confers the power to enter upon and cross such property as may lie in the route above defined.

The sixth section provides for the securing of title to such cost of generating it is another.

property as will be needed in the construction of the road, substantially in the usual manner of so doing under existing acts.

The seventh section prohibits the obstruction of existing horse railways during the construction of the proposed Viaduct Railway.

The eighth section is the usual clause prohibiting the use of the road for other than the purposes for which it is to be constructed.

The ninth section establishes the maximum fares as fifteen cents between Chambers street and Harlem River, and twenty cents between Chambers street and King's Bridge, for each passenger, and requires the company to run, with each train starting between six o'clock and eight o'clock in the morning, two special cars for the accommodation of artisans going to and from their work, limiting the fare in the cars to not more than five cents, and requiring the company to provide room in each special car for forty-eight passengers. Strange to say, the bill, as printed in the published reports, makes no provision for the running of special cars in the evening, when artisans are returning from work.

The tenth section requires \$8,000,000 of the capital stock to be subscribed before the work is commenced, and also requires that this sum shall be obtained and the work commenced within one year from the passage of the act. It further requires the completion of the road to Forty-second street within three years, and its completion to Harlem within five years.

The eleventh section specifies the manner of obtaining subscriptions for stock.

The twelfth section constitutes the Governor of the State of New York, the Mayor of the city of New York, and the Commissioners of Public Works in New York city, a Commission, to whom plans, specifications, etc, must be submitted before the commencement of the work. This section also empowers the company to construct similar railways and branches in any part of the city, or into and in the county of Westchester, and to operate them under the general provisions of the act.

The thirteenth section authorizes the company to keep separate books of account for each of these additional branches or roads, in order that the interests of shareholders may be equalized and the profits equitably adjusted.

The New York public at large, so long sufferers for want of proper transit facilities, will hail with joy almost any means whereby they may be emancipated from their present discomforts, even if presented to them in questionable shape. The opposition of the bill will come from property holders along the proposed line, and from the promoters of other schemes. The men who back this scheme are men who cannot be played with, and any opposition which can defeat what they undertake, must be one of no ordinary strength.

No plan can be devised that will not meet with opposition. The matter has been too long neglected. It ought to have been attended to thirty years ago. Then property would have been adjusted to whatever plan had been put into operation, and far less sacrifice of personal interest would have been required.

We have always favored tunnel transit, as being less likely to disturb values of real estate, and for other reasons familiar to our readers, but we are prepared to accept and support any reasonable plan that seems adequate to the requirements of the case. Unless a beginning of some kind is speedily made, the interests of New York will be permanently injured, and perhaps the true solution of the transit problem can only be reached by experiment.

RATING OF BOILERS.

We are informed that a committee has been appointed by the Franklin Institute to take into consideration the subject of a standard rating for the horse power of boilers. We have advocated a standard rating for steam engines, and see no goodreason why a standard cannot be adopted also for boilers: but, if we are correctly informed, the committee referred to is entertaining a proposition which cannot be adopted as a general standard, and which seems too absurd to be adopted by any scientific association. The proposition, as we learn, is to make a cubic foot of water evaporated per hour from 60°, at half the working pressure of the boiler, with an allowance of 8 lbs. of anthracite coal per cubic foot of water evaporated, the standard unit of boiler power. That is, the H. P. shall be computed by multiplying the total evaporation in cubic feet per hour by 8, and dividing the product by the amount of coal consumed in the evaporation of a cubic foot of water. Thus, a boiler evaporating 100 cubic feet per hour, with a consumption of 800 lbs. of anthracite coal, would be rated at 100-H. P. One evaporating 100 cubic feet, with a consumption of 1,000 lbs. of coal would rate as 80-H. P e.g. (H. P.= $\frac{100 \times 8}{10}$ =80). One evaporating 100 cubic feet per hour,

with a consumption of 500 lbs. of coal, would rate at 160-H.P. $\frac{100 \times 8}{160}$

Such a proposition as this will never be accepted by engineers at large. If the steam in the above examples be generated under equal pressures in each case, the real power developed will be the same in each, though the nominal power, on the plan proposed, would be twice as great, on paper, in the fourth example as in the second.

Such a fiction is neither necessary nor tolerable for one moment to common-sense. The real power of the boiler is its evaporative power, and this has nothing to do with the waste of fuel in its furnace. The question of economy and effective power should be keptas distinct in rating boilers as in rating engines. The amount of power is one thing, the cost of generating it is another.

We therefore propose that, in rating boilers, the number of cubic feet of water, at 60°, they can convert per hour, into steam at 212°, be still, as heretofore, the accepted rating for the horse power of boilers, and that the standard for economy of fuel be fixed by itself at 8 lbs., if that figure be considered most convenient, and as the unit of economy. A boiler consuming 10 lbs. of coal per cubic foot evaporated, would then be rated and marked 1.25; one consuming 6 lbs. per cubic foot evaporated, would be marked 0.75, etc. The number 10 would, however, be far more convenient as a standard, as the conversion into percentages could be much more readily performed from that basis

We have implied that a cubic foot of water evaporated is considered the standard for the H. P. of boilers. This is, perhaps, too broad a statement. Many makers have been in the habit of computing the effective horse-power of their boilers from the basis of steam consumption in engines of the most modern and improved types, in which steam is used expansively, and in the most perfect manner known to engineers. A boiler supplying such an engine of course will appear to be doing better than when supplying an engine of inferior type. Another clause must therefore be added to the H. P. rating; namely, that the cubic foot evaporation per hour shall be considered a horse power when used non-expansively, and this would be very nearly accurate, as is quite unnecessary to state to engineers.

In short, the rating unit for both boilers and engines should be fixed to mean steam used non-expansively, and the gain, from using the steam expansively, denoted as percentage in decimal notation. If accurate rating be desirable—and we so believe it—it should be done in the most simple and clear manner. The mixing up of the effective power with the expense of fuel, will obscure the rating, without any practical benefit whatever.

THALLIUM, ITS PROPERTIES AND USES,

A few years ago, a metal was found in the slimy deposits of sulphuric acid chambers, to which, owing to the green color it imparted to flame, and a green line produced by it on the spectrum, the name of thallium was assigned, by its discoverer, Crookes. It has since been detected in a number of ores, and its compounds have been thoroughly studied.

It may be of interest to know how to prepare the metal from its ores. Dissolve the ore in aqua regia, dilute, filter, evaporate the filtrate with sulphuric acid to a sirupy consistence, dilute once more, and collect the sulphate of lead on a filter, and, to the filtrate, add carbonate of soda in slight excess, then add an excess of cyanide of potassium, warm, filter off the precipitate of lead and bismuth, and precipitate the thallium from the cyanide of potassium solution by sulphuretted hydrogen. If cadmium and mercury be present they will also be precipitated, but not copper antimony, or arsenic. The cadmium can be extracted from the sulphuretted hydrogen precipitate by sulphuric acid, and the thallium can be separated from the mercury by hot dilute nitric acid. This solution must be evaporated, and the thallium precipitated as a dark brown powder, by metallic zinc. The spongy mass can be fused to an ingot in a current of hydrogen gas.

The metal is tin white, brilliant, malleable, and, after the metals of the alkalies, the softest metal: so soft that it can scratched by lead or the finger nail, and leaves a mark on paper. It is not very ductile, but easily pressed, and fuses at 554° Fah. It is volatile at a red heat, colors the gas or alcohol flame an intense green; and it is said that one-millionth of a grain will give a green line on the spectrum. Its specific gravity is 11.9.

Thallium is easily soluble in nitric and sulphuric acids, and in aqua regia, but not readily in hydrochloric acid, as the coating of chloride protects it from attack.

The metal becomes readily coated, in the air or water, with a white oxide or carbonate. It can be best preserved in glycerin or distilled water. It can be distilled at a red heat, and evolves, at a little above its melting point, brown vapors. Heated in the air, it closely resembles lead: and silver can be extracted from it by cupellation, in the same way as lead. When the metal is burned, it yields a brown suboxide, soluble in water; this oxide yields an alum, with sulphate of alumina. Thallium is thrown down by metallic zinc in the form of sponge, and it precipitates, from solutions, copper, gold, silver, mercury, and lead.

The soluble salts of thallium are more poisonous than arsenic, or corrosive sublimate. It stops digestion, produces nausea, violent vomiting, and colic. Rubbed into the skin, it produces similar symptoms; and hence the metal cannot be handled with impunity. Albumen does not affect the salts, and they do not possess antiseptic properties. The question whether thallium should be classed with lead or the alkalies, is still a matter of dispute with chemists. Some of the alloys have been studied. In the proportion of five to twenty-five per cent with magnesium, the alloy can be drawn into wires; and it is much more malleable than magnesium. In burning this alloy, the white magnesium flame entirely masks the green thallium color. Mercury amalgamates with it directly.

Alloys have been made with antimony, lead, cadmium, magnesium, aluminum, potassium, sodium, tin, zinc, and bismuth; but none of them possess any remarkable properties.

The chief practical application of the salts of thallium is as follows: The oxide, carbonate, and sulphate, substituted for potash, impart a higher dispersive power to glass than lead does, and suggest its use for optical purposes and artificial jewels. The green color, being more chromatic, adapts it to lighthouse signals. A magnificent green fire can be prepared by mixing eight parts chlorate of thallium, two parts calomel, and one part rosin. The chloride of thallium and the sulphate have been prescribed, in doses of one-fifth grain, for acute rheumatism. The oxide is turned brown by ezone;

and test papers, immersed in it, have been prepared for the vas, the sculptor's model, the architect's drawing paper, or detection of ozone in the atmosphere. The place in which to look for thallium is in most pyritous ores, in sulphuric acid in the score of the musician. Whatever the hand does, it chambers, and in the flue deposits of metallurgical works.

THE USE OF THE MICROSCOPE IN THE STUDY OF ROCKS.

Of late years, the microscope has been applied to the study of the minute structure of rocks, and many new and import ant deductions have been published as the results of these investigations. The greenstone and trap, of which we have such enormous quantities in New England, on the Palisades of the Hudson, in the Blue Ridge and Rocky Mountains, has especially been subjected to a close scrutiny; and as we use the trap block pavement to a large extent in New York city, it may be interesting to obtain a closer acquaintance with its composition. The particular vicinity of trap, occurring at Hoboken, and used on our streets, is called diorite, meaning "a clear distinction," because it contains feldspar and hornblade; and is thus easily distinguished from another variety called dolerite, meaning "deceptive," which is chiefly feidspar and augite.

It is known to all of us that, in proportion as the trap wears off it becomes slippery; the reason for this is, that the constituent minerals contain something like soapstone, and there is a species of lather formed on the surface as this magnesian mineral wears away.

The common notion regarding the structure of basalt rocks has hitherto been that, down to its minutest particles, basalt is a crystalline rock, that its individual microscopic ingredients mutually impinge on each other, and that the difference between the structure, for example, of granite and basalt consists in little more than in the varying relative size of their component minerals. The microscope has revealed that this notion is erroneous. Professor Zirkel has found that a cement exists between the crystals, sometimes glassy, sometimes granular, which appears to be the residuum of the original magma, out of which the recognizable minerals of the rock crystallized. His observations go to furnish new proof of the igneous origin of trap.

It appears that, by means of the microscope, different varieties of rock can be readily distinguished. Rocks which, to all outward appearance are simple, can be resolved by microscopic examination into as many as four distinct minerals; and this affords a ready method for the analysis of minerals. It is possible, by microscopical examination with polarized light, to distinguish augite and hornblende, even when minutely diffused through a rock. We can also determine whether rocks contain fossils, or are absolutely azoic, by the use of the same instrument. It is thus that the microscope has a lic, as its beauty and other intrinsic merits become known. new and important application.

THE HUMAN MIND AND THE HUMAN HAND.

The human foot is far superior as a mechanical instrument, for general purposes, to the paws or feet of any animal, except those of apes and monkeys. The human hand has, however, peculiarities of construction which render it one of the most wonderful pieces of mechanism in existence, and capable of being applied to a greater variety of uses than any other machine, whether natural or artificial. It is, how ever, not of the anatomy of the hand that we would speak The celebrated surgeon, Bell, found it easy to write a large volume upon the human hand. Surely we would be rash to attempt an elaborate discussion of such a fertile subject in a single article. Our intention is merely to notice the mutual dependence of the human mind and the human hand upon each other, and to point out the fact, overlooked by most people, that without his perfect hand, man could never have taken the rank he now enjoys as the mental superior of all other animals.

It is an admitted fact that the human intellect has increased in power, as it has increased in knowledge, by civilization. Today there may be found savage races of men whose intelligence is not very far above that of our domestic dog, or of the wild apes. But now, were it possible to take any one of these races, and transform their hands and feet into such imperfect paws as those possessed by the dog, and then isolate this species from all other races, in some situation where coarse food could be obtained sufficient to sustain life, who can believe that such a race of beings would ever make a single advance towards civilization?

The chief of all the elements of human progress is written language. By its aid we are enabled to accumulate know ledge, and to concentrate, so to speak, in the present, wisdom acquired in the past. It is absolutely impossible to accomone who wishes to gain an adequate idea of the relative library, and, wandering through its alcoves, judge what manner of man he would be who could carry in his mind the facts recorded in the books of a single department, not to speak of the entire collection. And could we suppose such a prodigy possible, how limited would his power be in oral instruction compared to that which books possess, reaching as they do, generation after generation of readers!

But written language and books and libraries would never have existed without the human hand. We are apt to consider spoken language as the principal and most important avenue through which ideas are communicated. It is the principal avenue, but, considered with reference to human progress, it is not the most important. The highest conceptions in art, science, and philosophy, find expression in written language through the hand. This language is not necessarily that by which ordinary ideas are conveyed. It may be a language of color or form, or both, on the painter's can- viz.: chalk, cheese, flour, starch, gum, sugar, dextrine, borax, and an honest man.

the 'machinist's handiwork. It may be a language of sound speaks a language which is a clear index to the thought which guides it, whether its work be rude or refined.

But the hand is not only an avenue of expression; it is one of the doors through which we obtain a very large propor tion of our objective knowledge. In fact, it is the vehicle, so to speak, which brings objects within the reach of the other organs of sense, while it is capable of determining much unaided by any other organ. More than this, the hand has been able to supplement the powers of other organs by the construction of instruments which greatly enlarge the scope of natural sensation.

The eye has discovered much, but these discoveries have been made possible, by the microscope, the telescope, and the spectroscope, which only the human hand could construct. The human ear has explored the mysteries of sound, but only through the help of the monochord, the siren, and other instruments which the hand provided.

We see, then, that the hand is the chief executive of the mind. When the mind wants to call anything to the aid of any of the senses, the order is issued through the hand, which forthwith summons and coerces the brute forces of nature into obedience. Through its energy crude materials are subjected to battering, to grinding, to fiery heat, and finally are compelled to assume the required forms, and take their place in the army of implements and instruments by which the mind forces its way deeper and deeper into nature's labyrinth of wonders. When the mind wants to express its conceptions, the hand is its ready servant, to write, to print, to paint, to carve.

There is another point connected with this view of the in timate mutual dependence of mind and hand, namely, that the mind of one may direct the hands of others, and vice versa; so that skilled minds may always find skilled hands, and skilled hands may not lack for skilled minds, though both may not be possessed by the same person. The greatest works are accomplished through such associations of mental with manual skill. Surely, then, the skilled hand is entitled to a place of honor with the skilled mind. Neither can do without the other, and human progress cannot dispense with either.

WOOD CARPETING.

The above is the name of a new article of manufacture sold by the National Wood Manufacturing Company, at their establishment, 480 Broadway, New York. It is an entirely unique production, and is rapidly gaining favor with the pub-

The article has steadily increased in sale since it was first introduced, and its manufacture bids fair to become a prominent industry.

The fabric is made of slats or more ornamental shapes, glued or cemented upon a cloth backing. The slats or strips of wood are of different colors, and are arranged to produce all the effects of tesselated floors, mosaic work, etc., and being about one fourth of an inch in thickness, they will wear many years. They are finished in oil, and fit together so tightly that the joints are as perfect as those in inlaid work. The surface thus produced can therefore be scrubbed, washed, and oiled, when needed, precisely like other floors made of ornamental woods, which floors they resemble in all respects, when laid.

A great many patterns were shown us, on a recent visit to the establishment where these carpets are sold; and there seems no limit to the variety which may be produced. The articles, after manufacture, can be rolled up, like ordinary carpeting, and are so packed for transportation. They can be fitted, in any style of pattern, to any sized room, and are admirable for dining rooms, bath rooms, halls, etc., having the same appearance as inlaid or tesselated floors, but costing far less.

The slats are cut by sawing, and are so free from saw marks as to obviate the necessity of either planing or sandpapering. As specimens of fine sawing, we have never seen anything to equal them. We supposed they had been dressed by planing them, until informed to the contrary. It is evident the company has some one in its employ who knows how to file, set, and run a saw.

COST OF WATER IN NEW YORK CITY.

water; and since the proposed increase of the water supply, mon use. e may expect a proportionate addition to the cost of plish this through the medium of spoken language. Let any pure article; but it is not to pure Croton water that we refer in our heading. We have in our minds the price we pay for power of written and spoken language, visit some great water under the name of milk. The Board of Health has recently been investigating this matter; and the accomplished chemist of that body has been busy testing and analyzing specimens taken from milk trains, as they arrive, also from retail dealers; and the results will be embodied in a report, similar to the one with which we were favored last year.

> Professor Chandler estimates that for every three quarts of milk, there is added one quart of water; and, as the annual consumption of milk in New York city and vicinity, is 120,000,000 quarts, 40,000,000 quarts of water are used to dilute it, which, at ten cents per quart, amounts to the snug sum of \$4,030,000 annually, paid by our citizens for water. Few people can afford to drink water at that rate, and if they take to something stronger, they can plead extenuating cir-

sheeps' brains, carbonate of soda, gypsum, or clay. appears to be the main stay of the dishonest dealer.

ON THE NATURE AND MANUFACTURE OF CHARCOAL

When wood is exposed to a high temperature, while protected from the action of the air, it gives off various fixed gases, a good deal of water, several acids, and some tar. This is the result of what is called "dry distillation," and, if carried on with rapidity, yields about fourteen per cent of the weight of the wood as charcoal, after all volatile compounds have escaped. But if the process of burning be done slowly, the same wood will yield from twenty four to twenty-eight per cent. This remarkable difference originates in the peculiar decomposition that takes places when steam is brought in contact with "highly-heated" coal, a large portion of the solid carbon passing off in the form of carbonic oxide and carbonic acid gas. This is a fact of the utmost importance to the charcoal burner, who has discovered, without being able to explain the reason, that in order to obtain the largest quantity of coal, he must perform his charring by allowing the heat to act gradually, and never to rise higher than can be avoided.

Good charcoal retains the form and structure of the wood from which it is made. It may be known by its clear fracture, glancing blue-black surface, and the property of giving a ringing tone when struck. Charcoal, incompletely burned, has a reddish appearance on the longitudinal fracture, and has a dull sound when struck. It possesses, in a fresh condition, the power of absorbing gases to which it may be exposed, to the amount of ten to twelve per cent, and on this fact rests the phenomenon it occasionally exhibits, of spontaneous combustion; the air being absorbed by the fine coal, and condensed in its pores, sets free enough latent heat to bring the mass to a glowing temperature. Although the weight of charcoal obtained by the usual methods is generally not over twenty-five per cent of the wood used, yet, in regard to volume, it suffers less loss, so that it ought, at least, to afford sixty to seventy per cent of the original mass of

Charcoal is produced on an extensive scale by placing the wood in large piles, and covering it with earth, and thus by allowing, after kindling, a limited supply of air, securing a slow combustion of a portion of the wood, which furnishes heat for the dry distillation of the remainder.

The best season for burning is in summer or autumn, as the weather is more regular, the days longer, and materials more easy to obtain. The time occupied for charring is usually from eight to sixteen days, depending on the quantity to be done. The fire is then smothered by piling sand and clay tightly over it, to shut out the supply of air. After twentyfive to thirty hours the charcoal may be removed.

The Solar Eclipse.

The reports of the various expedition's to the south of Europe are now published, and the outlay for the journeys of the investigators has been well recompensed in the astronomical discoveries made and described. But the observations have been much hindered by the state of the weather, and the cloudiness of the sky has created some blanks in our scientific news. A perfectly clear atmosphere would have helped us wonderfully; and it is an interesting study whether some means of evading Nature, in her various obstacles, cannot be devised. An expenditure of a few thousand dollars would make the summit of Mont Blanc accessible to a large number of scientific men, who would gladly endure a few hours hard walking and inconvenience, to be able to see the phenomenon amid the absolutely perfect circumstances of an atmosphere that no change of weather could disturb. Above the clouds will be found the proper stand-point for an observation of an eclipse of the sun; and we recommend to our scientific observers, whose ingenuity is inexhaustible, the establishment of a temporary observatory beyond the range of terrestrial influences, where the telescope and spectroscope could have full play. When the next eclipse occurs, we hope that such position will be found, and we are sure that the results will fully repay any outlay for the purpose.

A New Invention.—We understand that a new substitute for jet and vulcanite is about to appear in the market. The material is called tanite, and is said to be readily worked, and to equal in appearance the finest Whitby jet. Time will show whether it is to be ranked among the thousand compositions which have had their trial and passed away, or whether it will take its place as what it claims to be—a new One of the dearest beverages we have in New York is invention, the result of processes and principles not in com-

> Sugar in France.—Great as the consumption of sugar is, in France, no less than two thirds of the whole is made in that country, chiefly from beet root. The annual value of the manufacture is now \$30,000,000, representing 600,000 tuns, produced by 1,800 factories. In addition to the sugar, the crop afforded, last year, spirits to the value of \$3,700,000, and an unknown quantity of molasses. Potash for fertilizing, and pulp cake for feeding cattle, are products incidental to the boiling and refining, and are of great value.

MANY readers of the SCIENTIFIC AMERICAN will learn with regret the death of Aaron R. Haight, who for nearly twenty years was associated with us as an employé in our Patent Office department. About two years since, and much to our regret, Mr. Haight voluntarily resigned his position in our office to establish an agency of his own, and, we doubt not, would have succeeded well, but for the appearance of the insidious disease which finally terminated his career on It is gratifying to know that none of the following adul- the 15th inst., at his residence in Mount Vernon, Westchester terations were found in the specimens thus far examined, Co., N. Y., where he was highly respected as a good citizen

RECENT PATENT DECISION.

In the matter of the application of Alfred Shoe for letters patent for a Corn Planter.—This application was filed April 16, 1869. On the 3d of May the case was taken up for examination, and, after due consideration, applicant was officially notified that the first claim was anticipated by the patent of F. J. Ashburn. This was a refusal to grant the patent asked for; and, although the objection hay against one claim only of the three contained in the application, the adverse action was a rejection, it being an action which, if adhered to by the examiner, would entitle the applicant, upon the payment of the prescribed fee, to have the judgment of the Board of Examiners-in-Chief. After this rejection, applicant took no further action in the premises until the 3th day of the past month, when his attorney filed a paper of which the following is a copy:

To the Commissioner of Patents:

Sir: I amend the case of A. Shoe in the matter of his application for letters patent for improvements in Corn Dropper, filed April 16, 18/9, by erasing the first claim, in accordance with the suggestions contained in official letter.

Analicant now moves that this nature he received as a renewal of his applicant now moves that this nature he received as a renewal of his applicant now moves that this nature he received as a renewal of his

Applicant now moves that this paper be received as a renewal of his application, and that the examiner, in charge of the class to which the invention belongs, be directed to proceed with its consideration.

Happlicant were entitled to renew his case at the date named, this paper can undoibtedly be received as constituting a valid renewal. As the statute does not prescribe any particular formula for the purpose, any act, on the part of the applicant, whi if brings his rejected case before the attention of the Office for further consideration upon its merits, may unquestionably be regarded as a renewal within the meaning of the law. The question theorems, whether applicant could properly frome his case at the date named. In the provise attached to section 35 of the revised patent law, it is enacted as follows:

"That when an applicant for a patent has been relaxed or with a particular to the provise of the content of the con

can indionibedly be received as constituting a walle fenewar. As the status of one on the Office for further consideration upon its merits, may inspectionably be regarded as a renewal within the meshing of the law. The question there is a followed; as followed:

In the provision attached to section & of the revised patient law, it is enacted as followed:

In the provision attached to section & of the revised patient law, it is enacted as followed:

In the provision attached to section & of the revised patient law, it is enacted as followed:

In the provision attached to section & of the revised patient law, it is enacted the patient of the passage of the section of the passage of the revised patient of the passage of

that a reasonable time should be given before the Office.

A serious doubt is suggested, in passing, as to whether Congress intended that this right of renewal, as confirred by section 35, should attach to cases which had been finally rejected upon the adverse judgment of a judge, upon appeal from the Commissioner of Patents. But, however this may be, the proviso, under the interpretation now suggested, become, in reality, an addening of section 32, simply defining an additional class of cases in which, subject to the limitation specified, the parties may file renewals; and, thus

subject to the limitation specified, the parties may file renewals; and, thus regarded, all conflict, between it and the other sections named, disappears. Any other interpretation, instead of making it harmonious with section 32 would bring it into direct conflict therewith. Further, it would make the provise itself bear very unequally upon those who come under its operation. A party, for instance, rejected the day before the passage of the act would be required to renew within six months, under penalty of absolute forteinme by constructive abandonment, while a party rejected one day after would have two years in which to proceed with his case. Certainly no such partial legislation could have been intended by Congress; and the law should be so interpreted, if possible, as to relieve it from any such inequality of operation.

interpreted, if possible, as to relieve it from any such inequality of operation.

The interpretation now proposed seems the most equitable, and on the whole, presents fewer difficulties than any other. It is therefore adopted. It follows that the present applicant, who was rejected on the 3d day of May, 1839, is entitled to two years thereafter in which to revive his application. The amendment offered comes within this limit, and must be received. The motion accordingly is granted, and the case is referred to the primary examiner for action.

U. S. Patent Office, March 7, 1871.

NEW BOOKS AND PUBLICATIONS.

THE QUEEN'S REVENGE, and other Stories. By Wilkie Collins. Published by T. B. Peterson & Bros., 306 Chestnut street, Phildadelphia, Pa. Price, 75 cents.

This enterprising house has a large list of standard popular works, by the best authors of romance, which are sold at very moderate prices. Send for their list.

JOHRNAL OF MATERIA MEDICA. Conducted by Joseph Bates.

M.D., and H. A. Tilden.

This is a valuable monthly, devoted to materia medica, pharmacy and chemistry, at \$1 00 a year. Published by Tilden & Co., New Lebanon, N. Y.

Geo, P. Rowell & Co.,

The New York Advertising Agents, have the monopoly of space and location in many hundred newspapers, and know, by their experience, just where to invest money to the best advantage. $-Berkshire\ Courier$.

Facts for the Ladies.

Miss Chamberlain, of Troy, N.Y., in three years and eleven months earned with a Wheeler & Wilson Sewing Machine, \$2,308.92, in stitching 638,652 collars, equal to 216 miles and 1,523 feet of seam, making 117,102,300 stitches, an average of 100,000 per day, and 12,500 per hour.

Business and Lersonal.

The Charge for Insertion under this head is One Dollar a Line. If the Notices exceed Four Lines. One Dollar and a Half per Line will be charged.

Pattern Letters for Machinists, Molders, and Inventors, to letter patterns of castings, all sizes. Address H. W. Knight, Seneca Falls, N. Y. The paper that meets the eye of manufacturers throughout the United States-Boston Bulletin, \$4 00 a year. Advertisements 17c. a line.

Wanted.—A large Power Press, or Shears, strong enough to cut 21/2 to 3 inch bar iron. Needed more for strength than beauty. Address Henry Disston & Son, Philadelphia, Pa.

India-rubber articles of every description, for Inventors and others, furnished by W. G. Vermilye, 6 Park Place, New York.

LaDow's Patent Combined Hay Tedder and Rake, cheapest and best in use. For Rights, Machines, Circulars, etc., address C. LaDow, So. Galway, N.Y.

For the best India-rubber Weather Strip ever invented, address Martin Croke, 60 Water st., St. Johns, N. B. Patented in United States Gage Lathes for Broom and other handles, Chair Rounds, etc. Price \$20. With attachment for mill work, price \$30. Also, Wood-turning Lathes. A. S. Henderer & Co., Binghamton, N.Y.

Pump Boring.—For machine to do the best work with the least expense for machine or power, address Witherell, Clark & Co., Toledo, O.

Soap Stone Packing, all sizes, in large or small quantities. Greene, Tweed & Co., 10 Park Place.

Walrus Leather, for Polishing Steel and Plated Ware, at reduced rates. Greene, Tweed & Co., 10 Park Place.

A complete Paper Collar Factory for sale cheap. Capacity 80,000 per day, realy for immediate operation. Price \$5,000; terms easy. Apply to B. R. Western, Room 20, 37 Park Row, New York.

Bok & Bennett are Dealers in Patents, and Introducers of Patented Articles. Office of the Inventors Co-operative Manufacturing Company, 258 Broadway.

See advertisement of L. & J. W. Feuchtwanger, Chemists, N.Y.

Improved mode of Graining Wood, pat. July 5, '70, by J. J. Callow.Cleveland.O. See illustrated S. A., Dec. 17, '70. Send stamp for circular.

All parties wanting a water wheel will learn something of interest by addressing P. H. Wait, Sandy Hill, N.Y., for a free circular of his Hudson River Champion Turbine.

Ashcroft's Low Water Detector, \$15; thousands in use; 17 year's experience. Can be applied for 1. Send for circular. E. H. Ashcroft, Boston, Mass.

Self-testing Steam Gage. There's a difference between a chronometer watch and a "bull's eye." Same difference between a self-tester and common steam gage. Send for Circular. E. H. Ashcroft, Boston, Mass.

\$3.50. Stephens' Patent Combination Rule, Level, Square, Plumb, Bevel, etc. See advertisement in another column. Agents wanted.

American Boiler Powder Co., Box 315, Pittsburgh, Pa., make the only safe, sure, and cheap remedy for "Scaly Boilers." Orders solicited. Belting that is Belting.—Always send for the Best Philadel-

phia Oak-Tanned, to C. W. Arny, Manufacturer, 301 Cherry st., Phil'a. E. Howard & Co., Boston, make the best Stem-winding Watch in the country. Ask for it at all the dealers. Office 15 Maiden Lane, N.Y.

For mining, wrecking, pumping, drainage, and irrigating machinery, see advertisement of Andrews' Patents in another column.

The best place to get Working Models and parts is at T. B. Jeffery's, 160 South Water st., Chicago.

Brown's Coalyard Quarry & Contractors' Apparatus for hoisting and conveying material by iron cable. W.D. Andrews & Bro,414 Water st., N.Y.

Improved Foot Lathes. Many a reader of this paper has one of them. Selling n all parts of the country, Canada, Europe, etc. Catalogue free. N. H. Baldwin, Laconia, N. H.

Told Rolled-Shafting, piston rods, pump rods, Collins pat.double compression couplings, manufactured by Jones & Laughlins, Pittsburgh, Pa.

Keuffel & Esser 116 Fulton st., N.Y., the best place to get 1st-class Drawing Materials, Swiss instruments, and Rubber Triangles and Curves Diamonds and Carbon turned and shaped for Philosophical

and Mechanical purposes, also Glazier's Diamonds, manufactured and reset by J. Dickinson, 64 Nassau st., New York. Peck's Patent Drop Press. For circulars address the sole

manufacturers, Milo, Peck & Co., New Haven, Ct. For Solid Wrought-iron Beams, etc., see advertisement. Ad-

For the best Self-regulating Windmill in the world, to pump water for residences, farms, city buildings dress Con. Windmill Co., 5 College Place. New York.

dress Union Iron Mills, Pittsburgh, Pa., for lithograph, etc.

The Merriman Bolt Cutter—the best made. Send for circulars. H. B. Brown & Co., Fair Haven, Conn.

Taft's Portable Hot Air, Vapor and Shower Bathing Apparatus. Address Portable Bath Co., Sag Harbor, N.Y. (Send for Circular.) Glvnn's Anti-Incrustator for Steam Boilers—The only reliable

preventive. No foaming, and does not attack metals of boilers. Price 25 cents per lb. C. D. Fredricks, 587 Broadway, New York. For Fruit-Can Tools, Presses, Dies for all Metals, apply to Bliss

& Williams, successor to May & Bliss, 118, 120, and 122 Plymouth st., Brook lyn, N. Y. Send for catalogue.

Presses, Dies, and Tinners' Tools. Conor & Mays, late Mays & Bliss, 4 to 8 Water st., opposite Fulton Ferry, Brooklyn, N.Y.

2d hand Worthington, Woodward and Novelty Pumps, Engines 25 to 100 H.P., 60 Horse Loc. Boiler. W.D. Andrews & Bro., 414 Water st., N.Y. Agents wanted, to sell the Star Bevel. It supersedes the old style. Send for Circular. Hallett & White, West Meriden, Conn.

English and American Cotton Machinery and Yarns, Beam Warps and Machine Tools. Thos. Pray, Jr., 57 Weybosset st., Providence, R.I To Ascertain where there will be a demand for new machinery or manufacturers' supplies read Boston Commercial Bulletin's Manufactur ing News of the United States. Terms \$4 00 a year.

Answers to Correspondents.

CORRESPONDENTS who expect to receive answers to their letters must, in all cases, sign their names. We have a right to know those who seek information from us: besides, as sometimes happens, we may prefer to address correspondents by mail.

SPECIAL NO1L.—This column is designed for the general interest and in-struction of our readers, not for gratuitous replies to questions of a purely business or personal nature. We will publish such inquiries, however, when paid for as advertisements at 1.00 a line, under the head of "Business and Personal."

All reference to back numbers must be by volume and page.

IMITATION OF ROSEWOOD.—I give, in reply to query of H. G. W., the following recipe: Boil half a pound logwood in three pints water, till the mixture is of a very dark red; add half an ounce salt of tartar. While boiling hot, stain your wood with two or three coats, taking care that it nearly dries between each; then, with a stiff, flat brush, such as is used for graining, form streaks with the following black stain: Boil one pound logwood in four quarts w.ter: add a double handful of walnut peel or shells; boil it up again, take out the chips, add a pint best vinegar, and it will be fit for use; apply while hot. All this, if carefully executed, will produce very nearly the appearance of dark rosewood.-J. B., Jr., of

HARDENING TALLOW.—I have used the following mixture with success: To one pound tallow take one fourth of a pound common rosin; melt them together, and mold the candles the usual way. This will give a candle of superior lighting power, and as hard as a wax candle; a vast improvement upon the common tallow candle, in all respects except color.-F. S. E., Pa.

SILVER SOLDER.—Silver coin, 17 pwts.: copper, 2 pwts., 12 grains; zinc, 2 pwts; melt the silver and copper; after cooling a little drop in the zinc; then heat again .- J. G. M., of Mass.

A. J. S.—If you are using suitable timber for plow handles, and steam them till they are equally heated and softened throughout, you should have no trouble in bending them. Of course, we suppose you them before dressing them into shape. To bend well, the wood should be heated nearly to the boiling point, and thoroughly saturated with steam.

F. M. C., of Iowa.—When you ask why the boiler, the explosion of which you describe, followed the head which was blown out, you ask a question we cannot answer. The theory that the steam raises a boiler like a balloon, is absurd. There are many inexplicable things constantly occurring in connection with boiler explosions. There was probably some local cause for the boiler and head both flying in the same direction, that close examination by an expert might discover.

M. E., of Mass.—The distance between London Bridge and Dover, England, is 88 miles. The 7.25 A. M. train runs through, without stopping, in one hour fifty-five minutes. From Euston Station, London, to Rugby, 82 miles, the run is made in two hours. We have no record of any faster railway running than the above.

R. H., of N. Y.—The theory you advacce, that boilers when at rest may be heated higher than the boiling point under a given pressure, and suddenly release their steam with explosive force when started, is not new, and has had, in times past, many able supporters. It is plausible, but is doubtless only one of a series of causes, which combine together in such cases to produce the effect.

E. P. T., of Ark.—A hollow shaft, of any size, is not so strong as a solid one of the same diameter, though stronger in proportion to it weight. The device you propose is not patentable.

L. S., of Ohio.—We know of no coating that can be applied to metal pipes which will increase their power to conduct heat.

G. C. B., of Tenn.—We do not desire at present to open a discussion in our columns, of the subject of "squaring the circle." No good can come of it, and we consider our space of more value for other sub-

Z. A. S., of N. J.—The carbon plate, in a carbon battery, is nearly pure carbon, and is generally of the kind known as gas-carbon.

B. B. R., of Wis,—Arsenic is applied to organic substances, as the skins of animals, etc., as a preserving agent only.

H. A., of Va.—The water mark in paper, is produced by wires raised above the fine woven wire surface of the mold or web upon which the pulp is received to form the sheet.—L.

Queries.

[We present herewith a series of inquiries embracing a variety of topics of greater or less general interest. The questions are simple, it is true, but we prefer to elicit practical answers from our readers, and hope to be able to makethis column of inquiries and answers a popular and useful feature of the paper.]

1.—Bluing and Browning Iron and Steel.—Will some one be kind enough to tell me how I can give the polished surface of iron a nice brown or blue appearance, such as is found on gun barrels?-D. M. S.

2.—Adamantine Candles.—I have read your articles in the Scientific American, on the danger of using the light or explosive Thousands would use candles, in preference to such oils, did they oils. know how to make them. A recipe for the domestic manufacture of adamantine candles, in a cheap and simple manner, would be of inestimable value to the community. Can some one give it?

3.—RAILWAY CURVES.—What is the shortest and sharpest curve on a railway of 4 feet 8½ inch gage, over which an engine and tender can pass with safety at full speed? And also what is the sharpest curve which they could pass at any low speed? Of course I wish these curves to be indicated by their radii .- F. W. G.

4.—Cements.—What is the best cement for the brass tops of kerosene lamps? Also, what is the best cement for mending china ware? -R. X. T.

5.—SILVERED SURFACES.—How can I keep the surfaces of silvered arcs on mathematical instruments free from tarnishing by the generation of the black sulphide of silver, and yet not obscure the graduation marks?-B. G.

6.—Tempering Cold Chisels.—Will some one give me directions for tempering cold chisels made from old files?

7.—Chasers.—Can a very fine true thread, say twenty to the inch, be cut on brass screws one quarter inch in diameter? I want the threads to be perfectly true, and to avoid, if possible, the slower process of cutting with an engine lathe. I require to use a great many of them, and I do not succeed with the chaser, in getting perfect enough.—L. C. D.

8.—Blanks for Toothed Wheels.—Can blanks for small brass toothed wheels be punched from the sheet simultaneously with the hole in the center of the blank? I am now doing this with two different dies, and at two operations. Can it not be done by a single punch?—B. B. S.

9.--Artificial Incubation.—I wish some reader of the SCIENTIFIC AMERICAN, familiar with this subject, would give me a brief description of an apparatus which will hatch, say, 2,000 eggs at once by artificial heat. I should prefer steam heat, but do not make it an essential .-

Becent American und Loreign Latents.

Under this heading we shall publish weekly notes of some of the more promnent home and foreign vatents.

LETTER ENVELOPES.—Edward S. Ellis, Taunton, Mass.—This invention reates to improvements in envelopes for inclosing letters, and it consists in an arrangement calculated to facilitate the opening of the same; also, to reain the letter after being opened, and the inclosure replaced in it.

SECURING WHEEL TIRES.—Anthony Huegler, Sullivan, Mo.—This invenion consists in arranging the ends of the tire to lap each other, for a considerable distance, serrating or grooving the lapping surfaces so as to hold firmlywhen clamped together, and clamping them together by a bolt, passing radially through them (one of which is slotted), and through a short metal felloe, introduced in a gap prepared between the ends of the wood felloes, the said felloes being secured to them by bolts, passing through flanges on the ends into the ends of the said wood felloes. This invention also comprises the application to the ends of the wood felloes, of corner plates, to protect the corners from crushing or brooming under the action of the concussions of the metal felloe and the tire against them, when in use.

Universal Mandrel for Lathes.—James Gallatin, Jr., New York city.— The object of this invention is to provide a universal mandrel, which can be placed into lathes to retain different sized tubular articles in exact central positions

CAR COUPLING.—Godfrey Brenner and George T. Polk, Poughkeepsie, N. Y.—This invention has for its object to furnish an improved car coupling, which shall be simple in construction and effective in operation, coupling the cars automatically, as they are run together, holding them securely when coupled, and uncoupling them automatically, should one or more cars be thrown from the track.

MACHINE FOR FEEDING FUEL TO FURNACES.—Alexander Rodgers and Esau Tarrant, Muskegon, Mich.—This invention relates to a new machine for feeding fuel, such as sawdust, shavings, coal, or other material, capable of pulverization, if not already in a powdered state, to furnaces, with an object of obtaining complete control of such feeding mechanism, to permit perfect regulation of feed.

MECHANICAL MOVEMENT.—Edward G. Russell, Ravenna, Ohio.—This invention relates to improvements in apparatus for imparting a reciprocating motion from an oscillating device, or vice versa, and it consists in a connection of the reciprocating and oscillating devices, by rods arranged in a manner by which the tendency of one rod to force the reciprocating bar out of ts right line will be counteracted by the other.

HEATING STOVE.—William Cottingham and John W. Stafford, Troy, Ohio.— This invention relates to a combination of drums, placed within an inclosing acket, and provided with peculiar facilities for supplying the main drum with fuel, and for cleaning the smaller side drums, the whole forming a furnace that can be made to radiate as much or as little heat as required, and is very simple and cheap.

CAN AND VENTILATING STOPPER FOR PRESERVING PURPOSES.—Nicholas H. Shipley, Baltimore, Md.—This invention has for its object to provide a sufficient means for the escape of air, or vapor, from a vessel, from which it may be desirable to expel it for the preservation of its contents, and in new and simple means for enclosing and hermetically scaling the same, while in process of exhaustion, whether the same is effected by heat or the action of the air pump.

Wash Boiler.—Charles W. Powell, Bloomfield, Conn.—This invention relates to a new and useful improvement in apparatus for washing clothes, and consists in a framework made of perforated metal, or woven wire, constructed in size and shape to fit into an ordinary wash boiler.

STIRBUPS.—L. S. Taylor, Sigel, Mo.—This invention relates to improvements in stirrups for saddles, and it consists in the application of springs to he foot-piece, which is jointed to the yoke, so as to oscillate, for assisting n raising the heel as the foot vibrates on the cross-bar of the yoke.

ELEVATOR.—Zebulon C. Favor, Chicago, Ill.—The object of this invention is to provide means for elevating guests and baggage at hotels, goods and customers at stores, and for all purposes to which elevators or elevating machines may be applied.

COATING SHEETS OF IRON.—John D. Grey, Pittsburgh, Pa.—This invention relates to an improved process of coating sheet iron with zinc, whereby many objections to and difficulties in the methods hitherto in use are over-

TREADLE MOTION.—G. K. Proctor, Salem, Mass.—This invention relates to improvements in treadle motions for sewing machines, and other light machinery, and it consists in one treadle connected at one end to the crank by a pitman or connecting rod, rising nearly vertical, and another treadle having a rigid vertical bar, about as high as the shaft of the wheel, and connected to the crank by a pitman nearly perpendicular to the other pitman; the said arrangement being calculated to give a more even application of power than other arrangements.

POTATO MASHER.—C. A. Frederick, San Francisco, Cal.—This invention relates to a new instrument for thoroughly mashing potatoes, and other fruit or vegetable substance, and consists in the employment of a sieve and plunger, of which one receives reciprocating motion while the other is stationary.

Mode of Closing Water Courses Encountered in Drilling Oil Wells.—John R. Hill, Rouseville, Pa.—This invention has for its object to furnish a simple, convenient, and effective mode of closing the water courses encountered in drilling oil and other artesian wells, to enable the well to be drilled dry.

COMBINED BRAKE AND STARTER FOR VEHICLES.—Eduardo Bonneval, Boston, Mass.—This invention has for its object to furnish an improved brake, for attachment to cars and other vehicles, which shall be so constructed and arranged that it will stop, and hold the vehicle, when stopped upon an up grade, in such a way as to assist the motive power in starting, and diminish the strain.

REPEATING FIRE-ARMS.—H. J. Drew, Dixon, Ill.—This invention relates o an improvement on the Winchester rifle, the same consisting of a metallic cover for the opening in the breech, through which empty cartridge shells or unexploded cartridges are ejected, said door being so connected with the vertically sliding cartridge bearer, by means of links or rods, as to be thrown open when the cartridge bearer is raised, and closed, when the same s drawn downwards into the position it occupies when the gun is discharged.

WASH BOILER.—H. R. Robbins, Baltimore, Md.—This invention relates to that class of wash boilers in which the water enters a trap at the bottom of the boiler, and is thereby conducted to pipes passing upwards through the bottom of the boiler, and discharging near the top of the same. The invention consists in a cylindrical trap, provided with holes in its outer shell for he admission of water, and with a series of circular concentric partial partitions, dividing its interior into annular chambers, opening one into anoher. These permit a free flow of water into and through the trap, but preventits return into the boiler except through the pipes. The invention also comprises a metal heat-fending plate, attached to the bottom of the boiler n connection with the trap.

REPEATING FIRE-ARM.—H. J. Drew, Dixon, Ill.—This invention relates to a cover attached to the sliding breech pin of a Winchester rifle, and automatically operated thereby, said cover, when the piece is ready for a discharge, being over the chamber in which is placed the vertically sliding cartridge bearer, and serving, in this position, to protect the eyes of persons using the gun, from injury by back fire, bursting of the cartridge, or leakage, and also to protect the mechanism within the breech from the intrusion of dirt, and from exposure to the weather.

Cow's Tail Holder.—William H. Gray, Ashfield, Mass.—This invention consists essentially in a pair of pincers, which is designed to be applied to the leg of a cow for the purpose of preventing switching of the tail. The pincers shut in front of the cord which is at the rear of the shank of the leg, and are provided with a comb for holding the tail by the tuft of hair at the end thereof.

SHIRT-POLISHING MACHINE.—E. B. Blackwell, Newton, Mass.—This invention relates to a new apparatus for polishing shirt-bosoms, cuffs, and similar articles, made of linen or other fabric, and consists chiefly in the use a new polishing tool, which has a convex, almost pointed working surface, so that the heat, weight, and friction applied by the same to the fabric are always concentrated at one point, in contradiction to the extended surface of the ordinary smoothing iron. Most thorough operation is thus effected. The invention also consists in applying said polishing tool adjustably to a pointed, weighted bar or frame, so that it may be used on an ordinary table or suitable plate.

STRETCHER FOR PAINTINGS.—James Fairman, New York city.—The object of this invention is to improve the construction and arrangement of the stretcher frames for oil paintings. The sections which compose the stretchers now in use are jointed at the corners by tenons and mortises, and can be spread by wedges which are forced between the adjoining edges. The construction of the sections, with such tenons and mortices, is expensive, and does not produce reliable articles, as the wood is considerably weakened thereby. To obviate the latter deficiency, and also to reduce the expense of making the stretchers, this invention provides a metallic connecting plate, which enters the slotted or grooved mitered ends of two adjoining sections of the frame, holding the same properly together. This plate has a projecting rib on one face, which, entering transverse grooves, prevents the sections from slipping apart. A forked wedge is interposed between the adjoining sections of the frame, to straddle the ioning plate and force the sections apart.

ATTACHING THE HAIR-SPRING COLLET TO THE BALANCE WHEEL STAFF.—
C. W. Wadsworth and Carl Gullberg, Peekskill, N. Y.—This invention has
for its object to furnish an improved means for attaching the hair-spring
collet to the balance wheel staff, by the use of which inexperienced workmen will be less liable to injure fine watches, chronometers, etc., which will
enable the hair-spring collet to be removed easily, quickly, and without
danger of throwing the balance wheel out of true, and which will enable
the spring to be easily put "in beat" after having been removed from the
staff.

METHOD OF CONSTRUCTING WELLS.—William Mason, Providence, R. I.—This invention has for its object improvements in dug wells, and aims at lessening the time, labor, and expense involved in constructing the same, as well as removing the liability of deterioration of the water collected in them, by causing "surface water" from any source to permeate the soil to the whole depth of the well, before being admitted thereto. The invention consists in a certain novel application of cement and a cement cylinder.

MACHINE FOR TAPPING BOILERS, ETC.—P. I. Perrin, Taunton, Mass., and J. L. Hewes, Newark, N. J.—This invention relates to a new machine for tapping steam boilers, applying the screw bolts thereto, and perforating or plugging other suitable articles. The invention consists chiefly in the arrangement of a rotary spindle, which is adjustable in every direction, so as to be adaptable for boring or tapping holes horizontally or suitably inclined, and which can, at its end, receive a suitable boring, tapping, or applying tool.

KEYING WHEELS TO SHAFTS.—C. B. Cole, Chester, Ill.—This invention relates to improvements in keying wheels to shafts, and it consists in having the keys divided longitudinally into upper and lower parts, on a line oblique to the bottom of the key seat, so that when the upper one is moved on the other, in the direction opposite to that in which the wheel turns, in which direction the resistance on the wheel tends to make it turn, they will wedge tightly between the bottoms of the key seats; also in having the lower part of the key provided with lugs, which fit in holes in the bottom of the key seat of the shaft, to prevent it from working out, in case it becomes loose.

POWDER FLASK.—J. T. Capewell and G. D. Capewell, Woodbury, Conn.— This invention relates to a new construction of caps or covers for powder flasks, with the object of reducing the expense of making the same; also to a new manner of attaching said caps, so that they can be removed for filling

PLASTER SOWER.—C. E. Gladding, Towanda, Pa.—This invention has for its object to furnish an improved machine for sowing plaster, which shall be simple in construction, effective, reliable, and uniform in operation, and easily adjusted to sow more or less to the acre, as may be desired.

COMBINED CORN PLANTER AND CULTIVATOR.—Franklin Underwood, South Rutland, N. Y.—'This invention has for its object to furnish an improved machine, simple in construction, inexpensive in manufacture, strong, and durable, and which shall be so constructed that it may be readily adjusted for use as a corn planter or cultivator, doing its work accurately and well in either capacity.

TRIMMING YARN AND THREAD.—Gilman Jaquith, West Concord, Mass.—This invention relates to an improved means of trimming yarn to remove the foul matter incorporated with it in working it up from the cotton, and consists in the application, preferably to the spooler, whereon the yarn is all handled by separate threads, of corn cobs, in a way to cause the threads to be drawn over the roughened surface, to separate the foulmatter. It is proposed to use the cobs also in all other applications in which it may be useful in dressing yarn.

DRY DOCK.—George A. Albertson, New York city.—This invention has for its object to improve the construction of dry docks so that vessels may be raised out of and lowered into the water by the fall and rise of the tide, which shall at the same time be simple in construction.

BROADGAST SEEDER AND CULTIVATOR.—Lyman Wight, Whitewater, Wis.—This invention has for its object to furnish an improved machine, simple in construction, effective in operation, and easily operated, and which shall be so constructed as to adapt it for use as a broadcast seeder or cultivator, as may be desired.

OPERATING HARVESTER RAKE.—David R. Kinyon, Raritan, N. J.—This invention has for its object to furnish an improved device for operating the rake of a harvester, which shall be simple in construction, effective in operation, not liable to get out of order, and which will allow the cutter bar to be brought closer to the side of the machine, and will diminish the side draft.

CASE FOR PRINTER'S USE.—W. H. A. Gersham, Atlanta, Ga.—This invention relates to an improved case for printer's use, designed more especially for use when doing tabular work, for economizing or lessening the movements of the hand, by combining in a small compact case, compartments tor type for everything used in the most complicated work.

CONSTRUCTION OF HORSE RAKE.—James Howard and Edward Tenney, Bedford, England.—This invention relates to an improved arrangement of leverage to be applied to self-acting rakes or grass collectors. The object sought is to provide a leverage with a very limited range to be operated either by hand or foot, which leverage, when put in action, will cause friction bands to come in contact with rings or flanges cast upon the travelling wheels, and thereby, as the implement advances, cause the rocking frame, which carries the tines or other operating instruments, to rise and lift them rom the ground.

Hose Bridges.—Patrick Dailey, New York city.—This invention relates to improvements in apparatus for use on street and other railroads for passing the ears over the hose of fire engines laid across the track when fires occur near them, which is at the present time a cause of great detention of the ears, for want of convenient means for passing the cars over successfully.

TICKET HOLDER.—Henry Wexel, Providence, R. I.—The object of this invention is to facilitate the operation of conveying and selling tickets to passengers on street railroads, and to provide a check upon the ticket seller or

REIN HOLDER.—R. J. Achenback, Saddle River, N. J.—This invention has for its object to improve the construction of the improved rein holder, patented, by the same inventor, June 7, 1870, and numbered 103,820, so as to make

it more convenient in construction and more effective in use.

CREEPING-BABY DOLL.—Robert J. Clay, New York city.—This invention relates to a new doll, which is provided with a concealed clockwork and mechanism, whereby its limbs are moved in imitation of those of a creeping baby, while the doll itself is being propelled on the floor by concealed ro tating wheels, which support it. A very amusing toy is thus produced at small cost.

BABY CARRIAGE.—William B. Whitney, Leominster, Mass.—This invention relates to a new and useful improvement in hand carriages, for babies or infant children, and consists in the mode of attaching the springs to the body of the carriage, and in the general arrangement of parts.

CHILDREN'S CRIBS.—George W. Ennis, Orange, N. J.—This invention re lates to a new and useful improvement in cribs for children, designed to take the place of the rocking cradles now in use.

GAS BURNER.—Mark Rosenwax, New York city.—This invention relates to a new and useful improvement in burners for illuminating gas, whereby he combustion of the gas is more complete and its illuminating power increased.

CHEESE Hoops.—Artemus Holdridge,, West Burlington, and Benjamin Harrington and Henry H. Harrington, New Berlin, N. Y.—This invention relates to improvements in hoops or pressing cases, to be used the manufacture of cheese in rectangular form, and it consists in a four-sided case, in two or more horizontal sections, having the sides jointed together at one or two of the corners, and detachably connected at one or both the other corners for opening to release the cheese, after being pressed, each section being provided with locking cleats, adapted for controlling the position of the superposed sections.

New Patent Law of 1870.

INSTRUCTIONS

HOW TO OBTAIN

LETTERS-PATENT

FOR

NEW JNVENTIONS.

Information about Caveats, Extensions, Interferences, Designs, Trade-Marks, and Foreign Patents.

OR Twenty-five years, Munn & Co. have occupied the leading position of Solicitors of American and European Patents. During this long experience they have examined not less than Fifty Thousand Inventions, and have prosecuted upwards of Thurty Thousand Applications for Patents. In addition to this they have made, at the Patent Office, Twenty-Five Thousand Special Examinations into the novelty of various Inventions.

The important advantage of Munn & Co.'s American and European Patent Agency is that the practice has been tenfold greater han that of any other agency in existence, with the additional advantages of having the aid of the highest professional skill in every department and a Branch Office at Washington, that watches and supervises cases when necessary, as they pass through Official Examination.

MUNN & CO.,

Ask Special Attention to their System of doing Business.

Consultation and Opinions Free.

Inventors who desire to consult with Munn & Co. are invited to call at their office 37 Park Row, or to send a sketch and description of the invention, which will be examined and an opinion given or sent by mail without charge.

A SPECIAL EXAMINATION

is made into the novelty of an invention by personal examination at the Patent Office of all patented inventions bearing on the particular class. This search is made by examiners of long experience, for which a fee of \$5 is charged. A report is given in writing.

To avoid all possible misapprehension, MUNN & Co. advise generally, that inventors send models. But the Commissioner may at his discretion dispense with a model—this can be arranged beforehand.

Munn & Co. take special care in preparation of drawings and specifications. If a case should for any cause be rejected it is investigated immediately, and the rejection if an improper one set aside.

NO EXTRA CHARGE

is made to clients for this extra service. Munn & Co. have skillful experts in attendance to supervise cases and to press them forward when necessary.

REJECTED CASES. Munn & Co. give very special attention to the examination and prosecution

of rejected cases filed by inventors and other attorneys. In such cases a fee of \$5 is required for special examination and report; and in case of probable success by further prosecution and the papers are found tolerably well prepared, Munn & Co. will take up the case and endeavor to get it through for a reasonable fee to be agreed upon in advance of prosecution.

CAVEATS

Are desirable if an inventor is not fully prepared to apply for a Patent. A Caveat affords protection for one year against the issue of a patent to an other for the same invention. Caveat papers should be carefully prepared.

The Government fee on filing a Caveat is \$10, and Munn \hat{c} : Co.'s charge for preparing the necessary papers is usually from \$10 to \$12.

REISSUES.

A patent when discovered to be defective may be reissued by the surrender of the original patent, and the filing of amended papers. This proceeding should be taken with great ware.

DESIGNS, TRADE-MARKS, & COMPOSITIONS

Can be patented for a term of years, also new medicines or medical compounds, and useful mixtures of all kinds.

When the invention consists of a medicine or compound, or a new article of manufacture, or a new composition, samples of the article must be furished, neatly put up. There should also be forwarded a full statement of its ingredients, proportions, mode of preparation, uses, and merits.

CANADIANS and all other foreigners can now obtain patents upon the same terms as citizens.

EUROPEAN PATENTS.

MUNN & Co. nave solicited a larger number of European Patents than any other agency. They have agents located at London, Paris, Brussels, Berlin, and other chief cities. A pamphlet containing a synopsis of the Foreign Patent Law sent free

MUNN & Co. could refer, if necessary, to thousands of patentees who have had the benefit of their advice and assistance, to many of the principal business men in this and other cities, and to members of Congress and prominent citizens throughout the country.

All communications are treated as confidential.

Address

MUNN & CO.,
No. 37 Park Row,
NEW YORK.

Inventions Patented in England by Americans.

[Compiled from the Commissioners of Patents' Journal.]

APPLICATIONS FOR LETTERS PATENT.

428 .- PENHOLDERS .- A. M. George, Sand Fly, Texas. February 17, 1871. 429.—LAMPS.—F. T. Grimes, Liberty, Mo. February 17, 1871.
437.—ILLUMINATING GRATINGS.—Theodore Hyatt, New York city. February 18, 1871.

410. -Type distributing Machine. -J. T. Slingerland, New York city. February 16, 1871.

394.—BREECH-LOADING FIREARMS.—S. F. Van Choate, Boston, Mass. February 16, 1871.

452.—APPARATUS FOR CARBURETING ATMOSPHERIC AIR.—Antoine E. Dupas and Arthur Barbarin, New Orleans, La. February 21, 1871.

433.—TRACK CLEARERS FOR RAILWAYS.—Hiram Saunders, of Philadelphia, Pa., now living at 35 Southampton Buildings, Middlesex, Eng. February 22, 1871.

472.—Apparatus for Carbureting Atmospheric Air.—Antoine E.Du-pas and Arthur Barbarin, New Orleans, La. February 22, 1871. 475.—IMPROVEMENTS IN GAS BURNERS.—Antoine E. Dupas, New Orleans, La. February 23, 1871.

493.—PENCILS FOR WRITING AND DRAWING.—Joseph Reckendorfer, New York city. February 24, 1871.

517.—AMMONIAGAL GAS ENGINE.—Emile Lamm, New Orleans, La. February 25, 1871.

523.—STEAM TRAP FOR WITHDRAWING CONDENSED WATER.—Edward L. Perkins, Joseph H. Moulton, and Charles E. Sawyer, all of Boston, Mass. Feb. 27, 1871.

APPLICATIONS FOR EXTENSION OF PATENTS.

PROCESS OF MANUFACTURING LEATHER SHOE BINDING. - Eugene L. Norton, Charlestown, Mass., has petitioned for an extension of the above patent. Day of hearing, May 17, 1871.

STEAM PUMPING APPARATUS .- George H. Corliss, Providence, R.I., has petitioned for an extension of the above patent. Day of hearing, May 17, 1871.

BEDSTEAD FASTENING. -Ann M. Rodefer, Springfield, Ohio, has petiitoned or an extension of the above patent. Day of hearing, May 10, 1871.

MANUFACTURING SCREWS OF THIN METAL .. - John L. Mason, New York city, has petitioned for the extension of the above patent. Day of hearing May 17, 1871. .

MACHINE FOR SEAMING SHEET METAL ROOFS .- Joshua B. Prouty, Cin cinnati, O., has patitioned for an extension of the above patent. Day of hearing, July 12, 1871.

BINDING BOOKS. -Archibald H. Rowand, Allegheny City, Pa., has petitioned for an extension of the above patent. Day of hearing, April 26, 1871. NAIL PLATE FEEDING MACHINE. - John C. Gould, Oxford, N. J., has peti-

tioned for an extension of the above patent. Day of hearing, April 26, 1871. ELECTRO-MAGNETIC FIRE ALARM TELEGRAPH FOR CITIES. - William F. Channing, Providence, R.I., and Moses J. Farmer, Boston, Mass., have petitioned for an extension of the above patent. Day of hearing, May 3, 1871.

Official List of Zatents.

SCHEDULE OF PATENT FEES

ISSUED BY THE U.S. PATENT OFFICE.

FOR THE WEEK ENDING MARCH 14, 1871.

Reported Officially for the Scientific American.

On each Caveat
On each Trade-Mark \$25
On filing each application for a Patent. (seventeen years)
On issuing each original Patent \$20
On issuing each original Patent \$20 On appeal to Examiners-in-Chief. \$10
On appeal to Commissioner of Patents\$20
On application for Reissue \$30
On appeal to Commissioner of Patents \$20 On application for Reissue \$30 On application for Extension of Patent \$50 On granting the Extension \$50
On granting the Extension
On filing a Disclaimer
On an application for Design (three and a half years)\$10
On an application for Design (seven years)
On an application for Design (fourteen years)\$30
For Copy of Claim of any Patent issued within 30 years
A sketch from the model or drawing, relating to such portion of a machine
as the Claim covers, from
upward, but usually at the price above-named.
The full Specification of any patent issued since Nov. 20, 1866 at which time
the Patent Office commenced printing them. \$1.25
Official Copies of Drawings of any patent issued since 1836, we can supply
at a reasonable cost, the price depending upon the amount of labor
involved and the number of views.
Full information, as to price of drawings, in each case, may be had by
addressing
DESTRIBIT 9- CO

MUNN & CO., Patent Solicitors, 37 Park Row, New York.

112.524.—REIN HOLDER.—J. R. Ackenback, Saddle River, N. J.

112,525.—Dry Dock.—G. A. Albertson, New York city.

112,526.—Machine for Coiling Wire.—E. B. Allen, C. O. Small, and A. P. Small, Augusta, Me.

112,527.—Garden Hoe.—J. P. Avery, Norwich, Conn. Antedated Feb. 28, 1871.

112,528.—Carriage Perch.—I. P. Bacon, Bedford, Mass.

112,529.—Chimney Cap.—T. D. Bailey, Lowell, Mass.

112,530.—Harvester.—L. M. Batty, Canton, Ohio.

112,531.—Feeding Mechanism for Sewing Machines.—R. M. Berry, Brooklyn, N. Y. Antedated Feb. 28, 1871.

M. Berry, Brooklyn, N. Y. Antedated Feb. 28, 1871. 112,532.—FRUIT DRYER.—J. S. Biddle and T. S. Lingenfelter,

Pattoville, Pa.
112,533.—SHIRT-POLISHING MACHINE.—E. B. Blackwell, Newton, Mass.
112,534.—CAR BRAKE AND STARTER.—Eduardo Bonneval,

boston, Mass. 1,535.—Treating Marine Plants to obtain Gelatine,

Bro.—Gustav Bourgade, New York city.

112,536.—CAR COUPLING.—Godfrey Brenner and G. T. Polk, Poughkeepsie, N. Y.

112,537.—OIL-CAN HOLDER.—W. S. Brick, Fitchburg, Mass.

112,538.—APPARATUS FOR CARRYING DRAIN-PIPES.—D. W. Brown, Woodbridge, N. J.
112,539.—APPARATUS FOR EVAPORATING SACCHARINE LIQUIDS.—F. G. Butler, Bellows Falls, Vt., assignor to himself and J. B.
Williams, Glastonbury, Conn.
112,540.—COMBINED DRILL AND SEEDER.—J. E. Buxton,
Owstone Minn.

112,541.—SEEDING MACHINE.—J. E. Buxton, Owatonna, -Powder Flask.-J. T. Capewell and G. D. Cape

well, Woodbury, Conn.
112,543.—TEA KETTLE.—Edward Card, Providence, R. I. 112,544.—MARBLEIZING PAPER.—Thomas Carson, Brooklyn,

N. 1. 115,545.—WATER WHEEL.—J. T. Case (assignor to National

Water Wheel Company), Bristol, Conn.
112,546.—Animal Poke.—H. F. Chapin, Rochester, N. Y.
112,547.—Refrigerator.—A. J. Chase, Boston, Mass.

112,548. — BURNISHER FOR BOOTS AND SHOES. — Robert Chauncey, Syracuse, N. Y. 112,548. — BURNISHER FOR BOOTS AND SHOES. — KODERT Chauncey, Syracuse, N. Y.
112,549. — CLIP FOR BUGGY SPRINGS.—R. A. Clark, Unadilla, N. Y. Antedated March 9, 1871.
12,550. — CREEPING DOLL.—R. J. Clay, New York city, assignor to himself and T. H. Marvin, Brooklyn, N. Y.
112,551. — KEYING WHEELS TO SHAFTS.—C. B. Cole, Chester, 711.

in. 112,552.—Ladder.—J. H. Conley, Philadelphia, Pa.

112,553.—Wood-Bending Machine.—E. A. Comer, Metropolis, Ill. 112,554.—Machine for Feeding Rivers, and Inserting

THEM IN SHORS, ETC.—L. A. Cook, Woonsocket, R. I.

112,555.—HEATING STOVE.—William Cottingham and J. W. Stafford, Troy, Ohio.

112,556—Mop HEAD.—James Davis, Chicago, Ill.

112,557.—Gas Retort.—Darius Davison, New York city.

112,558.—BITTERS.—Antoine Desaulniers, Oswego, N. Y. 112,559.—Wagon Box and Hay Rack.—Samuel Dickson,

112,559.—WAGON BOX AND HAY RAUK.—Samuel Dance, Sandwich, Ill.
112,560.—STONE CRUSHER.—Andrew Dietz, New York city.
112,561.—PUMP.—Isaac Dillingham, Rockbottom, Mass.
112,562.—PROCESS OF MANUFACTURING TYPE BLOCKS.—D.
A. Draper, Cambridge, Mass.
112,563.—MAGAZINE GUN.—H. J. Drew, Dixon, Ill.
112,564.—REPEATING FIRE-ARM.—H. J. Drew, Dixon, Ill.
112,565.—BREECH-LOADING FIRE-ARM.—Joseph Duval, Langarie. Cauada.

112,565.—BREECH-LOADING FIRE-ARM.—Joseph Datas., paririe, Canada.
112,566.—SLEIGH.—Robert Elliott, Chester, Pa.
112,567.—COTTON PLANTER.—De Witt C. Ellis and G. N. Deming, Rochester, N. Y.
112,568.—ENVELOPE.—E. S. Ellis, Trenton, N. J.
112,569.—SAW.—J. F. Emerson, Trenton, N. J.
112,570.—CHILDREN'S CRIB.—G. W. Ennis (assignor to himself and J. B. Ennis), Orange, N. J.
112,571.—PAPER COLLAR.—Nathaniel Evans, Jr., Boston, Mass.

Mass. 112,572.—HEAD BLOCK FOR SAW MILLS.—J. S. Everitt and C. H. Avery, Oshkosh, Wis. 112,573.—ELEVATOR.—Z. C. Favor (assignor to himself and

O. C. Chasel, Chicago, III. 112,574.—Nut Lock.—Lyman Fay, Worcester, Mass. 112.575.—TRACK CLEANER.—Henry Fellows, Bloomington,

-Needle and Holder for Sewing Machines.-G. M. Frary, St. Louis, Mich., assignor, by mesne assignments, to Carpenter Se wing Machine Needle Co., New York city.

112,577.—POTATO MASHER.—C. A. Frederick, San Francisco,

112,578.—Tuck Creaser for Sewing Machines.—H. W.

Fuller, New York city. 112,579.—MOWING MACHINE.—Solomon Fuller, Somers, 112,580.—Universal Mandrel.—James Gallatin, Jr., New

York city.
112,581.—TEA KETTLE.—P. V. B. Gantz (assignor to C. E. Gantz), Albany, N. Y. 112,582.—HARVESTER CUTTER.—Thomas Garrick, Provi-

112,582.—HARVESTER CUTTER.—Thomas Garrick, Providence, R. I.
112,583.—PLASTER SOWER.—C. E. Gladding, Towanda, Pa.
112,584.—FANNING MILL.—Reuben Gipson, Shelby, Ohio.
112,585.—ELECTRICAL ALARM LOCK.—Fréjus Girard, Havana,

Cuba.
112,586.—LAMP.—H. J. Goff, Dubuque, Iowa.
112,587.—Cow's Tail Holder.—W. H. Gray, Ashfield, Mass.
112,588.—Coating Sheet Iron with Zinc.—J. D. Grey,

112,588.—COATING SHEET TRON WITH LAND.

Pittsburgh, Pa.

112,589.—Br ECH-LOADING FIRE-ARM.—Henry Hammond,
Hartford, assignor to Lewis Hammond, Collinsville, Conn.

112,590.—WINDOW SCREEN.—John Hancock, Jr., Providence,
R. I., assignor to C. L. Spencer, trustee; and C. L. Spencer, trustee, assignor to John Hancock, Jr., and Benjamin Morse.

112,591.—ROTARY STEAM ENGINE.—A. S. Harlan, Blooming-

112,592.—POTATO DIGGER.—W. D. Harrell, Moore's Hill, 112,593.—Gas Retort.—G. W. Harris, Elizabeth, N. J.

112,596.—GAS REIORT.—G. W. Harris, Enladeeth, N. J.
112,594.—SKY-LIGHT, CONSERVATORY, AND OTHER GLAZED
STRUCTURES.—George Hayes, New York city.
112,595.—MEDICAL COMPOUND FOR TREATING BRONCHIAL
AND LUNG DISEASES.—S. W. Helm, Bachalor Valley, assignor to Britton Capell and W. J. Rose, Little Lake Valley, Cal.
112,596.—OIL-WELL DRILLING.—John R. Hill, Rouseville,

112,597.—CHEESE HOOP.—Artemus Holdredge, West Bur-lington, and Benj. F. Harrington and Henry H. Harrington, New Berlin, N. Y.

112,598.—CONSTRUCTION OF LAMP.—J. J. Hoyt, Chelmsford, and J. E. Crane, Lowell, assignors to the Lowell on Cup Company, Lowell, Mass.
112,599.—SECURING WHEEL TIRES.—Anthony Huegler, Sullivan, Mo.
112,500.—MACHINE FOR DRESSING YARN OR THREAD.—Gil-

man Jaquith, West Concord, Mass.

112,601.—Embroidering Attachment for Sewing Macuines.—Albert W. Johnson (assignor to himself, Rufus Baker, and O. D. Lee) Middletown Conn.

CHINES.—Albert W. Johnson (assignor to himself, Rufus Baker, and O. D. Lee), Middletown, Conn.

112,602.—HAY TEDDER.—William G. Kenyon, Wakefield, R.I. 112,603.—Washing Machine.—Osman S. King, Painesville,

Onlo. 112,604.—Skate.—Moses Kinsey, Newark, N. J. 112,605.—Harvester Rake.—David R. Kinyon (assignor to

himself and Job C. Kinyon), Raritan, N. J.

1,606.—PROCESS OF REFINING AND WHITENING THE PRODUCT FROM SULPHURETS OF LEADAND ZINC.—George T. Lewis, Philadelphia, Pa. phia, Pa.

112,607.—REFINING AND WHITENING THE PRODUCT FROM ORES OF LEAD AND ZINC.—George T. Lewis, Philadelphia, Pa.

112,608.—MANUFACTURE OF CARBONATE OF LEAD, ETC.—G. T. Lewis, Philadelphia, Pa.

112,609.—BASE-BURNING STOVE.—De Marcus Madden (assigner of one-half his right to R. T. Wood and Farley Holmes,) Penn Yan, N. Y.

112,610.—MANUFACTURE OF BOTTLED MINERAL WATER.-Thorras Maloney, Des Moines, Iowa.
112,611.—SAFETY VALVE.—Stewart C. Marsh, Newark, N. J.
112,612.—Machine for Cutting Screw Threads on Bolts.

Henry Martin, Louisville, Ky. 112,613.—Mode of Making Wells.—Wm. Mason, Provi-

112,613.—MODE OF MAKING WELLS.—W.M. AMOON, dence, R. I.
112,614.—COMBINED CLOTHES RECEPTACLE, IRONING BOARD, AND DRYBR.—Samuel T. McDougall, Brooklyn, N. Y.
112,615.—MOP HEAD.—Joseph Messinger, Springfield, Vt.
112,616.—TREADLE FOR SEWING AND OTHER MACHINES.—

George W. Miles, Lynn, Mass. 112,617.—POTATO PLANTER.—John C. Mills (assignor to himelf and Richard Leake), Rochester, N. Y. 618.—PIPE CONNECTION.—James M. Morehead, Brooklyn,

112,619.—Burglar Alarm Drawer.—Jeremiah Murphy, 112,620,—EARTH CLOSET,—Solomon D. Newbro, Lansing, Mich.

112,621.—MODE OF ATTACHING PIPES TO SINKS, DRAINS, ETC.—A. B. Nott (assignor to himself and P. E. Merrihew) Fairhaven, Mass. 112,622.—FRUIT GATHERER.—Cornelius Ostrander (assignor

.2,022.—F RUIT GATHERER.—Cornelius Ostrander (assignor of one half his right to Alson Ostrander), Poughkeepsie, N. Y. 2,623.—PAPER-CUTTING MACHINE.—Charles Paine (assignor to himself and Cyril C. Child), Boston, Mass. 2,624.—GLOBE HOLDER AND COOLER COMBINED, FOR VAPOR BURNERS.—Jason J. Palmer and Franklin G. Palmer, Pittsburgh, Pa. 112.623. 112,624.

112,625.—SKIRT.—Charles W. Pierce, Jr., Bristol, Pa

112,626.—MACHINE FOR TAPPING BOILERS.—Parley I. Perrin, Taunton, Mass., and Joseph L. Hewes, Newark, N. J., assignors to Par-ley I. Perrin. 112,627.—WASH BOILER.—Charles W. Powell, Bloomfield,

Conn. 112,628.—Treating Cotton Seed.—J. J. Powers, Memphis 112,629.—FINGER-BEAM FOR HARVESTERS. — Amos Rank

Salem, Ohio.

112,631.—Bell.—Joshua Regester, Baltimore, Md. 112,632.—HAIR TONIC.—Sarah Amanda Reybert, Plainfield,

112,633.—CARPET FASTENING.—Joseph A. Robbins, Medford, assignor to himself and Martin W. Ford, North Chelsea, Mass. 112,634.—MOLD FOR SUPPOSITORIES.—Joseph A. Robbins, Medford, assignor to himself and Francis V. Holmes, Boston, Mass. 112,635.—SAFETY HASP OR LATCH.—Charles E. Robinson, Boston, Mass., assignor to himself and Charles W. Brunner, Savannah, 132. 112.636.—MACHINE FOR FEEDING FUEL TO FURNACES.-

Alexander Rodgers and Essu Tarrant, Muskegon, Mich. 112,637.—GAS BURNER.—Mark Rosenwax, New York city. 112,638.—Boot Jack.—Joseph Rouard, San Francisco, Cal. 112,639.—WINDOW FOR RAILWAY CARS.—Ernest A. Schoeller, Connellsville, Pa. 112.640.—Horse-Car Starter.—Henry Schreiner, Philadel-

112,641.—SHAFT COUPLING.—Freedom G. Shepard, Battle Creek, Mich.

112,642.—SEALING CANS AND OTHER VESSELS FOR PRESERV

CADEALING CANS AND OTHER VESSELS FOR PRESERV ING FRUITS, MEATS, ETC.—Nicholas H. Shipley, Baltimore, Md. 2,643.—SHUTTLE FOR LOOMS.—Charles Elbridge Smith (assignor to himself, John S. Jaques and Frank T. Jaques) Lowell Mass.

112,644.— SKY-LIGHT. — Charles Scott Snead, Louisville 112,645.—Boiler-flue Brush.—Benj. M. Spencer, Newark,

N. J. 112,646.—Velocipede.—Manassa Staudt, Summit Hill, Pa. 112,647.—PACKING FROM ASBESTUS AND OTHER FIBROUS
MINBRALS.—Chase A. Stevens, New York city, assignor to Abijah Richardson, Boston, Mass.
112,648.—FIBROUS MINERAL PACKING FOR JOURNALS, BEAR-

INGS, ETC.—Chase A. Stevens, New York city, assignor to Ab jah Richardson, Boston, Mass.

112,649.—TREATING ASBESTUS AND OTHER MINERAL FIREBOOM. -Treating Asbestus and other Mineral Fibers

FOR USEFUL PURPOSES.—Chase A. Stevens, New York city, a Abijah Richardson, Boston, Mass. 112,650.—TREATING ASBESTUS AND OTHER FIBROUS MIN-BRALS.—C. A. Stevens, New York city, assignor to Abijah Richardson Boston, Mass.

, mass. -Machinery for Forming Packing from Asbes-TUS AND OTHER FIBROUS MATERIALS.—Chase A. Stevens, New York city, and Isaac Lindsley, Pawticket, R. I., assignors to Chase A. Stevens; and said Stevens assignor to Abjah Richardson.

112,652.—STIRRUP FOR RIDING SADDLES.—Leonard S. Taylor

112,652.—STIRRUP FOR RIDING SADDLES.—BOULET.
112,653.—FERTILIZER.—Thomas Taylor, Washington, D. C. Antedated March 1, 1871.
112,654.—APPARATUS FOR MAKING ICE AND REFRIGERATING—A. B. Tripler, New Orleans, La. Antedated February 28, 1871.
112,655.—FASTENER FOR SPINNING RINGS.—C. E. Trowbridge, Whitiagrillo Mass

1999.—FASTEN FOR STANDARD RIBBONS, ETC.—George 356.—MACHINE FOR BLOCKING RIBBONS, ETC.—George

Whitinsvine, Mass.
112,656.—Machine for Blocking Ribbons, etc.—George Vincent, Stockton, Cal.
112,657.—Attraching the Hairsprings of Watches.—C. W. Wadsworth and Carl Cullberg, Peckskill, N. Y.
112,658.—Wire Fence.—Charles A. Wakefield, Pittsfield,

Mass. 112,659.—Refrigerator.—John H. Welsh, Erie, Pa 112,660.—Anti-friction Journal Box.—Henry P. Westcott,

112,660.—ANTI-FRICTION JOURNAL BOX.—Henry P. Westcott, Scneca Falls, N.Y.
112,661.—HAT.—William H. White, Baltimore, Md.
112,662.—CHILD'S CARRIAGE.—William B. Whitney (assignor to himself and F. A. Whitney), Leominster, Mass.
112,663.—BROADCAST SEEDER AND CULTIVATOR COMBINED.—Lyman Wight, Whitewater, assignor to himself and Orison G. Ewing Lagrange, Wis.
112,664.—COPY HOLDER.—Henry R. Williams, Buffalo, N. Y.

112,665.—CARRIAGE BRAKE.—August Wnuck, Cincinnati,

112,666.—BLIND SLAT MACHINE.—George F. Woolston, Washington, D.C. 112,667.—WATER WHEEL.—Pierce W. Yarrell, Littleton.

N.C.

112,668.—ROLL FOR FORMING HORSESHOE BLANKS.—William Acheson (assignor to Charles L. Fitzhugh), Pittsburgh, Pa.

112,669.—CLOTHES WRINGER.—August Albrecht, Philadelphia, Pa.

112,670.—RAILROAD STATION INDICATOR.—Granville W. Alexander, Chicago, Ill.

112,671.—RAILROAD STATION INDICATOR.—Joseph Bell Alexander, Washington, D.C.

112,672.—FENCE.—William Altick and Franklin P. Grimes (assignors to Wilson & Grimes), Dayton, Ohio.

112,673.—DOOR CHECK.—Charles R. Anderson, St. Louis, Mo. 112,674.—VENTILATING MILK CAN.—Lauren B. Arnold, Lan-

112,674.—VENTILATING MILK CAN.—Lauren B. Arnold, Lan-

sing, N. Y. 112,675.—Bench Plane.—Joseph R. Bailey (assignor to him self and Sciden A. Bailey), Woonsocket, R. I. 112,676.—ROTARY HARROW.—John W. Barton and Thomas

Holmes, Emporia, Kansas.
112,677.—HAT PRESS.—Samuel Beatty, Norwalk, Conn.
1.12,678.—Sewing Machine.—Joseph Bennor, Philadelphia

Pa. 112,679.—Loom.—William H. Boozer, Potter's Mills, Pa. 112,680.—CARVING TOOL.—Myron T. Boult, Battle Creek,

112,681.—Hoop Skirt.—Morris P. Bray (assignor to himself and Downs & Bassett), Birmingham, Conn.
112,682.—SAWING MACHINE.—George W. Braymer, Penn

112,652.—SAWING MACHINE.—George W. Braymer, Penn Township, Mich.
112,653.—CLASP FOR ARTIFICIAL LIMBS.—Samuel F. Burd, Mercer, and Joseph F. Denniston, Pittsburgh, assignors to Artificial Limb Manufacturing Company, Pittsburgh, Pa.
112,654.—STEAM VALVE.—Adam S. Cameron, New York city. 112,685.—PISTON PACKING.—Adam S. Cameron, New York

112,686.—FURNITURE PAD.—David H. Clark and Henry Winson, New Haven, Conn.
112,687.—FANNING MILL.—George E. Clarke, Racine, Wis.
112,688.—ROTATING CYLINDER ENGINE.—Robert Livingston Cohen, Philadelphia, Pa., assignor to himself and William L. Lance, Plymouth, Pa. Antedated March 3, 1871.
112,689.—CUTTING APPARATUS FOR HARVESTERS.—George W. Cook, Geneseo, and Francis M. Duncan, Aledo, Ill.
112,690.—GRAPPLE.—Edwin G. Crandal, Belfast, N. Y.
112,691.—MOLDING MACHINE.—James H. Culver, San Francisco, Cal.

112,692.—HARVESTER CUTTER.—Henry Cutler, Central Vil

lage, Conn.

112,693.—Locking Stop-cock.—Ellwood Davis and Jacob M. Stiles, Camden, N.J.

112,694.—Breech-Loading Firearms.—William C. Dodge and Philip T. Dodge, Washington, D. C.; said Philip T. Dodge assigns his right to said William C. Dodge.

112,695.—Spring Seat for Wagons.—Willoughby P. Elam, Petersburg, Ill.

112,696.—Child's Carriage.—Roscoe G. Elder, New York sity.

city.

112,697.—Ladder,—George Henry Ellis (assignor to Augustus Salem Dimsdate and Edward Bovine Lovell), London, England.

112,698.— FURNACE FOR TREATING ORES, ETC.—William Ennis, Philadelphia, Pa. Antedated March 7, 1871.

112,699.—MECHANICAL MOVEMENT.—William A. Fenn, Rochester, N. Y.

112,700.—GRAIN DRILL.—Silas N. Gallup, Macedon, N. Y.

112,701.—Ale or Beer Cock.—Henry Getty, Hoboken, N. J. 112,702.—MACHINE FOR MAKING BOOT AND SHOE HEELS.— Charles W. Glidden, Lynn, assignor to McKay Heeling Machine Associa-tion, Boston, Mass.

112,703.—Staining Glass.—Ebenezer A. Goodes, Philadelphia.Pa. 112,704.—Electro Magnetic Burglar Alarm.—William B Guernsey, Jersey City, N. J. 112,705.—Electro Magnetic Burglar Alarm.—William B

Guernsey, Jersey City, N.J.

112,706.—ELECTRO MAGNETIC BURGLAR ALARM.—William B
Guernsey, Jersey City, N.J.

Guerney, Jersey City, N.J.

112,707.—Dough Kneader.—Herbert Henry Hawes, Mount Meridian, Va.

112,708.—Swing.—Francis Hovey (assignor to himself and

John Albert Brown); Ipswich, Mass. 112,709.—Truss.—Henry Howe, Council Bluffs, Iowa

112,710.—Confectioner's Mold.—Henry S. Howe, Rutland Vt. 112,711.—Saw Gummer.— David Huffman, Luray, Va.

112,712.—SHOWCASE.—John A. Hughes, Somerville, assignor to John A. Hughes & Co., Boston, Mass
112,713.—PAD FOR HORSE COLLARS.—Lemuel L. Hull, Oska-

112,715.—FAD FOR HORSE CODIANS.—Leman Lossa, Iowa.
112,714.—FIRE ESCAPE.—John Ivory, New York city.
112,715.—DRAFT EQUALIZER FOR THREE HORSES.—Henry F.
Jerauld (assignor to Jerauld & Stolle) Vandalia, Ill.
112,716.—BEDSTEAD.—George A. Jeremiah, New York city.

112,717.—WINDOW BUTTON.—Albert D. Judd, New Haven,

112,718.—Brush.—David L. Keeler, Norwalk, Ohio. 112,719.—MACHINE FOR MAKING AND SETTING BLIND STA-

PLES .- Jeremiah Keith, Charlton, Mass. 112,720.—Treadle Motion.—Eben B. Keyes, Charlestown, 112,721.—MACHINE FOR CUTTING SPLITS.—Ebenezer Knight (assignor to himself, Rufus S. Mitchell, and Edward S. Compton), Elizadelphia, Pa. December 112,724.—PLORAL BRACKET.—Elizabeth Mary Stigale, Philadelphia, Pa.

112,721.—MACHINE FOR CUTTING SAMES.

(assignor to himself, Rufus S. Mitchell, and Edward S. Compton), Elizabeth, Ind.

112,722.—METER.—Albert D. Laws, Bridgeport, Conn.

112,723.—MODE OF ATTACHING SEATS TO WAGONS.—Joseph L. Linville and William Shimanour, Findlay, Ohio.

112,724.—PERMUTATION LOCK.—Samuel Lloyd, New York city.

112,724.—PERMUTATION LOCK.—Samuel Lioya, Alc., eity.
112,725.—MANUFACTURE AND TREATMENT OF ALCOHOLIC SPIRITS.—Orazio Lugo, Baltimore, Md.
111,726.—COOLING AIR IN THE MANUFACTURE OF ICE.—Orazio Lugo and James B. McPherson, Baltimore, Md.
112,727.—COMBINED BAG HOLDER AND FILLER.—William F. Lun, Waterloo, Wis.
112,728.—COMPOUND FOR LUBRICATING WOOL.—John James Lundy, Leith, near Edinburgh, North Britain.
112,729.—DRESS SWORD.—James M. Mason (assignor to Alexander & Mason), Washington, D.C.
12,730.—PUMP.—Benjamin Franklin McKeehan, Clarksburg, W. Va.

112,731.—Hose Tunnel for City Railroads.—Laurence Myers, Philadelphia, Pa. 112,752.—Compound for Destroying Potato Bugs.—Lem-

nel Pagin, Niles, Mich.

112,133.—MACHINE FOR GRINDING WOOD PULP.—S. A. Perkins, Topsham, Me.

112,734.—WOOD PULP MACHINE.—S. A. Perkins, Topsham,

Me. 112,735.—ROLL FOR HUSKING CORN.—Peter Philip, Stock-

112,735.—ROLL FOR HUSKING CORN.—Peter Philip, Stockport, N. Y.
112,736.—DEVICE FOR PREVENTING BACK-LASH IN MACHIN-ERY.—John L. Post, Ashley, Pa.
112,37.—NACHINE FOR SLOTTING AND CUTTING METAL.—S. W. Putnam, Jr., Fitchburg, Mass.
112,738.—POLISHING COFFEE.—John T. Randall, Baltimore, Md.

112,730.—Wash Boiler.—Henry R. Robbins, Baltimore

Md.
112,740.—CASTER FOR SEWING MACHINES.—Benjamin F. Rider, New York city, assignor to Sargent & Company, New Haven, Conn. 112.741.—SEED TUBE FOR CORN PLANTERS.—Levi Schofield,

Watertown, assignor to himself and J. B. Wait, Farmington, Wis. 112,742.—Beer Cooler for Beer on Draft.—Hugo Sell, New York city. 112,743.—Carriage Clip.—Moses Seward, New Haven, Conn. 112,744.—Sewing Machine Needle.—John J. Sibley, New York city.

York etty.

112,745.—Sewing Machine.—William Sidenberg, New York

city.

112,746.—Suspender.—Sydney E. Smith, Washington, D. C., assignor to himself and F. G. Ford.

112,747.—Sewing Machine.—Greenleaf Stackpole, Elizabeth N. J.

hia, Pa.
9.—HAIR RESTORATIVE.—W. P. Thomas and Joseph F.

delphia, Pa.
112,749.—HAIR RESTORATIVE.—W. P. Thomas and Joseph F. Boardman, Elko, Nevada.
112,750.—HARVESTER.—A. H. Wagner, Chicago, Ill.
112,751.—APPARATUS FOR DISTILLING PETROLEUM AND OTHER LIQUIDS.—W. G. Warden, Philadelphia, Pa.
112,752.—MACHINE FOR CUTTING TEXTILE AND OTHER MATERIALS.—Albin Warth Stapleton, N. Y 112,753.—FASTENING FOR TEXTILE FABRICS.—Albin Warth,

Stapleton, N. Y.
112,754.—WOODEN SHANK FOR SHOES AND BOOTS.—J. M.

Watson, Sharon, Mass.

112,755.—APPARATUS FOR VULCANIZING RUBBER.—Henry W. Welcker, Woonsocket, assignor to himself and G. W. Miller, Smithfield, R. I.

112,756.—Shutter Fastener.—Peter L. Weimer, Lebanon, 112,757.—CARRIAGE AXLE.—Edward Wells, New Haven,

112,758.—LANDAU CARRIAGE.—Edward Wells, New Haven,

Conn.
112,759.—LATHE DOG.—H. K. White, Chelsea, Mass.
112,759.—WASH BOILER.—W. B. White, Rome, N. Y.
112,761.—PORTABLE STEAM GENERATOR.—J. E. Woodruff
(assignor of one half his right to J. F. Rowley), Buffalo, N. Y. Antedated March 6, 1871.
112,762.—GATE.—Claiborne Wright, Mason, Mason, Ill.
112,763.—BREECH-LOADING FIRE-ARM.—William C. Dodge,
Washinton, D.C.

REISSUES.

4,295.—HARNESS RING.—H. N. Eames, Newport, assignor to H. R. Olmstead and R. W. Jones, Syracuse, N. Y.—Patent No. 100,884, dated March 1, 1-71.

dated March 1, 1-71.

4,296.—CARPET LINING.—Joel F. Fales, Walpole, Mass.—Patent No. 52,853, dated Feb. 27, 1865.

4,297.—ELECTRO-MAGNETIC BURGLAR ALARM.—William B. Guernsey, Jersey (ity, N. J., assignor to Cyrus B. Martin, Newburgh, N. Y.—Patent No. 108,257, dated October 11, 1870.

4,299.—DEVICE FOR CUTTING BOLTS AND RIVETS.—Jesse Johnson, Cochransville, Pa.—Patent No. 55,391, dated June 4, 1867.

4,800.—MAKING THICK PAPER.—Samuel G. Levis, Kellysville, Pa. assignor to James C. Beach.—Patent No. 10,519, dated Feb. ville, Pa., assignor to James C. Beach—Patent No. 10,519, dated February 14, 1854; reissue No. 2,789, dated October 22, 1867; extended seven

years,
4,301.—STEAM GENERATOR.—A. L. Pennock, Philadelphia,
Pa.—Patent No. 103,363, dated May 24, 1870.
4,302.—STEAM BOILER.—Patrick Quinn, South Newmarket,
N.H.—Patent No. 110,158, dated Dec. 13, 1870.
4,303.—BUTTON HOLE.—B. M. Smith, New York city.—Patent
No. 75,212, dated March 3, 1868.
4,304.—LAMP.—Lewis White (assignor, through mesne assignments, to R. S. Merrill, Boston, Mass.; said R. S. Merrill assignor of
two thirds of his right to W. B. Merrill), Waterbury, Conn.

4,700.—ORGAN CASE.—C. E. Bacon, Buffalo, N. Y., assignor 4,700.—ORGAN CASE.—C. Baton, Banato, A. I., Sargusto himself and G. A. Prince.
4,701.—HAME TOP.—M. F. Boland, Philadelphia, Pa.
4,702.—MUFF.—Simon Herzig, New York city.
4,703.—FRAME OF A SHOW CASE.—Benjamin Hill, Malden,

4,704.—Stocking.—James Hogg (assignor to Fleming Bros.,

Philadelphia, Pa. 4,705.—Inkstand.—Thomas S. Hudson, East Cambridge,

Mass. 4,706.—Saw.—William Kidd, Duncan's Mills, Cal.

4,707.—ORNAMENTATION OF GLASS WARE.—Frederick Ladner (assignor to Ladner & Bird), Philadelphia, Pa.

4,708.—FASTENING FOR BEDSTEAD.—William H. McPherson (assignor to himself and W. N. Carr, Sr.), Nashville, Tenn.

4,709.—GARDEN TOOL.—R. A. MOOFE, Kensington, Conn.

(assignor to himself and w. N. Carl, St./), Allower, Kensington, Conn. 4,709.—GARDEN TOOL.—R. A. Moore, Kensington, Conn. 4,710.—Spoon or Fork Handle.—William Parkin (assignor to Reed & Barton). Taunton, Mass. 4,711 to 4,713.—FLOOR OTI-CLOTH PATTERN.—Joseph Robler (assignor to W. M. Brasher), Brooklyn, N. Y. Three patents. 4,714.—GROUP OF STATUARY.—John Rogers, New York city.

4,715.—Spoon or Fork Handle.—Geo. Sharp, Philadelphia, 4,716.—Back of Mitten.—W. S. Tooker (assignor to himself

4,710.—BACK OF BITTERS.—W. S. TOOKEI (assignor to minister and Elliot Thomas), Kingsborough, N.Y.
4,717.—CARPET PATIE IN.—John T. Webster, New York city, assignor to Daniel M. Read and Charles A. Read, Bridgeport, Conn.
4,718.—PAINT BRUSH.—John L. Whiting, Boston, Mass.

4,719.—SPOON OR FORK HANDLE.—George Wilkinson (assignor to Gorham Manufacturing Co.), Providence, R. I. 4,720.—INKSTAND.—L. L. Woodruff, Cleveland, Ohio.

TRADE MARKS.

188.—Boot Heel.—Francis Hacker and Fred. Richardson (assignors to "Reversible Boot Heel Co."), Providence, R. I. 189.—Soap.—Leberman & Co., Philadelphia, Pa. 190.—Dressing Compound.—E. R. Millard, Waltham, Mass. 191 to 191.—Whisky.—Mills, Johnson & Co., Cincinnati, Ohio. Four patents.

195.—Strup.—William Moller & Sons, New York city.

196.—Gray Cloth.—L. Pomeroy's Sons, Pittsfield, Mass.

EXTENSIONS.

MACHINE FOR CUTTING PASTEBOARD FOR BOXES.—Frankli

N. Clarke, of New Haven, Conn., administrator of Elizur E. Clarke, decased.—Letters Patent No. 16,719, dated March 3, 1857.

MACHINE FOR MAKING AXES.—G. F. Hutchins, of East Doug las, Mass., administrator of Charles Hutchins, deceased.—Letters Patent No. 16,732, dated March 3, 1857.

Receipts—When money is paid at the office for subscriptions, a receipt for it will be given; but when subscribers remit their money by mail, they may consider the arrival of the first paper a bona-flde ${\tt acknowledgment\ of\ their\ funds}$

Subscribers-Who wish to have their vol umes bound, can send them to this office. The charge for binding is \$1.50 per volume. The amount should be remitted in advance, and the volumes will be sent as soon as they are bound.

City Subscribers.—The SCIENTIFIC AMERI-CAN will be delivered in every part of the city at \$3.50 a year. Single copies for sale at the News-stands in this city, Brooklyn, Jersey City, and Williamsburgh, and by most of the News Dealers in the United States.

Advertisements.

The value of the Scientific American as an advertising medium cannot be over-estimated. Its circulation is ten times greater than that of any similar journal now pub-lished. It goes no all the States and Territories, and is read in all the princ pal libraries and reading-rooms of the world We inv to the attention of those who wish to make their business known to the annexed rates. A business man wants something more than to see his adver-tisement n a printed newspaper. He wants circulat on. If it is worth 25 cents per line to advertise in a paper of three thousand circulation, it is worth \$2.50 ver line to advertise in one of thirty thousand. RATES OF ADVERTISING.

Back Page - - - 1.00 a line, Inside Page - - - 75 cents a line,

Engravings may head advertisements at the same rate per line, by measurement, as the letter-press.

E. A. ARCHIBALD, MANUFACTURER OF

Cast Iron Hubbed Wheels, By his Patent Press Process. Also

Axles & Running Parts for Team Wagons Of every description.

Particular attention given to Wheels for Portable and Fire Engines.

METHUEN......MASS.

DECALCOMANIE PICTURES.
Get a list. We mail free, for \$2, a new
book of 400 Illustrated Designs for church windows; 200
for carriages; 25 Monograms, and 100 different Alphabets,
A to Z, for painters' use. 96 pages. Warranted to satisfy,
or cash refunded. W. ATKINSON & CO., 1270 B'dway, N. Y.

ROR SALE.—A BAND SAW; also, Planer, Molder, Sticker, Mortice, Tenon, Variety Lathe, Scroll Saw, Belting, etc. G. HARVEY, 23 Ferry st.

FOR SALE.—FOUNDERY AND MACHINE SHOP comprising main building, 80x37 ft., two story, Foundery, 75x37 ft., with engine, boiler, and cupola room, all of brick. Also, on premises, good brick dwelling house and office. Above property is complete, with flasks, patterns, and tools, suitable for a general jobbing business. To parties having capital, a rare opportunity is now offered for investment, in one of the best sections of the State. Address BALLARD & BELDEN, Canton, Stark Co., Ohio.

Machinists' Tools. FULL supply of Hand Tools, Drills, Reamers, etc. Illustrated Catalogue sent free, by A. J. WILKINSON & Co., 2 Washington st., Boston.

Tanite Emery Wheels A ND GRINDING MACHINES.
S. A. WOODS, General Agent.
Machinery Depot, 91 Liberty st., New York.

STEAM YA'HTS'

PNGINES AND BOILERS, manufactured by WARD & STANTON, office 52 John st., New York. Various sizes, from 24 inch cylinder and upwards, building or on hand. Send for Circular.

Canadian Inventors,

Under the new Patent Law, can obtain patents on the same terms as citizens.

For full particulars address

MUNN & CO.. 37 Park Row, New York.

RUMPFF & LUTZ,

MPORTERS and Manufacturers of Aniline ACOUST ELGS and Manufacturers of Annine L. Colors and Dyestuffs, Colors for Paperhangers and Stainers. Reliable recipes for Dyeing and Printing on Silk, Wool, and Cotton. All new improvements in the art of Dyeing, and new Colors are transmitted to us by our friends in Europe, as soon as they appear.

42 Beaver street, New York.

Portable & Stationary Steam Engines

A ND HOISTING ENGINES. A good article at low prices. Every machine warranted. Send for descriptive Price List.

H. B. BIGELOW & CO., New Haven, Conn.

PATENT BANDSAW MACHINES Of the most approved kinds, of various sizes, to saw bevel as well as square, without inclining the table, by FIRST & PRYIBIL, 452 to 456 Tenth ave., New York. Price \$250, \$275, \$350, and \$400. At present (Oct. 16), there are in operation, in this city alone, \$8 of our machines. Send for circular. Manufacture, also, an improved saw-filing apparatus; price, \$30. Have also on hand a large stock of best French Bandsaw Blades.

PORTABLE STEAM ENGINES, COMBINing the maximum of efficiency, durability and economy, with the minimum of weight and price. They are widely and favorably known, more than **750** being in use. All warranted satisfactory or no sale. Descriptive circulars sent on application. Ad dress

J. C. HOADLEY & C.O., Lawrence, Mass.

46. Cortlandt st., New York.

THOMSON'S PATENT $oldsymbol{ROAD}$ $oldsymbol{STEAMER}.$

THE only locomotive that will haul heavily loaded trains on ordinary American roads. Saves 50 per cent over horses, and does not injure the roads. Also adapted for plowing by direct traction. Can be seen in op ration near New York. Open for competition with any other Road Engine.

For full particulars, address the Sole Manufacturer in America, D. D. WILLIAMSON, P.O.Box 1809, or 35 Broadway, New York city.

 $\mathbf{R}^{ ext{ICH}}$, Rare, and Racy Reading. Wit, humor fun. Sent free. Address "BANNER," Hinsdale, N. H.

M ACHINISTS' TOOLS, at greatly reduced prices. Also, some Woodworth Planers and Second-hand Tools. 97 to 113 R. R. ave., Newark, N. J. E. & R. J. GOULD, successors to Gould Machine Co.

PIMLICO BRACES, SOMETHING NEW. THIS invention is based on a strictly scien-

tific principle, and is a valuable improvement on the principle, and is a valuable improvement on combines the qualities of Brace, and Suspender. They are unequaled for elegance, durability and comfort. Manufactured at the Monumental Silk Works, Baltimore, JOHN M. DAVIES & CO., Sole Agents, 384 & 386 B'd'y, N.Y.



Independent Steam BOILER SUPPLY, Feed Pump,

RELIABLE FOR HOT OR COLD WATER. Circulars sent free. COPE & CO., No. 118 East 2d st., Cincinnati, Ohio.

Buerk's DUERK'S WATCHMAN'S TIME DEand Manufacturing concerns—capable of controlling
with the utmost accuracy the motion of a watchman or
patrolman, as the same reaches different stations of his
beat. Send for a Circular.
P. O. Box 1,057 Boston, Mass.
N. B.—This detector is covered by two U. S. Patents,
Parties using or selling these instruments without authority from me will be dealt with according to law.

OLDEN HILL Seminary for young ladies, Bridgeport, Conn. Miss EMILY NELSON, Principal. HUNTING, Trapping and Fishing. All about it. Sent FREE. Address "HUNTER," Hinsdale, N.H.

A. LEE'S PATENT 4-SIDED MOLDING MACHINE. Manufactory, Worcester, Mass.
 DW'D P. HAMPSON, Agent, 38 Cortlandt st., N.Y.

SHIVE'S PATENT GOVERNOR WITH AUTOMATIC SAFETY CHECK PREVENTS the Engine from running away and destroying machinery. Has received the highest Premium on three occasions. A. B. LAURENCE Gen'l Agent 38 Cortlandt st., New York.

Nickel Plating.

Beardslee Nickel and Manufacturing Co., S0 and S2 Fulton st., Brooklyn, N.Y.

IGHTS sold for the use of, and instruction given in the best method of Nickel Plating. An experience of twelve years enables us to offer a solution and apparatus that remain practically unchanged for years, in constant users and the statement of the property of the proper

MILL OWNERS, ATTENTION.—Our Tur bine Water Wheels still ahead. No complications Simple, compact, and durable. Prices moderate. VALENTINE & CO., Ft. Edward, N.Y.

THE WOODWARD STEAM-PUMP MAN-THE WOODWARD STEAM-PUMP MAN-UFACTURING COMPANY, Manufacturers of the Woodward Pat, Improved Safety Steam Pump and Fire Engine, Steam, Water, and Gas Fittings of all kinds. Also Dealers in Wrought-iron Pipe, Boiler Tubes, etc. Hotels, Churches, Factories, & Public Building, 56 and 38 Center st., Low Pressure. Woodward Building, 56 and 38 Center st., cor. of Worth st. (formerly of 77 Beekman st., N. Y. Al parties are heieby cautioned against infringing the Pat. Right of the above Pump. G. M. WOODWARD, Pres't.

MASON'S PAT'T FRICTION CLUTCHES are manufactured by Volney W. Mason & Co. Providence, R. I. Agents, R. BROOKS & CO., 123 Ave. D, New York; TAPLIN. RICE & CO., Akron, Ohio.

PLATINUM. H.M. RAYNOR, 25 Bond st. N. Y.

OFFERS To Manufacturers!

ARTIES seeking locations for business will find at Burlington, New Jersey, three hours from New York and one from Philadelphia, every convenience of railroad and river traffic, coal, iron, and lumber, at the lowest prices, churches, schools, seven thousand inhabitants, and a population offering them land, buildings low taxes, a cordial welcome, and other inducements for locating. Full particulars given on application to N. SLEEPER, Chairman of Committee on Public Improvements, Burlington, N. J.

\$10 MADE FROM 50 CENTS!

OMETHING urgently needed by every-body. Call and examine, or 12 Samplessent (postage paid) for Fifty Cents that retail easily for Ten Dollars. R. L. WOLCOTT, 181 Chatham Square, N. Y.

Trade-Mark Patents.

MUNN & CO. desire to call the attention of manufac turers and business men generally, to the importance the law of patents, as applied to trade-marks for busines

purposes.
Any person, firm, or corporation, domiciled in the United States, or in any foreign country affording similar privileges to citizens of the United States, can obtain the right to the exclusive use, for THIRTY YEARS, of any TRADE-MARK. consisting of any new figure, or design, or any new word, or new combination of Words, letters, or

figures, upon their manufactures.

This protection extends to trade-marks already in use for any length of time, or about to be adopted.

Full information on this important subject can be obtained by addressing

MUNN & CO. 37 Park Row, New York.

CINCINNATI BRASS WORKS. — Engineers and Steam Fitters' Brass Work, Best Quality F. LUNKENHEIMER, Prop'r.

AMERICAN GRAPHITE CO.,, 24 CLIFF ST., NEW YORK.

MINIS AND WORKS, TICONDEROGA. Standard unequaled perfected expressly for

Stove Polish; Glazing Powder, Shot, &c.; Paint, Crucibles, Pencih. Lectrotyping, Piano and Organ action, and for tubricating mach nery of every description. Grades for Special Uses prepared to order.

Universal Wood Worker.

OR Agricultural, Railroad, Car, Carriage, and Wagon Works, Planing Mill, Sash, Door and Blind, Bedstead, Cabinet and Furniture Factories. MCBETH, BEYTEL & MARGEDANT. Hamilton, O.

\$5 TO \$10 PER DAY. MEN. WOMEN, who engage in our new business make from \$5 to \$10 per day in their own localities. Full particulars and inscructions sent free by mail. Those in need of permanent, profitable work, should address at once. George Stinson & Co., Portland, Maine.

Agents! Read This!
WE WILL PAY AGENTS A SALARY OF
\$30 per week and expenses, or allow a large
commission, to sell our new and wonderful inventions.
Address M. WAGNER & CO., Marshall, Mitch.

WOOD-WORKING MACHINERY GEN-erally. Specialties, Woodworth Planers and Ricl-ardson 8 Patent Improved Tenon Machines. Nos. 24 and 26 Central, corner Union 8t., Worccster, Mass. WITHERBY RUGG, & RICHARDSON.

L. & J. W. FEUCHTWANGER, 55 Cedar st., New York, Chemists, Manufacturers, and Importers of Specialities, Silicates, Soda and Potash, Chloride of Calcium, Peroxide of Manganese, Hydrofluoric Acid, Metallic Oxides, Steel and Glass Makers' and Potters' Articles, Publishers of Treatises on "Soluble Glass," "Gems," and "Fermented Liquors."

Scientific American For 1871.

TWENTY-SIXTH YEAR.

EVERY NUMBER is printed on fine paper, and elegantly illustrated with original engravings representing

New Inventions, Novelties in Mechanics, Manufactures, Chemistry, Photography, Architecture. Agriculture. Engineering, Science, and Art.

Farmers, Mechanics, Inventors, Engineers, Chemists, fanufacturers and People of all Professions or Trad will find the

SCIENTIFIC AMERICAN

of great value and interest.

The Editors are assisted by many of the ablest American and European Writers, and having access to all the leading Scientific and Mechanical Journals of the world, the columns of the SCIENTIFIC AMERICAN are con stantly enriched with the choicest Information.

An Official List of all the Patents Issued is published Weekly

The Yearly Numbers of the Scientific American make two splendid Volumes of nearly ONE THOUSAND PAGES equivalent in size to FOUR THOUSAND ordinary book pages.

SPECIMEN COPIES SENT FREE. TERMS-\$3.00 a year, \$1.50 half year; Clubs of Ten Copies for one year, at \$2.50 each, \$25.00, With a SPLENDID PREMIUM to the person who forms

the Club, consisting of a copy of the celebrated Steel Plate Engraving, "Men of Progress."

MUNN & CO.,

PUBLISHERS OF THE SCIENTIFIC AMERICAN.
37 Park Row, New York.

March 25, 1871.]

BAIRD'S

FOR PRACTICAL MEN.

My new and enlarged Catalogue of PRACTICAL AND SCIENTIFIC BOOKS, 82 pages, 8vo., will be sent, free of postage, to any one who will favor me with his address.

ss. HENRY CAREY BAIRD, Industrial Publisher, 406 Walnut St., PHILADELPHIA.

NEW AND INDISPENSABLE!!

JUST PUBLISHED. THE

ARCHITECT'S AND BUILDER'S **POCKET COMPANION** AND PRICE BOOK,

CONSISTING OF

A Short but Comprehensive Epitome of Decimals, Duodecimals, Geometry and Mensuration; with Tables of U.S. Measures, Sizes, Weights, Strengths, etc., of Iron, Wood, Stone, and various other Materials,

Quantities of Materials in Given Sizes and Dimensions of Wood, Brick and Stone; and a full and complete Bill of Prices for Carpenter's Work. Also, Rules for Computing and Valuing Brick and Brick Work, Stone Work, Painting, Plastering, etc.

By FRANK W. VODGES, Architect.

In one volume, full bound in pocket-book form, \$2.00. Bound in muslin, \$1.50. By mail, free of postage.

Gas Superintendent's Pocket Companion for the year 1871. By Harris & Bro., Gas Meter Manufacturers. Full bound in pocket-book form......\$2.00

Hand Book of Mineral Analysis. By Frederick Wöhler, Professor of Chemistry in the University of Gottingen. Edited by Henry B. Nason, Professor of Chemistry in the Renselaer Polytechnic Institute, Troy, N.Y. Illustrated. 12mo......\$3.00

In active preparation for early publication:

Duplais' Complete Treatise on the Distillation and Preparation of Alcoholic and other liquors. Il-lustrated. 700 pp. 8vo.

Dussauces' General Treatise on the Manufac-ture of Vinegar. Illustrated. 425 pp. 8vo. Callingham's Complete Illustrated Sign Wri-ter. 12mc

The above, or any of my Books, sent free of postage, at the publication prices. My new and enlarged Catalogue of Practical and Scientific Books, 82 pp., 8vo., sent free of postage to any one who will favor me with his address.

HENRY CAREY BAIRD,

INDUSTRIAL PUBLISHER, 406 Walnut st., Philadelphia, Pa

Rare and Beautiful Flowers

-AND-

CHOICE VEGETABLES Can always be obtained by Sovving



THE Seventeenth Annual Edition of their celebrated "SEED CATALOGUE AND GUIDE TO THE FLOWER AND KITCHEN GARDEN," is now ready for distribution. It contains Four Beautiffluty Colored Littlographs, and about 300 choice Engravings of favorite Flowers and Vegetables, 136 pages of closely-printed matter, and a list of Twenty-five Hundred species and varieties of Flower and Vegetable Seeds, with explicit directions for their culture, and much other useful information upon the subject of Gardening. A copy will be mailed to all applicants inclosing 25 cts. Regular customers supplied gratis. Address

B. K. BLISS & SONS.

Nos. 23 Park Place, and 20 Murray st., P.O. Box No. 5712. New York.

FOOT LATHES,

And all kinds of small tools. Illustrated catalogue free. GOODNOW & WIGHTMAN, 23 Cornhill, Boston, Mass.

THE BEST, CHEAPEST and MOST DURABLE non-conductor known, for sale by the Original Manufacturer, at the BOILER FLITING WORKS, 46 Courtland st., New York.

BRICK PRESSES.

OR RED AND FIRE BRICK.
Factory 309 S. Fifth street, Philadelphia, Pa.
S. P. MILLER.

COLUMBIA, S.C., March 4th, 1871.
United Sautos Pitton Co.
Gents:—Please send me one of your
Pinnes, such as is used by L. C. Carpenter
and General C. J. Stobbrand, of tas city,
Inclosed find \$299. Ship as soon as possible by steamer to Charleston. Yours,
J. W. DENNY, State Printer.

Office of J. K. COOLIDGE & CO. 244 Columbia St., Cincinnati, O., Mar. 6, 1871.
Gents:—The Piano arrived March 4th in good order. My niece his tried and is satisfied withit. We therefore submit it on on further test. Inclosed find \$200.
Please send another Piano for my daughter, on same terms, as soon as you can.
Yourstruly, JOHN K. COOLIDGE.


SENT EVERYWHERE FOR TEN DAYS' TRIAL.

Please send another Plann for my daught ber, on same terms, as soon as you can be to my come style, and have but one price for our Planus, which are all made from thoroughty seasoned, and the price of the price of

Address or apply to the UNITED STATES PIANO CO., 645 Broadway, N.Y.

PREPARED

Asphalte Roofing Felt.



THIS new prepared production is ready further trouble. It is easy of application, and does not require any repairs for a long time. It is more durable than some slates, and has been found a suitable substitute for iron or tin roofs. It has a sanded or stony surface, which renders it UNINFLAMMA-BLE and FIRE-PROOF. Exposed to the most intense fire, and sparks falling upon it, it will not propagate the fire. Under the influence of the sun it will not unly, which makes it specially adapted to hot climates. Its easy application and pleasing appearance have made it a favority roofing material throughout all the Indies and other colistricts. When used for temporary purposes it may be taken off and applied again to another construction. It replaces common Asphalting on Terraces, Lobbles, Counting-houses, Office Floors, etc.; is a great preservative against dampness and vermia, and equalizes the temperature. It is 32 inches wide, and made in rolls of 25 yards each. Send for circular to

E. H. MARTIN, 70 Maiden Lane and 9 Liberty St., N.Y.

J. J. H. GREGORY'S

Seed Catalogue, containing a list of many new and rare Vegetables, some of which are not found in any other catalogue, and all the standard vegetables of the farm and garden (over one hundred or which I grow on my three seed farms), with a carefully selected list of flower seed, will be sent free to all. All my seed is sold under three warrants:

1st. That all money sent shall reach me.

2d. That all seed ordered shall reach the purchaser.

3d. That my seeds shall be fresh and true to name.

JAMES J. H. GREGORY, Marblehead, Mass.

THE NEW WILSON



Under-Feed Shuttle SEWING MACHINES!

SEWING MACHINES!

825 cheaper than
any other!
For Simplicity, Durability and Beauty they s and
unrivelled! For STITCHI'S, HEMMING, TUCKING,
PELLING, Quilting, CORDING, BINDING, BRATDING,
GATHERING, Gathering &
sewing on pathers, they
are unweeled!
For particulars address
When Newing Machine Ca.
D. CLEYKLAND, O. Or

AGENTS WANTED. CLEVELAND, O, OF ST. LOUIS, MO.

NEW and 2d-HAND. Send for Circular. CHAS. PLAG & CO., 60 Vesey s., Ne You

MACHINISTS.

Illustratea Catalogue and Price List of all kinds of small Tools and Materials sent free to any address. GOODNOW & W.GHTMAN, 23 Cornhill, Boston, Mass.

P. BLAISDELL & CO.,

ANUFACTURERS of the "BLAISDELL"

PATENT DRILL PRESSFS, with quick return motion, Agricultural Drills, Improved Engine Lathes, from 12 in. to 28 in. swing, Planers, Gear Cutters, Boring Mills, Hand Lathes, and other first-class Machinists' Tools.

Jackson St., Worcester, Mass.

Hinkley Knitting Machine.

THE simplest, cheapest, and best in use Has but one needle! A child can run it!

Agents Wanted in Every Town.
Send for Circular and Sample Stocking to
HINKLEY KNITTING MACHINE CO., Bath, Me.

ATHE CHUCKS—HORTON'S PATENT ATHE CHUCKS—ITOTAL AND AND ADDRESS Address E. HORTON & SON, Wildsor Locks, Conn.

SILICATE OF SODA, IN ITS VARIOUS of forms, manufactured as a specialty, by Philadelphia Quartz Co., 783 South 2d st. Philadelphia, Pa.

Newspaper Advertising

A Book of 125 closely printed pages, lately issued, contains a list of the best American Advertising Mediums giving the names, circulations, and full particulars concerning the leading Daily and Weekly Political and Family Newspapers, together with all those having large circulations, published in the interest of Religion, Agriculture, Literature, etc., etc. Every Advertiser, and every person who contemplates becoming such, will find this book of great value. Mailed free to any address on receipt of 25c.

The Pittsburgh (Pa.) Leader, in its issue of May 29, 1570 ays:

The firm of G. P. Rowell & Co., which issues the interest of the contemplates of the proof of the contemplates of the proof of the p

The Pittsburgh (ra.) Leader, in his issue of any services, says:

"The firm of G. P. Rowell & Co., which issues this in teresting and valuable book, is the largest and best Advertising Agency in the United States, and we can cheerally recommend it to the attention of those who desire to divertise their business scientifically and systematically in such a way: that is, so as to secure the largest amount of publicity for the least expenditure of money."

THE CELEBRATED

Cold-rolled Shafting. THIS Shafting is in every particular superior to any turned Shafting ever made. It is the most ECONOMICAL SHAFTING to buy, being so very much stronger than turned Shafting. Less diameter as swers every purpose, causing a great saving in coupling, pulses and hangers. It is perfectly round, and made to Whitworth Gage. All who give it a trial continue to use it exclusively. We have it in large quantities. Call and examine it, or send for price list.

Address

GEORGE PLACE & CO.,

126 and 128 Chambers st., New York.

N. Y. Machinery Depot. TEORGE PLACE & CO., Manufacturers and Dealers in Wood and Iron Working Machinery, of every description, Stationary and Portable English and Bollers, Leather and Rubber Belting, and all articles needful in Machine or Railroad Repair Shops. 126 and 128 Chamber st., New York.

Sturtevant Blowers.

THESE are in every particular the best and most perfect Blower ever made. A full assortment revery size on hand, ready to deliver. Address GEORGE PLACE & CO., 126 and 128 Chamber st., New York.

URDON IRON WORKS.—Manufacturers of Punping Engines for Water Works, High & Low Pressure Engines, Portable Engines and Boilers, of alkinds, Sugar Mills, Screw, Lever, Drop, & Hydraulic Presses, Machinery in general. HUBBARD & WHITTA KER, 10 1: Front st., Brooklyn.

RIGINES AND MACHINERY FOR SALE, at a great sacrifice. Two new Scam Engines, 12 and 23 horse power; 1 Faribain's Riveting Machine; 1 large Power Shears; 1 ditto Table Punch; 2 ditto Hange Prunches; 1 set Power Bending Rolls; 10gether with a large lot of Turning Lattes, Drilling Machines, Machinists' and Smiths' Hand Tools, Pulleys, Høngers, and 6 Fairbanks' Platform Scales. Send for catalogue, or apply at the South Brooklyn Steam Engine Works, cor. Imlay and Summit sts., Brooklyn.

CHINGLE AND HEADING MACHINE-Law's Patent with Trevor & Co.'s Improvements. The Simplest and Best in use. Also, Shingle, Heading and Stave Jointers, Equalizers, Heading Tu rners, Planers etc. Address TREVOR & CO., Lockport, N. Y.

PRIZE MEDAL SCROLL SAW.—
THOS. L. CORNELL, Derby, Conn.

THE CALVERT IRON ROLLING MILLS are offered at private sale. These mills are situated in the city of Baltimore, and cover 1½ acres of ground. The Machinery is of the most approved description, for making all sizes of round and square bar iron, from ½ in, to 3 in, diameter, and flat bars of all widths, up to 7 i ches. The buildings are ample and commodious. In addition to the Rolling Mills are two brick buildings (50x125 feet and 40x96 feet), now containing an 80 H. P. Engine, and Spike Machinery, but which could be used for the manufacture of Nais, Horseshoes, or any other branch of heavy hardware. This property offers an unusual opportunity to capitalists, and will be sold at a reasonable price.

For further description address MARSHALL P. SMITH,

MARSHALL P. SMITH. THE CALVERT IRON ROLLING MILLS

N.B. PATENTED Articles introduced.
Also, State and County Rights sold for Inventors. STONE, PUGH & CO., 55 N. 6th st., Philadelphia.

1826 USE THE VEGETABLE 1870 The old standard remedy for Coupins, Colds, Consumption. "Nothing Better." CULLER BROS. & Co., Boston.

IMPORTANT

TO MACHINISTS—The Best Metal for all Machine Uses is the MARTIN STEEL, made by THEN END JENSEY STEEL AND HON CO., Trenton, N. J. This steel is made by an entirely different process from any other, and is tougher than wrought iron. It can be turned without annealing, being entirely free from hard spots. Every one who uses it pronounces it just what they have long wanted, for a multitude of uses, such as Crank Pins, Lathe Spindles and Serews, Cotton Machinery Rollers. Saw and Fan Spindles, etc., etc. Also, partentlyly adapted for Firehox Plates. Proces low. Send for further information, or a sample, stating use to which it is to be applied.

Machinery.

OTIS, BROS & CO. No. 309 BROADWAY, NEW YORK.

A GENTS WANTED.—To sell Steplens'

A Patent Combination Rule, which embraces a Rule, Level, Square, Plumb, Bevel, Slope Level, T Square, etc., in one compact tool. These instruments retail at \$3.50 each, and energetic salesmen can make money by selling them among mechanics. We warrant them in every particular, as the construction and graduation is faultless. Send for descriptive circular, cuts, and terms.

STEPHENS & CO., Riverton, Conn.

Inventor's Exchange, 245 Broadway, M. Y.,

"AM. AGRICULTURET" BURDING.

TANGIBLE INVENTION NEGOTIATED.
No goods received unless ordered.
B. F. KEMP, Proprietor.

PUMPS—For Description, Price
gal Pump ever Invented, with Overwhelming Testimony
in its favor, send for new illustrated pampliet (10 pp.) to
Messrs. HEALD, SISCO & CO., Baldwinsville, N. Y.

BEAMS & GIRDERS

'11E Union from Mills, Pittsburgh, Pa. The attention of Engineers and Architects is called to our haproved Wrought-fron Beans and Girders (patent-ed), in which the compound welds between the stem and flanges, which have proved so objectionable in the old mode of manufacturing, are entirely avoided, we are prepared to furnish all sizes at terms as favorable as can be obtained elsewhere. For descriptive lithograph address Carnegie, Kloman & Co., Union Iron Mills, Pittsburgh, Pa

WOODBURY'S PATENT Planing and Matching

and Molding Machines, Gray & Wood's Planers, Self-oiling Saw Arbors, and other wood working machinery. S. A. WOODS, 191 Liberty street, N. Y.; Send for Circulars. 197 Sudbury street, Boston.

ICHARDSON, MERIAM & CO.,
Manufacturers of the latest improved Patent Daniels' and Woodworth Planing Machines, Matching, Sab, and moding, Tenoring, Mortisieg, Boring, Shaping, Vertical, and Gircubar Re-sawing Machines, Saw Mills Saw Arbors, Scroll Saws, Railway, Cut-off, and Rip-saw Machines, Spoke and Wood Turning Lathes, and various other kinds of Wood-working Machinery. Catalogues and price lists sent on application. Manufactory, Worcester, Mass. Warehouse, 107 Liberty st., New York. 17 1



Reynolds' TURBINE WATER WHEELS,

The Oldest and Newest. All others, only initiations of each other in their strife after complications to confuse the public. We do not boast but quietly excel them all in staunch reliable, economical power. Beautiful pampliful free, GEO, TALLCOT 36 Liberty St., New York, Gearing, Shatting.

Niagara Steam Pump. CHAS. B. HARDICK,

Adams st., Brooklyn, N. Y.

MODELS, PATTERNS, EXPERIMENTAL, And other machinery, Models for the Patent Office, Ball to order by HOLSKE MACHINE CO., Nos. 528, 530, and 532 Water st., near Jefferson. Refer to SCIENTIFIC AMERICAN office.

ANTED—AGENTS, \$20 PER DAY, TO sell the celebrated HOME SHUTTLE SEWING MACHINE. Has the under-feed, makes the "lock sitch" alike on both sides, and is fully licensed. The best and cheapest Family Sewing Machine in the market. Address JOHNSON, CLARK & CO., Boston, Mass.; Pittsburgh, Pa.; Chicago, Ill., or St. Louis, Mo.

Milling Machine.

NDEX, STANDARD, UNIVERSAL, AND HORIZONTAL.—The largest variety to be found in the country, on hand and finishing. Workmanship, Marterial, and Design unsurpassed. Machines on exhibition at Fair of American Institute. UNION VISE CO. OF BOSTON. Onice 80 Milk st. Works at Hyde Park, Mass.

Andrew's Putents.

Nature S. Friction Groved, Portable, and Warchonge Hoisters.
Friction or Geared Mining & Quarry Hoisters.
Smoke-burning Safety Bollers.
O-anating Engines, Bouble and Single, 1-2 to 160-Horse power.
Centrifugal Pamps, 100 to 100,000 Gat one per Minute, Best rumps in the World, pass Mad, Sand, Gravel, Coal, Grain, etc., without highry.
All bight, Simple, Durable, and Economical.
Send for Greatlars.
WM, D. Andrews & Bro.,
444 Water street, New York.

A promum Horse and Wagon tor Agents. We descrete to employ agents for a term of seven years, to sell the Buckeye \$20.00 Shuttle Sewing Machine. It makes a stitch alike on both sides, and is the best low-priced licensed machine in the world. W. A. HENDERSON & CO., Cleveland, Ohio, or St. Louis, Mo.

A LLCOTT'S LATTHES, for Broom, Hoe, and Rake Handles, for sale by L. W. POND, 98 Liberty st., New York.

NRIVALLED Hand Saw Mill, Self-feeding, with ease. Rip 3-in. lumber; guaranteed do work of 3 men. The only hand saw machine known, does as represented. Thouls hand saw see. Send for circular. WM. H. HOAG, Sole Manufacturer, 214 Pearl st. N. Y.

TO THE WORLING CLASS.—We are now prepared to furnish et leases with constant employment at home, the wide of the leases with constant employment at home, the wide of the leases with constant employment at home, the wide of the lease with the leas

Advertisements.

Advertisements will be admitted on this page at the rate of \$1.00 per line for each insertion. Engravings may head advertisements at the same rate per line, by meas urement, as the letter-press.

New Loan of the United States. IMPORTANT CIRCULAR.

TREASURY DEPARTMENT, WASHINGTON, Feb. 28, 1871.

Public notice is hereby given, that books will be opened on the 6th day of March next, in this country and in Europe, for subscriptions to the National Loan, under the Act approved July 14, 1870, entitled "An Loan, under the Refunding of the National Debt," and the Act in amendment thereof, approved Jan. 20, 1871.

The proposed loan comprises three classes of Bonds, namely:

The proposed loan comprises three classes of Bonds, namely:

1st. Bonds to the amount of five hundred millions of dollars, payable in coin, at the pleasure of the United States, after ten years from the date of their issue, and bearing interest, payable quarterly in coin, at the rate of live per cent per annum.

2d. Bonds to the amount of three hundred millions of dollars, payable in coin, at the pleasure of the United States, after fifteen years from the date of their issue, and bearing interest, payable quarterly in coin, at the rate of four and a half per cent per annum.

3d. Bonds to the amount of seven hundred millions of dollars, payable in coin, at the pleasure of the United States, after fifty years from the date of issue, and bearing interest, payable quarterly in coin, at the rate of four per cent per annum.

Subscriptions to the loan will have preference in the following order, namely:

1st. Subscriptions that may be first made for five per ent Bonds to the amount of two hundred millions of dollars, of which there will be reserved, for twenty days, one half for subscribers in this country, and one half for subscribers in foreign countries.

2d. Subscriptions for equal amounts of Bonds bearing 3d. Subscriptions for equal amounts of Bonds bearing

one half for subscribers in this country, and one half for subscribers in foreign countries.

2d. Subscriptions for equal amounts of each class of Bonds.

3d. Subscriptions for equal amounts of Bonds bearing interest at the rate of four and a half per cent, and of Bonds bearing interest at the rate of five per cent.

4th. Subscriptions for any five per cent Bonds that may not be subscribed for in the preceding classes.

When a subscription is made, the subscriber will be required to deposit two per cent of the amount thereof in coin or currency of the United States, or in bonds of the class to be exchanged, to be accounted for by the Government when the new Bonds are delivered, and payment may be made either in coin or in bonds of the United States, known as Five-twenty Bonds, at their par value.

The coin received in payment will be applied to the redemption of Five-twenty Bonds, at their par value.

The bonds will be registered, or issued with coupons, as may be desired by subscribers. Registered bonds will be sessed of the denominations of \$50, \$100, \$500, \$1,000, \$5,000.

and \$10,000; and coupon bonds of each denomination except the last two. The interest will be payable in the United States, at the office of the Treasurer, any Assist ant Treasurer, or Designated Depositary of the Government quarterly, on the first days of February, May, August and November, in each year.

The bonds of the several classes aforesaid, and the interest thereon, are exempt from the payment of all taxes or dues to the United States, as well as from taxation in any form, by or under State, municipal or local authority.

After maturity, the bonds last issued will be first redeemed, by classes and numbers, as may be designated by but, the agents for the reasury.

The bonds of the agents of the molast one the loan in Europe are authorized to make arrangements with subscribers for the transmission of the bonds to the agents, through whom subscriptions may be received.

Subscribers in the United States will receive the new bonds of th

bonds of the agents with whom the subscriptions are made.

In the United States, the National Banks are authorized to receive subscriptions, and subscriptions may also be made at the office of the Treasurer of the United States, or of any Assistant Treasurer, or at the Designated Depositaries at Buffalo, N. Y. Chicago, Ill., Cincinnati, Ohio, Louisville, Ky., Mobile, Ala., and Pittsburgh, Penn. Subscribers to the Loan can deliver their Five-twenties at once at the Department, or to any of the Loan Agents, receiving the interest thereon to May 1, in gold, in advance, and receiving also a Scrip Certificate for the delivery of the new Bonds, on May 1, from which date they will bear interest.

GEO. S. BOUTWELL.

Scretary of the Treasury.

THE TANITE CO.,

AVING made the manufacture of Solid Emery Wheels a specialty, now call the attention of all mechanics and manufacturers to these valuable tools, and to the machinery needed for mounting and using them. The Tanite Co. manufacture machines, from \$15 to \$100 each, adaped to all the sizes and uses of their wheels. They also make to order Mandrels of any size, and they furnish Solid Emery Wheels from \$1.5 \text{w}_1\$ up to \$35.6\$. An increasing trade has spread their goods widely through the United States and Canada, and they now condently appeal to the established reputation of these goods as the best guarantee of their value. Those who are using Emery in any form are urged to give THE TANITE CO. S Wheels and Machines a thorough and fair trial. Those who are still bound down to the slavery of the File and the Grindstone will find short hours and large profits if they master the Emery Wheel instead of being mastered by old-fashioned implements. THE TANITE EMERY WHEEL is a Rotary Fle, whose cutting points never grow dull Scarcely admitted yet into the brotherhood of Labor Saving Machines, it will ocupy no mean place in the ranks! AVING made the manufacture of Solid no mean place in the ranks!
THE TANITE CO., Stroudsburg, Pa.

Engines, Tools, Machinery, etc., FOR SALE AT THE

Foot of East 12th street, New York city, MBRACING Engines, Planers, Lathes, Smith and Boiler Makers' Tools, and Machinery and Patterns of the most approved kinds, etc. Also, 1 High Pressure Engine, 12-inch diameter by 30-inch stroke; 2 Stevenson's Pat int Turbine Water Wheels, 66-inch diameter, and 1 Marine Beam Engine, 60-inches by 10-feet stroke. Send for catalogue.

JNO. S. SCHULTZE,
RECEIVER OF THE NOVELTY IRON WORKS.
New York, March 1, 1871.

To MANUFACTURERS,—Liberal inducements offered in Land and British ments offered in Land and Building Material, to those wishing to establish manufacturing in the immediate vicinity of Boston. The land has the Grand Junction and Eastern R. R. passing through it, also a water front wharfage, and every facility for the above purpose. Apply to D. B. RICH, 48 Summer st., Boston, Mass.

T NDEX PLATES for Gear-cutting Machines NDEX PLATES for dear-cutting machines of holes, or cut upon the edge for screw. Circulars, giving number of holes for cifer with any required number of holes for different sizes of index plates, sent per mail on application. Holes drilled in straight lines, of any required number to the inch. Spur and beveled gears and racks, for patterns or for use, cut to order; also, rosettes for jewelers' and watchcase makers' engine lathes. BROWN & SHARPE M'P'G CO.,

Providence, R. I.

For Grinding Sad Irons,

\$732 IN 31 DAYS,

ADE by one Agent, selling Silver's Broom, 100.000 in use. Recommended by Horace Greeley and Am. Agriculturist. One county for each Agent. Prices Reduced. C.A. CLEGG & CO., New York, or Chicago, Ill.

OR CIRCULAR OF TREMPER'S PATENT VARIABLE CUT OFF, for high and low pressure Steam Engines, address
PUSEY JONES & CO. Wilmington Delaware.

An Important Fact. MARVIN & CO.'S SPHERICAL SAFES Have never been Robbed.

reds are in use by Banks, Bankers, and Merchants.

255 Broadway, New York.

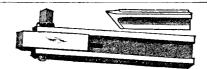
721 Chestnut st., Philadelphia.
108 Bank st., Cleveland.
93 Main st., Buffalo.

WE SEND SINGLE

DY EXPRESS to any part of the United States, and allow the purchaser to open the package and examine the watch before paving the bill. Send for our "PRICE LIST," which gives full particulars, and please state you saw this advertisement in the SCIENTIFIC AMER. ICAN. HOWARD & CO., NO. 855 Broadway, New York.

To Sawyers & Lumbermen.

THE TANITE EMERY WHEEL is the best Saw Gummer out! It cuts fast and heats but little. Wheels of all diameters, and beveled to any pattern. Saw Gumming Machine, with one beveled wheel, 10x%, costs \$19.39 net cash. Send for circulars.



Reid's Patent Cutting Tool.

THE above consists of a holder into which steel tools, either for straig! t or side cutting, are fitted, thereby saving a vast amount of forging on stock. Rights to manufacture, as well as the tools, for sale by W. T. & J. MERSEREAU, 62 Duane st.

THE GREAT IMPROVEMENT

Asbestos Roofing

FIRST PREMIUM awarded by the American Institute Exhibition

ASBESTOS ROOF COATING, for restoring and preserving old shingle, tin, and other roofs.

ASBESTOS CEMENT,
for repairing leaks and cementing joints around chimneys, dormer windows, etc.
ASBESTOS BOILER FELTING,
for boilers, steam, not air and water pipes, etc.
ROOFING AND SHEATHING FELTS,
BUILDING AND LINING PAPER,
and general Roofing Materials. Also,
ASBESTOS, Crude, Crushed, or Ground.
Full Descriptive Pamphlets, Price List, and Samples
sent free.

H. W. JOHNS, Sole Manufacturer, 78 William st., New York.

L: L: SMITH & CO., Platers,

6 HOWARD ST., New York, Between Elm and Centre.

ASBESTOS FELTING COMPANY THE best Covering for Boilers and Pipes. Office 30 Jay st., New York.

SPERM OIL, strictly pure, for SEWING MACHINES and fine Machinery, in bottles and bbls. Sample by mail, 25 cts. W. F. NYE, New Bedford, Mass.

A SPRING OF WATER AT THE TOP OF THE HOUSE.

HOUGHTON'S AUTOMA'IIC WATER LEVATOR, patented Feb. 7, 1871, No. 111,542, delivers water from the well or cistern in the tank at the top of the house. Is operated by the fire in the kitchen range without additional fuel; is simple in construction, reliable and cheap. Reliable parties wanted to introduce them into use in all the States except New England. For drawings and full description address CHARLES HOUGHTON, 41 State st., Boston, Mass.

DIAMOND POINTED STEAM DRILLS.

FOR ALL KINDS OF ROCK DRILLING, Mining, Quarrying, Tunneling, Railroad Grading, Well Boring, Prospecting, etc. Fifty to Seventy-five per cent of cost and time of hand labor saved. "Test Cores," in form of solid cylinders of rock or mineral taken out of mines from any depth not exceeding one thousand feet, showing true value, stratification, etc. No percussion. Never require sharpening. FIRST PREMIUMS awarded in both American and Europe. Illustrated Circulars sent on application. Beware of infringements.

SEVERANCE & HOLT,

Proprietors and Manufacturers.


Proprietors and Manufacturers, Office 16 Wall st. New York.

To Stove Manufacturers!

OLID EMERY WHEELS furnish the very best means of edging, fitting and grinding Stove Castings. Buy from THE TANITE CO., Strondsburg, Pa., a No. 3 Emery Grinder, with wheels 18 or 24 inches in diameter, or a No. 2, with 12 or 14 inch wheels! A No. 8, with overhead work complete, and two wheels, 24x3, costs \$244.50, nct cash. A No. 2, with two wheels, 14x2½, costs \$81.14. Send for Circulars.



Working Models And Experimental Machinery, Metal, or Wood, made to order, by J. F. WERNER 62 Center st. N.Y.



WIRE ROPE.

JOHN A. ROEBLING'S SONS, MANUFACTURERS, TRENTON, N. J.

MANUFACTURERS, TRENTON, N. J.

TOR Inclined Planes, Standing Ship Rigging,
Bridges, Ferries, Stays, or Guys on Derricks & Cranes,
Tiller Ropes, Sash Cords of Copper and Iron, Lightning
Conductors of Copper. Special attention given to hoisting rope of all kinds for Mines and Elevators. Apply for
circular, giving price and other information. Send for
pamphlet on Transmission of Power by Wire Ropes. A
large stock constantly on hand at New York Warchouse,
No. 117 Liberty street.

American Saw Co., Manufacturers of



And Perforated Circular and Long Saws. Also Solid Saws of all kinds. No. 1 Ferry st., cor. Gold street, New York. Branch Office for Pacific Coast, No. 606 Front street, San Francisco, Cal.

Planing Mills!

A 16x3 TANITE EMERY WHEEL is the Planer Knives on! It will save half the time spent on grindstones. Buy also a No. 2 Grinder, with full set of square, round, and bevel-faced wheels, to sharpen your Lathe Tools, gum your Saws, and make your Molding lists. 16x3 TANITE EMERY WHEEL is the

Swain Turbine.

"Our Low-Water Wheel from this on

WILL DOTEN PER CENT MORE WORK V on small streams, in a dry season, than any whee ever invented. Gave the best results, in every respect, at the Lowell Tests.

For Report of tests at Lowell, with Diagrams and Tables of Power, address

THE SWAIN TURBINE CO., North Chelmsford, Mass.

THE FIFTH GRAND STATE FAIR

OF THE Mechanics and Agricultural State Association of Louisiana

WILL be held on the Fair Grounds of the Association, in the city of New Orleans, commencing Saturday. Royember 18, 1871, and continuing nine days. Exhibitors are invited from every section of America. Railroads, steamships, and other transportation lines, as named in the Premium Catalogues, will carry exhibitors and their wares two and from the Fair at one half the usual rates. For further information see Premium Catalogue, which will be sent to any address free of charge.

LUTHER HOMES, Secretary and Treasurer,
New Orleans, La.

To Machinists!

NO Machine Shop is complete unless it has a No. 3 Emery Grinder with large same a No. 3 Emery Grinder, with large, coarse wheels, for heavy castings, and a No. 2 Grinder, with wheels suitable for sharpening Lathe Tools, and for general work. Lathe Tools can be ground in one fifth the time required by a grindstone, and that wit hout drawing the temper. For circulars address THE TANITE CO., Stroudsburg, Pa.



WATER-PROOF

BUILDING PAPER
(No Tar), for Roofing, Sheathing, Ceilings, Oil-cloths Shoe Stiffenings, Tags, Trunks, Cartridges, Blasting Pass-book Covers, Grain and Flour Bins, etc., for sale by J. HUNTER, Jr., Paper Warehouse, 59 Duane st., New York.

UILDING PAPER

OF THREE GRADES.

TARRED SHEATHING

For outside of Studding, under Clapboards. A non-conductor of cold, heat, and dampness. PREPARED PLASTERING BOARD, a cheap and perfect substitute for lat and plaster; makes a smooth, warm, and substantial wil, at less than half the usual cost. DOUBLE THICK ROOFING

and Quartz Cement, make a good water and fire-proof roof, for less than \$3.50 per square. Sample and Circulars sent free, by ROCK RIVER PAPER CO.,

B. E. HALE, 22 & 24 Frankfort street, N. Y.

Tonab & Harlan, Manufacturers of Valves, Gage Cocks, Whistles, Water Gages, and Oil Cups, Harlin's Patent Lubricator, Plumber's Brass Work Getty's Patent Pipe Cutter, Getty's Patent Proving Pump and Gage. No. 86 John st., New York.

T. V. Carpenter, Advertising Agent. Addres hereafter, Box 773, New York city.

Harrison Boiler.

First-class Medal, World's Fair, London, 1862. And American Institute Fair, New York, 1869. Over 1,000 Boilers in Use.

Weston's Patent Differential PULLEY BLOCKS.

75,000 IN USE.

HARRISON BOILER WORKS Philadelphia, Pa.

or, JOHN A. COLEMAN, Agent, 110 Broadway, New York, and 139 Federal st., Boston.

DOYLE'S PATENT DIFFERENTIAL

Pulley Blocks.

The celebrated Doyle Blocks have taken premiums over the differential flocks of all other makers at every Fair where they have been exhibited at the same time. WHEN YOU BUY, SEE THAT THE BLOCKS ARE MARKED J. DOYLE. Pat. Jan. 8, 1861. All others are infringements SAMUEL: HALLI'S SON & CO., SOLE MANUFACTURERS.

229 West 16th street, New York.

HEAVY CASTINGS For Forge and Mill Work. The Steam Engine Builders & Founders, New Haven, Com.

EMPLOYMENT.

\$250 A MONTH with Stencil Dies. Sam ples free. Address S M. SPENCER Brattleboro Vt.

THE

Tanite Emery Wheel.

Does not Glaze, Gum, Heat, or Smell. Address
THE TANITE CO.,
Stroudsburg, Monroe Co., Pa. A. S. & J. GEAR & CO., Boston, furnishmedian description of Wood and Iron Working Machinery and Supplies. The best in use, regardless of maker, at lowest possible rates.

To Plow Manufacturers!

JSE THE TANITE EMERY WHEEL to grind and fit your shares with THE **Allen Engine Works**

ourth avenue and 130th and 131st sts. New York city Porter's Governor, The Allen Boiler, and Standard Straight Edges, Surface Plates, and Angle Plates.

Four first premiums were awarded to us at the Fair of the American Institute, 1870. Send for our illustrated circular.

PATENT OLD ROLLED SHAFTING.

The fact that this Shatting has 75 per cent greater strength, a finer finish, and istruct to gage, than any other in use, renders it undoubtedly the most economical. are also the sole manufacturers of the CELEBRATED COLINS PAT. COUPLING, and furnish Pulleys, Hangers, etc., of the most approved styles. Price Lists mailed on application to 120 Water street, Pittsburgh, Pa. 120 Water street, Pittsburgh, Pa. FULLER, DANA & FITZ, Boston, Mass. GEO. PLACE & CO., 126 Chambers street, N. Y.

Agents Wanted. MURRILL & KEIZER, Baltimore, Md.

PAT. SOLID EMERY WHEELS AND OIL STONES, for Brass and Iron Work, Saw Mills, and Edge Tools. Northamuton Emery Wheel Co. Leeds, Mass.

FOR CIRCULAR ILLUSTRATING A NEW and greatly improved TURBINE WHEEL, believed to be the best and cheapest in the market, apply to PUSEY JONES & CO. Wilmington Delaware

Prices Reduced.



LEFFEL'S DOUBLE TURBINE.—Best Water Wheel in Existence. Send for New Price List adopted June 1, 1870.
Also, for large Wheel Book, for 1870 JUST OUT. Sent free by addressing the manufacturers. anufacturers. JAMES LEFFEL & CO.,

gfield, Ohio, and New Haven, Conn

L. W. Pond---New Tools.

EXTRA HEAVY AND IMPROVED PATTÈRNS. ATHES, PLANERS, DRILLS, of all sizes.

Vertical Boring Mills, ten feet swing, and unders, and Shears for Iron.

Office and Warerooms, & Liberty st., New York; Worat Worcester, Mass. A. C. STEBBINS, New York, Agent.

Steam Super-Heater, FOR Saving Fuel, and supplying Dry Steam of any desired temperature. Safe, durable, easily attached. H. W. BULKLEY Engineer, 98 Liberty st., N.Y.

RON PLANERS, ENGINE LATHES
Drills, and other Machinists' Tools, of superior quality, on hand, and finishing. For sale low. For Description and Price address NEW HAVEN MANUFACTURING CO New Haven Conn.

HOTCHKISS BRICK AND TILE MA CHINE.—Send for Circular to Room 7, No. 19 Cliff-street, New York.

THE "Scientific American" is printed with CHAS. ENEU JOHNSON & CO.'S INK. Tenth an Lombard sts. Philadelphia, and 59 Gold st. New York