

#### WEEKLY JOURNAL OF PRACTICAL INFORMATION, ART, SCIENCE, MECHANICS, CHEMISTRY, AND MANUFACTURES. A Vol. XVII.--No. 13 [NEW SERIES.] **\$3 per Annum.** [IN ADVANCE.]

NEW YORK, SEPTEMBER 28, 1867.

The power of the wind being free for all to use as much or little as required, the next requirement is to collect and transmit the largest amount of power in the most economical manner. The machine for this purpose should be simple, strong, durable, and moderate in cost, qualifications the inventor is


and mechanical principles, and has no delicate or fragile parts liable to be broken or deranged. The speed of the mill is controlled very effectually by the governor in consequence of its direct and absolute connection with the fans.

Fig. 1 is a perspective view of the model, the construction of the frame of which may be varied to suit circumstances. Fig. 2 is an enlarged view of the hub or spider of the wheel, showing the manner of connecting the fan shafts with the regulating power. The shaft of the wheel is hollow from end to end, and is mounted in boxes fixed on an annular plate which is free to turn in either direction by means of grooved rollers traversing a circular rail on the annular framing, A, at the top of the supporting frame. The annular plate is held in position by means of overlapping clamps or guides, B. The vane, C, can thus rotate the plate and its appurtenances so as always to present the fans to the wind.


The horizontal shaft carries a flange or spider, D, which is the hub of the wind wheel. On this are mounted the fans, the shafts, E, of which turn in boxes, F. These are plainly seen in Fig. 2. The inner ends of these shafts carry pinions or segments of pinions, G. the teeth of which mesh into a four-sided rack, H. This rack is attached to a shaft or rod sliding within the horizontal wheel-shaft, which, as before stated, is hollow. Now it will be seen that if the rack is thrown either outward or inward it will, by means of its teeth engaging with those of the pinions on the fan shafts, partly rotate the fans and present their edges at a greater or less angle to the direction of the wind.

It remains to be seen how this simple device for feathering the fans is made self-regulating. The regulator is attached to an upright shaft, I, which is hollow and has a rod running through it which connects in the usual

balls. At the top the rod connects with and operates a bell-crank



Method of Regulating the Speed of Wind Wheels. internal shaft and working in slots in the outer shaft, can with five sides and five angles. It was originally 762 feet on communicate a reciprocating movement to the four-sided each side, and is now the highest and largest building erected rack and consequently change the position of the fans. The by man. Sir Isaac Newton had devoted his time and labor regulator is driven by means of bevel gears, which conin analyzing the ancient cubit, and came to the conclunect the horizontal and upright shafts. The lever, K, under sion that it was 25 inches, and a little more. The circle which the regulator, is used to stop the mill, which is done by de- forms the correlative to the pyramid consists of 365‡ of these certain this mill possesses. It is constructed on true scientific pressing the hand end of the lever, thus elevating the cubits, thus corresponding to the year. The pyramid was made



#### TRULL'S PATENT EXCELSIOR WIND MILL.

way so as to be operated by the horizontal movement of the balls and presenting the fans edge to the wind. A catch holds | tor Alfred Iverson to Dr. Acee. They were imported the lever in place when depressed. Power can be transmit ted from the upright shaft which drives the governor, either through the medium of bevel gears or pulleys and belts.

The operation of the governor can be readily comprehended from the foregoing description. As the velocity of the governor increases, the balls fly from the center, operating the connections with the fans and presenting their surfaces at a more and more acute angle to the force of the wind, which will consequently reduce the speed of the mill. Of course, under opposite circumstances the action and result are replane to the meridian, without hieroglyphics or secret inscriptions, as all burial places of antiquity did have which are found everywhere else. The box which was found in the center of the body has been commonly supposed to be a sarcophagus, but there is no appearance to bear this theory out. No procession of priests could enter, and it is indeed difficult for any one. The granite of which a portion of the pyramid is made is not found near at hand, and indeed not closer than Mount Sinai. The structure seems to be built on the most correct principles of geometry. It concludes in pointing with the North Star, or that star which, in the precession of the equinoxes, four thousand years ago was the North Star. Professor Eaton then proceeded to show that the temperature of the central room was uniform through out, thus affording a place for keeping weights and measures; that the box affords an exact liquid measure; that water was found in the pyramid itself, thus giving pure material for careful examination; that the opening in the pyramid looked out on the lower culmination of the North Star at the time of its erection. and not on the upper, because the Pleiades would interfere with this view; and that it is on the exact spot for the purposes of taking astronomical observations.-Journal of Commerce.

# The Tea Plant in South Carolina.

A recent visit to Alfred L. Acee, M. D., near Bellevue, Talbot Co., Ga., enables us to record some facts in relation to the tea plant, which may be new, interesting, and perhaps instructive to our readers. The seeds were sent seven or eight years ago, by Sena-

from China to the Patent Office of the United States. Dr Acee placed them in a box prepared with virgin soil or chip manure until they germinated and then transplanted them as they sprouted to his garden of select fruit trees and vineyard. They there, to the number of forty shrubs, are now flourishing in everlasting green, and full of vitality notwithstanding their exposure to Summer's heat and Winter's cold, the storm and the sunshine. The shrubs are now about seven feet high. The folliage is very dense, and what is singular, if not peculiar, the shrub seems to improve and grow more

lever, the forks of which move a sliding sleeve, J, on the horizon tal shaft. This sleeve, by means of pins pressing through the | view he said that the pyramid was perfectly symmetrical,

versed. The patent for this invention, issued to Nehemiah green by striping its leaves. It presents at the same time Trull, of Shaker Village, N. H., October 4, 1864, has been in | bare twigs and tender and full-grown leaves. The seeds in force nearly three years, and a number of the mills are now size and color resemble a hazlenut, and three are contained in use, giving good satisfaction. Those interested should ad- in each capsule. The flower is white and scentless-Columdress D. Arthur Brown & Co., the manufacturers, at Fisher- | bia, S. C., Phoenix. ville, N. H.

#### Mystery of the Great Pyramids.

For several thousand years the object for which the "Great Pyramid "was constructed was a mystery to the whole world, and many of the most learned savans have exhausted surmise and speculation in their fruitless efforts to solve the riddle. A few years ago a gentleman in London, a Mr. Thomas Taylor, conceived the idea that the structure was inspired by Divine Providence to afford the Egyptians a standard for their weights and measures. This theory found but few proselytes among scientific men in Europe, but fanciful and far-fetched as it is, it has recently found an advocate on this side of the water, in the person of Professor Eaton, of New York, who read an elaborate essay on the subject the other day before the University Convocation at Albany. In support of this

KEROSENE LAMP EXPLOSION .--- Recently, as Mr. Nathan Todd and wife, of Rowley, Mass., were retiring, the latter attempted to blow out the light, which immediately communi cated with the kerosene, causing an explosion. Mrs. T. was in her night dress, which took fire, burning her severely. Mr. T. at length smothered the flames and extinguished the fire, but not until he as well as his wife was badly injured. The accident arose from blowing the flame down into the lamp. -Newburyport Herald.

Blowing down the chimney is a very poor way of extinguishing a lamp. It requires a good degree of dexterity and a considerable amount of breath. It should never be resorted to except the object be to blow up the lamp. The easiest way of extinguishing a lamp happens to be the safest; turn the wick down pretty low and give a slight puff at the bottom of the chimney.

#### THE GEYSERS OF CALIFORNIA.

The Geysers of California are situated in lateral ravines of Pluton River, a tributary of Russian River. In gaining a clear idea of the California Geysers, it will be necessary to forget the geysers of Iceland, with their columns of water and capitals of cloud. Upon approaching those upon Pluton River, your first impression is that there has been a great conflagration, and that the fire engines are blowing off steam preparatory to going home. The gorge is lined with masses of smouldering ashes, from which hot steam is being drifted by the wind, and, in some places, you can imagine that the embers are ready to relight. In the bottom of the cañon turbid and blackened water, from which vapor slowly lifts, is running among the discolored rocks. Here and there, escaping steam hisses, and, in some places, roars like the "exhaust' of an engine.

In other smaller cañons and depressions on an irregular table land, there are like appearances of chemical activity. The rocks in the vicinity are mainly sandstones and silicious slates, which are highly metamorphic. The intermediate varieties are innumerable, all belonging to the Cretaceous Series, which is largely represented in the northern Coast Range of the State. Two belts of eruptive rock have been observed in this part of the State, one lying thirty miles south, and the other found between the Gevsers and Borax Lake, twenty or more miles away. Both are on the line of former volcanic activity, and near both we find many thermal springs.

Beside hot springs, incrustations of sublimed sulphur, pumice, and the light lavas are regarded as traces of volcanic action. These are found in many places in California, and in Nevada. The writer has observed these indications near the summit of the extinct volcano, Shasta. In all cases they point to former igneous activity. Therefore, the steam springs and the Solfataras may be considered, for all practical purposes, as the poor relations of volcanoes in reduced circumstances Such are the Geysers.

Upon the 28th of May, 1866, there had been a slight fail of rain. The morning of the 30th was quite cloudy, the thermometer ranging at eight o'clock from  $60^{\circ}$  to  $62^{\circ}$  Fah. The temperature of the water in Pluton River, immediately above the confluence of the stream from the Devil's Cañon varied from  $65^{\circ}$  to  $70^{\circ}$ . At the mouth of the cañon the temperature of the water was 90°, and upon walking up the bank of the stream the different temperatures of 95°, 97°, and 100°, were noticed. A light vapor was rising from the surface of the water

The first spring where ebullition was observed had a temperature of 135°. There was a free escape of sulphydric acid from the cloudy water, and here the hot, stifling moisture be gan to make the walk one of discomfort. Upon the right hand several small springs of 190°, all giving off sulphydric acid, were boiling violently, and at the edge of a queer min iature cave on the same side, there was a furious little caul dron seething at 200°. Several of the springs had low forms of cryptogamic vegetation growing upon the walls of the basins, and, in some instances, confervæ were observed thrive ing in water of a temperature of 145° Fah. Seventy or eighty rods from the mouth of the canon, there is a jet of escaping steam, and a little further on there is an escape pipe, nearly ten inches in diameter, through which steam is forced out several feet. Part of the steam condenses at five feet from the orifice, the rest ascends as light vapor, and is borne away by the wind. The greatest degree of temperature observed was  $206^{\circ}$  Fah., where there was, of course, as in the other cases mentioned, apparent ebullition from escape of gases. In no instance was the temperature of 500° noticed, which Mr. Bowles speaks of in his entertaining "Across the Continent." Obviously, this is a slip of a flying quill.

Upon the east and west sides of the cañon, at this point, the ground is made up of decomposing rocks of clayey consistence, and of various colors dependent upon metallic oxides; each little locality seeming to be a laboratory for the decomposition of silicates. Wherever the light soil was dry, there was no vegetation whatever; wherever there was a good degree of humidity, confervoid growths were scattered. Near springs, a few rods further east, a species of grass, Panicum, was seen growing; and, in one instance, at the water's edge where the panicle was bathed in slowly-rising vapor. This species is abundant near fumaroles, which are little natural blast chimneys, lined with crystalline needles of sublimed sulphur.

This leads next to the the subject of incrustations, which for our purpose we may divide into three groups, namely: silicic acid, sulphates, and sulphur. The first comprises the crystals of quartz, which are found upon slates embedded in | ing in a perfectly straight line in a direction diametrically the soil. They are minute, but very perfect. The sulphates, such as crystals of ferric and magnetic sulphate, and the alums were not seen in their best estate. The rain of May 28th had dissolved the largest ones, and while we regretted this loss, we consoled ourselves with the thought that the rain, which had robbed us of our jewels, had added intensity to the chemical action going on around and below. It is stated upon good authority that the action is more intense during, or at the close of the rainy season, which is the winter of California. The sublimed sulphur presents the two prevailing forms : namely, that which has crystallized with free access of air and resembles the obtuse oblique rhombic prisms of sulphur familiar to chemists; and that which is produced under pressure, and has a slight inclination of the vertical axis. In some limited localities there are effloresced salts, and pale, faded carbonates. At one spot, a light green cupric carbonate was partially covered with a darker green confervoid growth, and each shaded into the other like colors on a palette

left by the heavily-charged water. Imagine, therefore, the motion of its head, as the smoke of a locomotive by the provariety of dissolved salts which must have been formed, by the over-heated steam and sulphur acids, from the rocks which are being so rapidly leached under pressure. The solutions are, almost in every case, acidulated by a high sulphur acid; free sulphur floats in the water, and sulphydric acid escapes with violent ebullition. It must be supposed that in these acidulated solutions, the iron exists as a ferrous salt, since sulphydric acid has this reducing power.

In one spring, which is very nearly neutral, the iron has been incompletely precipitated and is suspended, in the agitated water, with other insoluble sulphides. Another spring is strongly acidulated, and contains only the merest trace of the sulphydric acid, which everywhere fills the atmosphere. The rationale of the reactions observed at the Geysers is not obscure, but so far as the writer is aware, no careful analysis of the waters and sinter have been made upon the spot.—American Naturalist.

#### Correspondence.

The Editors are not responsible for the opinions expressed by their con respondents.

#### About Gravitation.

MESSRS. EDITORS :-- In your "Gleanings from the Polytechnic Association," of the meeting of the 11th of April last, published in the SCIENTIFIC AMERICAN, you give a synopsis of Mr. Malling's paper on "Molecular Motion," in which you say, "Gravitation is considered to be the resultant of equal infinite and opposite forces intercepted by matter, thereby causing a diminution of the two opposing forces between the atoms, and a preponderence of the external force, thereby impelling the atoms towards each other."

This mechanical explanation of gravity, which Newton considered as simply a property of matter impressed upon it by the Divine Creator, if I rightly understand it, I find first advanced by Prof. Bassnett, thirteen years ago, in his "Mechanical Theory of Storms," True, he advances his theory of gravity as only incidental to his main subject, yet he clearly announces the proposition that gravity is a physical effect produced by one body of matter upon another, through a physical medium, which he supposes to be the ether of the Plenists, which he assumes to possess inertia and elasticity; but if it fills all space, must be without ponderosity, in which waves are created by atomic motion, producing a propelling effect, a portion of which being neutralized by opposing waves from an opposite body of matter, the two bodies of matter are forced towards each other. On page 23 he says : "We will next endeavor to prove that the gravity of planetary matter could not exist without this ethereal medium, by showing that it is the effect produced by the interference of opposing waves, whereby a body is prevented from radiating into space its own atomic motion from the side opposite which another body is placed, as much as on the opposite side, and consequently it is propelled by its own motion towards the other body; and this effect, following the simple law of inertia and radiation, is direct as the mass and inverse as the squares of the distances."

Again, on page 155, he says: "If action be equal to reaction and all nature be virbrating with motion, these motions must necessarily interfere and some effect should be produced. A body radiating its motion on every side into a physical medium, produces waves. These waves are a mechanical effect, and a body parts with some of its motion in producing them : but should another body be placed in juxtaposition, having the same motion, the opposing waves neutralize each other and the bodies lose no motion from their contiguous sides, and therefore the reaction from the opposite sides acts as a propelling power and the bodies approach or tend to approach each other." Am I correct in understanding Mr. Walling as reproducing Bassnett's mechanical theory of gravity? Is this theory original with Prof. Bassnett, or by whom was it previously advanced? J. D. CATON. Ottawa, Ill.

#### The Comets Again.

MESSRS. EDITORS ;- I notice in your paper of the 7th inst., a communication advancing the theory that the tails of comets are composed of refracted light.

Now it seems to me that your correspondent must be somewhat in the dark, both as to the nature of light, and the observed phenomena of comets.

According to his theory, there could be but one tail to a

But the salts just referred to are those which have been posed of nebulous matter, as evidently left behind by the gress of the train.

> It is unnecessary to mention further instances, though I could bring up a number, all tending to the same end---that is, to prove that the commonly received theory concerning these appearances is as yet the nearest approximation to the the truth. P. S. YENDELL.

Dorchester, Mass., Sept. 1867.

#### Coal Oil for Fuel.

MESSRS. EDITORS :- It appears to me that Col. Foot, Spencer, and other inventors, in their experiments with petroleum as a steam fuel, have overlooked or are not well posted in one of the best and cheapest oils for that purpose, namely, coal or rather shale oil. In number nine, present volume, of the SCIENTIFIC AMERICAN, you state that petroleum heat costs six times more than coal heat at present prices. We have no assurance that petroleum will long remain at its present low price. Now what I wish to say is, that coal or shale oil, free from all impurities, and from eighteen to twenty degrees Baume, can be produced here in any quantity for fifteen cents or less per gallon in bulk. This I will prove by the following: Three years ago, I put up a number of the improved revolving retorts in Beaver county, Pennsylvania, for the purpose of manufacturing lamp oil, and completed them in time to find petroleum, too low in price and too light in gravity for this heavy oil to compete with for lamp purposes.

In working these retorts, we charged each one with seventy-five bushels or three tuns of coal six times in twentyfour hours, receiving from twenty-five to twenty-seven barrels from each retort, or about sixty gallons of oil from a tun of coal. The expenses, mining the coal, eighty cents per tun, or say, for fuel, breaking the coal, etc., \$7; eighteen tuns per retort, \$18; average labor for each retort, \$4,50. Now we have running expenses for each retort, \$22,50 per day, for which we receive twenty-five barrels of oil, less than \$1 per barrel. The freight to Philadelphia or this city is from sixty to sixty-four cents per hundred, or about \$2 a barrel, which will bring the oil here about  $7\frac{1}{2}$  cents per gallon. Of course this is without barrel, or there will be five cents added for packing.

This shale oil, in my opinion, is the only rival coal has for our Atlantic steamers. The difference of gravity between shale oil and petroleum is so great—one at twenty, and the other forty-five-shows you at once the superiority of shale over petroleum for fuel purposes. My experience has taught me that shale oil has nearly double the intensity of heat that petroleum has at forty-five gravity. C. G. W. New York.

#### An Iron Worker on Tweers.

MESSRS. EDITORS :- Our works are supplied with water taken directly from a spring flowing from magnesian limestone beds. The water is very hard, in other words thoroughly saturated with carbonate of lime in solution with, no doubt, a slight percentage of sulphate of lime. The tweers we have always used until about 18 months ago, were made either of coiled gas pipe in cast iron, or of cast iron alone, but hollow, each intended to admit a constant stream of water through it to preserve the metal of the tweer from burning. When in place in the furnace their longest duration was from 4 to 6 veeks, not unfrequently burning out in as many days.

Having heard that copper tweers had been used formerly in Europe, although now generally abandoned in favor of iron tweers, I undertook to test their efficacy. The result of the trial surpassed my most sanguine expectations. Two of them were in active use 10 or 12 months, supplied with the same hard spring water, before either of them showed any evidence of leaking from the effects of burning, and during that time no attempt was made to wash out or otherwise remove the scale. When removed, the scale proved to be about the thickness of an egg shell, compact, yellowish, and amorphous, with smooth fracture, and with little or no free sediment and no light, porous, calcareous incrustation or lumps as found in our heater and boilers.

I have sent this communication in the hope that the facts stated may prove to be of some value to furnacemen who alone can appreciate, as the result of costly experience, the loss of time and material and the damage to hearths arising from the sudden admission of water in the crucible.

Е. Н.

#### Irondale, Mo.

comet, which must necessarily be of a conical form, extendopposite to the sun, in every instance. Now let us see how this corresponds with observed phenomena.

Very few comets of large size have been attended by straight tails; that of 1744, which appeared on the 7th or 8th of March, had six tails, from 30° to 44° in length, curved nearly in a quadrant; in the appearance of Halley's comet in 1835, the tail had a strong curvature; and the magnificent comet of Donati, in the autumn of 1853, is probably within the memory of most of the readers of the SCIENTIFIC AMER-ICAN; it is this comet which furnishes my principal refutation of Mr. Wilhelm's theory.

I have open before me a monogram upon this comet, by Prof. George P. Bond, of Cambridge, published by A. Williams & Co., of Boston, in 1858; on the 25th page is a cut, which, as I can attest, is a faithful representation of the comet, on the evening of October 10th, of that year; the tail springs up from the nucleus in a sharp and regular curve, for nearly half its length; the rest drifts away to the northward in nearly a straight line, upon looking at which, it is impos-

#### Pumping Hot Water.

MESSRS. EDITORS :--- I have charge of a factory wherein are 1,200 feet of pipe used for heating the building in the winter. The condensed water from this piping is considerable and all

flows through a steam trap into a tank set in the ground ; this condensed water is nearly boiling hot. We pump this water back into the boiler again. With due deference to your opinion I must say that any ordinary pump will not do it. The effect is a pounding sound in the valve chamber, chattering of the values as though they were very unwilling to leave their seats, trembling of the pump rod, etc. (This establishment is new). After the steam fitters had got through with their work and steam put on for the first time the result

was as I have stated. I thought the trouble was in the pump, but soon satisfied myself it was not; the pump would not supply the boiler; I could not keep the water cool, and could use no other. "Necessity is the mother of invention."

I picked up a book the other day with an article in it headed "Getting Under Way," and one of many reasons given why the pump would not work was this: "The check valve may get stuck and not drop on its seat, letting the hot water sible, to me at least, to resist the conviction that it is com-flow back to the pump and bot vapor form in the valve chamit now boiling hot without any trouble.

I think, Messrs. Editors, if you invite the attention of your correspondents to this subject you will find I am right. Some may have had experierce like mine; if so I can sympathise with them, for to have a whole establishment depending on you, and a tubular boiler driven to its utmost, and then be bothered for water is not a very desirable situation. JOHN C. GARDNER.

Hingham, Mass. [Our correspondent states that he can pump hot water with the ordinary force pump, but he fails to state how he does it. From our experience we feel assured that to pump hot water the pump should be-in some way-different from one intended to pump cold water.

In starting a new engine and boiler nothing is more important than an inspection of the feeding pump. Some manufacturers are reprehensibly careless in building their pumps. The writer once started a new establishment in Nova Scotia, and after firing up, attempted to feed the boiler, but the nump refused to work. After an hour of great anxiety and labor we found one of the composition valve seats had not been put fairly into place. It stood about one-sixteenth of an inch above the hole for its reception in the casting. The consequence was that the water, backing from the boiler, went under the flange of the valve and held it up from its seat. Except for this the pump was well constructed, and after the seat was driven home no more trouble was experienced.-EDS.

#### Artificial Stone--Its Local Value.

MESSRS. EDITORS :-- I see on page 1 No. 4 Vol. XVII., dated July, an article on artificial stone, invented by a Mr. Ransome. of England. We would like to have all the information you can give us. We have concrete machines, but they do not give satisfaction. The chemical combination is too slow, and not sufficiently adhesive. We want something better, something that will not crumble down by rain and frost. If what you say about Ransome's blocks being so hard and solid is true it is the very thing we need out on the prairies for houses, barns, walls, and fences. Can you inform us what the expense per inch or foot of this material will be for manufacturing it? We have sand, gravel, lime, gypsum, salt, and soda. Now if we only knew how to mix them chemically it would be a favor of untold magnitude. We prize the SCIENTIFIC AMERICAN and expect it to assist us in overcoming the difficulties we meet with in the scarcity of We have the most beautiful, most fertile, and timber. healthful country in the world ; but the consumption of the immense coating of grasses has almost eradicated our timber. We being a fast people cannot wait till it is planted and grown. We have the material here for the stone. Now we want you to find out, and tell us all about the man ufacture, definite proportions, and machinery necessary to manufacture the stone. L. McCurdy.

Carrolton, Iowa.

[Those who are practically acquainted with the manufacture of artificial stone, are advised to turn their attention Westward. Here at the East we have an abundance of natural building material with which artificial stone is not likely to compete.-EDs.

#### The Crystallization of Honey.

MESSRS EDITORS.-I have several times seen it stated in the SCIENTIFIC AMERICAN and elsewhere, that the crystallization of honey is caused by the action of light. In opposition to this theory, allow me to present two facts. We frequently take up honey late in the season (in Nov. and Dec.) place it in tin pans and set them on shelves in the cellar. Some of the honey, of course, leaks out of the cells and in a few weeks will be found crystallized in the bottom of the pans. Yet no light enters the cellar from the time we bank the house in October until some time in March.

Again, our strained honey we put in earthern jars, and af ter replacing the covers, set them in a dark closet where no light enters. In the spring the honey that remains unsold or unused, will be found completely "candied." In my opinion exposure to the air, and cold have more to do with the crystallization of honey than light. J. L. W.

#### That Big Saw.

MESSRS. EDITORS :- In a recent article on the Emerson saw you state that the saw was capable of sawing 50,000 ft. of inch lumber in 10 hours with 50 horse power or in other words it only requires one horse power to saw 1,000 ft. of lumber in 10 hours

ber, thus preventing the valves from working." I can pump Bucksport I noticed large boulders crumbling to pieces. These boulders looked like coarse granite and varied in size from a cubic vard to fifty in dimension; they are in all stages of disintegration, some just commenced, some nearly, and others wholly disintegrated and changed to coarse gravel, which is used in some places to macadamize the roads. So far as my observation extended this disintegration was confined to a space of about two miles. I found that it was a fact well known for twenty miles around. I have been in many different countries but have never seen anything like it and it has interested me much. JAMES EMERSON. Lowell. Mass.

#### Translated for the Scientific American. Shooting Trial of the Army Target School at Spandau, Prussia.

On the morning of the 6th of July a trial of skill in musketry was witnessed by the Crown Princes of Prussia and Italy. at the target grounds of the Army-Target-practice School, and was arranged in the following manner: At the commencement five men fired five shots each at a moving target (four of a man) at a distance of 130 paces with the following result : 25 shots, 18 hits ; average hits, 72 per cent.

After this, five men fired five shots each, lying down, at some moving targets (men's heads); distance 200 paces ; result: 25 shots, 18 hits, 72 per cent. A trial in quick-firing by various marksmen was then made with the Peabody and Martini rifle and the Prussian needle gun, during one minute, lying down; distance, 400 paces; result: Peabody 12 shots, 7 hits; Martini, 11 shots, 7 hits; needle gun, 11 shots, 9 hits. A fire at covered marks (5 targets posted at proper intervals behind an embankment 10 feet high) was then commenced. Thirty men were posted in squads of ten at the respective distances of 400, 600, and 750 paces from the embankment; ten men fired at the same time ten shots each, lying down, slow fire ; result: 489 marks found in the five targets out of 300 shots. There was no sight or other guide whatever placed upon the edge of the embankment. A sort of sham fight was then executed by 96 men with 4 officers, upon the grand stand ; distances not previously given. This company took position in a wood in bodies of 24 each. At the signal, "deploy as skirmishers" one squad deployed to the edge of the wood and, lying down, commenced firing at a number (32) of half-sized figure targets; distance 200 paces; result: 120 shots, 50 hits, 42 per cent. Two targets were then seen approaching, each representing the front of a section of infantry, which advanced a distance of from 300 to 200 paces towards the edge of the wood, when they were fired upon by 24 men during one minute, quick-firing; result: 188 shots, 157, hits, 84 per cent. The enemy then retreated, but suddenly another body of imaginary troops (single figure targets but only half visible, owing to the undulating ground,) appeared at a distance of about 200 paces, whereupon two of the squads (48 men) deployed as skirmishers, firing in common time and lying down; result: 275 shots, 134 hits, 49 per cent. The enemy disappeared, when, bringing up his reserves, he suddenly displayed two targets each representing the front of half a platoon, but two squads of 24 men fired each three volleys at 300 paces distance, which caused him to retreat; result: 138 shots, 103 hits, 75 per cent.

A number of the enemy's skirmishers under cover(32 single figure targets) now became visible a little further back. when one of the squads (24 men), after having deployed as skirmishers opened fire upon them, lying down, distance 170 paces; result: 117 shots, 55 hits, 47 per cent. At the same time 10 officers, 5 on each wing of the line of skirmishers, fired the same distance at a target which was moved rapidly backward and forward (representing a man on horseback riding at a brisk trot); result: 45 shots, 40 hits, 89 per cent. Cavalry suddenly appears (large cavalry target 96 feet long, 8 feet high), and is opposed by three squads (72 men) who give a volley at 300 paces; result: 70 shots, 56 hits, 80 per cent. But the cavalry continues to advance, which is demonstrated by suddenly drawing up the small cavalry target, 48 feet long, 8 feet high, at a distance of only 200 paces, when 72 men deliver two volleys upon them, which causes them to disappear, in place of which an infantry column of the enemy, 40 feet long, 6 feet high, shows itself at a distance of 300 paces. The 72 men discharge two volleys at it; result: 144 shots, 111 hits, 77 per cent. The whole company now advances upon the enemy's column in a general attack, which ends the fight. The trial was concluded by firing with ordinary cartridges at a barrel of powder, also with explosive cartridges at a wooden wall made of two sides of boards with straw packing. The powder barrel exploded at the first shot

remains in the state of a dry, fine powder, somewhat similar in its consistency to molders' sand, and in this form it is employed in the streets. The roads to be paved are first covered with a layer of concrete made of gravel and cement, and this layer is carefully dried before the application of the asphalt cover. The asphalt powder is then reheated and spread over the surface of the concrete in an even layer of about four centimetres, or  $1\frac{3}{5}$  inches, in thickness throughout. After this the powder is rammed and compressed by means of heated cast-iron rams worked by hand. This being done, a heated roller is passed over the surface. The roller weighs about four hundred weight, and is repeatedly traversed over each short length of pavement newly rammed in. Two larger rollers, one of sixteen hundred weight and one of about two tuns weight, are afterward employed for flattening down the surface of the whole. The pavement is finished and ready for use immediately after cooling, say two or three hours after the first roller has completed its work. The asphalt pavement has now had an extensive and complete trial, and its advantages are very numerous. There is neither dust nor mud produced by it, and its surface wears no more than one milli metre, or one-twenty-fifth of an inch in thickness per annum in streets having a lively traffic. At the beginning there is a compression caused by the weight of the vehicles rolling over the pavement, but the whole gets soon into a state of uniform density, and the street then remains in a perfect state for a long time, requiring very little repair. There is no noise whatever from the wheels of carriages in asphalt-paved streets, so that there is a certain danger caused by this to pedestrians from the want of warning of the approaching carriages. This, however, disappears by degrees, as the public become more and more acquainted with this kind of pavement. The tractive force required by the carriages passing over asphalted streets is very considerably reduced, and still more important is the reduction of the wear and tear of carriage wheels, springs, and axles, a reduction which is due to the absence of all concussion and vibration in the rolling of the carriage wheels over the smooth and uniform surface of the street.—Engineering.

#### Causes of Acute Bronchitis.

In our climate, both forms of the disease are very common. The essential feature of the disease consists in an inflammation of the bronchial tubes, and is commonly produced by cold and moisture, applied generally or locally, as by means of damp clothing, or exposure to a cold, moist, variable atmosphere, especially, after the body has been overheated by exercise or crowded rooms, or the inhalation of metallic dust or gases. Dr. Charles T. Jackson, the distinguished chemist of Boston, nearly lost his life on one occasion by an attack of acute bronchitis, caused by the sudden inhalation of chlorine gas. Ipecac, in powder, when inhaled by some individuals, will cause bronchitis. The dust of newly cut hay, and the pollen of the rag weed, in some persons will produce the same effect, also the flowering of roses, and the inhalation of dust, exhaled from the foliage of growing plants and trees. Hooping cough is no doubt a certain form of bronchitis, induced by a specific morbid poison directly on the bronchial mucous membrane.

A very severe form of bronchitis often accompanies some of the eruptive fevers, measles, scarlatina, and small-pox, constituting a most dangerous and sometimes fatal complication. In measles, the recession of eruption is frequently followed by a great increase in the bronchial disorder, which is announced by the great increase of cough, and sudden oppressive dyspnœa. From the suddenness of the production and disappearance of the latter symptoms, which is occasionally observed in the cases, it has been suggested, that it is possible they may be rather congestive, than inflammatory, although if the congestion continue, bronchitis is the final result.

There are also many chronic diseases which may be said to favor the developement of acute bronchitis, these are Bright's disease of the kidneys, and diseases of the heart and lungs. It often occurs during the progress of pulmonary tuberculosis, and sometimes proves very fatal to the patient .-- Med. & Surg. Rep.

DISINFECTANTS .- Mr. Crookes, says the Medical Times, has shown that the favorite disinfectant, chloride of lime, is about the least efficient of any of those substances reputed to possess disinfectant qualities. Chlorine itself is very little better, for if used in large enough quantities it will in time destroy the virus, but as it acts by way of oxydation, and as living virus resists this longer than dead oxydizable matter, before the gas can attack a virus everything else that it can oxydize will be oxydized first. And if when pure, chlorine is so slow of acting, when adulterated with eighty per cent of lime, its value is proportionately less. In sulphurous and carbolic acid, on the other hand, there are substances absolutely destructive of every kind of living thing of low organization, such as cattle plague virus is supposed to be. These substances, besides destroying the virus, attack it at once, and arrest all putrefying tendency.

This assertion of Emerson's that with his saw, "it only requires to saw 1.000 ft. of lumber (inch) in 10 hours, one horse power" has done me a good deal of damage because with my experience I find it to be impossible.

Another assertion of Emerson's is "that it only requires 15 horse power to drive a 52 inch circular saw of his make as strong as it could be driven, and that it would at least cut 10,000 feet of inch lumber in 10 hours."

Now I would feel obliged if you would give me your opinion as to the feasibility of the foregoing and also how much power it requires to cut 10,000 feet of lumber per day with a 52 inch circular saw, as I would like to know whether the result of all my experience has left me in the wrong.

#### LAMAR FOOS.

New Haven, Conn., Sept. 6, 1867.

[Before we comment on the above perhaps Mr. Emerson and the correspondents will express their views on the subject.-EDS.

#### Rapid Disintegration of Granite.

MESSRS, EDITORS :- A few weeks since, as I was going from

and the wall ignited after firing the second shot.

#### ASPHALT PAVEMENT IN PARIS.

Visitors to Paris are generally surprised at the appearance of the pavement of a great number of streets in the central parts of the town, and still more at the peculiar mode of making and repairing this asphalt pavement if they chance to see those operations carried out. The asphalt pavement was introduced in Paris in 1854, by M. Momberg, chief engineer, and M. Vandrey, engineer of the municipal service of the town of Paris. The first street paved in this manner was the Rue Bergère. The asphalt used for this purpose is a natural composition of pure carbonate of lime and of bitumen or mineral tar. It is found in abundant quantities at Seyssel (Ain) in France, and at Val-de-Travers, in the canton Neuchâtel, in Switzerland. In the first-named locality the layers of bituminous limestone are from four to seven yards deep, and of very uniform composition, containing about sixty-six per cent of bitumen and thirty-four per cent of carbonate of lime. The natural stone is crushed into powder by machinery, and after-Bucksport to Ellsworth, Me. some five or six miles beyond ward heated to a temperature of about 140° Cent. It then one person, and seriously injure two others.

DEATH IN THE BOTTLE.—A singular explosion case is reported by the engineers of the Manchester Boiler Association. An earthenware bottle of about a quart capacity was used. when full of hot water, as a bed warmer. After filling it on a previous occasion, the cork was tied down with a waxed end. When the bottle was next brought into requisition, instead of being emptied of its cold water and refilled with hot, it was put, all tightly corked, into the oven of a kitchen range, to be heated up entire. In a short time a violent explosion took place, the bottle was burst, and pieces of the oven door were thrown into the room with such violence as to instantly kill

# Scientific American.

#### Improvement in Fountain Pens.

Much of the annoyance of the fountain pens which has prevented them from being generally adopted, has arisen from the difficulty of replenishing the fountain and of insuring a regular flow of ink to the pen nibs. The pen repre sented in the accompanying engraving is believed by the inventor to obviate these difficulties and to be as handy and convenient in use as the ordinary pen. The holder is double. like that of the common pen and pencil case, one part, A, sliding within the other, B. This latter is furnished at the top with a tapering pipe, which, when the case is to be filled, is placed in the ink, and the portion, A, worked up and down. This produces a vacuum or "suction," and the ink rushes up

case, A. This head is packed on its periphery, with a ring, D, of rubber or other suitable material to make it fit the interior of the outer case air tight. A bent tube, E, leads from the reservoir, A, to the pen, F, and conducts the ink to near the nibs. The flow is regulated by the thumb screw, by which the inner end of the tube, E,

the pipe, A.

Letters Patent, obtained through the Scientific American Patent Agency, were issued Aug. 13, 1867, to Jas. S. Charles, Box 245, Omaha, Nebraska, who will answer all inquiries rela tive to the improvement from those interested.

#### Improved Safety Governor and Valve.

The damage resulting from the breaking or slipping off of the governor belt of an engine, or when any accident disconnects the governor from the other machinery, is frequently great. It can be avoided only by some automatic or self-operating attachment to the governor which will instantly close the throttle or the inlet valve and stop the engine. This is by rarefying the air, caused a steady current up the shaft,

vings. It has had a seven years trial, and in all cases performed its allotted task satisfactorily.

One of the illustrations exhibits a perspective view of the governor and a portion of a steam chest, and the other a vertical section. By an examination of the latter the construction and operation of the governor can be plainly seen. A is a cam lever having a spiral groove, which works on a stationary pin and raises the balls of the governor from the position shown in the lower dotted lines to that they occupy in the engraving. It will be seen that this movement operates the valve, N, and permits the introduction of steam in the direction indicated by the arrows. When the engine is started, and up to speed, the balls rise, their governing range being between their position as shown and the upper dotted circles. When the balls fall to the point indicated by the lower dot

ted circles the safety valve closes the steam ports instantly and stops the engine. This can never occur except the balls be deprived of their rotary movement from accident or otherwise. The other parts of the governor are sufficiently well represented in the engravings to render particular reference to them unnecessary. It will be noticed that the vertical motion of the valve is very slight, so that the governor is very sensitive to the slightest change in speed. It proves to be admirably adapted to rolling mills, where engines are subally overcomming "back lash." The manufacturers have so had to driving air on the face by means of four fans driven much confidence in its superiority that they propose to send by an eight horse steam engine. This proved perfectly sucone or more to engine builders, and if, after thorough trial, cessful. they do not give entire satisfaction, to return the money and expense of freight.

This tunnel affords, it is believed, the first instance where | tion of a light placed in the tunnel under the tower could be a complete section of an extinct volcano has been opened out. The rock in the tunnel is a series of lava streams and beds of tufa, intersected by vertical dykes of phonolite. The lava streams generally consist of scoria, overlying a coarse pink trachyte, which passes gradually through shades of gray, purple and blue into a black finely-grained dolorite, intensely hard and tough; the lightest and softest rock being at the top, and the densest and blackest at the bottom. Regarded from an engineering point of view, the work is considered eminently successful.

Wherever difficulties have been met they have been quickly and successfully overcome. A siphon six hundred yards long and through an opening, C, in the head or end of the inner was employed for the drainage of the upper half of the tun-


rated with great exactness. It has been by this means that the alignment has been tested from time to time and the proof of the correctness of the system has been established by the present result.

In spite of the peculiarity of the work, the health of the men has been generally very good. Accidents have been of rare occurrence, and of comparative unimportance.

#### Lobsters.

Crabs are to lobsters what the True Flag is to the New York Ledger-the same thing only with "no continued tails." Cuvier, the French naturalist, calls them the short-tailed lob-

lobsters. The principal difference is in the length and structure of that member. If you are an eater of lobsters you will be thankful for the variations, for the most available flesh is in the tail, which is still more interesting to the anatomist for its complex structure, the muscles making a curious network, crossing in every direction, to give the necessary



#### CHARLES' PATENT FOUNTAIN PEN

to the requirements of the case, and has been not only effective but simple and comparatively inexpensive. The engineers of the Mont Cenis tunnel have found it necessary to adopt similar means of ventilation in that famous work. In the first instance air was driven in by fans worked by horsepower, but this soon proved quite insufficient; and when the works extended some distance, much time was lost owing to the difficulty of getting rid of the smoke. To obviate this on the Lyttleton side, the upper portion of the tunnel was partitioned off by a floor or brattice, about nine feet above rail level, forming a smoke flue connected with one of the shafts, at the bottom of which was placed a furnace, which, effectually done by the governor represented in the engra- | and drew the smoke away from the face of the workings.

may be removed from or advanced to the inner surface of |nel. The system of ventilation has proved perfectly adapted | variety to the movement of that organ and its appendages. The tail is sheathed in scale armor, of which the lobster is probably the oldest wearer-six horny rings, armed with sharp points at the termination of the upper arch, and in the center of the lower, and so beautifully jointed that one plays into another with great ease, but let little fingers beware of getting caught among their thorns when the lobster rolls up his tail for a leap. Fastened to the lower segment of the rings are little hairy swimmers or "false feet," on which the female lobster glues her eggs, and carries them till they are hatched. You will see them, like the fine clusters of red beads, on the boiled lobster. You fancy, perhaps, that the splendor of the shell of the boiled lobster is his badge of seamanship-the red shirt : but he does not wear it upon ordinary occasions. It is the gay dress he puts on in which to

appear in society, while his home suit is of dark green, touched with a dull red here and there. Hot water brings out his beauty, as affliction does the character of a saint

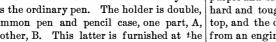
Feeders on lobsters are warned against the fatal charms of some mysterious "lady," found in his head, as they say, rather loosely. But the lady is not so attractive as to be dangerous, and perhaps not dangerous in itself if it were attractive; and it is not found in the head. It is simply the stomach, placed in an economical nearness to the mouth; for the lobster is a greedy eater, and very far fram select in his choice of meat. A sort of bony framework, peculiar to this crustaceon, keeps the stom ach distended even when empty. On these ribs are five teeth, by which the voracious lobster is enabled to chew his meat after he has swallowed it-an arrangement that would be invaluable to our hasty feeders. who bolt their food



212.97.6

A similar plan was adopted at the north end, the chimney | and run. The membrane of the stomach distended by these of a forge being led into the shaft, and answering the purside this system answered perfectly well, and the ventilation has continued good ever since; but on the Heathcote side

original "hoops." and somewhat wrinkled, forms the dress of pose of a furnace, but the brattice was only continued for a the "lady;" and where the ribs of this queer skeleton meet, short distance beyond the upcast shaft. On the Lyttelton | the bony knob makes her head; and the "poison" is in the contents of the stomach, as well it may be, for the lobster feeds on every dead thing he can lay his five pairs of jaws to ! where the work for the last quarter of a mile has been driven Jaws, I say; but I might say feet, for to the oddity of having by a top heading (the temporary floor being left above the his ribs in his stomach, and his teeth on his ribs, he adds that permanent rail-level for drainage purposes) the ventilation of having five or six pairs of legs in his mouth. From their ject to frequent sudden strains and also in grist mills, effectu- at the close of the work became sluggish, and recourse was use and place we call them jaws; but from their structure and succession they seem to be a continuation of the series of feet. The lobster's eyes are complex, or composed of many lenses, each a perfect organ of vision. They are hard and horny without, and put at the ends of two jointed fingers, which he runs out of the window of his head when he wishes to look about him, but when he sees danger ahead, he pulls them in and stores them away behind a thorny beam, which projects where his nose should be. Like fishes, the lobster breathes through gills. The single, broad band of plate armor that covers his body comes down and forms a protection for the gills, under its projecting eaves. This keeps them from drying up in the sun, and enables him to live a long while out of water. In common with crabs of all kinds, the lobster has a trick of throwing off his legs just when a boy would be for taking to his, that is, when he gets caught. This is done neatly at the joint nearest the body; and after a few days, without a drop of restorative or invigorator, a new member sprouts, and soon replaces the old one. If, as Darwin would say, we have all been lobsters, what a pity that in the progress of the species this knack should be numbered among the lost arts.-George S. Burleigh, in "Our



It was patented Oct 11, 1859, and reissued May 13, 1862. Glen & Hall of Rochester, N. Y. are the sole manufacturers. and to them all letters desiring further information should be addressed. See their advertisement in another column.

#### A Tunnel Through a Volcano,

English engineers have nearly completed a railway tunnel through a volcanic range in New Zealand. The plains of the Canterbury settlement, in the southern of the two great islands of New Zealand, are divided from the port of Lyttleton by almost impracticable hills, and in May, 1861, the local government accepted an offer to complete a line of railway from Lyttleton to Christchurch in five years; the cost of a tunnel two thousand eight hundred and thirty-eight yards long, and called the Moorehouse Tunnel, being fixed at £195,000. The works were at first carried on under great disadvantages, on account of the Otago gold fever and other causes.

The system employed to secure the correctness of the alignment of the two ends of the tunnel was very simple. A permanent mark was fixed in the center line of the tunnel, on a tower built on the dividing range, nearly mid-way between the two ends. A transit instrument being placed on the meridian of the tunnel, as well as of the tower on the hill, it could be seen at once whether the flame of a candle in the center line of the work inside the tunnel was in a vertical plane with the mark on the tower. But it was also desirable in case of error, to have the means not only of correcting, but of calculating the amount of such error, and this could be readily done. The permanent mark on the central tower consisted of a batten six inches wide, with a black stripe one inch wide down the center. The eye-piece of the transit instrument being furnished with five vertical wires placed at equal distances apart, the value of the space between any two wires at a distance equal to that of the mark on the tower could be ascertained by reference to the width of the batten, which thus gave a scale by which the error in the posi- Boys and Our Girls."

### Science Lamiliarly Illustrated.

#### What Old Leather and Bones are Good For.

Articles are not to be despised because worn out, for wearing out means, almost always, only a change of use; when an article becomes useless for one purpose its being fitted for others. This fact is well exemplified in the value of old leather and bones. Let us consider the latter first because of its variety of uses. The fresh bones from the butcher's stall, as those of beef, which have been entirely stripped of the flesh, are excellent bases for soup. Indeed, bones alone make a far better soup than meat alone; and even after being cooked, unless boiled, bones are superior materials for this purpose. Even the rib bones of a piece of roasting beef, after having been placed once on the table, although marrowless, are good soup bones, and the skeleton of the turkey, gosling, or chicken, which as a roast has done its duty, will make a nourishing broth. Gelatin and not fat is the true foundation for soup, and this is largely contained in bones. So much for the domestic uses of bones; now let us look at their other uses.

First, then, the bone boiler deprives them of their fat, which is used for a hundred purposes, from the basis of fancy soaps and pomatums to the "slush" for ships' masts. The gelatin becomes the "isinglass" put up in fancy colored papers and sold at the groceries for making jellies, soups, and blanc mange; or it enters into the composition of jujube paste and gum drops. Old bones are the foundation of the much valued fertilizer known as superphosphate of lime. Ground and mixed with sulphuric acid they restore to the soil what it had given us in our wheat.

But they are almost invaluable in the arts. Very much of our "ivory handled" cutlery, probably nearly all of our ivory handled umbrellas, parasols, and whips, many similarly ornamented canes, etc., are handled with bone and not true ivory. In fact, some of the bones in our domestic animals approach very nearly in texture to genuine ivory. We have seen a complete set of dental instruments handled with horse bones, which made as fine an appearance as the real ivory. Bone buttons are so commonly used that only an allusion to them is necessary. Almost all, if not quite all the phosphorus employed in the arts and sciences is procured from old bones. It is probably the most valuable extract which bones yield.

But it may be questioned whether any other use for old bones can equal in value that to which they are put in the manufactures of iron and steel; and here comes in the value of old leather. The carbon contained in bones and leather is a necessary element in case-hardening iron, and also in some instances of hardening steel. For the first purpose prussiate of potash, or ferro-cyanide of potassium is largely used, but it is a general belief among mechanics that its effects are not so thorough as those from the employment of ground bones and leather scraps. The article to be carbonized or casehardened is packed in an iron box with the ground bones and leather and exposed to a red heat for several hours-more or less, as the depth of the cementation desired-then removed and plunged into water. Its surface becomes hardened steel. For some parts of gun work and of machinery this is a very necessary process.

Then there are occasions when an extra hardness to steel is desirable; such as the hardening of dies for "raising" the steel "mills" used in engraving calico-printing rollers. These are treated in precisely the same manner as articles of iron to be case-hardned. They are prepared for being engravedwhich is done by hand-by being deprived of a portion of their carbon by a process of annealing, when they become nearly if not quite as soft as silver. To harden them this carbon must be restored, and for this purpose it is doubtful if anything is better than the old bones and leather scraps which we so thoughtlessly cast aside as valueless. Fortunes were made during our late war by gathering and sending to market the bones of horses, mules, and the edible animals which accompanied our armies, together with the cast-off scraps of leather, in the form of equipments. The above are only a part of the uses of these despised articles, but our object was mainly to draw attention to the value of what are too often considered used up and worn out materials.

#### THE EXPENSE OF A HERO.

The old saying that republics are always ungrateful should not be accepted without liberal exceptions. While republics, as history shows, are for the most part very parsimonious with respect to expenditures which are really im--except perhaps when their existence is at stake then money flows like water. But, on the other hand, when expenditures the most lavish, which cannot in any way benefit the nation, are necessary for some ostentatious purpose, the amount is immediately forthcoming. No voice is raised against them, no one apparently possessing the courage to brave the indignation of those noisy patriots who are always ready to grant any sum they think necessary for the display of national vanity. A case in point is the vast and quite unnecessary expense incurred in sending the immense wooden frigate Franklin, to Europe for no other object, in reality, than to give two or three naval officers and their wives a change to indulge in the reciprocity of champagne, balls, and dinners

bers, nearly a million dollars a year, and this to keep a vessel in commission in foreign waters which is utterly useless as a war vessel. As far as a representative of actual power is concerned, there is not a cadet in any of the European schools who does not know that the poorest of their iron-clads could set her on fire with their shells, blow her up, or sink her with her army of sailors and marines, in a very short time.


The *Franklin* is the representative of that obsolete class of kindling-wood vessels which can never again be used to advantage in Naval warfare. It is true they are very elegant as yachts, but it would be almost as agreeable and far less expensive—when it is deemed necessary by the Hon. Secretary for our gallant admirals and their families with their ladies' maids, to air themselves in foreign parts at the expense of the Nation—to supply them with a steam yacht, about one-fifth the size of the *Franklin*—in fact such as are used by many of the English swells, Mr. Lancaster, for example. A yacht such as we have suggested could, of course, save the immense expense of a regiment of men, and a few brass howitzers would answer just as well for salutes as the tuns of cast iron installed in the *Franklin*.

The money saved might be devoted to the benefit of the one armed and legless Union soldiers one frequently sees about the street operating on grind organs.

A friend at our elbow hints bravery and bloody combats. Admitted, but then let it be borne in mind that frequently more men were killed and wounded in before-breakfast skirmishes in the Armies of the Potomac and the West than in both the engagements of Mobile and New Orleans put together.

#### VOGELMANN'S COMBINED STEP AND EXTENSION LADDER.

This combination ladder appears to be exceedingly simple in construction and easily adjusted. The main portion, A, is furnished with steps, while the other, B, has simply "rounds." As a step ladder, B is a support or brace to A. In the bars of A, are channels or grooves in which slide the ribs of blocks,



C, connected by a strap or clamp, D, which projects at the back sufficiently far to receive a bolt or rivet that acts as a hinge to attach the portion, B, to the step ladder, A. At or near the upper step of A is pivoted a double hook, seen at C and E, the swing of which is governed by a semi-circular guide. A line or iron rod, F, prevents too great a spread of the two portions when combined as an ordinary step ladder, while the engagement of the lower prong of the double hook with the upper round of B, holds the two parts in their relative vertical position.

When used as an extension ladder the part, B, is slid up on A to the requisite point and held by the engagement of the urper prong of the double hook with one of the rounds of B. Thile The union and steadiness of the two parts in this position is further assured by ribs on B fitting in channels in A, as well as by the rigidity of the clasps, D. By unhooking the line or rod, F, and sliding B with its blocks, C, and clamps, D, entirely off, the two ladders can be used separately, and whether thus separated or together the two can be folded instantly for purre is Patented July 30, 1867, by Timotheus Vogelmann, who ourare Ohio.

#### Editorial Summary.

ELIMINATION OF HYDROGEN.—M. Heurtebise communicates to a late number of L, *Invention* a plan for producing and economically employing hydrogen gas, which is both new and valuable. He places charcoal in a retort and raises it to a red heat, then passing a stream of carbonic acid over it, each molecule of the acid absorbs two atoms of carbon forming two molecules of exide of carbon. In another retort heated red hot he passes two currents, one thus obtained and another of superheated steam, when two atoms of carbonic acid and two equivalents of hydrogen gas result. The carbonic acid gas is again passed over the heated charcoal and four equivalents of hydrogen are obtained. A continuous action is thus kept up, with a steady supply of hydrogen.

THE PNEUMATIC IN FRANCE.—Written telegraphic dispatches are transmitted from the central telegraph station in Paris to various other points of business through iron tubes three and a half inches diameter, laid down not very far under the surface. At each station there is a reservoir of water compressing by its weight a reservoir of air beneath it. The telegrams are placed in a cylinder fitting the tube air tight; the compressed air is turned on, and the cylinder with its roll of dispatches is shot through to the next station, or, if by any chance it sticks fast at any point, the water from the reservoir is let in, and by the fall of water the point of stoppage is marked. The system is as simple as it is economical.

THE GLOVER MUSEUM, a valuable collection of specimens of natural history, has at length come legally into the possession of the Government. The price paid was \$10,000. The collection is the result of fifteen years spent in scientific research by Mr. Glover and the expenditure of several thousands of dollars. The museum, which now fills two rooms in the Patent Office building, will soon be removed to the new building, now in process of construction for the Agricultural Department, and it is to be made the nucleus for an extensive collection of specimens and books calculated to impart information on the various branches of industry connected with agriculture.

TREDEGAR IRON WORKS.—These works, at Richmond, Va., covering eight acres of ground, employed during the past month six hundred hands, and disbursed \$25,000 in wages. The Richmond *Dispatch* says :—"Among the heavy jobs just completed and now being shipped, are two iron bridges of superior construction. One of these is for the road now building between Columbia, S. C., and Augusta, Ga. It will cross the Congaree river, and consists of three spans 160 feet long and seven spans 80 feet in length. The aggregate weight of this bridge will be within a fraction of 500,000 pounds. C. Shaler Smith, Esq., of Baltimore, is the engineer."

MAP OF THE MOON.—Our nearest planetary neighbor is being mapped out for our inspection and study, on a scale of 200 inches to the moon's diameter. The work has been undertaken by an English scientific body, and two sections just completed comprehend two areas of twenty-four superficial degrees each, which are equal to 17,688 square miles in the two. On these sections the plains, craters, mountains, valleys and other objects are laid down in outline, each known object being referred to in the text accompanying the map.

FRENCH VELOCIPEDES.—In Paris the young men have inau gurated velocipede clubs, and may frequently be seen riding through the streets at a great speed. The fabrication of these vehicles has been brought to such perfection, both for velocity and lightness, that at high velocity they are scarcely visible, and the man has the comical appearance of flying through the air on an imaginary tread mill. Experts in this mode of locomotion make twelve miles an hour, and a higher speed will be attained.

To IMITATE MAHOGANY.—The surface of any close-grained wood is planed smooth, and then rubbed with a solution of nitrous acid. Next apply with a soft brush a mixture of one ounce of dragon's blood dissolved in a pint of alcohol and with the addition of a third of an ounce of carbonate of soda. When the polish diminishes in brilliancy, it may be restored by the use of a little cold-drawn linseed oil.

POISONING BY CHLORINE VAPOR.—Professor Maisch says that a direct antidote to the poisonous effects of the inhala tion of chlorine is sulphuretted hydrogen, the halogen combining instantly with the hydrogen, liberating sulphur. The professor has tried it himself after accidentally inhaling chlo rine, and obtained immediate relief. The same remedy would doubtless be effectual in the cases of bromine poisoning.

If this expensive and idle excursion could raise the price of American securities in foreign markets, we would certainly have nothing to say, thinking perhaps that the game was worth the powder; but it can have no more influence on our national progress or security than would be secured by letting the match-wood *Franklin* go over Niagara Falls.

It is quite safe to assert that the expenses of such a craft in any as the *Franklin* are over \$2,000 per diem; or in round num-



e vast andMaking Railroad Iron Direct From the Furnace.e immenseMr. Daniel E. Brady writes us that he is erecting a furnaceject, in re-<br/>heir wivesfor producing steel and iron for making railroad bar direct<br/>from the furnace, and that it will be in operation by Sept. 15th,<br/>when he will invite all interested in steel and iron to witness<br/>its operation. The furnace is located one-and-a-half miles

ice from Rockbridge, Alum Springs, in Rockbridge county, Va., ly and only six miles from the Virginia Central Railroad.

SALT FOR INVALIDS.—" Should salt be used as seasoning in rice or any other article of food prepared for invalids ?"

No. Salt should not be used by either sick or well people such a craft round num-Health.

DENTAL AMALGAM.—A young lady who had been languishing for several years in St. Louis under a mysterious disease which baffled the skill of the most eminent physicians, it has been ascertained by a dentist, was dying from a slow poison distilled through the system by the amalgam with which two of her teeth had been filled.

ASPARAGUS is a very healthful article of diet, for the reason that it is nutritious, easily digested, and contains no proper ties which are injurious to the human organism.

An interesting historical print, a fac-simile of the death warrant of Charles I. of England, has been issued by Thos. F. Carter, Louisville, Ky.

Two English inventors have just exhibited in the streets of Paris a musical locomotive, which ran backwards and forwards to the air of "The Tannhauser March."

NEW NOMENCLATURE OF DISEASES .- The result of labors extending through several years, of committees appointed by the London College of Physicians appears in a new nomenclature and classification of diseases. This work has been prepared voluntarily and gratuitously, and will henceforth be used by the medical departments of the English army and navy. Each title is translated into the Latin, French, German, and Italian languages, so as to come into general use abroad as well as at home. In the new nomenclature the utmost precision of language consistent with intelligible simplicity has been aimed at and attained. The first necessity of sanitary records, is that for statistical and scientific purposes the same thing shall be always signified by the same title. The above mentioned work furnishes the means by which this end may be attained, and coming from so high authority, its acceptance as a universal standard, seems certain.

"COMPARISONS ARE ODIOUS."-Some writer of leisure on an exchange, has been figuring upon the amount of noise which an average sized man would be capable of making provided his voice power as compared with that of a locust, was commensurate with his greater size and weight. Supposing that the lord of creation weighs as much as sixteen thousand of the stentorian insects whose notes can be recognized at the distance of one sixteenth of a mile, then the human competitor ought to be able to make himself heard one thousand six hundred miles away, and when he sneezed "his house ought to fall about his ears." Again, supposing a flea to weigh one grain, which is more than its actual weight, and to jump one and one half yards, a man of one hundred and fifty pounds, with jumping powers in proportion, could spring from his office in this city and land among the affrighted inhabitants of Cochin China.

THE DIET OF MOLES .- A champion for these indefatigable excavators has been found in a Mr. Weber, one of the savans of Zurich, Switzerland. This gentleman examined the stomachs of a number of moles caught in different localities, but failed to discover therein the slightest vestige of plants or roots; whereas they were filled by the remains of earth worms. He shut up several of these animals in a box containing earth and sod with growing grass and a smaller case of grub or earth worms. In nine days, two moles devoured 341 white worms, 193 earth worms, 25 caterpillars, and a dead mouse. Fed with a mixed died of raw meat and vegetables, the moles ate the meat and left the plants; and when vegetables exclusively were dealt out to them, in twenty-four hours both died of starvation.

CHEMISTRY OF RIPENING FRUIT .- The chemical changes which fruit undergoes in passing from a green into a ripe state, have been made the subject of study by Dr. Dupré and communicated by him to the London Chemical Society. Although the relative quantity of acid in the fruit diminishes as the ripening progresses, the absolute quantity remains tolerably constant, or at least diminishes very slowly. There can therefore be no doubt that the sugar increases in quantity, and it seems not unlikely that this development takes place through the action of the acid similarly to the produc tion of sugar from starch by the action of diluted acids. In one hundred average-sized apples gathered in September, October, and November, Dr. Dupré found 2.5 grammes, 1.9 gramme, and 1.8 gramme of tartaric acid respectively.

INFINITESIMAL MEASUREMENTS.-The Kensington Museum is to be recipient of a measuring machine demonstrating the one millionth part of an inch. This instrument and three original true planes, are to be perpetually preserved, and a sufficient endowment has also been made for providing funds for the delivery of lectures explanatory of such instruments. The donor, Mr. Whitworth, of ordnance notoriety, says their importance will be manifest when it is considered that the value of every machine, when made of the best material, depends on the truth of its surfaces and the accurate measurement of its parts.

SMALL MIRRORS, it is announced, are placed outside the windows of the private houses in Brussels and other German cities, by means of which the lady inmates are able to see, without looking out, those passing by in the street below, the figures being reflected in the glass. A visitor is seen by the same means when he appears at the door, and "at home or "not at home" is often thus determined upon.-Phil. Ledger

Many dwelling houses on the Fifth Avenue and in other

## Becent American and Loreign Latents.

Onder this heading we shall publish weekly notes of some of the more pron nent home and foreign patents.

CORN PLOW .- John R. Thomas, Mifflintown, Pa.-In this invention the plow can be adjusted so as to throw the dirt in rows or not, at pleasure. The shape of the plow point and the means of attaching and regulating the pitch of the plow are also improved.

AUTOMATIC BARREL FILLER .- Wm. S. Payne, Petroleum Center, Pa.-This barrel filler is designed to be used for filling casks, tanks, cisterns, the water tanks of steam engines, and in general all vessels or receptacles that are to be filled with liquids. Its object is to economize labor, one man with my barrel filler being able to accomplish the work of six men without it.

CARBURETING AIR.-Levi Stevens, Fitchburg, Mass.-This invention consists in the use of a new device for regulating the flow of the carbureting fluid into, and preserving it at the proper level in the carbureting chamber, of an apparatus which combines the meter wheel and regulator patented by me April 9th and June 11th, 1867.

FLOOD GATE.-C. B. McKinney, Houston, Ohio.-Attached to sills buried in the ground parallel to the direction of the water course are posts which form guides for the gate which is raised by the pressure of the stream against the lower bar which presents an oblique face to the current.

CLOTHES HORSE .- James Greenhalgh, Jr., Glendale, R. I.- This invention has for its object to furnish an improved clothes horse, so constructed as to furnish a large drying surface when extended, and which, when not in use may be folded into a small compass, and which shall at the same time be simple, strong and inexpensive in construction.

COMBINED CORN SHELLER AND FAN MILL .-- J. P. Hoagland and Moser, Centralia, Pa.—This invention has for its object to furnish an improved machine by means of which the corn may be rapidly and thoroughly shelled and cleaned ready for use or market at one operation.

GRINDING ATTACHMENT FOR LATHES.-Charles Coester, Jr., and A. B. Law ther, Bridgeport, Conn.-This invention has for its object to furnish an easy and convenient means by which a grinding wheel may be applied to an ordinary lathe.

BRAKE FOR HORSE POWER.-A. D. Tingley, Adrian, Mich.-This invention has for its object to furnish an improved brake for attachment to horse pow ers which shall be simple in construction, effective in operation, easily and readily applied, and wholly out of the way.

DITCHING PLOW.-William R. Clark, Indianola, Ill.-This invention has for its object to furnish an improved machine for forming open ground ditches easily and quickly, which shall be simple in construction and effective in operation

WASHING MACHINE.-Moser D. Webber, Woodbury, Vt.--This invention has for its object to furnish an improved washing machine so constructed and arranged as to be easily operated and to wash the clothes quickly, evenly and without injury to the fabric.

SLIDE FOR EXTENSION TABLES .- H. Olds, Syracuse, N. Y .- This invention has for its object to furnish an improved slide for extension tables, simple in construction, easily applied, and effective in operation.

SIDEBOARD OF CLOSET.-J. B. M. Fifield, Philadelphia, Pa.-This invention consists in combining with a sideboard or closet, a table board, in such manner that the table, to be used, can be brought into the proper positinn, but when not in use, can be made to all external appearances a part of the side board or closet itself.

SNAP HOOK.-Henry S. North, Middletown, Conn.-This invention consists in extending the rear end of the movable jaw to the hook, beyond its axis or joint, for forming an arm for a spring bolt to pass through and lock it, which bolt is arranged to slide in the tail end to the fixed arm or jaw of the hook.

PIN BOOK.-G. L. Turney, London, Eng.-This invention relates to a holder for pins, which is in the form of a book, the pins being inserted in the sev eral leaves constituting the book, which leaves are bound together at one edge, and are provided with suitable shaped cover or lid pieces for inclosing or shutting up the whole series of leaves forming the book.

LUBRICATOR FOR STEAM ENGINES .- Clark W. Doten, East Boston, Mass.-This invention relates to a method of constructing lubricators for the steam chests and cylinders of steam engines, and it consists in operating valves by a tubular feeding spindle and in the general arrangement of its parts

STEAM ENGINE.-John Fairclough, St. Joseph, Mo.-This invention relates to a new method of admitting steam into a steam engine cylinder, and ex hausting it therefrom.

VALVE MOTION .- John R. Fish, Fort Wayne, Ind .- This invention relates to a new and improved arrangement whereby steam valves which are con trolled in their motion by a link, are made to operate uniformly under all circumstances during the revolution or stroke of the engine.

WAGON HUB.-Welcome C. Tucker, Richmond Switch, R. I.-This inven tion relates to an improvement in the construction of wagon hubs, and con sists in connecting the hub with the axle by cap flanges and securing the hub on the axle with a cap flanged nut, in such manner that the bearing of the axle shall be entirely closed at both ends, to retain the oil and exclude dust and dirt.

SHIFTING RAIL FOR BUGGY SEATS .- C. Disser, West Union, Ohio. -This invention relates to the securing of the rail to buggy seats, more particularly to and around the back and ends of such seats, whereby, while it can be set on and removed from the seat with ease and readiness, when on, it is per fectly firm and secure.

STOVE.-F. Gilman, Minneapolis, Minn.-This invention consists in con structing the sides and end, and also the top and bottom plates of the stove, in such a manner that a series of vertical air tubes shall surround the stove and also in the arrangement of the ashpit and grate, in combination with a heating stove.

FOUNTAIN PEN HOLDER.-Peter Gabriel, Seymour, Conn.-These improve ments consist in constructing the pen holder in such a manner that if its end holding the pen be dipped into the ink, with the opposite or upper end of the holder in the mouth, the ink can be sucked or drawn up into the body of the holder, which is made hollow therefor, and without danger of the ink coming in contact with or being drawn into the mouth. Also, in a novel construction of the holder at the end at which the pen is inserted, whereby the supply or flow of ink to the pen from within the holder can be entirely

ROTARY PLOW .- Henry Berkstresser, Quaker Bottom, Ohio .- This invention relates to a rotating plow, and consists in placing several plows, with their mold poards, on one side upon the periphery of a large wheel, which is mounted on a truck frame, and connected by gear with driving wheels attached to the truck frame or carriage in such a manner that the wheel with the plows shall revolve and open a furrow by the successive penetration of the plows into the ground.

MACHINE FOR LINING PERCUSSION CAPS.-Andrew J. French, Waterbury, Ct.—This invention consists in the use of a horizontal sliding plate, which is provided with holes which are arranged in rows, and in which holes the caps are placed. A punch is brought down into each hole, lining all the caps in succession, the punch moving on a stationary guide across the said horizontal plate, so as to come over each hole in one row of holes in the plate. When one row has been lined, the plate is moved so that the next row is brought under the punch, which moves along this row, lining each cap in the same. All the movements are automatic, and all the parts are moved at the proper time and in the proper direction, by simply revolving the driving shaft.

LOCK AND ALARM ATTACHMEN'T FOR MONEY DRAWERS.- J. H. Weaver. Columbus, Ohio.-The object of this invention is to so arrange the lock of a money drawer, that the said drawer can be easily opened by all persons who are acquainted with its mechanism, while, when burglars, or others, not being acquainted with the mode of operating the same, try to open it, it with not only effectually resist all attempts at opening, but an alarm will also be sounded, while such an attempt is being made.

TRAPSETTER -Israel Miller, Bryan, Ohio.-This invention relates to an improved trapsetter, and consists of a shaft carrying a bailing rod. A common box or cage will serve for a trap, which is placed inverted with one edge on the ground, and the opposite edge resting on a flange on the outer edge of the shaft, the shaft is set on end in a cup so that a very slight touch on the baiting rod is sufficient to upset it when the box trap talls, confining the game without injuring it.

BREECH-LOADING FIRE-ARM .- M. Pidault and G. E. Lagieze, Paris, France.-This invention relates to a new breech-loading fire-arm which although of very simple construction and of great strength, allows rapid firing, only few motions being required for loading and firing.

 $\label{eq:VALVE.-G.L. Grant, Rockville, Conn,-This invention relates to a value of the second state of t$ of novel construction which is arranged altogether without any packing, which can be used as a globe or check valve and which will always keep itself free from dirt.

NOZZLE FOR HOSE PIPES .- Charles Crook, Yonkers, N.Y.-The nature of this invention consists in making a nozzle for hose pipes in such a manner that it can be adjusted so as to throw a large or small stream of water without the necessity of changing nozzles as has heretofore been done.

THRASHING MACHINE .- Benjamin Yeakel, Allentown, Pa .- The object of this invention is to construct a thrashing machine which may be regulated so as to adapt the machine for use on long or short straw and which will therefore be very useful and practicable on all farms.

FRAME FOR MIRRORS, ETC .- O. L. Gardner, New York City .- This invention principally consists in constructing a frame for mirrors, etc., in such a manner that its side pieces can be adjusted either nearer to or farther from each other and there set according to the size of the glass, etc., to be placed therein within certain ranges or limits, whereby frames can be made or built as to be more generally adaptable for the reception of mirrors of varying widths.

WATER WHEEL GOVERNOR.-Charles D. Blakeslie, Grand Rapids, Mich.-This invention which relates to a water wheel governor and consists of a curb of a size to correspond with the water wheel and volume of water to be used having apertures for the inlet of the water upon two cylindrical valves which revolve against each other and are automatically operated by a ball governor.

COCKEYE.-John Haggerty, East Springfield, Pa.-This invention relates to an improvement in cockeyes and consists in a bed of malleable iron in which a spring bolt is set and held in place by a sliding plate. This is sewed between the two thicknesses of leather in the tug, and clamps the head of the whiflietree.

ATTACHMENT FOR BREAST COLLARS .-- R. E. Miles, Louisville, Ky .-- This invention consists of an attachment for breast collars, and is adapted for double harness. It is intended to keep the collar secure in place when backing, and this object is attained by attaching the round leathers or straps and martingale to the loops of the attachment, and running the former to the rings and thence to the pad.

EAVE-TROUGH HOLDER .-- John Marshall, Hartland, Mich .-- This invention which relates to an improvement in eave-trough holders, consists in an arrangement of metal straps and ties by which the trough is hindered from rising out of its seat and kept securely in place.

SNAP HOOK.-Enoch Covert, Farmer Village, N. Y.-This invention, which relates to an improved snap hook, consists in having the spring which operates the closing bar, countersunk in the shank of the hook.

CHAIN CLASP .-- P. W. Dalton, Jersey City, N. J .-- This invention relates to device for securing and holding hogs in the process of slaughtering.

FOOT TRIP HAMMER .-- This invention consists in an arrangement whereby a trip hammer is operated by the foot, with the aid of springs and a rack and pinion, by which the hammer is made to traverse the anvil, and also in the device for reversing the hammer.

VENTILATION OF ROOMS, ETC .-- Orren S. Trexler, Napierville, Ill .-- This invention relates to a method of ventilating rooms in dwelling houses, manutacturing establishments, and all buildings or apartments where vapor arises and where it is desired to introduce fresh air.

CORN DROPPER .- Charles E. Lipe, Fort Plains, N. Y .- This invention relates to a device for dropping corn, and it consists in a novel construction and arrangement of parts, whereby the desired work may be done very expeditiously and in a perfect manner.

TRAP FOR CATCHING QUEEN BEES .-- Volney Leonard, Springfield, Pa.-- This invention relates to a trap for eatching queen bees during the issuing of a swarm from a hive, and is designed to prevent the swarming of bees, or to place swarming under the complete control of the apiarian.

FLYING ATTACHMENT.-Wm. F. Quimby, Wilmington, Del.-This invention relates to a flying attachment whereby a person will be enabled to fly or propel himself through the air, similarly to birds. The invention consists sub stantially of two lateral or side wings and one dorsal wing, constructed, ar-ranged, and applied in such a manner as to be capable of being operated by

fashionable streets in this city have had adjustable mirrors thus placed and in operation for a number of years. Can it be possible that such a contrivance is a novelty in Philadelphia?

A farmer in Napierville, Ill., a few days ago saw his machine on fire from the effect of friction, and in an attempt to extinguish the fire, got his left foot in the machine, and was badly mangled. In looking to the man's injuries the fire was forgotten and it consumed the machine.

C. Z. CUTTING, Assistant Examiner in the Patent Office, Washington, and brother-in law of Senator Doolittle, died Sept. 1st of typhoid fever.

THE annual New York State Fair, for the exhibition of Agricultural and industrial products, will open in Buffalo, on Tuesday, October 1st.

#### The Science of Blacking Your Boots,

By a member of the Boot-black Brigade. Don't do it in the sun-shine, for it won't shine your boots. The warmth dries the blacking rapidly and prevents a good polish.

stopped, and also regulated and adjusted at pleasure, and according to the quantity which may be necessary for this or that writer who may be using the nen, and to such a degree of nicety as to obviate all possibility of blotting the paper from a too large quantity of ink upon the pen.

GRAIN MEASURE.-N. M. Lurton, Newbern, Ill.-This invention relates to a method of measuring grain as it comes from the thrashing machine, and it consists in providing a box into which the grain is delivered, with a revolving wheel and indicator, at its upper part, and a slide at its lower end with a measure attached.

SELF-REGISTERING THERMOMETER.-Martin Ames, New Ipswich, N. H.-This invention relates to an improvement in a thermometer for registering the extremes of temperature that may occur within any stated period, and consists in connecting coils of metal in the form of ribbon of different capa city, for contraction and expansion, under the influence of different degrees of heat, with a suspended needle or vernier for indicating the temperature above and below zero, upon a circular graduated scale, and connected there with two other independent hands or pointers, which are moved in opposite directions by the action of the needle, to be kept at the lowest and highest point of divergence from the starting point of the needle, and thus indicate the change of temperature that may take place within a given time.

RAILROAD CAR BRAKE.-Thomas B. Comins, Jr., Lowell, Mass.-This in vention consists in attaching the cam directly to the end of the shoe bar and not to the lower end of the shoe, the shoe being done away with and the cam only applied as a brake which, it has been found, operates better than the shoe alone and as good as the shoe and cam combined. The eccentric is weighted so as to swing clear of the wheel, when not applied.

the combined action of the arms and legs.

THILL COUPLING .- Cook C. Lawrence, Homer, Mich .-- This invention relates to an improved plan of constructing a coupling for the thills or poles of carriages and wagons, and consists in bolting together two plates on the under side of the pole or thills provided with segments or disks on their ends which match, when closed, to form nearly a complete disk, in the center of which is a hole for receiving the end of a plate in the bottom of the axle clip, the end of the plate is slotted to receive the periphery of the disk, and the are so connucted that the thills are held fast while they are readily coupled and uncoupled.

CAR BRAKE .- Thomas B. Comins Jr., Lowell, Mass .- This invention relates to an improved car brake, which is so arranged as to bear with more than usual power upon a point on the periphery of the wheel, while the pressure is still increased by the application of a spring which, although it serves to increase the pressure of the brake, still prevents the same from being dull, and makes the whole elastic, and more durable, and effective than the brakes now in general use.

SKID AND FRICTION ROLLER.-Francis Van Doren, Adrian, Mich.-This invention relates to a device which may be used as a skid for transporting goods from one place to another, and which can be used as a friction roller for moving goods and for facilitating the loading and unloading of carts, etc.

LIFTING JACK .- Albert Jackson, Clifton Springs, N. Y .- The object of this invention is to obtain a lifting jack for raising the axles of vehicles, which may be constructed at a very small cost, be strong and durable and capable of being operated with the greatest facility .

HORSE HAY FORK .- M. D. Birge, Grand Rapids, Mich .- This invention relates to a new manner of operating a horse hay-fork of that class in which a spirally shaped tine is used. The invention consists in swivelling the shaft of the fork in a frame, which is suspended by a rope from the roof of the barn orfrom some other movable or stationary apparatus.

SUSPENSION BEAM SCALE .- C. E. Gage, Fond du Lac, Wis .- This invention relates to improvements in a suspension beam scale for weighing heavy weights and grain in bags and consists in attaching a bag holder to the beam for weighing grain and a device for balancing the scale.

WOOLEN LOOMS .- Chas. Schilling, Auburn N. Y .- This invention relates to a new and improved mechanical device for effecting the shed motion in now er looms for weaving woolen goods, and consists in the arrangement of re verse cranks upon the driving shaft to work the piston rods which operate the jacks in the place of the more complicated arrangement of separate cranks and connecting rods.

HOISTING APPARATUS .- William Rung, New York City .- This invention re lates to a hoisting apparatus in which by an endless chain motion is imparted to a shaft, on which an endless screw is arranged, which meshes into a worm wheel, that is mounted on another shaft. The latter is connected by dif ferential gearing with two shafts, on which the drums, over which the lend less hoisting chain passes, are mounted. One of the drum-shafts can be easi ly thrown out of gear, for the purpose of lowering the hook pulley, which slides in the lower part of the hoisting chain. The four shafts are hung in a casing which is suspended from a stationary frame, and which is provided with suitable lids for giving access to the shafts for lubricating and cleaning purposes.

SHEEP SHEARS .- George Hilgar, Brownington, Pa .- This invention re lates to a new manner of attaching and operating the third or center tine of sheep shears, and consists in arranging all the parts, that the said third tine can be easily secured to sheep shears of ordinary construction, those having but two tines, and so that the said third tine can be easily removed if de sired.

RIDING ATTACHMENT FOR PLOW.-Lorenzo Doming, Ottawa, Ill.-This in vention relates to a riding attachment which is capable of having any ordinary tillage plow attached to it. The invention consists in a novel manner of connecting the plow to the riding attachment, and in a peculiar construction of the latter whereby it is believed that several advantages are obtained over the ordinary riding attachment in use.

TRACE FASTENER.-E. F. Lacy, Danville, Ill.-This invention consists in a novel combination and arrangement with the frame of such buckle of a clasp and spring to the wedge, whereby all possibility of the wedge becoming separated from the buckle is entirely obviated, and the working forward of the trace strap, when it is elack wholly prevented.

#### Answers to Correspondents.

CORRESPONDENTS who expect to receive answers to their letters must, in all cases, sign their names. We have a right to know those who seek in formation from us; besides, as sometimes happens, we may prefer to ad areas the correspondent by mail.
 SPECIAL NOTE: This column is designed for the general interest and in struction of our readers, net for granitions replies to query business or personal nature. We will publish such inquiries, havever, when paid for as advertisemets at 50 cents a line, under the head of "Business and Personal."

All reference to back numbers should be by volume and page.

D. M., or O. asks why elongated shot go endwise when the text books of physics teach that a rotating body will revolve about its shorter axis? Of course the question has reference to rifled projectiles whose rotating movement is due to the spirality of the gun's grooves, so far as the principle quoted affects the question. Elongated shot from a smooth bore do not always go, or rather strike endwise. If fired from a distance so short that the shot pursues a nearly direct line the shot would be expected to strike end on; but if fired at an elevation so it describes a curve, the longer axis of the shot has a natural tendency to pursue the right line and the further this is departed from the more liable the shot is to strike in some other manner. A simple diagram will readily show this The subject, however, is one involving several principles whose relative bearings on the result are not yet clearly understood.

M. B., of Mich.-We have never yet heard a satisfactory explanation of the cause of the delicious weather which prevails in this latitude at the season known as Indian summer.

- E. B., of Kansas.-The only way to keep writing ink thin with which we are acquainted is to protect it from the atmosphere. The air not only evaporates it but oxidizes it and renders it thick. Those ink stands which have a tapering funnel in the mouth will preserve the ink in its normal state much longer than the ordinary kind because less of the surface is exposed.
- J. J. T., of N. J.-We believe the author of "Vestiges of Creation" is not publicly known. The book is supposed to have been written by the Chambers, of Edinburg, Scotland. Its theories are not generally ac cepted by naturalists of any note.
- T. S. S., of Wis.-The band saw is simply an endless saw of thin, flexible steel which runs over pulleys or rollers just as ordinary belts of leather. We believe we once illustrated a band saw.
- W. M., of Pa., would like some correct rule to estimate the  $\boldsymbol{\xi}$  power of a non-condensing or high-pressure engine, as he finds in the text books rules for low-pressure engines only. He asks that the rule be pub lished, and gives the following as an example : High-pressure, horizontal engine, diameter of cylindør, 12 inches; length of stroke, 20 inches; rev olutions per minute, 95; pressure in boiler, 90 lbs.; length of steam pipe, 30 feet. Ans; We have often given the rule asked for, but will repeat it. Multiply the area of the piston by the average pressure in the cylindernot the boiler-and that by the number of feet the piston travels per min ute; divide the product by 33,000 and the result is the horse-power. You can ascertain the actual pressure of steam in your cylinder only by the indicator. If you have 90 lbs. during the full stroke the power of your engine is 97.2 horse-power. If you know the effective power in your cylinder multiply it by 1.08 and the product will be the horse power.

L. D. G., of Mass., asks "what is the composition of 'white metal?" We apprehend that the term is not a specific one. It is used in a general way by artificers, some understanding by it one composition and

the proportion referred to means space or tunnage, whether the boat is a propeller or side wheel, etc. Of course a categorical reply is out of the question. We publish this inquiry as a specimen of many others received weekly, which are thrown aside without reply, simply because the writer has not given us the data we should have. Be explicit if you expect a reply

M. W., Jr., of La., hopes we may continue our articles on boilers, and especially give some information on setting boilers. He is about putting up a nest of double-flue boilers and desires information. In No. 9, of Aug. 31st, current volume, first page, you will find the knowledge required. The only alteration advantageous to him in burning bituminous coal, is to enlarge the air pipe behind the bridge wall to about eight inches

- C. A. M., of N. Y.—Suppose a piece of iron a foot, more or less square, with a round hole of one inch in the center be heated red, will the hole become larger or smaller by the expansion? We think, larger. 2. Suppose the external dimensions of the piece to remain the same but the size of the hole to be greatly increased. Would the same answer be applicable to this cond condition? We see no reason why it should not.
- J. F. R., of Vt.—The best paint for boilers we know of is asphaltum dissolved in spirits of turpentine over a gentle fire. Pulverize the asphaltum and dissolve as much as will be taken up by the turpentine. If pure it will last.
- R.C., of N.Y., asks what favorable inducements are held out to practical men-mechanics-to settle in Virginia or other Southern States. We know of no peculiar inducements different from those afford ed by climate, soil, natural productions, and locality. In these respects some of the other Southern States are perhaps superior.
- J. G., of Me.-The making fac-similies of the impressions of coins and medals for exhibition is not prohibited by law. But an attempt to imitate all the qualities of a coin so that the copy might be usel for money, would come within the law against counterteiting. The most perfect way of copying the impressions of medals and coins is by the use of the galvanic battery.
- B. L., of Ill.-We know of no better way of brightening the brass of an engine than the use of friction with rotten stone and oil, drying off with whiting or lamp black. Vinegar or a weak solution of oxalic acid followed by whiting is often used, but not with so great economy
- W. J. C., of Ind.—We have no faith whatever in the virtues claimed for the divining rod.
- J. M., of Kansas, is washing woolen goods with a very hard water, "so hard that it renders the timbers of a dam in the stream as white as though they were whitewashed." He also says: " The bottom of the creek is solid lime stone; small coal veins crop out in the water and a green scum forms on the top during dry, hot weather." He has used soda ash to soften the water, and potash soap in washing. But the results are all un. satisfactory ; the goods refuse to become clean. The impurity of the water is probably mainly, sulphate of lime, which would be precipitated on heat ing the water to its boiling point. All lime salts may be precipitated by adding to the water a solution of oxalic acid or oxalate of potash. Th water, however, appears to be somewhat extraordinary and we recommend that a chemical examination be made of it.
- J. A., of W. I.—Notwithstanding all that has been said in praise of amorphous phosphorus it appears not to have come into use. The increased trouble and expense of using it seem with the manufacturers to outweigh the considerations of safety to the workmen. You need no special receipt to enable you to use it in the manufacture of matches. Use it with the same materials you employ with ordinary phosphorus.
- J. B., of Md.-There is no simple test of lubricating oil so good as the actual trialby an experienced observer. The total virtue of oil is made up of a great variety of independent properties, most of which require special tests. A perfect lubricating oil would have just sufficient viscidity to keep the axle and bearing from coming in contact, would be unaffected in consistency by changes in temperature, would be involatile and would not change from chemical causes.
- J. H., of N. J.-We suggest that you send an account of your supposed discovery of errors in astronomical data to Prof. Loomis, of Yale College, who will probably give you useful advice. Your polite  $\mathbf{c}$ ommu nication in its present form is not available for this paper.
- J. R., of Iowa.-Consult Wise on Ballooning for the information you seek.
- W. H. H., of Ill.-A process for procuring soluble alumina at a cheap rate is certainly desirable. There would be no difficuity in finding sale for the article. The prejudices of those who use the salts of alumina would not stand long against their pecuniary interests. But remember that the soluble alumina must be afforded at a cheap rate.
- J. T., of N. Y.-The magneto-electric light has been used for making photographs, but as yet only in an experimental way. There are however, reasons for believing that the light will be so economically produced that it will come into extensive use.
- Engineer .-- You will find reliable information on the value of hydro-carbon fuel in Ronalds & Richardson's Technology, Gmelin's and Miller's Chemistry and Balfour Stewart's Treatise on Heat. In the last two, are descriptions of the apparatus and processes used in the determina tions.
- I. S., of Kansas.—The mineral you send is plaster of Paris; the crystallized variety is called selenite. It is used for manure and for stucco work. We know of no special treatise on the mineral.
- J. P. O. makes us wade through three written pages as a prelude to a simple inquiry about the inventive rights of employés which is answered in our little book of instructions but which we cannot send as he gives no address. If long-winded correspondents would place their inquiries first and the preface last, it would save us much time

## Business and Personal.

#### The charge for insertion under this head is 50 cents a line.

Isaac J. Bogert, Fayette, Iowa, is the inventor of an improved tool. They are wanted in every saw mill in the country. Small capital only required to make them. Also, a new cheese press. Every farmer needs it. Thousands of these improvements can be sold, and he thinks

New invention. A potato digger which puts the potatoes in a bag and the small ones apart in a box. The original was made by a blacksmith at very little cost, which will be saved by the work on three acres of potatoes. Patent rights to sell: C. G. Grabo. Address care of Schober Bro., Detroit, Mich.

#### NEW PUBLICATIONS.

COLORADO IN THE UNITED STATES OF AMERICA. Schedule of Ores Contributed to the Paris Exposition. By J. P. Whitney, of Boston, Mass. London, E. C.: Cassell, Pcl-ter, & Galpin.

The first gold medal of the Exposition was awarded to the Colorado ores. Fo Mr. Whitney the mineralogists of the world are indebted for a description of these specimens and for a chapter of useful information about Colorado and its resources. The handsome pamphlet containing this information is illustrated by two excellent maps, one of the United States and Territories, and one of Colorado, the latter one of the best that we have yet seen.

THE IRON MANUFACTURE OF GREAT BRITAIN, Theoretically and Practically Considered by W. Truran, C.E. Second edition, revised by J. A. Phillips and W. H. Dorman, C.E. New York : D. Appleton & Co.

This work is without doubt one of the best practical treatises on this subject in this or any other language. It is written by an iron metallurgist of great experience and practical skill of a high order. Of course, those familiar with the manufacture of iron are aware that Mr. Truran's views with respect to the use of hotblast are not regarded by iron managers as orthodox ; in fact, according to the interpretation his critics put upon his views in this particular, the experience with furnaces during the past six or seven years does not appear to corroborate his conclusions. We are free to say, however, that in our opinion Mr. Truran, on this head, has been greatly misrep-sented, and we have heard more than one furnace manager assail his view. without in reality knowing what they were. Dr. Percy, the author of a late work on the metallurgy of steel and iron, assailed him in a very acrimonious and undignified manner. Dr. Percy's dissent from Mr. Truran would have carried more weight if it had been otherwise expressed.

THE MORTALITY OF NATIONS: An Address Delivered before the American Equal Rights Association, in New York, May 9, 1867, by Parker Pillsbury.

Whatever opinion may be entertained of Mr. Pillsbury as a reformer, it cannot be denied that he is a close and logical reasoner. This address bears the marks of scholarship and philosophical thought. It advocates the legal equality of the sexes, including the right of suffrage, a measure which is fawored by some of the foremost thinkers of the age, by such men as John Stuart Mill and others of the progressives.

THE MECHANICIAN AND CONSTRUCTOR, Part VIII. By Cameron Knight. London: E. & F. Spon.

We have before directed attention to this serial as a work of the greatest ractical value to the machinist, engineer, and general iron worker. Its illustrations are as valuable as the best mechanical drawings, and they and the text descend to the minutest details. It can be obtained by subscription of John Wiley & Son, 535 Broadway, New York city.

THE FOULING AND CORROSION OF IRON SHIPS: Their Causes E FOULING AND CORROSION OF IRON SHIPS: Their Causes and means of Prevention, with the mode of application to the existing Iron-Clads. By Charles F. T. Young, C.E., etc., author of "The Economy of Steam Power on Common Roads," "The Best Mode of Protecting Lon-don from the Ravages of Fire," "Fires, Fire Engines, and Fire Brigades," etc. With illustrations. London: The London Drawing Association, 7 Duke st., Adelphi, W C. pp. 212. W. C. pp. 212.

In addition to the subjects indicated in the title page, this book discusses the relative merits of wood and iron for ship building, and concludes unreservedly in favor of the latter. The book is throughout made entertaining by appropriate historical illustrations. The arguments are distinctly and earnestly set forth, and the author everywhere shows himself to be master of his subject. The publication is timely, and we have no doubt that it will have profound and lasting influence on the art of ship building.

A TREATISE ON ASTRONOMY, Spherical and Physical, with TREATISE ON ASTRONOMY, Spherical and Fuysical, when Astronomical Problems, and Solar, Lunar, and other Astronomical Tables. For the use of Colleges and Sci-entific Schools. By Wm. A. Norton, M. A., Professor of Civil Engineering in Yale College. Fourth edition, re-vised, remodeled, and enlarged. New York: John Wiley & Son, 535 Broadway. pp. 557.

Norton's Astronomy has for a long time been a'favorite text book, and in ts greatly improved form has no rival. The work comprises an account of the most recent discoveries and of the most plausible theories. We shall nake use of the work as the most reliable authority on the subjects of which it treats. The publishers are deserving of praise for their part of the labor-the elegantillustrations and the handsome typography.

TREATISE ON THE SCREW PROPELLER, etc., by John Bourne, C. E. Part XXIII. London : Longmans, Green, Reader, & Dyer.

This treatise, when completed, will be undoubtedly an authority among narine engineers. The plates are superb and give illustrations of some of the finest engines ever constructed, while the accuracy of the text is assured by the name of the eminent author. Van Nostrand receives subscriptions for this and other foreign, scientific, and mechanical publications.

#### EXTENSION NOTICES.

Erastus T. Bussell, of Indianapolis, Ind., having petitioned for the extension of a patent granted to him the 29th day of November, 1853, for an improvement in combined india rubber and steel springs, for seven years from the expiration of said patent, which takes place on the 29th day of November, 1867, it is ordered that the said petition be heard at the Patent Office on Monday, the 11th day of November next.

James Watt, of Charlestown, Mass., having petitioned for the extension of patent granted to him the 6th day of December, 1853, for animproveme

others another. German silver and other compositions of copper and zinc are called "white metal." A mixture of copper 4 lbs., and tin 3oz.; of copper, 10, and zinc and nickel 5 each ; of tin, 100, antimony, 8, copper, 4, and hismuth, 1, and several other compositions each produce a white metal. G. W. H., of N. Y., and J. B. C., of Mich.-It is doubtful if any simple process is known by which hard castings of the differing qualities of iron can be certainly and unfailingly annealed. In practice we have found that packing the articles in a cast-iron box with powdered lime, or lime and iron borings or forge scales together, and luting the cover with clay, then exposing it to a steady heat (red heat) for several hours was quite effectual. Of course the cooling process must be very gradual.

A. W., of N. Y.-The Armstrong gun if of small size is a breech-loader. The large guns are muzzle-loaders

C. P. P., of Kansas says · "It frequently occurs that the flues of boilers using the water of the Missouri become perforated in spots from the size of a pea to that of a silver half dollar. This applies more particularly to those in mills on the banks, while the boilers in the boats are not affected in the same manner." We can give no reason for this peculiar action of the water, but have noticed it in our experience. We have known a set of tubes in a heater rendered useless in two years from this cause while precisely similar ones in other places, where the same water was used, lasted six years. Perhaps some of our practical correspondents can give an adequate reason.

L. T., of Pa.. asks "What proportion of a steamboat does the machinery, including the boiler, occupy?" We are left to guess whether there is a fortune in each. He wants to make arrangements with partie who are willing to put in a small amount of money to make and introduce these inventions. Address, by mail, as above.

All Patentees of Stone-drilling Machines send their address, with illustrated circular, to Geo. Phillips & Co., box 220, Black Hawk, Gilping county. Colorado Territory.

M. W. Manville, London, Canada, desires to obtain Paper-Bag Machines.

Parties wishing to purchase a good steam engine please address W. Burlingame, Exeter, N. H.

Persons wishing to buy small Patented articles of utility will please address, with stamp, Lechner & Stump, Sheridan, Pa. Samples 50c. Manufacturers of Sulphuric Acid and Sulphur from Pyrites, etc., please address Abraham Reeder, Newburgh, Cumberland county, Pa. Cotton-seed Hulling Machine Wanted. Address W. M., box 4658. New York city.

New Orleans Agency to sell Patents, etc. See Advertisement.

For Sale-Foulds' Automatic Hinge for Window Shutters.-This is the most convenient window-shutter hunge ever invented. There being no danger of breaking hinges and dropping shutters, as is very often the case now. The entire right for sale low, or will sell the Eastern and New England States. Address Cherry & Eckman, Cleveland, Ohio.

valve arrangement for steam hammers, for seven years from the expiration of said patent, which takes place on the 6th day of December, 1867, it is ordered that the said petition be heard at the Patent Office on Monday, the 18th day of November next.

Melvin Jincks, of Dansville, N. Y., having petitioned for the extension of a patent granted to him the 13th day of December, 1853, for an improvement in turnkeys, for seven years from the expiration of said patent, which takes place on the 13th day of December, 1867, it is ordered that the said petition be heard at the Patent Office on Monday, the 25th day of November next.

William Wisdom, of Brooklyn, N.Y., having petitioned for the extension of a patent granted to him the 20th day of December, 1853, for an improvement, in cleansing hair and feathers from insects, etc., for seven years from the expiration of said patent, which takes place on the 20th day of December, 1867. t is ordered that the said petition be heard at the Patent Office on Monday, the 2d day of December next.

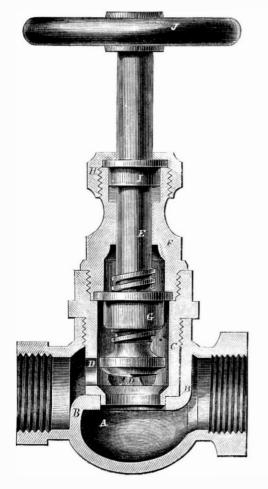
Lucian B. Flanders, of Philadelphia, Pa., having petitioned for the extension of a patent granted to him the 6th day of December, 1853, for an improvement in replacing cars upon railroad tracks, for seven years from the expiration of said patent, which takes place on the 6th day of December, 1867, it is ordered that the said petition be heard at the Patent Office on Monday, the 18th day of November next.

Joseph Nock, of Philadelphia, Pa., having petitioned for the extension of a patent granted to him the 3d day of December, 1853, for an improvement in hinge for inkstand covers, for seven years from the expiration of said patent. which takes place on the 13th day of December, 1867, it is ordered that the said petition be heard at the Patent Office on Monday, the 25th day of November next.

# Scientific American.

#### STIERLE'S IMPROVED GLOBE VALVE.

It is difficult with the ordinary globe value to re-seat the valve when worn, as any revolution of the hand wheel-and consequently the valve-forces the latter to its seat. If the valve is to be ground to place, the globe or case must be removed, a work sometimes of difficulty, or, at least, of inconvenience. The valve shown in the engraving has an independent seat and an adjustable nut, by which the grinding of the valve to its seat may be effected without disconnecting the globe coupling from the ends of the pipe.



In the engraving, A represents the connecting shell or globe, threaded at each end to receive the pipes, and having a diaphragm or partition, B, as usual. Seated in this shell by a thread, is the valve seat, C, which has a number of openings around its lower end, as seen at D. The valve stem, E, threaded as usual, passes through the hub, F, which screws into the valve seat, C, at its top. The nut, G, rests by its collar on the shoulder of the valve seat, C, and is prevented from turning with the valve stem by projections on the bottom of the hub, F, fitting into corresponding slots in the flange of the nut, G. The valve stem is packed in the usual manner by a cap nut, H, and a gland or follower, I. The valve is turned, as usual, by a hand wheel, J.

From the foregoing description of the parts the operation and the advantages of this valve can be readily understood. When in use its action is precisely like that of the ordinary globe valve, but its main advantages are more perceptible when the valve is to be re-seated or ground. As will be seen, the valve seat, with all its connections, may be removed, and by unscrewing the hub, F, sufficiently to disengage the snugs on its lower end from the slots in the flange of the nuts, the valve stem may be revolved to seat the valve, the globe or shell remaining as a connection between the pipes. A new valve seat, or new valve can be put in place of an old one without sacrificing the other portions. This style of valve is peculiarly applicable to those of cast iron with brass mountings.

It was patented through the Scientific American Patent Agency, Oct. 2, 1866. For further particulars and for rights to manufacture, address Charles Stierle, 520 Vine street, near 15th, Cincinnati, Ohio,

A New Process for Preparing Anatomical Specimens.

Dr. Brunetti, of Padua, who received a gold medal at the Paris

he fills the places of the preceeding liquids with warm, dry air. By the aid of a reservoir, in which air is compressed to about two atmospheres, and which communicates by a stopcock and a system of tubes, first to a vase containing chloride of calcium, then with another heated, then with the vessels and excretory ducts of the anatomical piece in course of pre paration, he establishes a gaseous current which expels in a very little time all the fluids. The operation is now finished.

The piece remains supple, light, preserves its size, its normal relations, its solid elements, for there are no longer any fluids in it. It may be handled without fear, and will last indefinitely. The discovery is a magnificent one, and the sooner medical schools are provided with full cabinets of natural and pathological pieces the better.

#### Can a Name be Signed Twice Alike!

A very interesting will case is now going on in Massachusetts. Miss Robinson claims, under a bequest, the property of her aunt, Miss Howland, valued at several hundred thousand dollars, and produces a will, and a subsequent declaration confirming and explaining the will. This declaration bears signatures exactly similar to the will, and the defence claim that they were traced from the undoubted signature to the will, and that they are too exactly like that signature to be genuine. This is the sworn opinion of several experts. Some of them testify to having discovered signs that the doubtful signatures were first written with a lead pencil and afterwards with pen and ink. Professor Agassiz swears that he is unable to detect such signs with a microscope; other experts testify that such close resemblances between signatures of the same person written at different times are not impossible or novel, and that it is precisely in such a cramped handwriting as Miss Howland's that they are to be looked for. Professor Pierce was called in as authority apon the doctrine of chances. He said :


"In the case of Sylvia Ann Howland, this phenomenonthe exact coincidence of signatures-could only occur once in the number of times expressed by the thirtieth power of five or more-exactly, it is once in two thousand six hundred and sixty-six millions of millions of millions of times or 2.666.000. 000,000,000,000,000. This number far transcends human experience. So vast an improbability is practically an impos sibility. Such evanescent shadows of probability cannot belong to the actual life. They are unimaginably less than the least things which the law cares not for. The coincidence which is presented to us in this case cannot therefore be regarded as having occurred in the ordinary course of signing a name. Under a solemn sense of the responsibility involved in the assertion. I declare that the coincidence which has here occurred must have had its origin in an intention to produce it.'

This view is strengthened by the fact that the signatures to the will and to the declaration were not written on ruled lines, which makes an exact coincidence still more improbable.

A minor, but important question related to the comparative excellence of the Globe and Voigtlander lenses. The principal expert on one side used one, the principal expert on the other side used the other.

#### ROBINSON'S CORN HUSKING SHIELD.

Although envious machines have attempted to annihilate the joyous scenes of the corn husking frolics, yet most of the maize grown in the country is still, probably, husked by hand.



It is hard work and trying to the toughest hands. The engraving represents a shield to be worn on the thumb for fa- he having a plan by which fifty can be exhausted of air at cilitating the operation of husking. It is made of a piece of sheet brass or steel, cut to shape and bent to form. The point, A, is intended to split the husk; the strap, B, envelopes the thumb just back of the first joint; C is a curved brace fitting the base of the thumb on the inside of the hand, and D, is the portion covering the opposite upper portion of the thumb. Its manner of use can be readily understood from this description. It was patented April 16, 1867. For further particulars address A. C. Robinson & Co., Louisiana, Pike county, Mo.

a farthing to a man who is constantly and habitually violating the laws of his own nature. All the medical science in the world cannot save him from a premature grave. With a suicidal course of conduct, he is planting the seeds of decay in his own constitution, and accelerating the destruction of his own life.

#### JARECKI'S LUBRICATING CUP.

The engraving presents a sectional view of one of the best and most effective cups for introducing oil to the steam chest or cylinder of the en-

gine we have yet seen. It is perfectly simple in construction and exact in operation. It is adapted either to oil or tallow, and is  $constructed \ to \ prevent$ all back pressure from the engine. The cup, A, has a perforated bottom through the holes of which the oil or tallow reaches the reservoir. B. Rising in the center of this reservoir is a hollow cylinder, with perfora-

tions seen at C. The stem, D, passes through this cylinder having a stop-collar, E, on it and a piston, F. This piston fits, airtight, a bore through the stem of the reservoir, B, which at its lower end receives a valve or plug, G, having a spiral spring which bears at one end on the shoulder of the stem. H. and at the other end on the shoulder or flange of the valve plug, G.

The handle, I, is of wood and by raising it the lubricating material which has per colated into the reservoir. B. is allowed to pass down through the passage in which the piston, F, works,

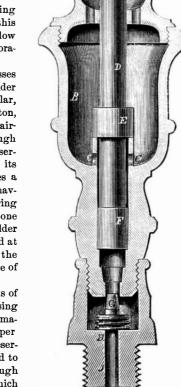
which is raised so that its lower edge is above the apertures, C. The act of raising the knob, I, and piston, F, creates a vacuum in the passage and the valve, G, closes the aperture between the steam chest and oiler, so that no steam can pass into the latter from the former. By pressing the valve stem down, the oil is forced into the steam chest in the same manner as the action of the air pump, the head of the valve, G, which rests on the projection, H, having cross scores on its under side for the passage of the oil or lubricant. The end stem, J, screws into the steam chest.

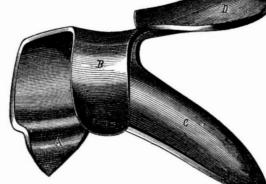
The valve is made of hardened steel, and the lower end of the stem is also faced with hardened steel, which prevents wear. This lubricator was patented through the Scientific American Patent Agency, Aug. 6, 1867.

For further information address H. Jarecki & Co., 89 East Ninth street, Erie, Pa., who are the sole manufacturers. \*

#### PRODUCING A VACUUM IN GUNS BEFORE FIRING.

A correspondent, Owen Redmond, of Rochester, N. Y., says that he constructed a smooth bore musket in which he produced a partial vacuum the amount of which was indicated by an index attached to the barrel for that purpose. It varied from one to two pounds per square inch and required, to produce it, at least half a minute, a sufficient objection to its practicability in action. The result was highly satisfactory in regard to the increased power of penetration. Mr. Redmond thinks it might be applied to the firing of heavy guns,





Exhibition, has generously communicated to the internation al Medical Congress the following particulars of his valuable invention. The process comprises four several operations, viz: 1, the washing of the piece to be preserved; 2, the dégraissage, or eating away of the fatty matter; 3, the tanning, and 4, the desiccation.

1. To wash the piece M. Brunetti passes a current of pure water through the blood vessels and the various excretory canals, and then he washes the water out by a current of alcohol.

2. For destroying the fat he follows the alcohol with ether, which he pushes, of course, through the same blood vessels and excretory ducts; this part of the operation lasts some hours. The ether penetrates the interstices of the flesh, and dissolves all the fat. The piece, at this point of the process, may be preserved any length of time desired, plunged in ether, before proceeding to the final operations.

3. For the tanning process M. Brunetti dissolves tannin in boiling distilled water, and then, after washing the ether out of the vessels with distilled water, he throws this solution in. by over exertion, others are killed by the doctors, while not

a vase with a double bottem filled with boiling water, and beastly practices. All the medicines in creation are not worth wind and plenty of it for the SCIENTIFIC AMERICAN."

#### The Way to Health.

The only true way to health is that which common sense dictates to man. Live within the bounds of reason. Eat moderately, drink temperately, sleep regularly, avoid excess in anything, and preserve a conscience "void of offence." Some men eat themselves to death, some drink themselves to death, some wear out their lives by indolence, and some 4. For the drying process Dr. Brunetti places the pieces in a few sink into the grave under the effects of vicious and


once.

D. G. Smith, of Carbondale, Pa, says he produced vacuums in guns six or seven years ago, by pasting a piece of paper over the muzzle and exhausting the air from the barrel by an air pump through a small cock near the muzzle. He also speaks of the increased penetration of the missile and the lessening of the recoil.

#### Advantages of Advertising.

The following paragraphs of letters ordering a continuance of advertisements in the SCIENTIFIC AMERICAN, were received one day last week :

J. H. Bodine & Co., Mount Morris, N. Y., say, "We have found by experience that every dollar spent in advertising in the SCIENTIFIC AMERICAN is worth more to us than \$10 spent in advertising in any other journal in the United States." C. J. FAY, Camden, N. J., says, "I intend to keep my advertisement going in this wide-world paper. I am quite sure that 70 per cent of inquiry letters to me say: 'I see your advertisement in the SCIENTIFIC AMERICAN,' and I presume 10 to 20 per cent more, see the same but do not mention it. Fair



# ENGINES AND BOILERS .-- HYDROGEN IN BOILERS, BURN-

ING BOILERS, SETTING BOILERS. A correspondent inquires "what is the advantage of a high pressure over a low pressure engine or vice versa? One person tells me that the reason why the low pressure engines are not generally used in manufactories is that they are so bulky. If so, why use them on steamers? They do not usually have spare room there. Another says they use them on steamers because they give more power from the same coal; but they are of slow movement, then why not use them on shore, and if a quicker movement is required speed up the machinery by belts etc.?"

In England the low pressure or condensing engine has, un til lately, been the favorite. Latterly, however, the high pressure is being used very extensively. We always doubted if there was anything gained by using the low pressure condensing engine except under certain conditions. The extra first cost, frequent repairs, and greater care and skill in working it neutralizes to a great extent the advantages obtained from condensation. Another objection to their use on land is that it is frequently difficult to get a supply of water for generating steam, to say nothing of the twenty-nine additional volumes for condensation. The condensing engine is not necessarily slow in movement. It may move as fast as the non-condensing engine; in fact from 350 to 800 feet per minute for the piston is no unusual speed, the latter of which may be considered pretty good speed for a non-condensing engine. One very good reason why condensing engines are used for marine purposes is that the steam is gotten rid of noiselessly. If one has traveled on Western rivers, where non condensing engines are used, and then at sea, where con densing engines are the rule, he would appreciate this fact.

Another correspondent, J.G., believes that a boiler will not explode without a sufficient cause, and that with sufficient water and a steady fire explosion is impossible. His the ory of explosions-acknowledged by himself as not original -is that hydrogen, one of the gases which compose water, is the cause of explosions. He says: "May not a boiler be heated when the water is low to a temperature sufficient to decompose the water, or a portion of it, the oxygen combin ing with the iron and the hydrogen left free, which fluid, if ignited, would, in my opinion, produce an explosion violent enough to shatter the strongest boiler ?"

This gas theory comes to us about once a month, on an av erage. We have replied to it repeatedly. The decomposition of the water supposed by our correspondent is a fact well established, but the hydrogen must be ignited to es plode, and it is doubtful if our correspondent can tell us how hydrogen can be made to explode without a sufficiency of oxygen to make it inflammable. If the oxygen of the wa ter has combined with the iron it certainly is not in combination with the hydrogen, and no oxygen from the atmosphere can enter the air tight boiler. The hydrogen notion is an exploded idea. "B. O. B." of Canada says that by burning coke and the crude tar which accumulates on the bottom of oil stills he can run his five horse power engine with half the expense of wood fuel; but he is told that this fuel will rapidly burn out and destroy his boiler. The information of our correspondent is correct. His boiler will not last so long using coke or coal oil as using wood, One reason is that the heat is more intense, and if not distributed, will act like the concentrated heat of a forge. But the principal reason why these fuels will destroy the boiler is that they contain sulphur which rapidly disintegrates the material of the best boiler iron.

some points in setting a boiler which are not referred to in the interesting and valuable article on that subject in your issue dated Aug. 31st, which I think deserve attention ; viz. the proper distance between the boiler and grate; is it proportionate to the area of the grate surface, or is a certain fixed distance always best? I had several evaporating pans, about thirteen inches above the grates, and it became necessary to raise the level of one pan; to save the time the grates were not disturbed, but the fire space was made five inches higher and after the change a tun of coal did one-third more work than before. Since then I have altered other furnaces and they have all operated in the same way. Does the same principle hold good in a steam boiler, and what is the best hight? Many furnaces are improperly bound together. A boiler should have a pair of strong rods, say of three-quarter round iron at the front end, one pair through the bridge wall, and another at the back end, also one pair lengthwise through each side wall. The binders should be of bar iron, one and a half by three quarters inches, turned up six inches at the end, for the rod to pass through, and put on edgewise. A furnace so secured will stand twice as long as one without proper binders and there will be no annoyance from the breakage inseparable from cast iron binders.'

The proper distance from the grate to the boiler is an important point. It was inadvertently omitted in the article to which reference is made. Where space will allow we think about two feet from the bottom of the boiler to the grate is the right distance when using anthracite coal. For bitumin ous coal thirty inches is better. We think, from our experi ence with evaporating pans, you would find a better result by dropping your grate still lower, Such binders as you suggest are, we believe, generally used. The proper binding of the masonry of a furnace is a very important matter, and the suggestions of our correspondent appear to be timely and valuable. We are quite certain that money, trouble, and time could be saved by proper attention to the setting of boilers. No subject is more important to mechanics and manufacturers, and we shall soon present another illustration of this matter.

#### ---

#### THE COAL PRODUCTION OF ENGLAND.

Our readers will remember that it is not a very long time, since the predictions of Sir William Armstrong relative to the probable exhaustion of the coal supply of England and the discussion of this subject in the House of Commons by Mr. Gladstone and Mr. Mill, caused considerable consternation in Great Britain.

Speculations of all sorts were indulged in by the press, the geologists propounded all sorts of theories and put forward all sorts of estimates as to the total quantity of coal actually deposited in the British Islands.

The political economists portrayed the most dreary future for England, and indulged in minute descriptions of the effects of the gradual falling off in coal supply-the gradual decrease of manufacture, and consequent impossibility of maintaining the present population, which must gradually decline by emigration or otherwise until a balance was reached between the mouths to be fed and the means of supplying them. Without adopting any of the estimates of the geologists as to the total quantity of coal in the British Islands, which, indeed, vary so much as to cause serious doubts to be entertained with regard to the accuracy of their predictions-it will be interesting to note that many eminent authorities estimate that beyond the depth of 4,000 feet, assum ing the rate of increase to be about 15 per cent. per annum, the coal will be exhausted in about one hundred years.

All authorities seem to agree that 4,000 feet is maximum depth from which coal can be raised, simply on account of the high temperature, and that even at this depth and with the best ventilation, the colliery can only be worked during the cool months of winter.

To show the difference of the opinions that exist as to the total supply, the following opinion expressed by the QuarterlyJournal of Sciences, three years ago, is given: "We are inclined to place the possible maximum of production at 100,000,000 tuns a year; and yet it has been shown that even with this enormous 'out put,' there is coal enough to last eight centuries."

The following table of the coal raised to the surface in England for the last twelve years will show that "the possible maximum of production" of this high authority was reached and surpassed in only two years from the date of its utterance. And also that since the great discussion in Parlia-

some facts that may be of value to others, says: "There are obtains, then the succeeding fifty years after the first one hundred will alone take out over one hundred billions.

> But we think the opinion that the present ratio of increase cannot continue for such a period of time as even fifty years, is fully warranted, from the fact of the immense labor required to mine such vast quantities of coal.

#### THE EAST RIVER BRIDGE.

Engineer Roebling's report seeking to establish the practicability of the bridge project, prepared for the edification of the members of the New York Bridge company, has been made public. The leading points of his plan of construction and the dimensions of the proposed bridge, have already appeared in our columns. From the City Hall Park on this side, to the Brooklyn terminus on Fulton and Sands streets, the total length will be 5,862 feet. Of this whole length 3,480 feet will be suspended in three openings, the central span being 1,600 feetfrom center to center of the suspension towers. The cost of this structure is very exactly estimated by Mr. Roebling at \$6,675,357. On the assumption that on the completion of the bridge as many people will avail themselves of this means of passage, as now patronize the five Brooklyn ferries, a fine investment, yielding extraordinary returns is promised to the members of the N.Y. B. company. To sink iron tubes below or upon the bed of the river, he denounces at best, as a temporary shift, and permanent tunnels of masonry only to be built when money is worth  $2\frac{1}{2}$  per cent, and the population shall have increased ten fold. In this we beg leave to differ from the distinguished exgineer, as our opinion, founded on some attention given to this and similar projects, is that it is very much cheaper, more feasible, and profitable to use the bed of the river as a roadway than to suspend such a structure as that proposed by Mr. Roebling one hundred and sixty feet above the water. It might be a curiosity as a work of art, and monument of engineering skill, but it might also be a monument of the folly of its builders

We have before had occasion to remark that for an expenditure of less than the sum of money which it is proposed to spend on this single aerial bridge, the people of Brooklyn might lay down several spacious and enduring tunnels. In deed all of the principal business streets of Brooklyn and Williamsburgh could be directly connected with New York on the subterranean plan, and sooner or later these tunnels will be constructed.

It may be well for all who propose to invest this immense sum of seven millions in a single bridge to consider what would be the probable effect upon their investment, of the laying down of these underground roadways. With such competition the bridge would have to be maintained at a dead loss, instead of a profit; so it strikes us.

#### FAIR OF THE AMERICAN INSTITUTE.

According to announcement, the Thirty-Seventh Annual Exhibition of the American Institute of this city, was opened on Thursday, the 12th, inst., in the commodious armory of the Twenty-second Regiment, on Fourteenth street near Sixth Avenue, the building being fitted up and temporarily enlarged for the occasion. The opening of the exhibition on the day appointed was as usual premature, a large part of the space allotted to exhibitors, not being occupied, while many of the articles in position were not ready for public inspection. Although as yet very incomplete, the Fair promises during its six weeks continuance, to present a full and fine display of the products of American industry.

The opening address, on Thursday evening, was delivered by Horace Greeley, the president of the Institute. Gen. Halpine was advertised to read a poem on the occasion, but was confined to his residence by sickness. Mr. Greeley, in welcoming his audience to this festival of labor, asserted that the American Institute was about to commence the erection of a palace of Industry, which shall give a place to perpetual as well as to annual exhibitions. Within this building on the 4th of July, 1876, is to be opened the most magnificent Exposition that the world has ever yet seen, and hither the world is invited to come and see what America has done and can do, and to place in competition with it all that has been or can be done by the rival skill of the Old World.

#### The Recent Boiler Explosion.

On Tuesday, Sept. 10th, a boiler in Twenty-eighth street, this city, exploded and shot into the air, descending on the roof of a dwelling house at some distance, and passing through

An interesting communication from N.A.V., of Mass,

ment on this subject, the ratio of increase has been some 14 the roof and three floors to the basement or cellar. Its exploper cent.:

#### COAL RAISED IN ENGLAND FOR TWELVE YEARS.

Years.		ears.		Years.	
1855		1859			83,292,51
1856	66.645 450	1860	84,042,698	1864	92,787,87
1857	65,394,707	1861	83,635,214	1865	98,150,58
1858	65,008,649	1862	81,638,338	1866	101,630,54

#### COAL EXPORTED DURING THE SAME PERIOD.

1855	. 4.976.902	1861	7.855.115
1856	5.879.779	1862	
1857		1863	8.275.212
1858	6,529,483	1864	8,809,908
1859	7.006.949	1865	9.189.021
1860		1866	

Consequently, the coal used in England during this time, was

1855	 1861	
	 1862	
1857	 1863	
	 1864	
	 1865	
	 1866	

The home consumption has thus increased during the last twelve years, 54 per cent., and hence if the ratio of increase goes on at this rate, the eight centuries of 80,000,000,000 tuns supply existing in 1864, will be reduced in one hundred years the eighty billions will be exhausted with no further which is intended merely as an inquiry, but which gives increase in the ratio of consumption ; but if the same ratio ish possessions and the Mother country.

sion and consequent fall caused the death of several persons. It was an upright boiler of somewhat peculiar construction, which has been illustrated and described in this paper. The real cause of the explosion cannot, as yet, be more than surmised, as up to the time of writing no investigation, either individual or official, has been made. One is ordered, however, and if close scrutiny and the assistance of practical men can determine the facts we shall have them to present to our readers in our next issue. In the meantime we forbear the expression of any opinion, which must necessarily, under the circumstances, be of but little worth.

THE CUBAN CABLE.—The shore line of the cable, after various mishaps and discouraging delays caused by unpropitious weather, has at last been successfully laid. Congratulatory telegrams were transmitted through the wires on the 10th inst., by the Captain General of Cuba, to the Council of years by about forty-five billions, and in another one hundred Ministers at Madrid, on the completion of this last link in the chain of direct telegraphic connection between the SpanThe Tyrolean People-Munich-Its Fine Arts and Monuments -A Curious Old Custom-Nuremburg-Its Antiquity and Inventions.

#### STRASBURG, Aug. 23, 1867.

During my two months of continental travel, I have met with no people that interested me so much as the inhabitants of the Tyrol.

In my childhood I was accustomed to hear songs of the "Green Hills of Tyrol." I was therefore prepared to view with delight the beautiful scenery of their mountain homes and the rustic manner of their lives. As yet few railways have penetrated the valleys of the Tyrol, and travelers have not demoralized or modernized their primeval habits of simplicity. Most of the journeying through this region has been done by post carriage, which always carries with it a deal of romance and pleasure, that quickly passes away the moment the locomotive goes whistling through the land. A railway was opened from Innsbruch to Botgen, on the 15th of this month, through the valleys of Mount Brenner; so that now these comparatively solitary mountain passes are broken through, and the traveller has only to take a seat in the rail car at Munich and peek through the windows to see the beauties of the Tyrol and so on down to Italy-remembering as he rushes through, that along these defiles the barbarian Kings swept down from the North and overthrew the Roman Empire. The climate of the Tyrol is salubrious : the water pure; the land fertile, and the stream and mountains yield the finest fish and game, while all along the roadsteads and meadows many flowers grow indigenous, which are carefully cultivated in our gardens at home. The men wear stockings without feet, breeches that drop off at the knees and hats tapering to the crown like a sugar-loaf with the green silk band and feather, and for Sunday, a broad leathern girdle or waist-band richly embroidered in silk. The women wear the old fashioned Pompadour waist, which sets up close under the arms; fancy neck bands made of small steel chains and clasped in front, similar to dog collars; an immense head-gear made of black silk, tied about the back of the head, and falling behind down to the waist. The Tyroleans are a people of very strong religious feelings, not unmixed with superstition, and all along the roadway the traveler cannot fail to notice the frequent occurrence of the crucifix and other emblems of their religious faith, which are rarely ever passed without a reverential bow. The practice seems to one not accustomed to it, almost like the idolatrous worship of the heathen. I regretted much that my time was so limited that I could not stay longer in the mountains of Tyrol.

Leaving Salzburg for Augsburg and Munich, the journey is accomplished in a few hours, and for most of the distance the country is a perfect plain, under a good system of husbandry; but Munich stands 2,000 feet above the sea, and the seasons are much more backward than at Vienna.

The city of Munich is interesting chiefly on account of the great attention which has been paid to the fine arts, and for its very fine monuments and splendid public edifices, for nearly all of which the city is indebted to the private purse and public spirit of ex-King Ludwig, who now resides in his palace in the city, at the advanced age of eighty-two years. The arts of painting in fresco, in encaustic and upon glass, are practised to great perfection, and it is said that more than one thousand artists reside in Munich, either attracted from other countries by the encouragement held out to them, or bred and educated on the spot. The old and new Pinacothek contain a vast collection of fine paintings of the early and modern schools. The Glyptothek contains a remarkable though not large collection of ancient and modern sculpture.

That the King was very fond of the beautiful is evidenced from the fact that whenever he saw a beautiful female face, no matter what her station in life might be, he was always desirous to have it painted to adorn the walls of his palace. The collection, which is freely shown to the public, is arrange ed in two of the apartments of the King's palace, and always attracts much attention. For some unexplained reason, the picture of the unfortunate Lola Montez, who was one of the King's favorites and resided in a small house near his palace. has been removed.

The Royal Library of Munich is one of the most valuable in the world, and second in size only to the Imperial Library of Paris. The building is very large and the grand staircase is very splendid. The magnificent collection of books

persons. My curiosity induced me to crawl up through the figure, where I was assured that through the eyes a fine view of the city could be obtained. By the assistance of a tallow candle and any amount of bodily gyration I succeeded in getting into the head. The day was quite warm, and I began to fear that I should come down thoroughly roasted as the reward of my ambition.

I visited the Royal Bronze Foundry, where I hoped to have witnessed the process of casting bronze figures; but at the time of my visit, no casting was being done. In the Museum of the Foundry, there are splendid models of collossus, and life figures of Washington, Jefferson, Marshall, Clay, Benton, and other of our eminent citizens, from which bronze casts have been taken for our country. There are also models of the splendid bronze doors of the Capitol, and an Equestrian Statue of Washington is now finishing, as I was informed for Cincinnati. The familiar names of Trenton, Yorktown, etc., upon pieces in the hands of the dusky burnishers, excited a pleasing interest in that strange place.

In Munich, as at Frankfort-on-the-Main, they still practise the singular custom of keeping the remains of all deceased persons, or that are supposed to be dead, for a certain number of days to prevent premature burial.

In a building at the entrance to the cemetary the bodies are placed upon iron cots in a recumbent or half-sitting posture and upon the wrists are fastened rings which connect with wires, and alarm bells hung in the adjoining rooms of the watchmen. Each cot is numbered to correspond with the number fastened under the bell, so that in case there should be the slightest motion of the body an instant alarm would summon the watch to the spot. In an adjoining room there is a bed carefully prepared, a bath tub, electric apparatus, and restorative medicines to be employed in cases of resurrection.

At the time of my visit I counted the bodies of eight infants and eight adults all serenely reposing in a profusion of flowers and watchmen were sitting in solemn silence awaiting the click of the bell. In Frankfort not a single case of resurection has yet occurred but at Munich they had a case many years ago, so they say. Visitors view this ghastly spectacle from the outside through windows which are common to all who have a taste for such sights. Some of the churches in Munich are very curious, especially the Basilica or St. Bonifacius, built in 1835-50 by King Ludwig in imita tion of Roman Basilica of the fifth and sixth centuries, to celebrate the event of his silver wedding. Externally it resembles a railroad station with a colonnade front, but the interior is splendid. The roof of wood painted blue with stars of gold is supported by sixty-six monolithic columns, each cut from one piece of gray Tyrolean marble which divide the interior into three naves producing a grand effect. 'The floor is mosaic and the ceilings are adorned with some very fine fresco paintings illustrative of the life and labors of St. Bonifacius. The old King has fixed his own sarcophagus in one of the side aisles where in a few more days his bones will be entombed and the Basilica will thus become his monument. It is very pleasant to look upon so many fine churches, palaces, and monuments, but it is truly sad to reflect that the money required to build them was wrung from the sweat, brawn and muscle of the hard-working men and women of Bavaria. It detracts very much from the real pleasure of travel on the continent to witness the degrading contrast that exists between the wealthy and producing classes. The injustice and oppression heaped upon the backs of the working classes, and which compels them to support by their labor and their arms, the wanton extravagancies and wars of those who claim to rule by divine right, must some day invoke the vengeance of a just God. At Nuremberg I realized more vividly than in any other city that I was in a foreign land The narrow streets, overhanging houses, with their pointed gables plainly mark the antiquity of the place, which has come down almost untouched from the Middle Ages. It was once a very prosperous free city and during its prosperity the arts and sciences flourished to such an extent that many inventions are credited to its inhabitants. A paper mill was built here in 1390. Cannon were cast in 1336. A machine for drawing wire was put into operation in 1360. In 1560 Hans Lobsinger invented the air gun. Denner invented the clarionet in 1690. Nuremberg also claims the honor of first manufacturing playing cards, egg shaped watches and gunlocks, and in a dungeon under one of the towers of the old city wall there is to be seen at this moment a machine called the Iron Virgin which opens by secret springs and is armed inside with spikes which pierced the body of the victim thrust nto its awful folds. The Nurembergers are not disposed to

## OFFICIAL REPORT OF PATENTS AND CLAIMS

Issued by the United States Patent Office,

FOR THE WEEK ENDING SEPTEMBER 10, 1887.

Reported Officially for the Scientific American

PATENTS ARE GRANTED FOR SEVENTEEN YEARS the following being a schedule of fees:-

on ming each Caveat.	A10
On filing each application for a Patent, except for a design	\$15
On issuing each original Patent.	3.50
On appeal to Commissioner of Patents	\$20
on application for Reissue	\$30
On application for Extension of Patent.	\$50
On granting the Extension	\$50
Un liling a Disclaimer	\$10
Un filing application for Design (three and a half years)	\$10
Un illing application for Design (seven years)	\$15
On ling application for Design (fourteen years)	\$30
In addition to which there are some small revenue-stamp taxes. Resider	

of Canada and Nova Scotia pay \$500 on application.

IF Pamphlets containing the Patent Laws and full particulars of the mode of applying for Letters Patent, specifying size of model required, and much other information useful to Inventors, may be had gratis by addressing MUNN & CO., Publishers of the Scientific American, New York.

68,589.—Hot AIR FURNACES.—James Albee, Boston, Mass.

Josson – TOT ATR F DURACES. – James Arbee, Bostoff, Mass.
 I claim arranging the lining or fire pot in relation to the corrugations of the casing in such a manner that the descending draft flues, C, C'C'', &c., are form d substantially in the manner and for the purpose set forth.
 68,593, – METHOD OF COATING AND WATER-PROOFING WHIPS. – M. Anton, (assignor to self and C, F, Vonde Luke,) Huntington, N, Y. I claim the water-proof and mastic composition when composed of the ingredients set forth and the mode of applying the same to fabrics, substantially

gredients set forth and the mode of applying the same to fabrics, substantially as herein specified. 68,591.—SHEEP CHAIRS.—A. D. Atwood, Saybrook, Ill. I claim the revolving seat C, in combination with the ilexible back, F or G, substantially as and for the purpose set forth. The fleece tables, D, in combination with the seat, C, and backs, F G, sub-stantially as described. The movable ribs, M M, in combination with the back bar, F or G, substan-fielly as set forth and described. The spring, J, and back, F, in combination with the seat of a sheep chair. A sheep chair constructed with the pedestal, A, crosshead, B, seat. C, and table plate, N, fitted to each other, substantially in the manner shown, so that the whole may be taken apart without the removal of any fastening. The fleece table D, constructed as described, so that by the removal of the rim wire, said table may berolded like a fan. (85,592.—DEVICE FOR NICKING SCREWS.—J. A. Ayers, (assign-or to National Screw Company.) Hartford, Ct.

Film wire, said table may berolded like a fan.
(68,592, — DEVICE FOR NICKING SCREWS.—J. A. Ayers, (assign-or to National Screw Company.) Hartford, Ct.
I claim the use of two ormore screws situated in different planes and ope-rating successively upon the heads of screws or screw blanks to form a dove-tabled nick or slot, substantially as set forth.
(63,593, — MACHINES FOR MAKING NEEDLES.—Richard T. Bar-ton, New Haven, Ct., assignor to self and Wm. H. Fisk, West Meriden, Ct.
1st, I claim the cumbination of the came, C1 C2 C3 C4L5 C6 C7 C8 C8, and the levers. L2 L2 L4 L5, N N E T and U, the feeding mechanism, F, the cutter H, the feeding rack, M, the bar, K, the sharpming tools, Q Q1, the punch, V, the shearing press, X, and the milling tool. Y, all constructed and arranged substantially as specified, the whole forming a machine for making needles, a derin set forth.
24, The sharpening tool, Q Q, constructed substantially as herein described.
(63,593, — CARRIAGE WHEEL.—Augustus Beale, Stamford, Ct.
I claim to combination with a spoke and felly of the wheel of a vehicle, the socket, D, and screw cap, C, when both paris are constructed, arranged and operating in substantially the manner herein specified.
(68,595, — KNITTING MACHINES.—Dana Bickford, Boston, Mass.
1st, I claim the combination of the pivoted cam, G, indicator, D, and set screw, C, as and for the purposes set forth.
24. I claim the combination of the pivoted cam, G, indicator, D, and set screw, C, as and for the purposes set forth.

purposes set forth. 68,596.—Carriage Axle and Hub.—Lafayette Blair, Paines-

08,390.—UARRIAGE ANLE AND HUB.—Lafayette Blair, Paines-ville, Ohio.
1st, I claim enclosing within a hollow tube, H. an elongated spindle con-structed as shown in fig.5, and secured therein by the nut, I, the said tube, H, being provided with bearings, h', annular flanges, a b, norch, g, lubri-cating holes, e d, and the said nat, I, with the broad annular flange, I' and screw hole, d', all operating as and for the purposes set forth.
2d, I claim the hollow tube, J, provided with the sleeve, K, screw hole, i, and plue, L, in combination and operating in connection with the subject of my first claim, substantially as and for the purpose stated.
3d, I claim the arrangement of the annular rinm, G, of disk, D, and annular flang:s, a b, of tube, H, whereby an annular ricess, k, is enclosed for the purpose of allowing water or dirt to escape through the hole, g, substantially as herein set forth.

68,597.—Apparatus for Breaking the Stems and Leaves

or TOBACCO --Nicholas H. Borgfelat, New York City. I claim the scolloped sharp edged circular ribs, b b', on the rollers, C C', in sombination with the comb shaped scrapers, D D' substantially as an 1 for he purpose set forth.

68,598.—STEAM GENERATORS.—J. F. Boynton, Syracuse, N.Y. 68,598.—STEAM GENERATORS.—J. F. Boynton, Syracuse, N. Y. Ist, I claim the perforated tube, B, within the boiler, or its equivalent, for equalizing the temperature of the steam in the boiler, as described. 2d, In combination with a steam boiler, I claim the automatic heater and reeder, when constructed, arranged and operating substantially as described. 3d, I also claim in combination with a steam boiler, a double registering thermometer, to Indicate the temperature and thereby show the pressure of the steam in the boiler, substantially as described. 4th, I also claim, in combination with a steam boiler, a thermometer of metal, suspended in the boiler, as shown at T', in the drawing, and mounted with a glass tube to exhibit the column of mercury, as described. 68,599.—WASUING MACHINE.—Thomas Brown, Roseburg, Oregon.

Oregon. I claim the combination of the frame, B, jointed at d, with the beater, C, and ribs inclined towards the center, and the rubbers at the bottom of the ub, also similarly inclined, all arranged and operating substantially as and or the purposes herein described.

tho, also similarly includes an analysis and present of the purposes herein described. 68,600.—IMPROVEMENT FOR PREVENTING A HORSE FROM RUNNING Away wITH A CARRIAGE.—Edward E Burnham and George Brown, Gloucester, Mas. We claim the employment or combination of the elastic band or connection with the carriage which and the rein of the harness, under circumstances. and for the purpose specified. And we also claim the application of the elastic band or connection to the while the carried whose the area on a set of the elastic band or connection to the And we also claim the application of the elastic band or connection to the carriage body, the wheel and the driving rein or reins, substantially in man-

carriage body, income and the safety strap, E, with the band, D. And we also claim the combination of the safety strap, E, with the band, D. applied to the carriage wheel and rein or reins of the have

applied to or to han also simultation of the safety state, while the bark, Drams as specified. 68,601.—CAR BRAKE FOR STOPPING AND STARTING CARS.— George E. Burt and Edwin A. Hildreth, Harvard, Mass. 1st, We claim the spring case, at, constructed in such a manner with pins, p', and supporting ilanges, that the spring may be wound in either direction abstantially as described. 3d, The extension, c", upon the disk, a, fitted into the case, a, on the axle as described and for the purpose set forth. 3d, The double case, a a', constructed as described and arranged to slide upon the axle and catch in stops, d & substantially as described and for the purpose set forth. 4th, The lever, B, with secondary lever, P, in combination with the case, a a', and operating the same. 5th, In combination with lever, B, and case, a a', the pawls, e e', springs, f', and stops, g', constructed and arrange! substantially as described and for the purposes set forth. 6th, The Construction of a car brake with mechanism substantially as de-scribed and so arranged that the friction of the wheel on the brake pad, H, shall tend to draw on the brake's and claim pthe wheel between the brakes. G and H, substantially as and for the purpose set forth. 7th, ln combination with the above, we claim the operating devices con-sisting of the lever, C, shaft, E, arms, jj, lever, l, and treadles, y, substan-tialy as described. 68,602.—ROTARY STEAM ENGINES.—Luman Carpenter, Os-

and manuscripts, numbering upwards of 800,000, are cleverly arranged in seventy-six cabinets; and among the valuable collection of ancient works, I was shown a New Testament in Latin, 1454--being the first book ever printed; the first specimen of the art of lithography, which was invented in Munich in 1800, by Sennefelder; MSS. copies of the Gospel, written in gold letters in 870; and many other very curious and ancient books and papers, which are here preserved with great care. One of the cabinets contains a fine collection of the works of American authors.

Munich boasts of having the largest bronze statue in the world. It stands opposite to the Bavarian Temple of Fame, which was also constructed by the old King to commemorate the virtuous deeds of those Bavarians who have distinguished themselves in peace and war. This collosal figure represents the Protectress of Bavaria, with a huge lion standing at her side. In her right hand is a sword, and the left hand holds upward a wreath of flowers. The entire figure is in the most beautiful proportions, and is sixty-five feet high, weighing 230,000 pounds. It stands upon a granite pedestal thirty feet in height, through which a circular stairway leads to the head of the figure, where seats are provided for eight

claim the honor of this invention. The honor of the invention of the guillotine for cutting off heads is claimed for a French physician from which the instrument takes its name, but among the frescoes that adorn the walls of the old townhall there is a representation of this machine painted upward of three hundred years ago, which shows that it is of much earlier date than the French Revolution.

To employ the expressive figure of speech of one of our distinguished fellow citizens, I have "swung around the circle," and now find myself once more on the Rhine in the ancient old town of Strasburg which is chiefly famous for being well fortified, and for its tall cathedral spire, and patésdefois-gras or enlarged geese livers. Every thing is in a state of fermentation as the Emperor and Empress Napoleon are expected to sleep here to night on their return from Salzburg where they have been to pay a visit to the Emperor and Empress of Austria. An enthusiastic Frenchman said to me 'there must be a war next year." I asked him why, and he seriously declared that "there were too many people in the world and it was necessary to kill off some of them." S. H. W.

68,602.—ROTARY STEAM ENGINES.—Luman Carpenter, Os-

Itally as described.
(88,602.—ROTARY STEAM ENGINES.—Luman Carpenter, Oswego, N. Y.
I claim the combination of the piston, P, with the plate, G, crank, C, and cylinder H, so as to produce a rotary motion, substantially as herein set forth.
(88,603.—ADJUSTING SPIRIT LEVELS.—Samuel N. Chapin and Angustus Stanley, New Britain, Ct.
1st, We claim a bed of vulcanized rubber, M, or equivalent elastic material arranged relatively to the adjusting screw, c. and to the adjustable leveling device, B or D, substantially as and for the purpose herein specified.
2d, Constructing the case, E, which carries the short glass, D, with a part.
E', or its equivalent, standing at right angles to the glass, D, in combination with means for adjusting the case in specified.
(88,604.—SAFETY STIRRUP.—SAM'I F. Clark, Middletown, Ct.
1st, I claim the combination of the bars, a, with the horizontal band, d, and the curging the part.
3d, The combination of the bars, a, the band, d, the sole, b, and the upright sldes, e, the whole forming a sately stirrup, substantially as herein described.
(85,052.—Countring House RulLER.—Daniel Webster Clegg, San Francisco, Cal.
I claim a turler A, having a concave bottom with gradnated holes or onen-

San Francisco, Cal. I claim a ruler, A, having a concave bottom with graduated holes or open-ings, B B, substantially as specified and for the purposes set forth. 68,606.—APPARATUS FOR STOPPING RUNAWAY HORSES.—

Samuel M. Cooper, Fairfax county, Va. I claim the binding of the legs of the horses by the means of the above in-vention and the application of straps in combination with chairs and levers, operating substantially as and for the purpose set forth. 68,607.—CORN DROPPING ATTACHMENT

68,607.—CORN DROPPING ATTACHMENT to HOEs.—Charles W. Colton and Edmond L. Staples, Cincinnati, Ohio. 1st, We claim a seeding attachment to a hoe, consisting of the sliding

24, The combination with the cup, D, and lamp. E, of the fender, F, supports, G G, and sockets, n n, substantially as set forth.
4th, The combination with the box, I, of the cover, b, and spring, c, substantially as and for the purpose set forth.
68,609.—GRADUATING ACCELERATING CARTRIDGES FOR OR-

68,609.—GRADUATING ACCELERATING CARTRIDGES FOR ORDANOR, & C., James M. Crockett, Newbern, Va.
I claim the construction of the chambered cartridge in separate sections as fitted togetherata b c and d, when arranged and combined as herein described and for the purposes set forth.
68,610.—LAND KOLLER.—H. L. CUrrier, Oregon, Ill.
1st, I claim the combination of the front roller, with the independent and loosely hinged hindrollers, arranged and operating as described.
2d, The combination of the front roller with the independent and loosely hinged hindrollers, arranged and operating as described.
3d, The arrangement of the series of rollers, one behind the other, as described.
3d, The arrangement of the series of rollers, one behind the other, as described.
3d, The arrange and operating as described.
3d, The arrange and operating the same surface by a single passage of the machine.
88, 611.—MACHUNE FOR BURNISHING THE EDGES OF THE SOLES.

passage of the machine. 68,611.—Machine for Burnishing the Edges of the Soles

b) and the information of the purpose above set forth.
c) and for the combination and arrangement of the combination of the combination for the purpose above set forth.
c) and for the combination and arrangement of the manner and for the purpose above set forth.
c) and the side combination and arrangement of the manner and for the purpose above set forth.
c) and the side combination and arrangement of the manner and for the purpose above set forth.
c) and the side combination and arrangement of the manner and for the purpose above set forth.
c) and the side combination and arrangement of the constantially in the manner and for the purpose back set forth.
c) and the side combination and arrangement of the cutches, fift, with pulleys, g', whereby is secured the chance motion of the cores head, not always and the side combination and arrangement of the constantially in the manner and for the purpose above set forth.
c) and the side combination and arrangement of the clatters, substantially in the manner and for the purpose above set forth.
c) and the combination and arrangement of the stantially in the manner and for the purpose above set forth.
d) and chain the combination and arrangement of the substantially in the manner and for the purpose above set forth.
d) and in connection with the cam movements in the sliding gome bind and in connection and arrangement of the soles, substantially as set forth.
d) b) and b) and b) and arrangement of the combination and arrangement of the soles, substantially in the manner and for the purpose above set forth.

set forti

set forth. 5th, I claim the combination and arrangement of the cam groove, a, and the bent arm, b, working in the cam groove in the face of the pulley, D, whereby is secured the thrust or hand-like motion, substantially in the manner and for the purpose above set forth. 68,612.—BED BOTTOM.—R. H. Cutter, Cleveland, Ohio.

claim the above described bed bottom as a new article of manufacture 613.—COTTON AND HAY PRESS.—William Deering, Louis 68 613

68,613.—COTTON AND HAY PRESS.—William Deering, Louisville, Ky.
I claim the shaft, S, with the fusee barrel, K, in combination with the rope, P, and sheaves, e and f, and the lower reten, H, arranged and proportioned in the manner and for the purpose described.
2d, The screw terminal, 82, upon the shaft, S, fitted into a female screw within B, in the manner and for the purpose described.
3d, The arrangement of the platens by which when operating the upper one is stationery and the lower one movable, in the manner and for the purpose described.

ibed. , The combination of the lever, M, with its ratchets and pawls, shaft, S, barrel, K, screw, S2, rope, P, sheaves, e and f, upper and lower platens DOX, A, in the manner and for the purposes described. 4th

68,614.—ATOMIZING TUBE.—C. H. Eccleston, Oxford, N. Y. I claim an atomizing instrument in which the contiguous air and fluid tubes are connected to the vertical or cup tube so as to be reversible with relation thereto, substantially as set forth.
68,615.—HARVESTER.—D. L. Emerson, Rockford, III.
1 claim the drooping harvester frame, hereinbefore described, the droop at the grain wheel being produced by the bend of the bar of the frame, and at the driving wheel by the branching of the frame, substantially as above set forth.

forth 2d

the driving wheel by the branching of the frame, substantially as above set forth. 2d, I also claim the combination of the grain wheel with the frame of the machine by means of an arm so arranged as to permit the sale wheel to turn horizontally a limited distance, substantially as set forth. 3d, I also claim the combination with arake head ot the tooth sockets rigidly secured thereto through which sockets the rake teeth project and moved endwise transversely to the rake head and held by punch screws, as described. 4th, I also claim the combination of the frame of the harvester and the drait bar thereof by a hinge hooked lifting lever, swinging standard and arm, substantially as set forth. 5th, I also claim the arrangement of the arm of the drait bar, the hooked lifting lever and swinging fullcum standard, in such relative positions that the strain upon the lever tends to lock the members **n** their positions when the finge beam is raised beyon da certain distance. 6th, I also claim the combination of the frame of the harvester, draft bar, hooked lifting lever, perforated swinging standard, arm and pin, substan-thally asset forth. 7th, I also claim the combination of the frame of the machine and driver's set with adjustable hanging stirrups, substantially as set forth. 6th, GL, C-UCHES AND PICTURE HANGER.—F. M. Evering-ham, Collingwood, N. Y.

ham, Collingwood, N. Y. I claim the extension bar, A, the hook, B, the upright bar, C, and the dove-tailed slot, D, in the upright bar when the same are constructed, combined, and used in the manner as substantially set forth and described. 68,617.—IRONING MACHINE.—Patrick G. Flanedy, San Fran-cisco, Cal.

UD,011.—IRONING MACHINE.—Patrick G. Flanedy, San Francisco, Cal.
I claim, in combination with the lever frame, I, the cross head, K. the ways, J J, straps, Kl K2, and frame, L, substantially as and for the purposes described.
Taiso claim the lever, M, in combination with the slotted arm, N, shatt, O, pedal, d, and spring, c, substantially as and for the purposes store, c, substantially as and for the purposes efforth.
68,618.—REIN HOLDER.—B. S. Fletcher, Cornish, N. H.
I claim the combination of the plate, A, with its serrated rläges, ee, and the lever, D, with the revolving cam, C, either surrounding a hub, B, or unclosed within a case, B, as set forth, and arranged and operating substantially as and for the purpose storth.
68,619.—RAILWAY CAR.—John Foreman. Pottstown, Pa.
I claim the combination described of the diagonal the bolts. e e and f, with the longitudinal beams, posts and diagonal braces of the body of a car, for the purpose specified.
68,600.—Roy FUD TRANDORTIC Contents.

the longitudinal beams, posts and diagonal braces of the body of a car, for the purpose specified. 68,620.—Box FOR TRANSPORTING STRAWBERRIES.—Henry C. Freeman, South Pass, 11. Antedated Aug. 27, 1867. 1st, 1 claim the subdivisions of the drawer, as formed and described in the exception.

186, 1 fram the subdivisions of the traver, as formed and described in the specification. 2d, The mode of opening each subdivision by a movable slide, b. 3d, The gate, as formed and described in the specification, also the mode of securing it by a spring catch, d. 4th, The whole in gombination as above described and claimed in its parts. 68,621.—WOOD-BENDING MACHINE.—S. C. and E. O. Frink,

Indianopolis, Ind. t, We claim the bed plate, P, and former, U U, when constructed asset

forth. 2d, We claim the pin, g, the eccentric, R, shoe, N, and clamp, x d W, when used for taking up the slack of the spine. 3d, We claim the base piece, E, the back plate, k, the clamp, x d W, in combination with the strap, L, substantially as described and set for th. 4th, We claim the segments, Y Z, when constructed as described in combi-nation with the strap, L, substantially as set forth. 5th, We claim the shoe, N, and clamp, a, in combination with the rod, b, substantially as set forth and described when used to hold the material in a bent position.

substantially as set for th and described when used to hold the material in a bent position. 68,622 — Door Lock.—H. R. Gillingham (assignor to him-self. C. R. Gillungham and A. L. Huggins), Baltimore, M. I claim the combination and arrangement of the vertical sliding tumblers, P. operated by the spring levers, L. pivoted between the side bolt plates, G and H, the latter being held and secured by the spring pin, D, in both the locked and unlocked position of the bolt, substantially in the manner herein slow of section 2. Desci U. L. p. (3,623. — DRIVING BIT.— David Hale, Boston, Mass. I claim a driving bit having a bar covered with a removable tube of rubber

68.629.—Syringe.—Thomas Lewis, Malden, Mass.

I claim the removable perforated disk, c, with the male screw thread on its outer edge, adjusted to fit the female screw thread, b, substantially as de-scribed and for the purpose set forth. scribed and for the purpose set forth. 68,630.—CUPPING INSTRUMENT.—Edward J. Leyburn, Lex-

(05)00.—OUTTING INSTRUMENT: Learner of a spurred disk, E, substantially as described.
 2d, The use of an adjustable device for irritating the skin, in combination with a cupping glass, substantially as described.
 3d, An irritator, E, constructed substantially as described and adapted for use in a cupping glass, substantially as described.
 (88,631.—TANNING.—George L. Loversidge, Bury Bank Cottages Eng.

tages, Fng. 1 claim subjecting hides to the action of the within-described ingredients, n the manner set forth. 68,632.—MEDICAL COMPOUND.—Wm. S. Lyon, Tranquillity,

Ohio. I claim the combination of the above-mentioned ingredients, substaniially

I claim the combination of the above-mentioned ingredients, substaniially as described. iv8,633.—MOLD FOR MAKING GLASS GOBLETS, GLASSES, ETC. —Joseph Magoun, East Cambridge, Mass. Ist, I claim the combination of the separate body matrix, L (in one piece as described), and its holding mechanism, or the equivalent thereof, with the series of stem mold, sections, G G G, arranged tocether and applied to them supporting frame so as to be movable in radial directions, as specified 2d, I also claim the combination and arrangement of the foot mold or ma-trix, B, with the separate body matrix, L (in one piece as described), and the stem mold sections, G G G, arranged to be movable in radial directions as specified. 3d, I also claim the foot mold or matrix, B, as made in one piece without any vertical joint, when arranged and combined with a series of stem mold sections, G, to open apart over the said foot mold, as specified. 4th, 1 also claim the combination for holding the body matrix. L, down to the mold sections directly underneath it, such combination consisting of the annular clamp, T, and its projections, o p, the stationary recessed posts, p, and the combination and arrangement of the combination with the mold frame, the series of stemmed annulus-o, with the mold frame, the series of stemmed sections, G G d, the body matrix, L, and its holding mechanism, substantially as described. 6th, 1 also claim the combination of the lower plunger, C, and its support-ing foot, D, with the raising plate or device, E, so as to render the latter capable of being revolved independently of the said plunger and foot, as ex-plained. 7th, I also claim the combination of the lower plunger, C, and its support-ing foot, D, with the raising plate or device, E, so as to render the latter capable of being revolved independently of the said plunger and foot, as ex-plained. 7th, I also claim the combination of the edge forming annulus or cap. M.

plained, 7th, I also claim the combination of the edge forming annulus or cap, M, with the body matrix, L, and its holding mechanism, whether the latter be applied directly to the matrix or to the said annulus placed on the said ma-trix.

trix. Sth. I also claim the combination of the finger, y, and notched projection, Z, with the mold frame, and the body matrix, L, when the latter is combined and arranged with a series of stem mold sections, G G G, to operate or move in ratial directions, as described. 68,634.—BAGGAGE LABEL.—J. M. March, Washington, D. C.

68,034.—BAGGAGE LABEL.—J. M. March, Washington, D. C. I claim securing the label of baggage or freight cars, trunks, or other bag-gage parcels which can be shifted only by the proper person when applied to baggage parcels. 68,635.—PLOW.—Thomas March, Dallas, Mich. I claim the method herein described of constructing the mold board and land side of a plow, substantially as described. 68,636.—MODE OF OPERATING WINDOW SHUTTERS.—Wm. C. Marshall New York City.

68,636.—MODE OF OPERATING WINDOW SHUTTERS.— win-C. Marshall, New York City. I claim the pivoted latches, D, extending through the wall one end onerat-ed by the tappet rod, E, the other end holding the self-closing shutter, C, substantially as shown and described. 68,637.—BABY JUMPER.—A. H. Mason, Binghamton, N. Y. I claim the combination of the standard, B, and arm, E, with the sockets, C C and D, the swivel, & hoop, O, saddle, H, and waist coat, i, all constructed substantially as described for the purpose set forth. 68,638.—Post HoLE AUGER.—Samuel McCray, Woodstock,

III. I claim the shaping the cross plate so as to receive the wings in a position inclining about eleven degrees from a right angle to the rod also the pro-jections upon the forward outer points of the wings. 68,639,—MAKING BUTTER.—Mrs. D. H. McGregory, Detroit,

Mich, I claim the herein described way of making butter by the employment of the materials above specified, producing thereby a new article of manufac-

ture. 68.640.—Safety Attachment for Watch Chains.—Louis

Mendel, Albary, N. Y. I claim a projecting point or pin applied to a watch chain as a safety attach-ment, in the manner described and for the purposes herein set forth. 68,641.—LEATHER HOSE.—Chas. F. W. Meyer, Oconomow-

ock, Wis. I claim uniting the pieces, constituting a leathern hose pipe, by a lapped seam sewed with leather thongs, in the manner herein described. 68,642.—HARVESTER.—W. K. Miller (assignor to C. Aultman

b5,042.—HARVESTER.—W. K. MILLER (assignor to C. Aufman & Co., Onton, Ohto.
I claim, in combination with the grain table, or platform, the bail, I, working in connection therewith, for the purpose and in the manner substantially is herein set forth and described.
b8,643.—CULTIVATOR.—G. Moore (assignor to John Deere, C. H. Deere, S. H. Velie, and G. W. Vinton), Moline, Ill.
1st, I claim the axles, B, constructed substantially as herein shown and described, for the attachment of the plows and wheels of a cultivator, as set orth. 68 643

scribed, for the attachment of the prows and whether of a contactor, as the forth. 2d, I claim the double-reting clevis or device for attaching the plows to the axle, said device consisting of the plates, n c and m, and bolt, o, all con-structed and arranged to operate substantially as described. 3d, I claim the plate, h, when constructed and used in connection with the stanoard, G, and brace, d, substantially as described. 4th, I claim the cultivator having its several parts constructed and arrang-ed for joint operation, substantially in the manner and for the purpose here-in set forth. 68,644.—HINGE.—James A. Morrell, Chicago, Ill. Antedated Aug. 26, 1887

68,644.—HINGE.—James A. FIOFICH, OHDAGO, J.M. LANDARD, Aug. 26, 1867. I claim the eccentric, B, in combination with the wing of the hinge, m, substantially as described and for the purpose set forth. 68,645.—BED BORTOM.—Robert B. Nevens (assignor to himself and Stillman Bushee), Lowell, Mass. 1st, I claim the adjustable sliding stirrups, D, or their equivalent, applied to the side rails, E, and spring bars, A, and a tranged for action and effect, substantially in the manner and for the purpose set forth. 2d, And in combination with the stirrups, D, and knees, or equivalent, I purpose set forth.

purpose set forth. 3d, And in combination with the stirrups, D, and knees, or equivalent, I claim the spring bars, A, applied and arranged in the manner and for the pur-pose substantially as specified. 4th, And in combination with the stirrups, D, and knees, F, and spring bars, A, I claim the employment of transvers. Burs, B, and a series of slats, C, in in the manner and for the purpose set forth. 68,646.—RUNNING GEAR FOR VEHICLES.—B. F. Paine, Rose-ville III

68,646.—KUNNING GEAR FOR VEHICLES.—D. F. I allo, According the fill. Ist, I claim the bed plate, g, in combination with the arm, H, axle, N, and spindle, X, constructed as described and for the purpose set forth. 2d, The jounted tongue, B, pivoted to the bed, as described. 3d, The rod, M, in combination with the rods, R, tongue, B, and axle, N, substantially as described and for the purpose set forth. 68,647.—INSTRUMENT FOR OBLITERATING STRICTURES IN DUCTS OR NATURAL PASSAGES FOR ANIMAL FLUIDS.—Geo. N. Palmer, Greene, N. Y. I claim the sheath or cone-pointed tube, A, sliding rod, D, knob, E. and guide pin, e, as constructed and arranged, in combination with the pivoted blades or lancet points, ff, for operating in the manner as and for the purpo-ses herein set forth. <sup>29</sup> CAPE CLOEN CULTIVATOR.—Wm. H. Parlin, Canton, Ill.

in set forth. ---CORN CULTIVATOR.---Wm. H. Parlin, Canton, Ill. 68,648.

I claim the strong, durable, and economical frame or attachment between the tongue and axic or wheels, as secured by the simple bars, A, in manner and form as shown, or in any similar form, upon the same principle. I also claim the extension hooks, kk, in the beam holder, C, substantially as above described, and as in drawings shown, or any similar hook, in similar connections, and for the uses herein described.

203

front of the fire and causing it to radiate more heat into the room, substan tially as above set forth. 4th, In combination with a grate with its main front shaped into such a re-cess or recesses, I - laim making the fire back parallel, or nearly parallel with the general front of the grate, substantially as above set forth. 5th, I combination with a grate of the above shape, and set as above de-scribed, with shallow coal space, from the front bars backward to the brick fire-back, I claim the use of a canopy, either horizontal or arched, over the back part of the fire, and coming forward to within a few inches of the arch of the fireplace or mantel. 68,654.—SLIDE REST FOR LATHES.—J. G. Rominger (assignor to binselt and J. F. Johnson). Philadelphia Pa.

to himself and J. F. Johnson, Philadelphia, Pa. I claim the combination and arrangement of the plate, A, the worm wheel, b, confined therein, and secured to the short spindle, a2, ot the bed, B, of a slide rest, and the worm spindle, c, all as set forth for the purpose speci-fied. 68,655.—CHURN.—H. D. Rumsey, Homer, N. Y.

I claim the bellows, B, in combination with the pipe, D, and arms, F, the latter being provided with the orifices, d, in the manner and for the purpose described.

68.656.—Hose Coupling —Oliver Salgee, New York city. I claim a lose coupling formed with inclined or cam flanges upon one part of the coupling, in combination with a movable ring surrounding the other part of the coupling, and provided with lucs, taking over said inclined flanges in the manner specified, to bring the surfaces of the couplings together, as set forth.

68,657.-FIREBOX FOR FORGES.-Henry Sayler and Jeremiah Bair, St. Paris, Ohio. 1st, We claim the fire pan, A, having the double walls, and otherwise con-structed as herein shown and described.

structed as herein shown and described. 2d, In combination with the pan, A, made as described, we claim the pipes, C D, connecting it with the reservoir, B, when arranged to operate as set forth.

68,658.—GATE.—Calvin Shepard, Binghampton, N. Y.

68,638.—GATE.—Calvin Snepard, Bingnampton, N. 1. I claim the lever catch letter B, and the ready fastener letter C, as shown in the combination. 68,659.—CHATR AND DESK.—C. B. Sherman, Troy, N. Y. I claim the combination of the chair, A, desk or table, B, with the arm, C, and ball and socket joint, D E, each being constructed, arranged, and com-bined substantially in the manner and for the purposes herein fully described and set forth.

68,660 .- School Desk and Seat .- Henry M. Sherwood,

68,660.—SCHOOL DESK AND SEAT.—HEILTY III. SHELWOOD, (hicago, III.
I claim like arm, c, provided with the socket, m, and the shoulders, n and n', in combination with the arm, a, provided with the stud, f, and stop, g, when constructed and arranged for joint operation substantially as described.
68,661.—PAINT FOR WOOD, METAL, AND WOVEN FABRICS.— C. D. Smith, Chicago, III.
I claim the paint prepared out of ingredients and in the manner herein described, and of any color, to be applied to wood, metals, and woven fabrics, substandally as herein set forth.
69.669.—CUM GRUATOR — Parey W Smith, Abingdon, III.

substantially as herein set forth. 68,662.—CULTIVATOR.—Ferry W. Smith, Abingdon, Ill. 1st, I claim the combination of frame pieces, A A, bars, D D D D, knuckles, E, and adjusting bars, O O, substantially as described and for the purpose set forth

B, a id autasing barry of bytestering in a statistic forth.
2(1, The vertical adjustment devices, bars, O O, and knuckles, E E E E, substantially as cescribed and for the purpose set forth.
3(a) The metallic uprights, D D D D, arranged as described and for the pur-

pose set forth. 68,663.—STEAM GENERATOR.—J. N. Snowdon and H. Wil-

68,663.—STEAM GENERATOR.—J. N. Snowdon and H. Wilkins, Browsville, Pa.
We claim the arrangement of a series of zigzag or coiled feed-water pipes in the heating chamber, y, of the rear end of a steam boiler, substantiality as and for the purposes set forth.
68,664.—MATERIAL FOR FLOORS OF MALT KILNS.—Reinhard Speidel, New York city, assignor to the Clinton Wire-Cloth Company, Clinton, Mass.
I claim, 1st, The pressing and rolling of wire cloth in the manner and for the purpose described.
2d, The application of rolled or pressed wire cloth as a bottom to malt kilns in the manner and for the purpose described.
88,665.—SORGHUM EVAPORATOR.—Ebenezer Sperry, Miami Village, Kansas.

Village, Kansas. John Oraton, Bocheser Sperry, Brann I claim the boller, A, when its bottom, a a1, is constructed as herein de-scribed and set forth. scribed and set forth. 2d, I claim the combination and arrangement of the boiler, A, the eleva-tors, B Bl, and troughs, B2, substantially as and for the purpose described. 3d, The arrangement of the cleanser, D D1 D2, substantially as and for the purpose set forth

Lors, B. B., and troughs, B.S., substantially as and for the purpose described. 3d, The arrangement of the cleanser, D DI D2, substantially as and for the purpose set forth. 4th. The sinks, E, with or without the sub sinks, E2, substantially as and for the purpose set forth. 5th, The arrangement and combination of the stand-pipe, B4, and elevator, B3, substantially as set forth. 6th, The combination of the pipes, f2 and f3, with the cooler, F F2 F3, sub-stantially as set forth. 7th, The arrangement and combination of the corrugated cylinders, g4, with the exterior casing, g3, and the pipes, G g, as set forth. 8th, The combination of the ho-cair chamber, h3, with the finishing cham-ber, h4, and drying chamber, H, arranged substantially as set forth. 68,666.—COMBINATION APPARATUS FOR CARBURETING AIR.— Levi Stevens, Fitchburg, Mass.

68,600.—UOMBINATION ATLANATION FOR CONTRACT OF CONTRACT, Levi Stevens, Fitchburg, Mass. I claim the combination of the cups, g g, with the tubular arms, gi g1, attached to the revolving shaft, D, so as to rotate with it and bent at their inner extremity so as to discharge their fluid contents into the chamber, A', all constructed, combined, and arranged substantially in the manner and for the purpose set forth.

tially as set forth.
68,668.—BEDCLOTHES CLAMP.—Alfred Storm. Rutland, Vt.
I claim the clasp constructed with a frame, B, and jaws, C D, operated substantially as described.
24. The jaw, D, arranged so as to be adjustable to varying sizes of bed rails substantially as described.
68,669.—REFINING PETROLEUM.—F. Sylvester, N. Y. city.
1st. I claim refining and nuriving netroleum oil bu passing it through bot

05,009.— MEF INING PETROLEUM.—F. Sylvester, N. Y. city. Ist, I claim refining and purifying petroleum oil by passing it through hot water, substantially as described. 2d, Refining and purifying petroleum by washing it in hotwater and macer-ating with bone black, or its equivalent, substantially as described. 2d, The devices herein shown, whereby the water is heated and circulated, and the oil forect through the hot water, substantially as described. 68,670.—Coltx PLow.—John R. Thomas, Miiffinitown, Pa. Ist I claim the alow points de having the form above described embetance.

68,670.—CORN PLOW.—John K. Thomas, Millintown, Pa. Ist, I claim the plow points, d d, having the form above described, substan-tially as and for the purpose specified. 2d, The method of adjusting the direction of the plows, above described, by means of the bolts, 6 G, the braces, F F, and the holes, i li, passing in differ-ent directions through the side beams, B B, substantially as and for the purp-nurse described. Xd, The washers, H H, substantially as and for the purpose specified. 68,671.—CEMENT.—D. B. Tooly, Albion, N. Y. I claim a cement composed of the ingredients above mentioned in about the proportions set forth. 68,672.—VALVE GEAR FOR STEAM ENGINES.—H. Uhry, New York city.

-ANTI-FRICTION JOURNAL BOX. - Henry T. Stith, Stanton, Kansas. I claim the box, A, and ring, B, in combination with rollers, C, all constructed, arranged, and applied in the manner and for the purpose substantially as set forth.

and set forth

68,623.—DRIVING BIT.—David Hale, Boston, Mass.	connections, and for the uses herein described.	as described.
i claim a driving bit having a bar covered with a removable tube of rubber	69 640 Avmost ma Spr. B ar agree D. D. D. Franking Appl	5th, Attaching the team to the plowing mechanism by the evener, O, and
or rubber compound, the bar being provided with a screw cap which permits		the chains, P P, being of unequal length, the whole arranged to draw directly
application or removal of the tube, substantially as set forth.	RATUS w. S. Payne, Petroleum Center, Pa.	upon the plows in such manner as to avoid all side draft, substantially as de-
68,624 — WASHER — Joseph Hale, Somerville, Mass.	1st, I claim the combination of the tubes, A1 and B, jointed at D, with the vertical tubes, E and G, the valve, E1, valve rod, e, handle, F, rod, g, stop,	
I claim for employment with wheels and axles, or similarly, washers of		68,674.—WIND WHEEL.—L. H. Wheeler, Beloit, Wis.
wood with the grain, substantially as described, when formed by softening.	2d, The combination of the float, K, rod, L, lever, M, pitman, N, lever, O,	ist. I claim the flexible regulating vane, J, operated by the weights, cords and pulleys substantially as described, in combination with the side vane, O
bending and drving.	trigger, P, cord, R, and weight, T, substantially as and for the purpose	and pulleys substantially as described, in combination with the side vane, O
Also the process described for forming washers of wood by bending a	specified.	for the purpose set forth, 2d, The vane, J, constructed with the braces, K K, stops, Y', and strap, Y
strip into a helix and then subdividing it, substantially as described.	68,650.—Hose Coupling.—D. T. Perkins and C. F. Hovey,	as and for the purpose set forth,
68,625.—BELT TIGHTENER.—J. M. Hawley, Holton, Ind.	Springfield, Mass.	3d, The hollow shaft, D, in combination with the flexible vane, J, cords, H
I claim a belt tightener consisting of the sliding rollers, C C, roller frames,		H, and connecting rod, S, so that said cords and connecting rod may not in-
B, windlass, D, and cords or chains, g g, applied to a frame, A, and operat-	hose coupling for interlocking and holding such parts in contact, substan-	fluence the action of the vanes, Q, and the supporting frame, as set forth and
ing substantially as described.	tially as described.	described.
68,626WASHING MACHINEJohn Highbarger, Sharps-	2d, A hose coupling formed of the part. A, and duplicate part, A1, each	68,675.—FILTER.—Wm. H. Wiley, Fredonia, N. Y.
burg. Md.	having two ears or inclined lugs thereon, as described, in combination with the slotted keys, K, pins, c, and key seats, the whole constructed and operat-	I claim a water filter having a hollow, porous cylinder, A, in arrangement
1st, 1 claim the rocker, B, having the side pieces, B'B', slats, b b, rollers.	ing substantially as set forth.	with the inverted cup, B, for the purpose and substantially as described.
5 R, and seat, S, in combination with the corrugated wash chamber. A, sub-	3d, The method of applying packing to a hose coupling by means of the	68.676.—WASHING MACHINE.—A. T. Williamson, La Crosse,
stantially as and for the purpose specified.	channels, f n f, and packing, p, inscreted therein, substantially as set forth.	W1s.
2d, The combination of the rocker, B, with the cords, C, weights, W, and		1st, I claim the combination of the sleeve elbows, F, having recesses con-
pulleys, P P, substantially as and for the purpose specified.	68,651.—ANIMAL TRAP.—Samuel S. Rain, Lowville, N. Y.	forming to the shape of levers, B, and washers, i k h, arranged substantially
68,627.—Rocking Chair.—Richard Hoffmann, N. Y. City		as and for the purpose set forth.
1st, I claim constructing the side frames of a rocking chair of elastic strips	gether with the pendant, F, and the lock, 12345 K, as herein described.	2d, The combination of back board, L, having wings, m, in combination with the recessed washer, i k h, sleeve elbows, F, levers, B, and the double
b D' C C', substantially as and for the purposes set forch.	68,652BOOT AND SHOE SHANKAndrew Jacob Rice and	lids, E D, arranged substantially as and for the purpose set forth.
2d, The combination of removable cross bars, a al a2, with the elastic side	Andrew James Kich (assignors to Andrew Jacob Kice), Salem, Mass.	
pieces, BC, of a rocking chair, substantially as and for the purpose described.	We claim, as an article of manufacture, a shank made of leather and steel, secured together by rivets, all substantially as described.	68,677CLASP FOR HOOP SKIRTSSamuel R. Wilmot,
3d, The flexible back, E, in combination with the seat, D, top cross bar, a', and side pieces, B C, constructed and operating substantially as and for the		Bridgeport, Conn., assigner to the Colby Skirt Company.
purpose set forth.	68,653.—FIREPLACE.—Edward Y. Robbins, Cincinnati, Ohio.	I claim the combination in hoop skirts of the following parts or devices for connecting the ends of diagonal hoops, B, to the edges of horizontal hoops,
4th, The vielding stops, e. in combination with the runners of a rocking	1st, I claim making the general front of the grate concave throughout its	A, to wit, a metallic or other strap, C, attached to a horizontal hoop, and
chair, constructed and operating substantially as and for the purpose de-	hight so as to form a highly heated channel of draft for smoke and dust of	perforated where the strap projects beyond the edge of the hoop, and a
scribed,	ashes, entirely within the fire place, and up through the entire hight of the	strap, E, attached to the end of a diagonal hoop, and jointed to the strap, C.
68,628.—STOVE-PIPE THIMBLE.—Azariah Hutchinson, Mon-	grate, and also to secure cross radiation for the purpose of keeping the front of the fire bright, substantially as set forth.	when the said straps are so constructed and arranged that the end of joint,
terey, Ohio.	2d I alaim a grute composed of or containing a series of two or more such	G, of strap, E, after it is attached to strap, C, is permanently secured to the
I claim a fire proof base for stove flues consisting of a hed plate, A, having	concentration or reconserve	diagonal hoop by being confined beneath the flanges, F F, of strap, E, sub- stantially as above set forth.
a central aperture. B. and radial arms. (CD) E.e. etc., when used in connection	24 [elaim in cortain cases constructing the grate concave in the front	
with the cylinder, fi h H', for the reception of a stovepipe, the whole being	lines of its vertical as well as of its horizontal sections, for the purpose of	68,678.—CORN CULTIVATOR. — Marmaduke Wilson, Mar-
arranged and operating substantially as herein explained and for the pur- pose set forth.	securing a greater amount of cross radiation, i. e., up and down, as well as	quette, Wis.
	I from side to side, thus increasing the brilliancy and incondescence of the	1st, I claim the levers, H and I, used in combination with the tongue, G

68,67/9.—CULTIVATOR.—W M. B. YOUNG, Chicago, Ill. 1st, I claim the combination in a straddle-row cultivator, of the main frame split tongue, jointed plow beams, and wheels. 2d, the combination of wheels and jointed plow beams in a straddle-row cultivator, the beam on each side having its joint or point of attachment out of the ine of motion of its set of plows. 3d, The combination in a straddle-row cultivator of wheels, doubletrees whill therees, jointed plow beams, and frame, when the plow beams are jointed forward of the whill trees. 68,680.—RIVETING MACHINE.—John Adt, Wolcottville, Conn. 1st. I claim the two hammers. D so combined and operated as to simulator.

68,680.—KIVETING MACHINE.—John Adt, Wolcottville, Conn. Ist, I claim the two hammers, D, so combined and operated as to simula-neously strike the two ends of the rivet in heading the same, by means sub-stantially as herein set forth. 24, The consultation with the reciprocating hammers, D, of sleeves, C, and springs, e\* g\*. the whole arranged to operate substantially as and for the purpose herein set forth. 3d, The combination of the cam wheels, C\*, and carriages, B, with the re-ciprocating hammers, D, constructed and operating substantially as and for the purpose herein set forth. 4th, The adjustable stop plates, F, in combination with the carriages car-rying the riveting hammers, substantially as and for the purpose herein set forth.

68,681.—Self-registering Thermometer.—Martin Ames,

New Ipswich, N. H. Ist, I claim the independent needles, r w, in combination with the ther-mometer needle, n, arranged and operating as and for the purpose described. 2d, The combination of the hollow shaft, b, the pin, s, the needle, n, and the metallic ribbon coils, d d1 d2, constructed, arr.uged and operating as herein shown and described. 68,682.—CUT-OFF FOR WATER CONDUCTORS.—E. B. Arm-temper Columbus Obio

strong, Columbus, Ohio. 1st, I claim the revolving cut-off, C C', in combination with the external asing, A, and extension pipes, B and B', substantially as and for the purpose efforth.

Casing, A, and extension pipes, B and B, substantially as and for the purpose set forth. 2d, The combination and arrangement of the casing, A, pipes, B and B', internal intermediate partition, A', cut-off, C C', and internal pipe, D, sub-stantially as described. 3d, The combination of the casing, A, pipes, B and B', cut-off, C C', handle, C2, and sprine, E, substantially as described. (88,683.—HORSE HAY FORK.—J. H. Arnold, Troy, Pa. 1st The sliding tine, C, and locking catch, D, in combination with the main times, A B, substantially as and for the pur pose specified. 2d, The guard, d, in combination with the tines, A B, substantially as and for the purpose herein set forth. 3d, The recess, s, and stud, c', of the sliding tine, arranged in relation with the stran c, and locking catch, D, substantially as and for the purpose. for the purpose herein set forth. 3d, The recess, s, and stud, c', of the sliding tine, arranged in relation with the strap, c, and locking catch, D, substantially as and for the purpose specified.

68,684.—GATE.—H. F. Balschmiter, Davenport, Iowa.

I clam the gate, C, when provided with the rolling weights, E, in the man ner and for the purpose specified. 68,685.—PERMUTATION TRUNK LOCK.—Henry Basch, Chica-

00,000,—1 EASTOTATION TARGET LESS. go, III I claim the combination of the grooved slats, a a and d d, grooved rails, F F, and hinged plate, R, with sliding T-shaped notched bars, B and G G, and slots, D and H H, constructed as described, the whole arranged and operating substentially as and in the manner herein set forth and for the purpose specified.

68,686.—Process of Vaporizing Hydrocarbon Liquids.-

John A. Bassett, Salem, Mass. I claim vaporizing hydrocarbon oils for heating purposes by a bath of melted metal, in the manner substantially as set forth. 68,687.—CONDUCTOR'S TICKET PUNCH.—Jacob Beck, Phila-

delphia, Pa. 1st. 1 claim the concentric bearing rings or flanges, f g, of the joint, F, sub-tantially as described for the purpose specified. 2d. The inclosed coiled spring, G, of the joint, F, substantially as described

2d. The inclosed context spring, G, of the joint, F, substantially as according for the purpose specified. 3d. The seat, E, in combination with the spring, C, substantially as de-scribed, for the purpose specified. 4th, The spiral spring encircling the stripper, a, substantially as and for the purpose described. 5th The construction of the ioint consisting of the circular parts, d, and

the purpos 5th. The

purpose described. it, The construction of the joint consisting of the circular parts, d, and responding parts, d', of the jaws and handles, substantially as described. th, The combination of the flexible cushion, D, and spring, C, applied to stripper, a, substantially as described for the purpose specified. 688.—CATAMENIAL GUARD AND SUPPORTER.—John A. Destrin Deltingue Methods. corre. 6th, the stri 68,688

Belvin, Jr., Baltimore, Md. Belvin, Jr., Baltimore, Md. Ist, I claim the combination of the front, back, and middle parts, A B C, the elastic straps, D and E, and the sponge, F, when constructed and ar-ranged substantially as described for the purpose specified. 2d, The absorbent, consisting of the flat pieces of sponge, F, jointed to-gether and conforming to the shape of the nuddle part, B, in combination therewith and with the front and back pieces, A and C, substantially as de-scribed for the purpose specified. 68,689.—ROTARY PLOW.—Henry Berkstresser, Quaker Bot-

Oh tom, Ohio. 1st, Iclaim the plows, e.e., fitted upon the periphery of the wheel, E, con tructed and arranged as shown and described, as and for the purpose

2d, The combination of the wheel, E, with the tilting frame, A, the draft pole, F, and the lever, d, arranged and operating substantially as and for the

purposes set forth. 68,690.—Horse Hay Fork.—M.D.Birge,Grands Rapids,Mich. I claim the spiral fork, A, when fitted in a frame or plate, B, and when con-nected by means of gear wheels, or their equivalents, with a drum, D, in combination with the catch, F, all made and operating substantially as and for the purpose herein shown and described.

for the purpose herein shown and described. 68,691.—HORSE POWER.—Jacob Bish, Dayton, Ohio. I claim the boss, o, of the frame, A, and the corresponding cavity of the frame, B, and the relation of the bolt, D, to the same, in the manner substan tially as described and for the purpose specified. 1 claim frame, B

68,692.-GATE FOR WATER WHEELS.-Chas. D. Blakeslee,

68,692.—GATE FOR WATER WHEELS.—UNAS. D. DIAKESIEC, Grand Rapids, Mich 1st, 1 claim the cylindrical valves, D. revolving against each other and having apertures, G G, substantially as and for the purposes described. 2d. In combination with the above I claim the curb, A, provided with the aperture, B and C, as ant for the purpose specified. 68,693.—HORSE RAKE.—Isaac W. Boatman, Seven Mile, O. I claim the frame e f g, with its handle, h, provided with hinzod links, o o, in combination with the lixed pins, k k, and removable pins, m m, whereby the rake is made convertible for the purpose of raking stalks or hay, in the manner described. manner described

68,694.—Door For Grain Cars.—S. E. Bright, Elkhorn, Wis. I claim the sliding door for grain cars, put on the outs de or inside of a car consisting of two sections, B and C, in combination with tracks, t <sup>2</sup>, sai sections constructed and operating substantially as herein described an

sections constructed and operating substantially as herein described and specified. 68(595.—MACHINE FOR WEAVING BASKETS.—F. H. Brown, Chicago, III., assignor to himself. Edward F. Peugeot and Lemuel H. Flershiem. Antechated March 10, 1867. I claim, 1st, the coil spring, O, in combination with the shaft, C, nut, P, and spring, v. or their equivalents, for the purpose of moving the form, D, back-ward regularly and for adjustment substantially as set forth. 2d, The oscillating frame. A, in combination with the basket form, D, and weaving devices, substantially as and for the purpose set forth. 3d, The oscillating frame. A, in combination with the basket form, D, and weaving devices, substantially as and for the purpose set forth. 3d, The yoke, B, in combination with the shafts, C C', for the purpose of holding or clamping the form, D, as specified. 4th, The feed bar, M, in combination with the separator, I I', substantially as described and set forth. 5th, The guide. H H' H'', substantially as and for the purpose specified. 6ia, The fork, I '', as and for the purpose specified. 7th, The weaving wheel, L. In combination with the separator, 1 I', when constructed to separate and keep the uprights, E E etc., in position to receive the filling, Y, as set forth. 8th, The controlling band, F, constructed as described as and for the pur-pose set forth.

and cross bars, B B', of a cultivator trame, arranged and operating substan tially as and for the purpose set forth. 2d, The combination of the standards, C C C C, with the frame, A A B B', and braces, E', as and for the purpose set forth. 3d, The clevis, o, attached to the cross bar, B, in combination with the ad-instable tongue, G, and levers, H I, substantially as and for the purpose forth. 68,679.—CULTIVATOR.—Wm. B. Young, Chicago, III. 1st lelaim the combination in a straddle-row cultivator. of the main frame, 1st lelaim the combination in a straddle-row cultivator. of the main frame, 1st lelaim the combination in a straddle-row cultivator. of the main frame, 1st lelaim the combination in a straddle-row cultivator. of the main frame, 1st lelaim the combination in a straddle-row cultivator.

the manner shown. 4th, in the apparatus for burning liquid hydrocarbons, the arrangement re-spectively of the steam pipe, L, and oll pipe, n, for the purpose of volatilizing the lighter portions of the oil by the heat of steam. 68,703.—VAPORIZING AND BURNING LIQUID HYDROCARBON.— Enderic float here York Olive

50, 100. — VAPORIZING AND BURNING LIQUID HYDROCARBON.— Frederic Cook, New York City. 1st, I claim a retort or vaporizing chamber for oil burning furnaces the up-right portions of which are made of water legs or pipes communicating with the boiler, and the bottom of iron fire clay or other suitable material as a va-porizing surface, substantially as shown and described. 2d, In an apparatus for vaporizing and burning hydrocarbon liquids, I claim a retort or chamber having a removable bottom plate as set forth. 3d, The retort or vaporizing chamber suspended from the boilers substan-tially in the manner specified and shown. 68 704 — A PPA partures FOP plubning PETROL FUNCTION.

taily in the manner specified and shown. 68,704.—APPARATUS FOR BURNING PETROLEUM AND FLUID MADE THEREFROM.—Frederic Cook, New York City. I claim the use of plates and deflectors or either of them within the retort thereby forming compariments therein for the purpose of retarding the flame and producing a more perfect combustion. The use of retorts having perforations for the admission of air in combina-tion with the flats or compartments substantially as described for che pur-poses set forth.

poses set 'orth. I claim the construction and arrangement of the oil supply pipe, H, with its connections. The cooler, H', and the regulating valves, J Y, substantially as

I claim protecting the oil feeding pipes and apparatus from the heat of the furnace by the fire clay tile or other suitable material substantially as described.

scribed. I claim the general construction of the apparatus described and shown. 68,705.—METHOD OF USING LIQUID HYDROCARBON AS FUEL.

66, 705.—METHOD OF USING LIQUID HYDROCARBON AS F UEL.— Frederic Cook, New York City. 1st, I claim producing the requisite pressure in the oil tank by means of the steam pressure in the boiler substantially as described. 2d, In an apparatus for burning petroleum or other inflammable oils, I claim forcing the oil into the furnace by means of artificial pressure in a sup-ply tank substantially such as is herein described, said pressure being created in any of the modes herein mentioned. 68,706.—APPARATUS FOR BURNING PETROLEUM AS FUEL.— Frederic Cook New York City.

10, 100.—AFT ANALOS COMPANY AND A COMPANY

as fuel the feeding apparatus connected with, and arranged at a particular furnace door. 2d, The employment of a cutter or cleaner for the purpose of cleaning the oil pipe substantially as set forth. 3d, The arrangement of the deflecting till, W, when used for the purpose and in the manner substantially as described and shown. 4th, The air distributing tiles when perforated and arranged substantially in the manner as described. 68,707.—METHOD OF BURNING HYDROCARISON OILS AS FUEL.— ist I claim the arrangement substantially as described by which water is

18.7. Claim the arrangement substantially as described by which water is applied and evaporated by the plates, QQ, or other equivalents when used for this purpose substantially as set forth. 2d, The cap, M, arranged within the cup, G, and perforated as described so that air may be forced through it for the purpose and in the manner specified.

fied. 34, The pipe, N, arranged as and for the purpose described, in combination with its two connections one with the steam space, and the other with the water space of the boiler. 4th, in combination with the air chamber, J, I claim the air pipes, K, through the water legs of the boiler for the purpose of introducing air into the furnace substantially as described. 68,708.—PROCESS OF VAPORIZING AND DECOMPOSING HYDRO-

CARBON LIQUIDS IN THE PRESENCE OF STEAM.—Frederic Cook, New York City, and John A. Bassett, Salem. Mass. 1st, We claim in an apparatus for decomposing hydrocarbon oils with steam the arrangement and construction of the apparatus shown having the several parts or their equivalents arranged and operating together in the manner and for the purpose specified. 2d, The process here in described whereby hydrocarbon oils and steam are decomposed simultaneously into gases, and used in the production of heat as set forth.

set forth. 68.709.—Machine for Making Chains.—Josiah Copley, Jr.,

(36) (19) — MACHINE FOR MARING CHAINS.—JOSIAII COPICY, J.F., Alleghany City, Pa. Antedated Aug. 12, 1867. Ist, I claim an improved machine for forming links for chains that shall grasp the iron supplied to it from the link, cut the scarf, and give the desired overlap tor welding, and continue to feed up the iron until it is entirely ex-pended in forming links constructed, arranged and operating substantially in the manner herein described and set forth, 2d, The combination of the collar, a, mandrel, c, rib, s, constructed, ar-ranged and operating substantially as herein described and for the purpose set iorth.

ranged and operating substantially as herein described and for the purpose set forth. Also the support, y, or its equivalent when used for supporting the man-drel operated by means and in the manner substantially as herein described and set forth. Also the combination and arrangement of the springs, Bl and B2, rod, w, spring clamp, J, feed guide, x, and piece, k, constructed, arranged, combined and operating substantially in the manner herein described and for the pur-pose set forth. Also the combination of the shrouds, C', cross piece, J', and latch, R2, when used in connection with the wheels, D and D', as herein described and for the purpose set forth. As 710 — SNAP HOOK.—Enoch Covert, Farmer Village, N. Y.

68,710.—SNAP HOOK.—Enoch Covert, Farmer Village, N. Y.

68,710.—SNAP HOOK.—Enoch Covert, Farmer Village, N. Y. I claim the spring, C, applied to the top of the closing bar, B, and secured in position by means of the lips, b, whereby the introduction of drt beneath the spring is preventen and said spring adapted to be removed from the hook, A, without removing the closing bar as herein shown and described. 68,711.—WATER ELEVATOR.—J. W. Crannell. Yorkville, Mich. I clain the combination of the loose flanged drum, D, and attached rope and bucket with the crank shaft, S, clutches, o o, shifting brake lever, L, pivot stud, G, and hook, H, arranged, constructed and operated, substantial-ity as and for the purpose herein specified. 68,712.—EXPANSIBLE HOSE NOZZLE.—Chas. Crook, Yonkers, N Y Antedated Sent 4, 1877

Y. Antedated Sept. 4, 1867. Im the combination of the duplex inner tube with the split nozzle, sub-ally as shown and described. I in combination therewith the means of adjustment substantially as a and described.

68,713-STEAM ENGINE SLIDE VALVE.--Wayne CurryS, pringfield, I claim

field, Mass. I claim the valve, D, having the vertical ports, F F', in combination with he valve case, A, the packing ports, a and a, and a spring, n, all constructed and operating substantially as described and for the purposes herein speci-

68,714.—Chain Clasp for Handling Hogs in Slaughter-'ing. – P. W. Dalton, Jersey City, N. J. I claim the slotted plate, A, the key, B, the rings, fg, and the chain, c, con-tructed and arranged substantially as herein shown and described for the

68.715.—LINING OR "FIX" FOR PUDDLING AND BOILING FUR-

 bit bots of Links or "FIX" FOR PUDDLING AND BOILING FUR-NACE-Samuel Danks, Cincinnati, Ohio.
 I claim the use of puddlers or boilers tapping cinder, squeeser, cinder or hammer cinder, and pulverized iron ore when mixed with an alkali, or a lka-liessuch as lime, common sait, soda or potash separately or combined for lin-ing or fixing puddling or boiling furnaces.
 G8,716.—KILN FOR BURNING CLAY PIPES.—John Dimelow, (assignor to himself T. P. Stuard, and J. Stuard, Philadelphia, Pa. 1st. I claim a kiln having fire places, a. a chimmer, C, and rings, hor their equivalents, the whole being so arranged that the products of combustion in their passage from the fire places to the chimney must pass both through and around the pipes, m, resting on the said rings for the purpose specified.
 "d, The rings, i, and bridge, f. arranged within a kin in respect to the fire places and chimney substantially as and for the purpose set forth. 68,717.—SHIFTING KALL FOR BUGGY SEAT.—Caspar Disser, West Union, Ohio. West Union, Ohio

I claim a side board having a refrigerator or water cooler or bath com-bined with it substant ally as and for the phrpose specified. I also claim the combination of a side board, refrigerator and table as herein shown and descibed. 68,724.—VALVE GEAR FOR STEAM ENGINE.—J. R. Fish, Fort Wayne Ind

SEPTEMBER 28, 1867.

Wayne, Ind

Wayne, Ind. I claim the guide, A, placed in an upright position and perpendicular to the line of motion from the driving shaft upon which guide the link is raised and lowered substantially as shown and described. 2d, I claim the combination and arrangement of the guide, A, horizontal guide, C, and blocks, B D, substantially as described for the purpose speci-fied.

68,725.-MACHINE FOR LINING PERCUSSION CAPS.-Andrew J. French, Waterbury, Ct., assignor to Waterbury Brass Company. 1st, I claim the reversible worm, G, with its sleeve, e, working upon the rooved shaft, D, and provided with an oscillating dog, g, substantially as

grooved shaft, D, and provided with an oscillating dog, g, substantially as set jorn. 2d, The device for feeding the frame, F, consisting of the sleeve, e, worm, G, ratchet bar, f, shaft, D, all made and operating substantially as herein shown and described. 3d, The sliding toothed bar, f, in combination with the reversible worm, G, and stops, o', for the purpose of retaining the punch in position, so as to line the first cap in a new row, all as set torth. 4th, The device for feeding the plate, k, consisting of the recessed disk, L, onshaft, M, and of the pawl, r, on swinging-frame, 1, all made and operating substantially as herein shown and described. (68,726.—GATE.—Daniel Fuller, Oak wood, Mich. I claim the levers, D and F, and H I, with their cords, E G and J K, when arranged with the gate posts and their pulleys, and the gate w.th its slats pivoted to the case, A, and arranged in relation with the plug, B, as herein self (68,727.—FOUNTAIN PEN HOLDER.—P. Gabriel, Scymour Ct. 1st, I claim the float, M, constructed as described, sliding neaily the entire length of the case, A, and arranged in relation with the plug, B, as herein set forth for the purpose specified. 2d, The construction of the stopper, C D E, substantially, as herein des-cribed, and so as to be used for the purpose, and so be susceptible of the ad-justments herein specified. (68,728.—WEIGHING SCALE.—C. E. Gage, Fond du Lac, Wis.

justments herein specified. 68,728.—WEIGHING SCALE.—C. E. Gage, Fond du Lac, Wis. 1st, I claim arranging a bag-holder, D, in connection with the suspension rods of the scale, as and for the purpose specified. 2d, Balancing the scale with an adjustable weight, d, in a verticle mortise in the rear of the beam as described. 68,729.—EVENER FOR WHIFFLETREES—Merrit Gally, Marion, N. V. Sesignost to Drisk botten and Faceback for and in of Wolwarth N. Y.

N.Y., assignor to Orris Potter and Frederick Grandin, of Walworth, N.Y. I claim the curved projections of the body of the evener (E' E'), the pivoted clevises for the attachment of straps or chains, in combination with the lever projections (C C), and constructed as herein set forth. 68,730.—FRAME FOR MIRRORS.—O. L. Gardner, N. Y. City. 1st, I claim a frame for mirrors, etc., in which the side-pieces are arranged to be adjusted with regard to each other, substantially as, and for the pur-poses described.

is a vision a rame for mirrors, etc., in which the side-pieces are arranged to be adjusted with regard to each other, substantially as, and for the purpose described.
 2d, I also claim the groove or rabbet. a, having beveled side pieces arranged tor adjustment of a frame for mirrors, etc., substantially as and for the purpose described.
 2d, J also claim the groove or rabbet. a, having beveled side pieces arranged tor adjustment of a frame for mirrors, etc., substantially as and for the purpose described.
 2d, J also claim the groove or rabbet. A mirrors, etc., substantially as and for the purpose described.
 2d, J also claim the substantially as here in described.
 2d, I also claim the sunken ash-pit and the grate, in combination with a heating stove, constructed and arranged substantially as shown and described.

68,732.—Clothes Wringer.—F. A. Gleason, Brooklyn, N.Y.

I claim the particular construction and operation of the cranks (a a), and their couplings (b b), as connected with the perpendicular bar (c), and in combination there with the lever, C, and its cam, D; all substantially as here in specified. 68,733.—STEAM ENGINE VALVE.—G. L. Grant, Rockville, Ct.

68,733.—STEAM ENGINE VALVE.—G. L. Grant, Rockville, Ct. I claim the arrangement of the lugs, a and b, when the same are made and operating substantially as and for the purpose herein shown and described.
68,734.—ICE CREAM FREEZER.—J. Gray, Milwaukce, Wis. 1st, I claim the combination with the rotating cylinder, B, and outer box or case, containing frigoride mixture, of a roller, E, arranged for operation within the cylinder substantially as and for the purpose herein set forth.
24, Suspending the roller, F, in a free or adjustable manner by a socketed support of the same for adjustment of the latter retatively to the interior of the rotating cylinder, B, essentially as specified.
3d, The combination of the roller, F, and its frame, with the bar, H, supported by a spring, the tension of which may be regulated by a screw for operation in connection with a rotating freezing cylinder, substantially as herein set forth.
4th, The gatherer, L, constructed and applied for action within the cylinder, B, by means of outside guides on of own hich said gatherer is allowed to ircely slide, essentially as and for the purpose specified.
(8,735.—CLOTHES DRYER.—James Greenhalgh, Jun., Glendale, R.I.

dale, R.I. I claim making the horizontal bars, B, of the drying frames in two pieces, ningcd at thee entre, and hinged at their ends to the central post, A, and ver-tical bars, C, of the said frames, substantially as herein shown and described, and for the purpose set forth.

68,736.—BREECH LOADING FIRE-ARMS.—Edwin F. Gunn,

and not the post sector.
Barte of the processing of the processing

poses set lorun. 68,739 — MUSKETO GUARD.—Horace Harris, Ivewara, I.... I claim frame, A, made of wire or other equivalent material secured to the top of the head by the strings, B, B, or otherwise, and the projection, C, in front in combination with the netting, D, substantially in the manner and for the neutronomized of the netting, D, substantially in the manner and for B. Harrison Maguo-

the purpose specified. 68,740.—Power HAMMER.—Thomas B. Harrison, Maquo-

keta, Iowa. 1st, I claim the cut-off valve, D, consisting of the plug, H, shell, U, and cas-ng, J, in combination with the air cylinder, Y, arranged and operating as

additional and the spring-box, S, spiral springs, piston, T, and 2d, The combination of the spring-box, S, spiral springs, piston, T, and rubber springs, C C, arranged and operating as described. 3d, The combination of the fixed air cylinder, Y, with the piston rod, A, spring-box, S, forked connecting rod and crank, P, constructed and operated embedantially as described.

substantially as described. 68,741,--FEED REGULATOR FOR SPINNING MACHINES.--Christopher Herrschaft. Brooklyn, N.Y. 1st, I clain the combination, with a clutch or other mechanism, controlled by the drawing rolls, and serving to throw in or out of gear with the driv-ing shaft, C, wheels or pinions, F F,' of the secondary or gill bar operating shaft, H, having gear, G G,' the one of which is connected with its shaft by pawi and ratchet, L K, for operation in connection with the gear of the driv ing shaft, C, to give a fast or slow motion to the gill bars, substantially as specified.

In generation, of the generative to be a specified of the specified of th mechanism connected with the drawing rous, simultaneously, essentially as herein set forth. 68,742.—WASHER FOR BOLT.—Gibbons G. Hickman, Coates-

the filling, Y, as set forth.	West Union. Ohio.	68,742.— WASHER FOR BOLT.—GIDDONS G. HICKMAN, Coates-
8th, The controlling band, F, constructed as described as and for the pur-	I claim the combination of a carriage seat and rail when constructed and	ville, Pa. Antedated Sept. 10, 1867. I claim the washer, B, provided with a spring recessed in its face, and oper-
pose set forth. 9th, The peculiar construction of the shank, 7 and 8, forming the opening,	provided with hooks and catches substantially as and for the purpose speci-	ating substantially as described.
K, as and for the purposes set for th.	neu.	I claim a metal washer, made in two separate pieces, the lower one pro-
10th, The frame, U, carrying the weaving devices, and pivoted so as to turn about a center, as and for the p irposes set forth.	68,718.—RIDING ATTACHMENT FOR PLOWSLorenzo Doming.	vided with a spring as described, and the upper one turning with the nut and
about a center, as and for the purposes set forth.	Ottawa, Ill. I claim the attaching of the plow to the draft pole, A, of the riding attach-	retained by the spring as described and represented.
68,696.—MILK AND OYSTER CAN.—John Buckley, Baltimore,	ment through the medium of the bell crank, J. rods, [ B. and lever, M. or	68,743.—SHEEP SHEARS.—G. Hilgar, Brownington, Pa.
Md., assignor to Thomas J. Logan, Washington, D. C.	their equivalents for raising the front end of the beam in connection with the suspended rack, R, and the bar, P, jointed or hinged to the draft pole, A,	I claim the manner herein shown and described of attaching the central cutter, I, to and connecting it with the ordinary cutters, D and E, by means
I claim the tube, F. resting on the concave bottom, B, of the can, A, and ex- tending to the top of the can, being held in position by means of the pre-sure	the suspended rack, R, and the bar, P, jointed or hinged to the draft pole, A,	of the pin, d, lever, G, and stud, F, or its equivalent, all made as set forth.
of the cover. D, and prevented from moving laterally by means of the down-	and connected with the plow beam by the stirrup, O, substantially as and for the purpose specified.	
ward extending rim, E, on the cover, D, substantially as described.	2d The cam, S, on the axis or fulcrum pin of the lever, L, in combination	68,744J. P. Hoagland, and George E. Moser, Centralia, Pa.
68.697.—DITCHING PLOW.—W. R. Clark, Indianola, Ill.	2d, The cam, S, on the axis or fulcrum pin of the lever, L, in combination with the suspended rack, R, and fixed pawl, b, all arranged substantially as	We claim, 1st, The sheller formed by the combination and arrangement of the stationary sheller plate, I, sheller wheel, H, and hopper or shute, J, with
I claim the foot piece. B, having its forward end made forked to incline	and for the purpose set forth. 3d, The axles, B B', projecting from opposite sides of the draft pole, A, at	each other, substantially as herein shown and described, and for the purpose
I claim the foot piece, B, having its forward end made forked to incline the dirt and other obstruction toward the center, in combination with the	different points and braced by the diagonal bar. C. when said parts are used	set forth.
brace bars. E F C and D, side elevators, G H, and side wings, J K, substantial-	different points and braced by the diagonal bar, C, when said parts are used as a riding attachment for a tillage plow, substantially as and for the pur-	2d, The combination of the sheller wheel, H, shaft, F, fly wheel, G, cog wheel, E, cog wheel, D, shaft, B, drive or crank wheel, A, band, P, pulley, R,
ly as described for the purpose specified.		and fan shaft S with each other for the nurnose of one rating the sheller and
68,698, -MACHINE FOR GRINDING LATHE ARBORS Charles Coester, Jr., and A. R. Lawther, Bridgeport, Conn.	68,719.—STEAM ENGINE LUBRICATOR.—C. W. Doten, East	and fan shaft, S, with each other, for the purpose of operating the sheller and fan by the same power, substantially as herein shown and described.
begin; in the ext msion plate, I, and supporting plate, I, pivoted together in combination with the adjustable supports, S C, and spring, V toolholder, A, grooved bed, D, having shank, B, shiding carriage, E. friction pulleys, L H F, and grinding wheel, R, whereby the angle at which the grinding wheel is applied to the mandrel is adjusted, substantially as described for the purpose	Boston, Mass.	68,745.—VALVE FOR STEAM ENGINE.—George W. and Elisha
in combination with the adjustable supports, S C, and spring, V, tool holder,	I claim the valve stem, B. with its valves, C and d, the tubular spindle, C, with its apertures, o and h, connected with the valve stem as shown the	Hopkins, Brooklyn, N. Y.
A, grooved bed, D, having shank, B, sliding carriag e, E, friction pulleys. L H	whole constructed arranged and operating substantially as set forth in com-	We claim, 1st. The combination with a shifter, F, operated as described, of
F, and grinding wheel, K, whereby the angle at which the grinding wheel is applied to the mandrel is adjusted substantially as described for the purpose	bmation with the shell, A.	a valve. H. in gear with the shifter for controlling the throw of the main
specified,	68,720.—CEMENT COMPOUND.—John Fairchild, Eagleville, O.	valve or valves, as herein set forth.
68,699 — DRAFT NECK-YOKE.— Ambrose B. Coleman, Lynd-	I claim the composition herein described, compounded in the manner and	2d, The shifter, F, driven as specified, valve, H, operated thereby, piston, J, or its equivalent and independent main valves, K K', with their several ports
wille N V	for the purpose set forth.	or passages, all for operation together, essentially as described.
I claim the whole of the improved draft neck-yoke as herein described in	68,721.—Steam Engine.—John Fairclough, St. Joseph, Mo.	68,746 LIQUID AND FLUID METER, AND METHOD OF
this specification as and for the purpose set forth. 68,700.—CAR BRAKE.—Thomas B. Comins, Jr., Lowell, Mass.	I claim the valve, B, constructed as described and operated by means of	OPERATING VALVESJ. C. Horton, New York city, and S. K. Hawkins,
John the accontrian C attached to the ands of the shoe hars substantial	the cylinder beedsthrough the rods D as herein set forth for the purpose	Lonsingburgh N V
I claim the eccentrics, G, attached to the ends of the shoe bars, substantially in the manner and for the purpose herein shown and described, the said	specified.	We claim, ist, in combination with a measuring cylinder and reciprocating piston, the hollow oscillating valves so constructed as to operate alternately as induction and eduction valves, substantially as described.
according being free to turn on their DIVOIS and Weighted Sinstantially as	2d, The steam chest. C, and the steam and exhaust ports, a a and h, within the piston, substantially as described.	piston, the nonlow oscillating valves so constructed as to operate alternately as induction and eduction valves substantially as described
and for the purpose herein shown and described.	1 3d The histon A, having the slide valve steam chest and steam ports ar-	2d. we claim the reciprocating grooved plate. F. in complication with the
2d, The spring, F, in combination with the shoe bars, EE', and eccentrics,	ranged within it substantially as described in combination with a steam cyl- inder, substantially as and for the purposes set forth.	oscillating valve, arms, J, bar, K, stud, K', and the levers and spring by which said stud is thrown from one groove to the other, substantially as de-
and described.	inder, substantially as and for the purposes set forth.	which said stud is thrown from one groove to the other, substantially as de- scribed.
68.701.—CAR BRAKE.—Thomas B. Comins, Jr., Lowell, Mass.	68,722.—FRUIT SAFE.—H. T. Field, Worcester, Mass.	3d. We claim the reciprocating grooved plate. F. in combination with the
1st. I claim the eccentric, G, when secured to the ends of the shoes, F, sub-	I claim the truit safe composed of the peculiarly constructed travs in con-	3d, We claim the reciprocating grooved plate, F, in combination with the stud, K', and the levers and spring by which said stud is thrown from one
stantially as herein shown and described.	nection with the cases as shown, the whole constructed and operating in the l	groove to the other, substantially as described, as a means of operating os- cillating valves.
2d, The construction and arrangement of the vortical springs, a, supporting the shoc bar, E, horizontal bar, e.e. lever, d, and spring, g, between the out-	manner and for the purposes as above set forth and described.	Ath We also the hollow excillating value V with its single port W? so
er head of the bolt, f, and shoe bar, E, as herein set forth for the purpose	AND WAY WITH THAT THAT THAT THE THAT THE TARGET PARTY AND THE THE THE THE	constructed as to operate alternately as an induction or eduction valve, to
specified.	Philadelpuia, Pa.	regulate the flow of any kind of liquids or fluids, substantially as described.
•		

68,747.—STEAM ENGINE.—S. W. Hudson, Packer Tw'p, Pa. I claim, 1st, The cylinder provided with tapering steam openings, for the purpose and substantially as described. 2d, The cylinder provided with the depression in the side opposite to the triangular steam opening, substantially as and for the purpose described. 3d, The piston, provided with the rings, F, having flanges imbedded in grooves of the piston head, and with their peripheries extending to the ends of the piston head, and with their peripheries extending to the ends of the piston, as and for the purpose described. 68,748.—STEAM ENGINE.—S.W. Hudson, Beaver Meadow, Pa. 1 claim, 1st, The narrow steam openings, E E, arranged lengthwise, on the interior surface of the cylinder, so as to he gradually uncovered by the motion of the steam plston, as herein described. 24, A vertically oblique wall, or side, e, to the steam port, to adapt the steam pasage, to enlarge in an increasing ratio as said passage is opened by the piston for the admission of steam to the cylinder, substantially as described.

68,749.—CORN STALK CUTTER —Almon Hunt, Macomb, Ill.

08,749.—CORN STALK CUTTER —Annion film, maconicy, in. I claim, 1st, The frame, A, provided with the plate, H, arranged substan-tially as described, for the purpose of cutting, breaking, or bending down the stalks as set forth. 2d, I claim the combination of the stationary curved hooks, or blades, E, with the movable blades, a, the latter being operated by the motion of the machine, said parts being constructed and arranged for joint operation, sub-stantially as described. 68,750.—LIFTING JACK.—Albert Jackson, Clifton Springs, Ill. Leisim a lifting isck composed of the unrights A hose niege, B, slide.

I claim a lifting jack, composed of the uprights, A A, base piece, B, slide E, and the lever, C, provided with the eccentric, D, all being combined and arranged to operate in the manner substantially as and for the purpose set

68,751.-WINDOW SHADE.-T. B. James, Muscatine City, Ia. I claim constructing window shades with quadrilateral prismatic sticks. A arranged and woven together, substantially as set forth. 68,752.—GATE FASTENING.—W. Kimble, Salem, Ohio.

68,752.—GATE FASTENING.—w. KIMOR, Salem, OMO. I claim the arrangement of the long latch, b, in combination with the handles, ee, and the spring, h, for fastening a gate by catching in the hook, g, placed on the heel post, B, substantially as herein described. 68,753.—WATER ELEVATOR.—A. H. Knapp, Newton, Cen-

68,753.—WATER ELEVATOR.—A. I. Interpreter, data the set of sprocket wheels, or wheels, or pairs of sprocket wheels, ist, I claim the two sprocket wheel, or wheels, or pairs of sprocket wheels, C D, situated on different shafts at equal hights, and at sufficient distance apart to allow the water to be discharged between them into the reservoir or spout beneath, when arranged in relation to the buckets or cups, in clusters, substantially as and for the purpose herein specified. 2d, 1 also claim the arrangement of the buckets or cups, in two clusters or groups, on opposite parts of the chain, the remaining portions of the chain, being without buckets, or cups, substantially as and for the purpose herein set forth.

being with the buckets, or cups, substantially as and the first particulation of the partity of the particulation of the particulation

links extending across, and resting in notches, v v, of the wheels, all arranged as set forth.
6th. I also claim the buckets or cups held by the bent links, c c, and so arranged that their centers are nearly opposite to the points between the links, substantially as and for the purpose herein specified.
7th, I also claim the buckets or cups, with notches or indentations in the bottoms, in combination with the bent links, for the purpose set forth.
Sth, I also claim the guide wires, or rods, g c, which pass around and wire one-half of the edges of the several buckets or cups, and clasp the middles of the supporting links, the links being nent at the joints therewith, substantially as and for the purpose herein set forth.
9th, I also claim the open spaces, ww v, for the purpose herein set forth.
10th, I also claim the suspended buckets or cups, with flattened inner edges, as arrange upon the wheels, substantially as and for the support.
0th, I also claim the wheeld or wheels, substantially as and for the purpose herein set forth.

68.754.—Mechanical Movement, or Substitute for Cog

68, 7.94.—MECHANICAL MOVEMENT, OR SUBSTITUTE FOR COG WHER\_George H. Knight, Cincinnati, Ohio. 1st, 1 claim the mode of producing corresponding opposite rotations of two shafts, pistons, or rollers, by equal connection, to a stud or link restricted to a receilinear path, substantially as set forth. Second, Securing corresponding opposite rotation of two shafts or other objects by eccentric wrists, B B'; connected by pitmen, LL'; i', to studs, H h, guided to vertical paths by links, G g, and arms, C C' e c', substantially as set forth.

68.755 -PLOW POINT.—Hinrick Kniphals, Davenport, Iowa

68,755.—PLOW POINT.—Hinrick Kniphals, Davenport, Iowa.
1st, I claim the application of a hollow iron or steel point, C, to a plow from which the point is worn away by use, to restore the proper form, and 2d, The hollow point, C, applied to a plow which is broken or breaking apart at the point not only to restore its true form, but also to bind the parts together firmly, at the same time covering the break, and presenting a smooth surface to the earth, which slides over it.
68,756.—TRACE BUCKLE.—E. F. Lacy (assignor to himself and S. D. Thompson), Dunville, III.
1 claim the clasp, in combination with the wedge having a tongue, substantially as and for the purpose described.
68,757.—THILL COUPLING.—COOK C. Lawrence, Homer, Mich. I claim the plates, g ', provided with disk segments, e e', in combination with the slotted clip plate, b, constructed and operating substantially as here-in described.

in described. 68,758.—ARTIFICIAL LEG.—Leonhard Legran, Alleghany City, Pa. I claim the arrangement of the toe-springs, I m and n, hinge, 14, elastic bands 5 and 6, cords, w and y, cross pieces, 8 and 9, and check cord, 11, when used in connection with the leg, A, and toot, C, the whole being constructed, ar-ranged and operating substantially as herein described and for the purpose specified.

specified. 68,759.—BEE HIVE.—Volncy Leonard, Springfield, Pa. Iclaim a trap for catching queen bees during the time of swarming, com posed of a shailow box provided with the shides and a glass in the top, all ar ranged substantially as herein set forth.

68,760.—Corn DROPPER.—Charles E. Lipe, Fort Plain, N. Y. I claim the strap, H, and roller, I, in combination with the handle, F, and seed slide, B, all being arranged and applied to a box or seed receptacle, A, provided with a cut-off brush, D, or its equivalent, to operate in the manner substantially as and for the purpose set forth.

68,761.—GRAIN MEASURE.—N. M. Lurton, Newbern, Ill. Ist, I claim the receiving box or hopper, A, and the measuring box, B, ar-ranged substantially as described in combination with the revolving wheel, C, the pointer, f, and the screen, E, when used for the purposes specified. 2d, I claim the indicating wheel, C, and pointer, f, as and for the purposes described in combination with the boxes, A and B. (82,762.—MACHINE FOR ROLLING WHIPS.—Justus P. Luther, Berlin, Wis.

Berlin, Wis. st, Iclaim the application of a pitman driver by steam or other power to ock for rolling whip lashes moving at right angles with the lash, substar

block for rolling whip lashes moving at right angles with the lash, substan-tially as specified. 2d, The application of inclued planes at each end of the block for rolling whip lashes to the elevating rollers, n, or any equivalent device so as to lift the block and allow the lashes to slide substantially asspecified. 3d, The combination of the pitman, v, and rolling block, m, rollers, n n, driving post. p, main lever, u, hand bar, i, hands, xx, ratchet wheels, ss, and small pulleys, e e, so as toroll the lashes and slide them under the rolling block.

block. 68,763.—Fog ALARM.—J. C. Lyons, New York City. I claim in combination with an air pump and whistle, as set forth, a flexible and elastic air chamber or reservoir for the purposes set forth. The reservoir constructed with the head blocks, F G, rods, H H, and cov-ering, C, in combination with the whistle, A, and pump, B, substantially as set forth ering, C, set forth Covering the flexible tube connection with shortsections of metallic tubing

- the purpose set forth. -HOES.—Charles Maham, Grand Island, Cal. I claim a hoe constructed as herein described as a new article of manufac 3d, In combination with the above the metal rim, C, forming the bearing for the pieces, D E, and doors, f g, substantially as described. 68,772.—EXTENSION BED FOR FARM WAGON.—Samuel W.

68,772.—EXTENSION BED FOR FARM WAGON.—Samuel W. Meredith and David Mulligan, Greensburg, Ind. I claim in combination with a wagon bed, A, a folding tail piece, C, perma-nently attached thereto by hinges, C, and the side boards, D, hinged to the tail piece, C, substantially as and for the purposes set forth. 2d, The combination and arrangement of the bed, A, hinged tail-piece, C, with sides, D, hinged thereto, segment, E, and staples, F, substantially as and for the purposes set forth. 3d, The combination and arrangement of the tail-piece with hinged sides, the wagon bed and the spring catches, I, substantially as and for the purpose set forth.

68,773.—Machine for Driving Spokes in Wagon Wheels.

set lord.
68,773.—MACHINE FOR DRIVING SPOKES IN WAGON WHEELS.
-G. W. Miles, (assignor to Hosler, Miles & Co...) Michigan City, Ind.
Iclaim the combination of the rotating shaft, P., having the hammer attached thereto, with the v ibrating frame, N. eccentric, Q. and post, T, or its equivalent, when a ranged to operate substantially as described.
68,774.—ATTACHMENT FOR BREAST COLLAR.—R. E. Miles, Louisville, Ky.
I claim a plate provided with the loops and applied to a breast collar substantially in the manner and for the purpose set forth.
68,775.—HARVESTER.—C. G. Miller, Springfield, Ohio.
I claim the combination of the plate, M, block, S, and, arm, Q, substantially as and for the purpose set forth.
Mounting the cutters crank shaft and driving pinion upon the coupling plate, M, as and ior the purpose set forth.
The carriage, p, in combination with the rod, K, bar, I, and endless chains, L, all constructed as set forth.
The combination of the rake arm, o, shifter, q, weighted lever, r, and latch, a, to change the connection from one partor of the chain. I, to the opposite and thereby reverse the motion of the rake substantially as forth.
The combination of the rake arm, o, with the curved arm, r, the nothed bar, I, rod, K, carriage, p, and the spring bar, w, all constructed as and for the purpose et forth.

bar, 1, roa, K, carriage, p, and the spring Dar, w, an constructed as and to the purpose set forth. The open head reel, N, constructed with jointed arms and adjustable joint-ed blades in the manner set forth so as to permit the attachment to expand the same for the purpose of making it sweep nearer to or further from the platform and catters as set forth. The movable head, h, connected to the reel arms by short arms, i, and moved back and forth by the pinion, k, and rack, l, as and for the purpose

moved back and form by the pinnon, a, and how, et al. The bolt, e', with the nut, g', in combination with the hinged tongue, C, The bolt, e', with the nut, g', in combination with the hinged tongue, C, and pin, h', substantially as and for the purpose set forth. Making the nut g', with an angular portion and a cylindrical portion so that the wrench, k', may be shifted theron without removing it entirely from the nut. 68,776.—DEVICE FOR SETTING ANIMAL TRAPS.—Israel Miller,

Bryan, Ohio.
 Bryan, Ohio.
 Ist, I claim the shaft, A, furnished with the flange, a, or its equivalent in combination with the baiting rod, B.substantially as described.
 The cap, D, in combination with a flanged shaft, A, or its equivalent, substantially as shown and described.
 Tropic Comparison of the bare properties of the properties of the

I claim the special arrangement and combination of the herein described low and carriage, when operated in the manner and for the purpose sub-tantially as set forth.

stantially as set forth. 68,778.—SHAFT COUPLING.—Foster Nevergold, & David Bro-

60, 170.—SHAFT COUPLING.—FOSTER NEVErgoud, & David Biosey, Pittsburg, Pa. Ist, We claim the combination of boxes, C C', when both are constructed and arranged as and for the purpose set forth. 2d, The combination of sliding block, d, with lever, h k, substantially in the manner set forth. 3d, the lever, k, in combination with coupling block, C', as and for the pur-pose described. 4th, Coupling box, C C', sliding block, d, levers, h k and f, all combined as and for the purpose specified.

and for the purpose specified. 68,779.--TOTAL INSULATION OF TELEGRAPH LINES AND AP-

68,804.—GATE.—John M. Swift, Shelbyville, III.
I claim, 1st, A combination of road boards, 1, 1', cross tie, 7, bed pieces, 3, 3, wheel guides, 5, 5', 6', ground boards, 2, 2', which I have called passover combination.
2d, The combination with the slide, 11, 11, the posts, 8, 9, and 10, the upper and lower channel guide boars, the channel in which the slide moves, and the upper surface of the cross tie, 7, which I have called the slide and channel combination.
3d, A combination of the two short and two long bulk posts with the two sliding bars, 21, 21, and the blocks, E TE t, which form the orifice for end of slide, which I have called the slide and channel combination of the two short and two long bulk posts with the two sliding bars, 31, 21, and the blocks, E TE t, which form the orifice for end of slide, which I have called the blocks with the slips, 30, 20'.
5th, I claim and desire letters patent for the gate combined and constructed as set forth in the specification, description, and drawing.
68,805.—CHURN.—John G. Taylor, East Bethlehem, Pa. I claim in a churn the combination of the adjustable frame, K, and movable bar, A, with the detachable dasher, E G, having the screw and nut, L, at the foot of the shaft, the whole beding constructed and arranged as herein described.
68,806.—BRAKE FOR HORSE POWERS.—A. D. Tingley. Adri-

68,7/19.— I OTAL INSULATION OF TELEGRAPH LINES AND AP-PARATUS.—G. W. Nichols, Chicago, Ill. last, i claim surrounding or covering the various parts of telegraph appar-atus as specified and set forth with an insulating substance as and for the purpose specified. 2d, The insulation of the interior of the battery cup, A, substantially as de-scribed and set forth. 3d, The covering of the outer surface of the battery, when not made of an insulating material. 4th, The total insulation of the entire telegraph circuit for the purposes specified and set forth.

fied. 68,780.—CARRIAGE JOINT.—Richard Nickson, Akron, Ohio. 18. I claim the combination of the spring friction block, C, with the joint, substantially as and for the purpose specified.
2d, The hinged picee, a, and spring catch, b, in combination with the spring friction block, C, and the fixed friction piece, B, and the bar, A, substantially as and for the purpose specified.
68,781.—SNAP HOOK.—H. S. North, (assignor to himself and W and B Douglas Middletown Comp.)

W. and B. Douglas, Middletown, Conn. 1st, I claim a snap hook having the rear end of the movable jaw extended beyond the axis or joint in combination with a bolt substantially as and for he purpose described.

the purpose described. 2d, In snap hooks a movable jaw so constructed as to form a bearing for a spring arranged within the fixed jaw substantially as described and for the

sping arranged within the fixed jaw substantially as described and for the purpose specifier. 3d, A snaphook provided with a bolt for locking its movable arm or jaw when such hook is so constructed and a spring is so arranged as to both throw said bolt and to close the movable jaw. 4th, A bolt so arranged in combination with so constructing a snap hook that it can be either secured in a position out of action or fastened when locked in the movable jaw or both, substantially as described. 68,782.—SLIDE FOR EXTENSION TABLE.—H. Olds, Syracuse,

08,702.—Diffuer FOR DATERSION THEME. L. CHER, 19, 19, N.Y. 18, I claim the combination of the stay pins, C, the cross shaped slides, A, and slide bare, B, substantially as and for the purpose specified. 2d, The combination of the stop bolt, D, coiled spring, E, and inclined groove or grooves, F, with the sliding bars, B, substantially as herein shown and described and for the purpose set forth. 3d, The combination of the key, G, with the stop bolt, D, coiled spring, E, and groove, F, substantially as herein shown and described, and for the purpose set forth. 82, 722 — UALUE FOR STEAM ENGINE.—C. R. and N. P. Otis,

68,783.—VALVE FOR STEAM ENGINE.—C. R. and N. P. Otis,

68,783.—VALVE FOR STEAM ENGINE.—U. R. and R. I. Ous, Yonkers, N. Y.
We claim the valves and passages essentially as herein shown and described consisting of the main piston valves, F F, with their passages, f f e h i, and induction and eduction passages, a and b, within the valve check, D, in com-bination with an outside reversing valve, H, arranged for operation togeth-er, substantially as specified.
68,784.—CULTIVATOR.—Ira A. Palmer, Monmouth, Ill. 1st, I claim the construction of the frame, A D C B, substantially as de-scribed and for the purpose set forth.
2d. The adjustable hook, z, as arranged and for the purpose described.

scribed and for the purpose set form. 2d, The adjustable hook, z, as arranged and for the purpose described. 3d, The jaws, P P, knuckle, r" p," adjustable pin, a" l," and plates, T, con-structed and arranged as described and for the purpose set forth.

68,785.—" CIGAR GAGE " AND "BUT CUTTER."—Henry Pe-

68,785.—" UIGAR GAGE AND DUT OUTTERN TRANSPORT terson, Chicago, III. 1st, I claim the double knife, H. arranged and constructed as described in combination with the lever, 6, standards, E and K. and spring J., the whole arranged and operating substantially as and in the manner herein set forth. 2d, The com bination of the double knife, H. with the slotted trough, C, and the slide, D, the whole arranged substantially as and in the manner herein described and for the purpose specified.

described and for the purpose specified.
68,786.—BREECH-LOADING FIRE-ARM.—Martial Pidault and G. Elieze dit Lagieze (assignors to themselves and J. F. Gevelot), Paris, France. Patented in France Sept. 26,1866.
1st, We claim the combination and arrangement of the stationary socket, D, silding chamber, A, with pin, a, and the hinged lever, E, substantially as described for the purpose specified.
2d, The stationary tube or socket, D, arranged within the sliding chamber A, to serve as a breech piece, substantially as inerein shown and described.
3d, The combination of the hammer, G, with the catch, H, on the trigger and with the springs, R and R', all made and operating substantially as herein shown and described.
4th, The combination and arrangement of the sliding rod, K, pin 1, socket, D, and sliding chamber, A, substantially as described for the purpose specified.

I claim a strainer of cloth, wire gauze or any other material attached to an adjustble band, A, with breast piece, B, and spout, C, and all constructed and combined substantially in the manner and for the purpose herein set 68,794.—Hoisting Apparatus.—William Rung, N. Y. City.

205

68,794.—HOISTING APPARATUS.—William Rung, N. Y. City. Ist, I claim so arranging the hoisting chain and the device for operating it that two loops are asspended from the latter in one of which the hook; pulley is arranged, the arms of this loop being laid overpulleys on two shafts, D and F, which arks of the orbits and the case of the volter of the shafts, D and G, Thay are stored in the same and T, and set for the state in combination with the shafts, D is and F, and gear wheels, k l and m, all made and operating substantially as and F and gear wheels, k l and m, all made and operating substantially as and for the purpose herein shown and described. Std, Providing the case, A, with folding lids, c and d, substantially as and for the purpose herein shown and described. Std, The projecting ligs, LL, when arranged on the case, A, of a hoisting apparatus, substantially as and for the purpose herein shown and described. (88,795.—HARNESS MOTION FOR LOOMS.—Charles Schilling, Auburn, N. Y.

68,795.—HARNESS MOTION FOR LOOMS.—Charles Schilling, Auburn, N. Y.
1 claim the combination and arrangement of the sliding plate, g, adjusting screws, f, cranks, a a', adjustable pitman rods, b'b', piston rods, c c', and standard, G, substantially as described for the purpose specified.
68,796.—TRACE BUCKLE.—C. Schwaner, Keokuk, Iowa.
1 claim the manner substantially as herein described and shown of con-structing and arranging the two covered hinged frames constituting the buckle, in combination with clamp, g, and holding tongue, e.
68,797.—POWER HAMMER.—Thomas Scott, Madison Mills, and John Clerridge, Pancoastburg, Ohio.
1st, We claim the combination, substantially as shown and described, of the clevis, f, disk, c, spring, g, and sleeve, d, whereby the hammer may be re-versed, substantially in the manner set torth.
2d, The arrangement of the several devices for producing the downward and upwardstroke and the lateral movement, substantially as herein shown and described.

68,798.—Churn.—Lewis W. Shaeffer, West Milton, Ohio. , with reference to the vessel, A, in the manner substantially as and for the urrness necified.

(8,799.—MILL GEARING.—Joseph Shickel, Harrisonburg, Va. Iclaim the combination of the stationary master wheel, E, the philons, D D D D and F, the spur wheels, B B C, the arms, H, and the whole sub-stantially as above described, for the purpose of increasing the speed of the trundle head in mills, and the velocity of burrs. (8,800.—HORSESHOE.—Wm. H. Shurtleff, Providence, R. I. I claim the the combination with a socket in the shoe body, of a removable calk, the parts being joined respectively so that the said calk shall lap over and protect the said socket, substantially in the manner herein shown and specified.

Berlined.
 BERNIT - GATE. - Sylvester Smith, KOCKIOIU, A., Seek, Beloit, Wis.
 We claim the gate, D, lever, E. with bearing, e, spring, s, strip, o, yoke, h, pulley, i, chain, k, ropes, I, pulleys, b', and handles, m, when constructed and arranged as described.
 DEFSSING CASE AND BATH TUB. - Caroline A. Starous - Caroline -

ples, Boston, Mass. I claim a dressing case and bath tub combined, constructed substantially

I claim the arrangement of the shanks, K, with the shaft, F, with its arms, handle, and connecting rods, and with the levers, M M, substantially as and for the purpose set forth. 68,804.—GATE.—John M. Swift, Shelbyville, III.

-BRAKE FOR HORSE POWERS.-A. D. Tingley, Adri-

68,807.—VENTIATING DEVICE FOR CEILINGS AND WALLS.— O. S. Trexler, Naperville, III. I claim, 1st, The cone. B, in combination with the tube, A, arranged sub-stantially as shown and described, for the purpose set forth. 2d, The adjustable door, C, in combination with the tube, A, and cone, B substantially as and for the purpose specified.

68,808.— WAGON HUB.—W.C. Tucker, Richmond Switch, R.I. 1st, Iclaim the cup flanzes, c e, on the back and front ends of the wagon hub, B, upon which are fitted the corresponding flanges, a, on the axle, A, and n, on the nut, d, as here in shown and described. 2d, In combination with the above I claim the stationary collar, m, and the adjustable collar, m, on the hub, B, combined and arranged as and for the purpose specified.

2d. In combination with the above 1 claim the stationary conar, m, and the adjustable collar, m', on the hub, B, combined and arranged as and for the purpose specified.
68,809.—PAPERING PINS.—G. L. TURNEY, London, Eng., as signor to S. A. Harshaw, New York city.
I claim as a new article of manufacture a pin book constructed as described, consisting of the separate leaves, B, secured together at one edge, C, their outer edges bent over to receive the pins, all inclosed in the cover, D, as here in set forta, for the purpose specified.
68,810.—PUMP.—Hiram Tyler, Gaines, N. Y.
I claim, 1st, The construction and arrangement of the receptacle, Q2, having separate leaves, B, secure buy the support, V2, and connected by the wire, X, passing through the tube, P, with the operating of the sensing through the tube, P, with the operating of the sensing through the tube, P, with the operating of the sensing through the tube, P, with the operating of the sensing through the tube, P, with the operating of the central elastic packing, G, clamped between the prong-shaped plate, H, and the perforate disk, F, as herein set forth, for the purpose specified.

68,811.-Skid AND FRICTION ROLLER.-Francis Vandoren,

Adrian, Mich. I claim, as an improved article of manufacture, a combined skid and fric-tion roller, made and operating substantially as herein shown and de-

scribed. 68,812.—PRESS.—C. Philip Wagner, New York city. I claim, 1st, The combination of the screw, H, toothed segments, I I, tog-gle joints, J J1, and platens, K K, all being arranged for operation together essentially as herein set forth, 2d, The innerpressing board or plate, f, arranged adjustable with relation to the body of the platen, substantially as and for the purpose set torth.

68,813.-FLEXIBLE RAMMER FOR TURRET GUNS.-J. B. Walk-

68,813.—FLEXIBLE IAAMMER FOR TURRET GUNS.—J. B. Walk-er, Elizabeth, Pa. I claim, 1st, Constructing a rammer with a flexible rod or staff, D, when the same is formed and operates substantially as described. 2d, I claim the combination of the tube, B, curved grooved plates, C C, and rammer rod or staff, D, when the same are costructed and combined substan-tially as above set set forth and for the purpose specified. 3d, I claim the tube, B, curved grooved plates, C C, and rollers, e e, when the same are combined and arranged substantially as set forth for the pur-pose specified.

68,806.

crit

as set forth. 68,803.—CULTIVATOR.—Mordecai Sweet, Richland, Ind.

I claim a hoe constructed as herein described as a new article of manufac-	4th, The combination and arrangement of the slotted sliding rod, K, pin	pose specified.
ture.	l, socket, D, and sliding chamber, A, substantially as described for the pur-	4th, I claim the method shown of operating the rammer rod or staff, whe-
68,765EAVES TROUGH BRACKETJohn Marshall, Hartland,		ther the same be accomplished by means of hand and pulley wheels, roller
Mich.	68,787.—WRENCH.—C. T. Poulton, Danboro, Pa.	and chain or screw, spur and pinion wheels and crank, substantially as de-
I claim the brackets, D and E, combination with the strap, H, and the strap,	I claim the combination of the wrench, E revolving sleeve, D, spindle, A, all constructed and arranged substantially as and for the purposes set forth.	scribed and for the purposes set forth.
K, folding over the trough and in securing it to the root substantially as and for the purpose described.		5th, I claim hinging the rammer to the turret, substantially as described and
	68,788.—APPARATUS FOR AERATING LIQUIDS.—E. L. Pratt,	for the purposes specified. 6th, I claim uniting the sections for the rammer rod at the point, d1, by a
68,766.—CONVERTIBLE WAGON SEAT.—Chelton Matheny,	Boston, Mass.	ball and socket joint, substantially as described and for the purposes set
Greensburg, Ind.	I claim, in combination with the concave plunger and the convex bottom,	
I claim the wagon seat convertible into a manger or into a tail-board, sub- stantially as set forth.	the apertures through the vessel, arranged and operating as air passages substantially as described.	68,814.—WATCH.—N. B. Wallace, Fond du Lac, Wis.
		I claim the two-part cup, F, for the winding post or other axis of a watch
68,767.—FLOOD GATE.—C. B. McKinney, Houston, Ohio.	68,789.—FLYING APPARATUS.—W. F. Quimby, Wilmington,	movement, substantially as and for the purpose described.
I claim a flood gate having the float, d, composed of the flat platform, d'. and the inclined side piece, d", firmly fixed to each other, and the float thus	Del. Lalaim 1st The lateral orgide and dereal mings applied to the nerven in	
constructed being firmly bolted to the bottom of the gate, substantially as	I claim, 1st, The lateral or side and dorsal wings applied to the person in such a manner as to admit of said wings being operated by the combined	68,815.—MACHINE FOR CUTTING FILES.—Samuel Walton,
and for the purpose specified.	action of the arms and legs, substantially as shown and described.	Ballardvale, Mass.
68,768.—SHAFT COUPLING.—W. S. McKinney, Cincinnati, O.	2d, The means of connecting the lateral or side wings to the person con-	1st, I claim the head block, A, constructed as shown and described, with
I claim the combination of the screw threaded and lipped sleeve, D, with	sisting of the frames and joints. constructed and arranged substantially as	one or more sockets, 99, and grooves, 37 and 3, arranged in the manner and
the screw threaded clutch, B, and plain clutch, C, as and for the purpose	shown and described.	for the purpose set forth. 2d, 1 claim the half-hemisphere ball or balls, H, or the equivalent thereof.
herein described and represented.	68,790.—Fence.—Thomas D. Read, Aberdeen, Ind.	in combination with the head block, A, substantially in the manner and for
68,769.—WASHING MACHINE.—J. F. Melcher, Bloomington,	I claim the pins. D D, which connect the panels, A A, at the top, as de-	the purpose set forth.
in the shine machine 5. F. Melener, Biomington,	scribed, used in combination with the bed pieces, B, with their wedges, C,	3d. I claim the shield, G, constructed as shown and described, and applied
1st, I claim the double spurred wheel, D, constructed with arched spokes	in the manner set forth.	to the carriage, and arranged to slide in the groove made in the half ball, H.
for receiving the pinion, G, and also with radical arms or handles, D', sub-	68,791.—Mortising Machine.—John Richards and Wm. H.	as and for the purpose specified.
stantially as described.	Doane (assignors to J. A. Fay & Co.), Cincinnati, Ohio.	4th, I claim the adjustable gibbed inclines, S, in combination with and ap-
2d, The combination of the batten, C, provided with holes, a al a2, with the	1st, I claim the pawl, w, for adjusting the treadle, arranged and operating	plied to the top of the front stand, M, in the manner and for the purpose sub- stantially as described.
cover, B, and with double spurred master wheel, D, pinion, G, and a vertical	substantially as described.	5th, In combination with the adjustable gibbed inclines, as above described
rotary rubbing device, substantially as described.	2d, The yoke, d, and devices, g m r and i, for reversing the chisel, as herein set forth and described.	I claim the hammer, k. and cutter, e, constructed and arranged to operate
3d, The construction of the rotary rubbing device of bars, d d, blades, g g, and a U shaped device, J, substantially as described.	3d, The roller, K, for feeding the stuff to the chisel, operating in the man-	for the purpose and substantially as described.
	ner and for the purpose described.	6th, I claim the combination of the shaft, 35, and arms, 34, the short rod, 33,
68,770.—Composition for Elastic Hand Stamp.—George		the adjusting devices, E4 and E2, with the lever, v, and the former, W, all ar-
H. Mellen, Alexandria, Va.	68,792.—WINCH.—R. D. Rogers, Cape Elizabeth, Me.	ranged to operate substantially as and for the purpose specified.
H. Mellen, Alexandria, Va. 1st, I claim the combination of the above named ingredients to form, when	I claim, 1st, The combination and arrangement of the shaft, f, pawl, p,	7th, In combination with the parts last above claime 1. I claim the cam, Y, or a series of like or similar cams acting against the springs, J, in the man-
boiled, a new and useful composition of matter for the purpose above speci-	ratchet. g, ratchet, h, lever, k, truck, j, pawl, m, and gear, i, with the gear,	ner substantially as described for the purposes specified.
fied, substantially as described.	c, sh aft, b, and barrel, a, all as and designed to operate in the man ner and for	8th, In combination with the movable carriage, A, and applied to the lever,
2d. The method of casting said composition when boiled, substantially as described.	2d, In combination with the shaft, f, the latch, n, and its groove on the	v, I claim the former. W, and the guide plate, x x, on the moving carriage.
		arranged substantially as described.
68,771.—WARDROBE TRUNK.—Charles Memmert, George-	3d, In combination with the shaft, b, and groove, e, the latch, d, as and	9th, in connection with the head block, A, I claim the tongs, E, and the
town, D. C. 1st, I claim the pieces, D and E, in combination with a trunk, applied and	for the purposes set forth.	eccentrict shaft, y1, constructed and arranged for operation, substantially as and for the purpose set forth.
operating substantially as described.	4th, The combination of the arms, r s, head, t, and adjustable bolt, w, as	10th, In combination with the tongs and eccentric shaft, I claim the paral-
I The wardrobe trunk consisting of the body A lid P rim C ni ((e D	and for the purposes specified.	lel have f and the electic or enviror substance d the nute or and rode 0 ar-
E. tray, f, and cover, g, all applied and operating substantially as dese, bed.	68,793MILK STRAINERW. F. Rossman, Hudson, N. Y.	ranged for operation substantially as and for the purpose specified.

11th, In combination with the parts last above claimed, I claim the double face plate, F, in the manner and for the purpose described. 12th, 1 claim the springs, C, bed, B, plate, F, and rods, 9, when combined and arranged as and for the purpose set forth. 13th, 1 claim the combination of all the operative parts specified, arranged to operate substantially as and for the purposes or purposes shown and de-scribed.

-Lock and Alarm Attachment for Money DRAWERS.-J. H. Weaver, Columbus, Ohio. I claim. 1st, the lock, consisting of the spring, b, lever, d, string, f and K, and handle, i, all made and operating substantially as herein shown and

described. 2d, The combination of the lock, when made as herein shown and described with the bell,  $C_i$  or other alarm, substantially as set forth. 3d, The swinging lid, 1, and catches, n and  $c_i$  in combination with the aforesaid lock, and made and operating substantially as herein shown and constituted operating substantially as herein shown and

described. 68,817.—WASHING MACHINE.—M. D. Webber, Woodlury, Vt. I claim the combination of the lever, D, connecting bars,  $\mathbf{F}_{i} \in \mathbf{I}$  pivoted eaters,  $\mathbf{F}_{i}$ , with each other and with the box or tub, A, substantially as here a shown and described and for the purposes set forth.

in shown and described and for the purposes set forth.
68,813.—SpRING BED BOTTOM.—Dexter P. Webster, Upper Gilmanton, N. H., and Hermon W. Ladd. Philadelphia, Pa. We claim, 1st, the hocks, C, separate and indepeadent, provided with flaring mouths, in combination with the coils of the springs, substantially as and for the purpose described.
2d, The springs with an auxiliary fastening formed by turning up one end of the spring so as to pierce the slat, when otherwise secured by the single wire clamp, a, substantially as described.
3d, The inde of packing by interlocking the springs and slats as herein represented and described.

3c, The hode of packing by interlocking the springs and slats as herein represented and described.
68(819.—MACHINES FOR MAKING LEAD PENCILS.—Edward Weissenborn, Hudson City, N. J., assignor to American Lead Pencil Company, New York City.
I claim, 1st, the sliding bars, D, carrying the pivoted catches, E, arranged in relation with the frame, a, guides, C, and cutters, substantially as herein set forth for the purpose specified.
2d, the sliding bars, D, potted cutters, E, and levers, F, combined with suitable cams, H, and spring retractors, l, operating substantially as herein set forth for the purpose specified.
3d, The arrangement of the two cutter heads. N and T, and their blank supporting beds, with reference to each other and to the feeding devices, so that one cutter shall first groove the whole length of the other side to separate it into pencils as described.
4th, The cutters, C', constructed with a flat potion, a2, and curved or semi-orientary by constructed with a flat potion, a2, and curved or semi-orientary potion, b4, and applied to the cutter head, substantially as herein set forthfor the purpose specified.
68,820.—WHEELS AND AXLE CONNECTION.—John F. Welch, Hungham, Mas.

68,820.—WHEELS AND AXLE CONNECTION.—John F. Welch, Hingham, Mas.
1 claim the above described device for locking a carriage wheel to its axle, consisting of the plate, i, with its screw, j, the nut, b, and the jaw bars, a a, combined together, and operating in connection with the ring, e, ap-plied to the axle, substantially as shown and explained.
68,821.—EvAPORATING PAN.--N. Willey, South Windsor, Ct.
1 claim an evaporating pan, whose transverse partitions, formed from its bottom, meets at an angle at their bottom, substantially as described.
1 claim, in combination with a bottom so constructed, the inclined sides as and for the purpose described.
1 claim the combination of such a bottom and inclined sides, with side troughs, substantially asset forth.
68,822.—OVER SOLE FOR BOOTS AND SHOES.—Edmund W. Woodruff (assignor to himself and B. H. Camp), Washington, D. C.
I claim making the rear end of an over sole of elastic rubber, to which is attached a spring clasp, operating substantially in the manuer and for the purposes specified.

WIELS WHEN BEING CONTACT AND FOR SUPPORTING WAGON AND OTHER WHEELS WHEN BEING PAINTED - John N. Woodward (assignor to him-self and Walter Scott), Aurora, 11. I claim the adjustable plate, C, supporting the spindle, D, in combination with the standard, B, and a suitable detent, F F, for retaining the spindle in any required position, substantially in the manner and for the purpose set forth.

any required position, substantially in the manner and for the purpose set forth. I claim the adjustable plate, C, supporting the spindle, D, in combination with the revolving standard, B, plate, A, and detent, F F', for retaining the spindle and wheel placed thereon in any required position, substantially in the manner and for the purpose set forth. 68,824.—HOISE SHOE NATL MACHINE.—C. D. Wrightington, Fairhaven, B. P Rider, Chelsea, Mass. Ist, We claim the combination of the four hammers, D D, attached to or forming a part of the pistons of slean cyinders, will operate, to retract the opp osing hammers, D'D', substantially as described. 2d, I claim the arrangement of the hammers, D D', on the inclined sides of the bed plate, A, as and for the purpose described. 68,825.—THRASHING MACHINE.—Benjamin Yeakel, Allen-town, Pa.

delpha, Pa. I claim a kanger which is constructed of cast metal with wrought metal screw tapped nuts, for receiving the adjusting screws, the cast metal being made to surround the wrought nuts, substantially as described.

#### Advertisements.

The value of the SCIENTIFIC AMERICAN as an advertising medium cannot be over-estimated. Its circulation is ten times greater than that of any similar journal noto published. It goes into all the States and Territories, and is read in all the principal libraries and reading rooms of the world. We invite the attention of those who wish to make their business known to the annexed rates. A business man wants something more than to see his advertisement in a printed newspaper. He wants circulation. If it is worth 25 cents per line to advertise in a paper of three PATENT INK EKASER, BURNISHER, Pencil Sharpener, and Pen Holder combined. Sells at sight. Agents wanted. Can make \$50 a week. Sample, post paid, 25 cents, or two styles for 40 cents. Address MORSE ERASER CO., 13 41 404 Library st., Philadelphia, Pa. thousand circulation, it is worth \$2.50 per line to advertise in one of thirty thousand.

#### RATES OF ADVERTISING.

Back Fage, for engravings......\$1.00 a line. Inside Page......40 cents a line. Inside Page, for engravings.....60 cents a line.

# PECK'S PATENT DROP PRESS-Is manutactured solely by MILO PECK & CO., 294 Elm street, New Haven, Conn.

68,827.-DRILL.-E. S. Young, Worcester, Mass. and A. Whipple, Whitingsville, Mass., assignors to Edward S. Young, Worces ter Mass

cribed. 4th, The radially slotted disk, s, applied and operating as and for the pur

Ath, The radially slotted disk, s, applied and operating as and for the point pose set forth. th, The combination of plate, r, and slotted disk, s, for joint action, sub-stantially as set forth. 6th, The combination of the adjustable slide, V, with the disk, s, as and for the purpose set forth. Thi, The plate, B, provide with sockets for the reception of cork or other substance, for the purpose set forth. Sth, The combination of plate, B, constructed as described, with the top plate or piece, D, as and for the purpose set forth. 9th, The combination with frame, A, of a scale for indicating the size of the oval to be described. 10th. The combination with such frame of a scale for indicating the change in the form of the oval to be described. REISSUES,

REISSUES, 2,762.-Knife Sharpener.-James Meyer, Jr., New York

2,762.—KNIFE SHARPENER.—James Meyer, Jr., New York city. Patented May 14,1867.
1st, I claim the cutting plates, E E', provided with longitudinal rounded edges, and connected together by a sliding joint, substantially in the manner as and for the purpose set torth.
2d, The combination of the handle, A, with the two pairs of cutters, E E', F', the clamp at one end of the handle, and the recesses in the same to receive the cutters with or without the strap, C, substantially as and for the purpose specified.
3d, The cutters, E E', when placed in the same plane, and connected togegether by means of the sliding joint, or its equivalent, substantially as described, for the purpose specified.
2,763.—PUMP PISTON.—David S. Wood, Delaware, Wis. Patented July 10, 1866.

2.763.—PUMP PISTON.—David S. Wood, Delaware, Wis. Patented Jaly 10, 1886. I claim the expansible loose packing, D, arranged on a piston which is provided with a channel wider and deeper than the packing for the reception of the sume, substantially as and for the purpose herein shown and described. 2,764.—GATE.—Elijah Kemper, Thorn Township, Ohio. Patented Jaune 24, 1862. I claim a gate arranged so as to have both a sliding and swinging movement to open and close it, substantially as and for the purpose herein specified. I also claim a gate so arranged that it may slide till it is supported centrally and then swing, balanced on its support, substantially as herein set forth. I also claim the swing indices with the substantially as herein and to support if for, and allow its swinging, substantially as herein specified. I also claim the swing indices with a silding latch with a sliding and swinging gate substantially as herein specified.

2,775.—TRADE MARK.—Peter Behr, St. Louis, Mo.

2,776, 2,777, 2,778.—CLOCK CASE.—John H. Bellamy, Charles-town, Mass. Three patents. 2,779.—Spoon HANDLE.—James Bingham, Jr., Philadelphia,

Pa. 2,780.—Spoon HANDLE.—Alonzo Hebbard, (assigner to Edward Corning and J. W. Dominick.) New York City. 2,781.—PARLOR STOVE.—Jasper Van Wormer and Michael McGarvey, Albany, N. Y.

#### PENDING APPLICATIONS FOR REISSUES.

Application has been made to the Commissioner of Patents for the Reissue of the following Patents, with new claims as subjoined. Parties who desire to oppose the grant of any of these reissues should immediately address MUNN & CO., 37 Park Row, N. Y.

64,659.—FIRE-PROF CEILING AND ROOF.—Joseph Gilbert, Philadelphia, Pa. Dated May 14, 1867. Application for reissue received and filed Aug. 29, 1867.
I claim, 1st, A ceiling composed of girders, corrugated plates, and socket bearers adapted to the said plates, and supported by the girders, all sub-stantially as desoribed.
2d, In combination with the above, I claim the bricks or blocks, X X, ap-plied substantially in the manner and for the purpose described.
737.—HAND TRUCK.—P. H. Humes, Watson's Salt Creek, III., assignee of W. C. Rentgen, Keckuk, Iowa. Dated March 19, 1861. Appli-cation for reissue received and filed Sept. 2, 1867.
I claim the curved parts or ends, a a, of the truck, with or without the auxilary wheels, b, in combination with the curved adjustable holding and hop bar, D. one or more, substantially as and for the purpose set iorth.
53,534.—CLEANSING ANIMAL CHARCOAL.—Philo S. Shelton, President of the Union Suzar Refining Company (assignee of Gustavus

President of the Union Sugar Refining Company (assignee of Gustavus THE AMERICAN TURBINE WATER WHEEL, Patented by Stort Million VALUABLE INVENTION For Sale WHEEL Patented by Stout, Mills, and Temple, pos-sesses new and valuable improvements, and remedies de-defects which exist in all other Turbine wheels. Per cent of power guaranteed to be equal to any overshot wheel. For descriptive circulars address OLIVER & CO., 1\*] Agents, 55 Liberty street, New York. I have an invention connected with the Telegraph has proved a success. I will sell it, or take a part-It is in great demand, and any one desirons to buy in with me, can address J. MOL. ANDERSON. ] Verdon Post-office, Hanover county, Va. WOODWARD'S COUNTRY HOMES. 150 Designs and Plans for HOUSES of moderate cost. \$1 50 post-paid.

HOYT BROTHERS' Patent Stretched, Patent Jointed, and Patent Rivet-ed Leather Bandlng. These Bands are warranted to run straight and maintain a perfect bearing on the pulleys. They are made from the center part, only, of the hid\_ctan-ned whole for the purpose, in the best of oak bark, and stretched, both wet and dry, by power machines. 12 14\*] HOYT BROTHERS, 28 & 30 Spruce st., N. Y.

Geo. E. Woodward, Publisher and Importer of ARCHITECTURAL BOOKS 191 BROADWAY, NEW YORK. Complete Catalogue sent free. 134 GREAT ECONOMY IN

## WATER POWER.

EFFEL'S DOUBLE TURBINE WATER LIFFLLSDUUBLE TURBINE WATER WHEEL-Best Wheel in Existence.--Manufactured by JAS. LEFFFL & Co., at Springfield, Ohio, and New Haven, Conn. New Illustrated Pamphlet sent free on ap-plication. Our wheels are as well adapted to low as high falls. Some of them are running successfully under three feet fall.

A. Jasper), Charlestown, Mass. Dated March 27, 1866, Application for reissue received and filed Aug. 30, 1867.
 I claim as the invention of the said Jasper the new or improved process, substantially as hereinbefore described, for treating charcoal either after or before its use in a filter for the cleansing ot a saccharine or other liquid, the same consisting in boiling the charcoal in an acid solution and washing it, the whole being essentially as specified.
 I also claim as the invention of the said Jasper, for removal from the charcoal of the gummy and other matter except the lime or alkaline matter, the treatment or process of treating the charcoal without the use of acid, the same consisting in boiling the charcoal in water, orso boiling it and washing it, the charcoal being subsequently dried as set forth.
 15,738.—MACHINE FOR CUTTING PAPER.—Hervey Law, Chatham, N. J. Dated Sept. 16, 1856. Reissue No. 2.670, dated July 9, 1867. Application for reissue received and filed Sept. 2, 1867.
 I claim the combination of the rising and falling platform, C, and clamp frame, E, operating to clamp the paper or book as the platform fises, and to means or loggles, F F, having cranks, G G, connected with them, the pintles of which work in curved grooves or otherwise, actuated by any well known mechanical device, substantially as and for tile purpose herein shown and described.
 9,939.—SockET FOR AUGER HANDLES AND BRACCES \_I. I

9,939 .- Socket for Auger Handles and Braces.

9,939.—Socket FOR AUGER HANDLES AND BRACES.—L. J. Gunn and C. H. Amidon, Greenfield, Mass. assignees of A. H. McKinley, Higginsport, Ohio. Dated Aug. 16, 1853. Application for reissue received and filed Sept. 2, 1867.
We claim as the invention of said McKinley. Ist, The employment in combination with the socket which holds the tool, of a movable cap or locking device which projects inwardly over the socket, and when the tool is inserted is made to close over the shoulders of the shank to retain it within the socket which holds the conclusted of the socket, and hence the tool is inserted is made to close over the shoulders of the shank to retain it within the socket. And recede from said shoulders to enable the tool to be removed, substantially as described.
2d, Connecting that part of the cap or locking device that projects in wardly over the shoulders of the shank with the socket by means of a sleeve which surrounds the socket and the socket, substantially as described.
3d, The combination of the device the socket as ubstantially as described.
3d, The combination of the the socket substantially as described.
3d, The combination of the device the socket as ubstantially as described.
3d, The combination of the device the socket as ubstantially as described.
3d, The combination of the device the socket as ubstantially as described.
3d, The Combining in one machine a hay elevator and hay cutter which with the sock the sock as a described.

23, 1867. Letaim, 1st, Combining in one machine a hay elevator and hay cutter which will cut its way into the hay, and jut or turn out any part of said elevator or cutter for the purpose of catching, lifting, or elevating the hay, and then releases the hold of said jutting or turned-out part, for the purpose of discharg-ing the hay and releasing the elevator and cutter. 2d, The bars, A and B, when pivoted at e, and used in combination with the levers, n and w, constructed, arranged, and operating substantially as herein described and for the purpose set forth. 9,387.—MODE OF THROWING SHUTTLES IN LOOMS.—Stephen C, Madanbal Biehond La, Data Nav, 9,1859. Extended Nov.

9,387.—MODE OF TIROWING SHUTTLES IN LOOMS.—Stephen C. Mendenhai, Richmond, Ind. Dated Nov. 9, 1852. Extended Nov. 9 1866. Application for reissue received and filed Sept. 4, 1867. I claim, 1st, The combination of the picker spring, k, pickers, i i, inclined cams, j, i, triggers, i fr, cords, b, t, treadles, 1, 2, 3, 4, and batten or lay, b, so that the forward motion of the batten shall set the pickers, and the backward motion of the batten shall release them alternately, by means of the cords and tr adles, and thus drive the shuttle back and forth through the warp, substantially as and for the purpose set forth. 2d, I claim the pickers, i 1, in combination with the pickers, i 1. 3d, I claim the pickers, i 1, inclined cams, j, in combination with the trig-gers, fr.

ers, 17. 5th, I claim the pickers, ii, in combination with the triggers, f f'. 6th, I claim the combination of the triggers, f f', cords, h h, and treadles, 2.3.4.

1,2,3,4. 7th, I claim the spring triggers, f f', in combination with the batten, B, when the same are used for retaining the pickers, i i, 8th, I claim alternately releasing the pickers, i i, when the same is effected by the regular successive depression of the treadles, 1, 2, 3, 4.

IT NOTE .-- The above claims for Reissue are now pending before the Patent Office and will not be officially passed upon until the expiration  $o \neq 30$ days from the date of filing the application. All persons who desire to oppose the grant of any of these claims should make immediate appli-

cation to MUNN & CO., Solicitors of Patents, 37 Park Row, N.Y.

Inventions Patented in England by Americans. [Condensed from the "Journal of the Commissioners of Patents."]

PROVISIONAL PROTECTION FOR SIX MONTHS.

2,098.—CARTRIDGE POUCHES OR CARRIERS.—Clarence Blake, Boston, Mass July 17, 1867.

2,196.—APPARATUS FOR BURNING PETROLEUM AND OTHER HYDROCARBON LIQUIDS FOR THE PRODUCTION OF HEAT AND LIGHT.—Simon Stevens, New York city.

2,213,--PROCESSES AND APPARATUS FOR THE MANUFACTURE OF SUGAR, AND FORMING THE SAME INTO CUBES FOR USE.-George Gordon, San Francisco, Cal. July 31, 1867.

2,216.-FIRE-ARM.-Azel S. Lyman, New York city. July 31, 1867.

2.242.-BRAKE FOR COTTON LAPPERS OR SCUTCHERS.-Richard Kitson, Lowell, Mass. Aug. 2, 1867.

2,252.-LOCKET AND MINIATURE CASE.-Wm. H. Halsey, Hoboken, N. J. Aug. 3, 1867. 2,256.-LAMP.-Wm. Porter, Belleville, N. J. Aug. 5, 1867.





聞

PAT. ERASER

TO IRON FOUNDERS.—

PATENT INK ERASER, BURNISHER

FUEL Economized and Power Increased by CARVALHO'S PAT STRAM SUPER VIEW

CARVALHO'S PAT. STEAM SUPER HEATER. Guaranteed to remedy "priming," save a large percent age of fuel, and turnish pure, dry steam, of any required temperature. Is easily attached to bollers, very durable and pays tor itself in a few m ontils. Address H ENRY W BULKLEY, General Agent, 70 Broadway, N.Y. 1312

GLEN & HALL, Rochester, N. Y., Sole Manufacturers. See engraving and description in Scientific American, sept. 28, 187. This Governor has been in general use upon Engines, and is admitted, by all who have seen it operate, to be unsurpassed as an engine regulator. Yielding, as it does, to the slightest change in the speed of the piston, it pro-duees an easy and clastic movement of the engine, and has been used in many cases requiring great accuracy, where other leading governors have failed. In addition to its value as a regulator, it has the safety feature, whereby it cannot fail to shut of the steam and stop the engine the moment it is deprived of its rotary motion by parting or slip — off of the belt, or other ac-cident. It thus prevents the injury to engine and destruc-tion of machinery attached which often follows accidents of this character. They are very ornamental in their model, simple in construction and action, thoroughly mished, and durable We make them of all sizes, adapt-ed to engines of the largest and Machinists, unacquainted with its merits, to furnish them one or more at our low-est trade price, and if, after thorough trial, they do not prove entirely satisfactory, they may be returned and the money paid, with the freight, will be refunded. Descrip-tive circulars and price lists sent free to all applicants. Address <u>GLEN & MALL</u> <u>\$ 2082is</u> <u>Rochester, N. Y.</u>

\$500.000 CAN BE MADE BY SE-ventions, viz - A Currycomb, a Steam Engine, a Cultiva-tor and Gang Plow combined, and a machine to gather corn. There is no humbug in this, and those who bite dirst will make the fortune. Apply to 12 2\* JOHN H. BERRINGER, Jr., Hillsboro, III.

## MANGANESE.-

M ANGANESE.— Suvannah, Ga., or on the river near our Gold and Manga-nese Mines, from five hundred to one thousand tons monthly of the best article of Manganese Ore. Spectmens of ore sent on application. Address 12 4] VERTREES, BRUCE, & CO., Augusta, Ga.

#### SEPTEMBER 28, 1867.

PRICES REDUCED.-PRICES REDUCED.— Tron frame Tenon Machines, extra beavy, double cylinders and double copes, \$300, formerly \$357, 26 in. "Farrar" Planers, large size, with extension, \$555, for-merly \$600. Woodworth & Daniels' Planers, Power and Foot Mortisers, and all other wood-working machinery made by us, reduced in price in the same proportion as the above. Send for cuts and prices to STEPTOE, Mcr'ARLAN & CO. Manufacturers of Wood-Working Machinery and Machin-ists Tools, Cincinnati, Ohio. 13 4

JUST READY ...... Price, \$2 50

The great principles given in this work lie at the very foundation of the art of transmitting mechanical power, and must prove of inestimable value to American mill-owners, mechanics, and operatives. Mr. Fairbairn gives the results of his very successful practice as a millright and engineer during a period of hali a century—a period which has contributed more than any previous one to the manufacturing industry of the world. And as there is probably no department of practical science so generally useful, or perhaps so little studied, as the machinery of transmission, the publisher has much pleasure in placing within reach of the intelligent class ior which it is in-tended, in a compact and comparatively cheap form, the author's rich and valuable experience on this important subject.

 $*_*$  A circular, giving full contents of the above, will be sent free of postage to any one sending his address.

ABSTRACT OF CONTENTS: On metallurgic chemistry; special metallurgic opera-tions; recently patented refning processes; refning and working of iron; manufacture of sieel; forging iron and steel; on wronght iron in large masses; general examples of welding, hardening, and tempering; hardening cast and wronght iron; on the application of from to slip-building; the metals and alloys most commonly used; remarks on the character of the metals and alloys; mell-ing and mixing the metals; casting and founding; works in sheet metal made by joining; works in sheet metal made by raising and flattening of thin plates of cutting tools; electro metallurgy.

\*\* The above, or any of my books sent by mail free of postage, at the publication price.

The My new Catalogue of Practical and Scientific Books, complete to June 1, 1867, sent free of postage to any one favoring me with his address.

HENRY CAREY BAIRD, Industrial Publisher, 406 Walnut street, Philadelphia. 13 1]

LARGE PROFITS CAN Be made in the NAME STENCIL business. Complete outfits of Tools and Stock, fue best quality, furnished by M. J. METCALF & SON jol Unionst., Boston, Mass., manufacturers for the trade of hand-made dies and best standard Stencil goods. Send for circular.

#### FOR SALE OR LEASE.

THE Memphis Mining and Manufacturing Company are desirous of selling or leasing the

ROLLING MILL

Near the city of Memphis, Tenn. It is a 4-ton Scrap Merchant Mill, on the Single Turn All the machinery is new and of the best quality. Liberal time will be given on the purchase if desired. M. J. WICKS, President, Memphis, Tenn., Aug. 29, 1867. 12 4

D. APPLETON & CO. 443 & 445 Broadway, Publish this day a New Edition of the

IRON MANUFACTURE OF GREAT BRITAIN,

UF GREAT DRITAIN, Theoretically and Practically Considered, In-cluding Descriptive Details of the Ores, Fæels, and Fluxes employed, the Preliminary Operation of Calci-nation, the Blast, Refining, the Puddling Furnaces, Engines, and Machinery, and the various Processes in Union, etc., etc. By W. TKURAN. Second Edition. Revised from the Manuscripts of the late Mr. Truran, by J. ARTHUR PHILLIPS, Author of "A Manual of Metallurzy.," and WM. H. DORMAN, C.E. 1vol., large 8vo. Illustrated with 54 Plates. Price....\$10 00

OIL !! OIL !!! OIL! FIRST PREMIUM......PARIS, 1867.

Scientific American.

**EXPOSITION UNIVERSELLE!** 

PEASE'S IMPROVED OILS Acknowledged the Best in the World! The Highes Award over all others!

Grand Silver Medal and Diploma! The Only One to the United States awarded to

F. S. PEASE, For the Greatest Excellence in Oils for Lubricating and Burning.

WORLD'S FAIR-TWO PRIZE MEDALS Awarded to F. S. PEASE for Improved Engine, Sig-nai, Lard, and Premium Petroleum, as the Best made!

These Improved Oils cost no more than many of the common oils in market, while they are endorsed by the greatest experience and highest authority in the United States and Europe, and offered to the public upon the most thorough, reliable, and practical tests as the Best Oils made for

Railroads, Steamers, and for Machinery and

Railroads, Steamers, and iso account Burning. F. S. PEASE, Oil Manufacturer, Nos. 61 and 63 Main street, Buffalo, N. Y. N. B.-Reliable orders filled for any part of the world. 10 tf

PATENT SHINGLE, STAVE, AND Barrel Machinery, Comprising Shingle Mills, Head-ing Mills, Stave Cutters, Stave Jointers, Shingle and Heading Jointers, Heading Rounders and Planers, Equal-taing and Cut-off Saws. Send for Illustrated List. FULLER & FORD, 9 tfj 282 and 284 Madison street, Chicago, Ill

MOLDING CUTTERS MADE to Order-Send for circular to WM. H. BROWN, 10 10\*j 44 Exchange st., Worcester, Mass.

FLOATING STEAM EXCAVATORS AT REDUCED PRICES. The undersigned is prepared to supply any number of these Excavators, built in the best manner, with different sizes of engines. Address GEO, TALLOOT, tf 7] Turbine Water Wheel Depot, 96 Liberty st., N. Y.

## CAMDEN TUBE WORKS CO,

AMDEN TUBE WORKS CO, Manufacturers of all sizes of WROUGHT-IKON WELDED TUBE AND STEAM GAS FITTERS AND TUBE MANUFACTURERS' TOOLS, viz.: Peace's Improved Gas Pipe Screwing and Cutting-off Machines of various sizes for both Steam and Hand Power; No. 3, machine screws and cuts off from ½ to 2-inch pipe; No. 4, machine screws and cuts off from ½ to 2-inch pipe; No. 5, machine screws and cuts off from ½ to 2-inch pipe; No. 5, machine screws and cuts off from ½ to 4-inch pipe; No. 5, machine screws and cuts off from ½ to 4-inch pipe; No. 5, machine screws and cuts off from ½ to 6-inch pipe; No. 5, machine screws and cuts off from ½ to 6-inch pipe; No. 6, machine screws and cuts off from ½ to 2-inch pipe; Screws, 12, 22, Peace's patent pipe clamp which fits on an ordinary vise and holds from ½ to 2-inch pipe, price \$5. Peace's patent scrcwing stocks, No. 1, stock and dies, screws, 1 ½ 1/2 and 2-inch pipe, \$20; No. 3, stock and dies, both screws and cuts off 2/3 3/4 and 4, \$50. Peace's patent adjustable pipe tongs which for strength and du-rability are warranted superior to anything of the kind in the market; No. 1 grips ½ 3/2 3/4 and 4-inch pipe and sockets, \$1, No. 3 grips 2/2 3/3/4 and 4-inch pipe and sockets, \$4, 4

sockets, \$14. [22] Any of the above tools will be sent by express free of charge C. O. D. at above rates by addressing (AMDEN TUBE WORKS, 7 13\*] Second and Stevens streets, Camden, N. J.

THE AUBURN FILE WORKS, AUBURN, N. Y. Manufacturers of


HAND-CUT FILES OF THE BEST QUALITY.

We give particular attention to the manufacture o Second Cut, Smooth, and Dead Smooth Files of ( inches and under, suitable for fine work. 10 4

PRATT, WHITNEY & CO., Manufacturers of First-class Machinists' and Gun Tools, Engine Lathes, with Slate's Patent Taper Attachment, Stannard's Patent Hydraulic Enginestor High Pressure and Special Machinery. Send for circulars, Hartford, Ct. 8 13'

WANTED-Agents in every State to sell "Chase's Improved Dollar Microsoft" ANTED—Agents in every State to serie of the series of the

THE FUEL SAVING FURNACE CO.,



# No. 205 BROADWAY, N. Y. 9 cuteow tf

MPORTANT TO MANUFACTURERS l Shippers of

**DORTABLE STEAM ENGINES, COM**bining the maximum of cfficiency, durability, and economy with the minimum of weight and price. They are widely and tavorably known, more than 600 heing in Use. All warranted satisfactory or no sale. Descriptive circulars sent on application. Ardress J. C. HOADLEY & CO., Lawrence, Mass. 1 tf

D<sup>OUGLASS</sup> MANUFACTURING CO. Exclusive Manufactures ot COOK'S PATENT

BORING IMPLEMENTS. Also, a complete assortment or MECHANICS' TOOLS.

Framing Chisels, Socket Firmer Chisels and Gouges, Socket Par-ing Chisels, Drawing Kvives, Screwdrivers Augers and Bits, Bung Borers, Boring Machines, Gimlets, Firmer Chisels and Gouges, Hollow Augers, Cork-screws, etc.

600 Warehouse, 70 Beekman street. New York. 10 tf

Ŕ

MODELS, PATTERNS, EXPERIMENT-Office, built to order by HOLSKE MACHINE CO., Nos 528, 550, and 552 Water street, near Jefferson. Refer to SCIENTIFIC AMERICAN Office. 1 tf

WATER WHEELS.---The Helical Jonval Turbine is manufactured by Itf] J. E. STEVENSON, 40 Dey street, New York.

CHARLES A. SEELY, CONSULTING and Analytical Chemist. No. 26 Pine Street North J and Analytical Chemist, No. 26 Pine street, York. Assays and Analyses of all kinds. Advice, In-tion, reports, etc., on the useful arts. 1 tf

A IR SPRING FORGE HAMMERS ARE street, New York. They will do more and better work, with less power and repairs, than any other Hammer. Send for a circular.

#### THE

# HARRISON BOILER is the only one now offered for sale entirely FREE from DESTRUCTIVE EXPLOSION, Twenty thousand horse-power have been made and put in operation within the last three years, with a constantly increasing demand. For descriptive circulars and price apply to the Harrison Boiler Works, Philadelphia, Pa., or to J. B. HYDE. Agent, 6 tf] Offices 9 and 10, No. 119 Broadway, N. Y. A PRIZE MEDAL of The Paris Exhibition was awarded to



#### DEAD STROKE POWER HAMMER.

DEAD STRUKE POWER HAMMER. The great satisfaction given by these Hammers where-ever introduced, warrants the Patentee in asserting them to be THE BEST, as well as the most economical Ham-mer in use. They are made of sizes suitable for forging Iron from 10 in. to ¼ in. square, and are employed in manufacturing axles ior locomotives as well as carriages; also, for axes, hatchets, boes. shovels, agricultural imple-ments, table cutlery, and die work generally, with equal success. For State Rights (not sold) and Hammers, ad-dress the Patentee, [4 6m] PHILIPS. JUSTICE, 14 North 5th street, Philadelphia, or 42 Cliffst., New York.

REAT ECONOMY IN FUEL.— The Washington in Works' New Steam Engine, with Variable Cut-off, worked by the Governor patented by Wm. Wright, Oct. 1866, is the most perfectly simple and economical Engine yet introduced, saving 50 per cent in fuel. This engine takes the lead of all others, and is being put in in differ parts of New England, this city, Phila-delphia, and in the principal manufacturing districts of the country. For information address WASHINGTON IRON WORKS, New Work City. Circulars sent to order. 9 tf

CTEAM ENGINES.-COOK, RYMES & Co.'s celebrated first-class stationary, portable and hoisting engines constantly on hand, at their warerooms 107 Liberty street, New York. 11 tf

THE CELEBRATED "SCHENCK" WOODWORTH PLANERS, WITH NEW AND IMPORTANT IMPROVEMENTS,

1 tf

CAN I OBTAIN A PATENT ?-For Ad-row, New York for TWENTY YEARS Atterneys for American and Foleign Patents. Caveats and Patents guickly prepared. The SCIENTIFIC AMERICAN \$3 a year 30,000 Patent cases have been prepared by M. & Co.

THE "McGOWAN" AND "BUCKEYE" Patterns Double-acting Hand and Power Pumps. Patented 1863, For railroads, factories, mills, etc. Agents wanted in every town and village. McGOWAN BROTHERS, Manufacturers, Cincinnati, Ohio. Send for catalogue. 5 13\*

FOR ENGINE BUILDERS' AND STEAM Fitters' Brass Work, address F. LUNKENHEIMER, 10 26] Cincinnati Brass Works.

**FOR ROCK-DIGGING** <sup>5</sup> 16\*1 Machines, address AND WALL-G. L. SHELDON, Hartsville, Mass.

WHEELER & WILSON, 625 BROAD-way, N. Y.-Lock-stitch Sewing Machine and Bat It

MPORTANT. MOST VALUABLE MACHINE for all kinds of irreg-nlar and straight work in wood, called the Variety Mold-ing and Planing Machine, indiscensable to competition in all branches of wood-working. Our improved grands make it safe to operate. Combination collars for cutterr, saving 100 per cent, and feed table and connection, for waved moldings and planing, place it above all others. Evidence of the superiority of these machines is the large numbers we sell, in the different states, and nartics laying aside others and purchasing ours, for cutting and shaping irregular forms, sash work, etc. We hear there are manufacturers infringing on some one or more of our nine parents in this machine. We cau-tion the public from purchasing such. All communications must be addressed "Combination Molding and Planing Machine Company, Post-office Box 230, New York. All our machines are tested before de-livery, and warranted. Send for descriptive pamphlet. Agents solicited. II 13\*

207

RICHARDSON, MERIAM & CO., Manuacturer: and Dealers in DANIELL'S AND WOOD WORTH PLANERS. Boring, Matching, Molding, Mortising and Tenoning Ma-chines, Scroll, Cut-off, and Slifting Saws, Saw Mills, Saw Arbors, Spoke and Wood-turning Laithes, and other wood working Machinery. Warchouse, 107 Liberty street, New York. Manufactory, Worcester Mass. 11 tt

PATENT POWER AND FOOT-PUNCH-ING PRESSES, the bast in market, manufactured by N. C. STILES & CO.. West Meriden, Conn. Cutting and Stamping Dies made to order. Send for Circulars. [1 13\*

PARENTS-CLASS SHAFTING WITH Patent Seli-oiling Boxes and adjustable Hangers, also Mill Work and special machinery, address I tf] BULLARD & PARSONS, Hartford, Conn.

WORS, Junction Shop, Worcester, Mass. Warehouse at 10% Liberty street, Mass. Junction Shop, Workest, Marker Marker, Street, St

**PRESSURE BLOWERS**—Equal in Force to Piston Blowers, and a perfect substitute for both Fan and Pistons-running more easily than either. Adapted for Blast, and Cupola, and Heating Purposes, Forges Steamships, Boilers, Ventilation, etc., etc., Prices accord ing to sizes, ranging from \$25 to \$1,500. Address, for Circular B, F. STURTEVANT, 113\*]

 72 Sudbury street, Boston, Mass.

TAYLOR, BROTHERS & CO.'S BEST XORKSHIRF IRON.-This Iron is of a Superio quality for locomotive and gun parts.cotton and other may chinery, and is capable of receiving the highest finish. A good assortment of bars in stock and for sale by JOHN B. TAFT, sole agent for the United States and Canadas No. is Batterymerchest., Bostop. 14\*-R.

RON PLANERS, ENGINE LATTES, Drills, and other Machinists' Tools, of Superior Qua ity, on hand and finishing. For Sale Low, For Descri-tion and Price, address NEW HAVEN MANUFACTUR ING CO., New Haven, Ct. 113\* tf

ATHE CHUCKS – HORTON'S PAT-ENT-from 4 to 35 inches. Manufacturer's address, E. HORTON & SON, Windsor Locks, Conn. 1 28\*.

ANDREWS'S PATENT PUMPS, EN-GINES, etc.--CENTRIFUGAL PUMPS, from 90 Gals. to 40,000 Gals.

Der minute, capacity. OSCILLATING ENGINES (Double and Single), from 2 to 250 horse-power. TUBULAR BOILERS, from 2 to 50 horse-power, con-

TOBULAR DOTLESS, IFOR 2005 DOTE: OWE, COA-deme all smoke. STEAM HOISTERS to raise from ½ to 6 tuns. PORTABLE ENGINES, 2 to 20 horse-power. These machines are all first-class, and are unsurpassed for compactness, simolicity, durability, and economy of working. For descriptive pamphlets and price list ad-dress the magnacturers, W. D. ANDREWS & BFO., 1 U No. 414 Water street N. Y

PHOENIX IRON WORKS-

PHOLNIA IKON WORKS-Established 1834. GEO. S. LINCOLN & CO., Iron Founders and Manufacturers of Machinists' Tools 54 to 60 Arch street, Hart.ord, Conn. We are prepared to furnish first-class Machinists' Tools on short notice. Samples may be seen in eur Wareroom. Also, we keep constantly on hand our Patent FRICTION PULLEY, Counter Shafts for Lathes, etc. 7 tf

MASON'S PATENT FRICTION CLUTCHES, for starting Machinery, especially Heavy Machinery, without sudden shock or jar, are man-volkey W. MASON, 1 13\* tf j Providence, R. I.

K NIFE MANUFACTURERS Send for sample and price list of Thompson's pressed fer-rule. Address E. J. THOMPSON, South Antrim, N. H. 10 4\*

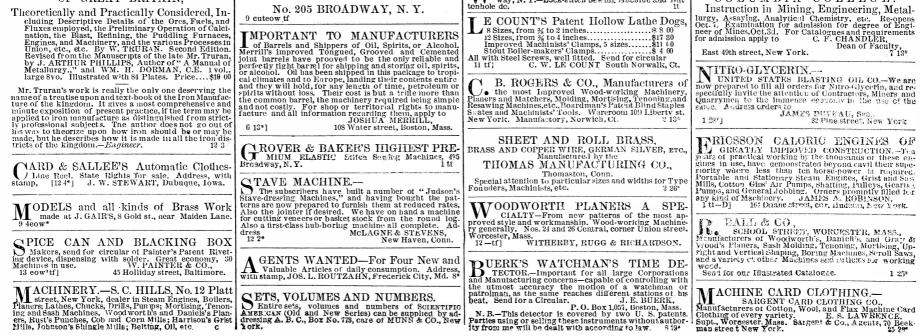
**PORTABLE AND STATIONARY Steam** Engines and Boilers, Circular Saw Mills, Mill Work, Cotton Gins and Cotton Gin Materials, manufactured by the ALBLATSON & DOUGLASS MACHINE CO., New London, Conn. 1tf

\$2000 A MONTH IS BEING MADE by Ladies and Gentlemon, Send for our free Catalogue containing Samples and Prices. Address 9 tf-R.] S.M. SPENCER & CO., Brattleboro. Vt.

SCHOOL OF MINES,

COLUMBIA COLLÉGE

THE 20TH ANNUAL EXHIBITION THE 20TH ANNUAL EXHIBITION of the MARYLAND INSTITUTE FOR THE PROMOTION OF THE MECHANIC AR'IS, Will be opened in the spacious Hall of the Institute, in Baltimore, on Tuesday Evening, Oct. 15, 1897. For particulars, address the undersigned, or JOSEPH GIESON, Actuary. [2 14] J. H. TUCKER Ch. Com.



# Scientific American.



# ATER WHELLS. The REYNOLDS PATENT embodies the progress-ive spirit of the age. Sim-pileity, Eco nomy, Durabil-ed. the only Turbine that ed. the only Turbine that ed. the only Turbine that ed. the Ord Medal by Amer-ican Institute. Sate of or all kinds of Mills, made on Mechani-cal Pinciples, under my per-sonal subervision, having had long experience. Circu-lars sent free. GEORGE TALLCOT, 4 13\*-H-tt] No. 96 LIBERTY STREET, NEW YORK.

EUROPEAN AGENCY for the Exhibition and sale of American Patents and Manufactures. and sale of American Patents and Manufactures. BLANCHARD & MCKEAN,

No. 3 Rue Scribe, Paris, France, Will attend personally and promptly to all business re-lating to the interests of American Inventors and Manu-facturers in Europe. Corresponce solicited. GEO. A. BLANCHARD. J 213'05 J. A. MCKEAN.

"WORKS ON MAN !"-For New Illus trated Catalogue of best books on Physiology Anatomy, Gymnastics, Dietetics Physiognony, Short hand Writing, Memory, and Self-Improvement, send two stamps to S. R. WELLS, SS9 Broadway, New York Agents wanted. 10 40s

WAIT'S IMPROVED JONVAL TUR-BINE WATER WHEEL is manufactured at the Baker's Falls Iron Machine Works. It is warranted to give out full ten per cent. more power than any other kind of iron wheel, and twenty per cent. more than those placed in scrolls. For circulars address 11 3\*] P. H. WAIT, Sandy Hill, N. Y.

MILL-STONE DRESSING DIAMONDS Set in Patent Protector and Guide. Sold by JOHN DICKINSON, Patentee and Sole Manufacturer, and Im-porter of Diamonds for all mechanical purposes; also, Manufacturer of GLAZIERS' DIAMONDS, No. 64 Nas-sau street, New York City. Old diamonds reset. N. B.-Send postage stamp for descriptive circular of the Dresser. 912\*

CHELSEA MACHINE WORKS, NORWICH. CONN., Make a Specialty of Manufacturing E N G I N E LA T H E S, WITH MITT'S PATENT IMPROVEMENTS. Mechanics and Manufacturers are earnestly invited to examine and judge for themselves as to the utility of these improvements; also of the substantial character, weight, workmanship, material, convenience, and dura bility of these lathes. 10 40s<sup>+</sup>] Sup't and the en'l Ag't.

TO INVENTORS AND PATENTEES. The inventors and patentees of new and useful articles or machines of light weight, are invited (if they desire to open the way for the sale of their patents) to send sam ples, express paid, and entirely at their own expense, the "MANUFACTURERS' AND MECHANICS' ASSOCI ATION," New Haven, Conn. 114

AW'S PATENT SHINGLE and HEAD In G MACHINE-The simplest and best in use Stave Cutters, Jointers, Equalizers, etc. Send for illus trated circular. Address TREVOR & CO., 10 6\*] Lockport, N. Y.

PAPER-BAG MACHINES, and STATE Rights to use, for sale by B. S. BINNEY, 10 13] 64 Kilby st., Boston, Mass.

#### CASTING IN STEEL-

ADSITING IN STEEL— J TO Pattern-Homogeneous and Solid-from 150 lbs. ward, with five times the strength of Iron. Forgings (ast Steel made by "The wm. Butcher Steel Works," liadelphia. Selling Agent, PHILIP S. JUSTICE. 9 4] 14 N. 5th street, Philadelphia, or 42 Cliff st., N. Y.

WANTED-Ladies and Gentlemen every W AIN IDD—Lattices and well termine well's where, in a business that wil pay \$5 to \$20 per day; no book, patent right, or medical humbug, but a standard article of merit, wanted by everybody, and sold at one third the usual price, with 200 per cent profit to ou agents. Samples and circulars sent by mail for 25 cents 13tf-D] WHITNEY & SON, 6 Tremont st., Boston, Mass

MORSE PATENT STRAIGHT-LIP IN-Sizes from 3-100 to 20 inches. Drills of extra length made to order with straight shanks, or tapered to fit any sock-ets, by Morse Twist Drill and Machine Company, S. A. MORSE, Supl., 9 tf 1 New Bedford, Mass.

FOR SALE CHEAP— State and County Rights for the YANKEE SAFETY POCKET, a sure protection against pickpockets. At-tached to any garments in two minutes. This is the best selling thing out. Samples malled on receipt of \$150. 12 2\*] G. M. DANFORTH & CO., 512 Broadway, N.Y.

S TEAM ENGINES-S IDAM ENGLISES— Superior in Construction, with Sault's Patent Fric tionless Slide Valve, the most complete and economica Engine for Manufacturing purposes. Address 10 13\*] M. & T. SAULT, New Haven, Conn.

BULKLEY'S PROCESS WILL DRY add condense Peat in 36 to 48 hours. For particulars ddress [7 8\*] L. E. HOLDEN, Cleveland, Ohio.

## SEPTEMBER 28, 1867.

TODD & RAFFERTY Manufacturers and DEALERS IN MACHINERS. Works, Paterson, N. J., WARFONDS, J. Deyst., New York, Steam Engines and Bollers, Steam Pumps, Machinisty; Tools. Also, Flax, Hemp, Tow, and Rope Machinery; Snow's and Jue'son's Governors, Second-hand Machinery;

GEORGE M. DANFORTH & CO.'S GEORGE M. DANFORTH & CO.'S INVENTORS' EXCHANGE Having been removed to the spacious store No. 512 Broadway, opposite St. Nicholas Hotel. offers superior inducements to all parties having new improvements they desire to in roduce by placing the same in our hands for proper ex-nibition and sale. Letters of inquiry must contain stamp. Refer, by permission, to Hon. Jonathan E. Field, Stockbridge, Mass.; Hon. Joseph White, Williamstown, Mass.; Hon. George L. Becker, St. Panl, Minnesota; Hon. William A. Moore, Detroit, Mich.; Messrs. Scates Bates & Towsley, Chicago,Ill. 94\*

GENTS WANTED FOR RIDDELL'S Modern Carpenter and Builder-the best work on Star Building extant. Also, Bell's Carpentry Made Easy. \$5 per day can be made. Enclose stamp to HOWARD CHALLEN, Philadelphia, Pa.

GENTS WANTED – For the Yankee Safety Pocket.–A shure safeguard against pick-county Fairs. 12 2\*j Marshalton, Chester county, Pa.

BEST THING OUT.-Grindstones turned off, in their places, perfectly true and smooth, without any cust. Drawings sent on receipt of samp and \$5. Try it. Will last for years. Ad-dress J. R. A., Box 481, Providence, R. I. 12 2

FOR SALE—Very superior upright Drills, new Friction Feed, materials and workmanship send for cut BULLARD & PARSONS, Hartford, Conn.

**MES'** IRON WORKS. For Sale or to Rent. The long continued ill health of the proprietor makes this necessary. These works have a large and profitable business established, employ-ing about one hundred men. Persons having some means can make a capital bargain, as it will be disposed of at a sacrifice. (11 4) H.M. AMES, OS wergo, N.Y.

FAY'S PATENT WATER-PROOF Roof-L ing Paper, etc. Send red stamp for Circular an ample of Paper. C. J. FAY, 12 13\*] Second and Vine streets, Camden, N. J.

CAP AND SET SCREWS-All Kinds, of

By SUPERIOR QUALITY, By S. C. SMITH, Lowell, Mass. Send for Price List. 12 6\*

JUST PATENTED—The Simplest, Cheap-est, and Most Durable Spring-Bed Bottom in use.— Elastic. Noiseless, Reversible. For County or State Rights address S. C. JENNINGS, Wautoma, Wis. 12 S\*

AVIS IMPORTANT. Les INVENTEURS Avis Important. Les inventeurs non familiers avec la langue Anglaise, et qui nous communi-quer leurs inventions en Français peuvent nous addres-ser dans leur langue natale. Envoyez nous un dessin et une description concise pour notre examen. Toutes communications serons reçus en confidence.

MUNN & CO., Scientific American Office, No. 37 Park Row, New York.

#### Zur Beachtung für deutsche Erfinder.

Nach bem meinen Batent=Gefete ber Bereinigten Staaten, tönnen Deutsche, sowie Bitrger aller Kän-ber, mit einer einzigen Ausnahme, Batente zu ben-selben Bedingungen erlangen, wie Bitrger ber Ver. Staaten.

Erfundigungen über bie, zur Erlangung von Batenten nöthigen Schritte, fönnen in benticher Sprache fcriftlich an uns gerichtet werden und Erfinder, welche perfönlich nach unferer Office tommene warben von Deutschen prompt bedient werden.

#### Die Patentgesehe der Vereinigten Staaten,

nebst ben Regeln und ber Geschäftsorbnung ber Patentoffice, und Anleitungen für bie Erfinder um fich Patente zu sichern, find in Buch-Format von uns in beutscher Sprache herausgegeben, und werben gratis an alle verfandt, welche darum mündlich oder schriftlich einkommen. Man abreffire

MUNN & CO. 37 Park Row, New York.



This paper differs materially from other publications being an Illustrated Periodical, devoted to the promulgation of information relating to the various Mechanical. and Chemical Arts, Photography, Manufactures, Agricul ture, Patents, Investions, Engineering, Mill Work, etc. Every number of the SCIENTIFIC AMERICAN contains sixteen large pages of reading matter, abundantly illus-



208

whether the improvement is probably patentaoue, and will give him all the directions needful to protect his rights. Messrs. MUNN & CO., in connection with the publica-tion of the SCIENTIFIC AMERICAN, have been actively en-gaged in the business of obtaining patents for over twenty years-nearly a quarter of a century. Over Fifty thou-sands in ventors have had ben efft irom our counsels. More than one third of all patents granted are obtained by this herm.

than one third of all patents granted are obtained by uns irrn. Those who have made inventions and desire to consult with us, are cordially invited to do so. We shall be happy to see them in person, at our office, or to advise them by tetter. In all cases they may expect from us an *konest* optimion. For such consultations, opinion, and advice, we make no charge. A pen-and-ink sketch, and a description of the invention should be sent, together with stamps for return postage. Write plainly, do not use pencil nor pale ink; be brief. All busness committed to our care, and all consulta-tions, are kept by us secret and strictly confidential. Ad-dress MUNN & CO. 37 Park Row, New York.

Breismunn & CO., 31 Park Row, New York. **Preliminary** Examination...-In order to obtain a Preliminary Examination...ake out a written descrip-tion of the invention in your own words, and a rough penel or pen-and-ink sketch. Send these with the fee of \$5 by mail, addressed to MUNN & CO., 37 Park Row, and in due time you will receive an acknowledgment there-of, followed by a written report in regard to the patentabil-ity of your improvement. The Preliminary Examination consists of a special search, which we make with great care, among the models and patents at Washington to ascertain whether the improvement presented is patent-able.

able. In Order to Apply for a Patent, the law requires that a model shall be furnished, not over a foot in any di-mensions,—smaller, if possible. Send the model by express, prepaid, addressed to Munn & Co., 37 Park Row, N. Y., together with a description of its operation and merits. On receipt thereof we will examine the invention careful-ly and advise the party as to its patentability, free of charge.

prepaud, addressed to Munn & Co., 37 Park Rów, N. Y. together with a description of its operation and merits. On receipt thereof we will examine the invention careful-ly and advise the party as to its patentability, free of charge. The model should be neatly made of any suitable mate-rials, strongly fastened, without glue, and neatly paint-ed. The name of the inventor should be engraved or paint-ed upon it. When the invention consists of an improve-ment upon some other machine, a full working model of the whole machine will not be necessary. But the model must be sufficiently perfect to show, with clearness, the nature and operation of the improvement. New medicines or medical compounds, and useful mix-tures of all kinds, are patentable. When the invention consists of a medicine or compound, or a new article of manufacture, or a new composition, samples of the article must be furnished, neatly put up. Also, send us a full statement of the ingredients, propor-tions mode of preparation, uses, and merits. **Releques.**—A reissue us granted to the original pat-mete, his heirs, or the assignees of the entire interest, when by reason of an insufficient or detective specifica-tion the original patent is invalid, provided the error has arisen from inadvertence, accident, or mistake, without any tranulent or deceptive intention. A ratchee may, at his option, have in hisreissue a sep-requirements of the assi compliant application, by paying the re-quirements of the two, as in to publication she with the star to hisroin of a elessue constitute the she et of a separate specification descriptive of the part or parts of the invention claimed in such during an "his-effect. The Row, for full parteulars. Interferences.—When each of two or more persons dismistor be the first inventor of the same thing, an "hi-ferference" is declared betwy in the assist the distingt of the particle sha size and to full parteulars. Interferences.—When each of two or more persons dismistore the investion of the same thing, an "his refo

The courts and the public of the of an equal rooting before the courts and the public of the courts and the public of the court is and the public of the court is and the public of the court of the cou

**Quick** Applications.—When, from any reason, parties are desirous of applying for Patents or Caveats, in GREAT HASTE, without a moment's loss of time, they have only to write or telegraph us specially to that effect, and we will make special exertions for them. We can prepare and mail the necessary papers at less than an hour's notice, if required.

repare and mail the necessary papers at less than an hour's notice, if required. Foreign Patents.--American Inventors should bear in mind that, as a general rule, any invention that is val-uable to the patentee in this country is worth equally as as much in England and some other forekrn countries. Five Patents--Merican, English, French, Belgian, and Prussian-will secure an inventor exclusive monopoly to his discovery among on EHUNDRED AND THETY MILLIONS of the most intelligent people in the world. The tacili-ties of business and steam communication are such that patents can be obtained abroad by our citizens almost as easily as at home. The majority of all patents taken out by Americans in foreign countries are obtained through the SCIENTFIC AMERICAN TART AGENCY. A Circular containing further information and a Synopsis of the Pat-ent Laws of various countries will be furnished on appli-cation to Messrs. MUNN & Co. For Instructions concerning Foreign Patents, Reissnes, Interferences, Hints on Selling Patents, Rules and Pro-ceedings at the Patent Office, the Patent Laws, etc., see our Instruction Book. Sent free by mail on application. Those who receive more than one copy thereod will oblige by presenting them to their friends. MUNN & CO.,

RECEIPTS.-When money is paid at the office for subscriptions, a receipt for it will be given; but when subscribers remit their money by mail, they may con "ider the arrival of the first paper a bona-fide acknowl edgment of their funds.

CITY SUBSCRIBERS.—The SCIENTIFIC AMER-ICAN will be delivered in every part of the city at \$4 a year. Single copies for sale at all the News Stands in this city, Brooklyn, Jersey City, and Williamsburg, and by most of the News Dealers in the United States.

#### Advertisements.

A limited number of advertisements will be ad mitted in this page on the following terms: Seventy-five cents a line, each insertion, for solid matter; one dollar a line for space occupied by engravings.

JILLSON'S PATENT ANIMAL TRAP.



100,000 Agents wanted to sell everywhere the cheapest and best trap ever used for catching Rats, Gophirs, Squir rels, etc. One trial is sufficient to satisfy any one of its superiority over all others. Price \$3 per doz.; \$33per gross. Sample trap sent by mail, postare paid, upon re ceipt of 50 cents. Sole Proprietors and Manufacturers, 13 seow osj DODGE & WELLINGTON, Worcester, Mass

PRICE LIST OF METAL ers, Cutting Plyers, Shears, Hand Vises, Callipers, Files, Twist Drills, Drill Chucks, Steel Scales, Steel Letters, and Figures, Drawing Instruments, etc., sent to any address by DANIEL GOODNOW, Jr., 12 20s 2is] 23 Cornhill, Boston, Mass.

SUPERIOR HOT-PRESSED NUTS IN and for sale by J. H. STERNBERGH, 11 308

MILLING MACHINES-Of Improved M Construction, great power, large capacity, un rivalled convenience of adjustment. Send to Union Vise Company, of Boston, for illustrated circular. 11 os3\*

MPROVED MACHINE FOR THREAD-ING SCREWS.-It is unequaled in simplicity of con-struction, uniformity in the size of screw and thread. Durability of Dies.-I have one set that has never been repaired in any manner, and that is apparently as good as new. Facility with which the Dies can be cut and Ra-pidity of Execution :-The first Machine started is run-ning at the rate of five thousand (5,000) per hour, and can be run on screws of less than ¼-inch diameter at 15,000 per hour.

per hour. Patented by the subscriber July 9, 1867, who will sell rights and furnish machines, or will sell the Patent for a reasonable price to any person or persons who may wish to make a business of introducing it. Apply to 12 2\*0s] EDWARD CROFT, Waterbury, Conn.

THE LANE & BODLEY ATH MACHINE, iron frame, under-cut-turning bolt, capacity limited only by the ability of the feeders. One boy can saw 50 lath per minute. Price, with counter shaft and leed belts. Bolting saw, iron frame, with counter shaft. Bolting saw, iron frame, with counter shaft. Jack for bundling lath. LANE & BODLEY. Manuf. Circular Saw-mills and Wood-working Machinery, 12 40s]

A GENTS WANTED-\$10 to \$20 a day, to introduce our new patent Star Shuttle Sew-ing Machine, Price \$20. It uses two threads, and makes the genuine Lock STITCE. All Other low-priced machines make the Chain Stitch. Exclusive territory given. Send for circulars. W. G. WILSON & CO., Man-ufacturers, Cleveland, Ohio. 11 1305

the of all kinds and sizes on hand and made to order by LAMB KNITTING MACHINE MF'G CO., Successors to the 7 os tf ] Mass. Arms Co., Chicopee Falls, Mass

A GENTS WANTED-To sell Colton's Burglar Alarm. Address GEO. A. COLTON & CO., Novelty Works, Adrian, Mich. Send for circular. 10 405

**WILL SELL THE ENTIRE RIGHT** Or State Rights for my DEVICE FOR FERFORATING CIGAR ENDS, Illustrated in Scientific American, Aug. 24th, 1867. If is of real worth to every Cigar Store and Saloon. Address O. GUINAND, Vicksburg, Miss,

MUNN & CO., No. 37 Park Row, New York City. Office in Washington, Cor. F and 7th streets.

# Patents are Granted for Seventeen Years, the following being a schedule of fees:-On filing each Caveat......\$10 On filing each application for a Patent, except for a application

PATENT CLAIMS.—Persons desiring the claim of any invention, patented within thirty years, can obtain a copy by addressing a note to this office, giving name of patentee and date of patent, when known, and inclosing \$1 as a fee for copying. We can also furnish a sketch of any patented machine to accompany the claim at a reasonable additional cost. Address MUNN & CO. Patent Solicitors, No. 37 Park Row, New York.



CIRCULAR SAWS,

## WITH EMERSON'S PATENT MOVABLE TEETH.

These saws are now in use in every State in the Union. More than one thousand, of sizes from 8 inches to 72 inches in diameter, are in operation, sawing timber of all kinds, and cutting, in some cases, 30,000 feet of inch lumber per day. Also

#### EMERSON'S PATENT ADJUSTABLE SWAGE,

For Spreading, Sharpening, and Shaping the Teeth. Price \$5. Manufactured by

#### AMERICAN SAW COMPANY.

Office No. 2 Jacob street near Ferry street, New York Send for New Descriptive Pamphlet, and Price List.

#### trated.

All the most valuable discoveries are delineated and described in its issues so that, as respects inventions, it may be justly regarded as an Illustrated Repertory, where the inventor may learn what has been done before him in the same field which he is exploring, and where he may bring to the world a knowledge of his own achievements. The contributors to the SCIENTIFIC AMERICAN are mong the most eminent scientific and practical men of the times.

Mechanics, Inventors, Engineers, Chemists, Manufacturers, Agriculturists, and people in every profession of life, will find the SCIENTIFIC AMERICAN to be of great value in their respective callings. Its counsels and suggestions will save them hundreds of dollars annually, besides affording them a continual source of knowledge, the value of which is beyond pecuniary estimate.

An official list of all Patents granted, together with the claims thereof, is published weekly.

The form of the SCIENTIFIC AMERICAN is adapted for binding and preservation; and the yearly numbers make a splendid volume of nearly one thousand quarto pages, equivalent to nearly four thousand ordinary book pages. Published Weekly. \$3 a year, \$1,50 half year, 10 copies for 1 year, \$25. Specimen copies sent gratis. Address

> MUNN & CO., No. 37 Park Row, New York.

© 1867 SCIENTIFIC AMERICAN, INC