

A WEEKLY JOURNAL OF PRACTICAL INFORMATION, ART, SCIENCE, MECHANICS, CHEMISTRY AND MANUFACTURES

Vol. XIV.---No. 24.

NEW YORK, JUNE 9, 1866.

Device for Raking and Loading Hay. Painters, poets, and writers on rural subjects, delight to represent the life of the agriculturist as one of almost uualloyed pleasure; the labor is kept well in the shade. Haying, especially, is offered as one of the occupations abounding in hilarity with just enough of the primal curse to give zest to the enjoyment of the work. In this utilitarian age, however, we think that whatever can diminish manual labor and facilitate the work of the farm, bears with it the true poetry. The labor of cutting, curing, and gathering the hay crop is an onerous one, and every device

the frame, B. Near the driver's seat is a lever, I, by which he can readily throw the gear wheels in and out of gear, the frame moving in the slots, L. The operation is as follows: As the team is driven across the field, the traction or segment wheel, C, puts in motion the pinion, D, upon the lower arm, which propels the toothed belts. These being located immediately in front of the rake teeth so that the hay is taken by the straps or belts and elevated and deposited upon the load. The hay is held to the teeth of the straps by means of other straps passing down in front of the elevating straps. The rake is operated

y | as a hay tedder, spreading the hay loosely and evenly d | upon the ground.

Patented through the Scientific American Patent Agency on May 29, 1866, by A. W. Hearny, to whom apply for further information at Doylestown, Pa.

Healthful Effects of the Tomato.

mediately in front of the rake teeth so that the hay is taken by the straps or belts and elevated and deposited upon the load. The hay is held to the teeth of the straps by means of other straps passing down in front of the elevating straps. The rake is operated

Fig.1



HEARNY'S HAY-RAKING AND LOADING DEVICE.

or forwarding the work and diminishing the labor, should be encouraged, or, at least, noticed. The following is a concise description of a combination that appears to promise a diminution of the work of hay making.

This invention consists in the combination and arrangement of a series of toothed belts with a hay rake attached to the front of a wagon, for the purpose of raking and elevating hay upon the load. This device it so arranged that the driver can operate and control both the rake and elevator at the same time.

Fig. 1 is a geometrical perspective view of the machinery while in operation, and Fig. 2 is a perspective view of the elevating straps and frame upon which they work. In Fig. 1, A represents the body of the rack; B the frame to which the elevating straps are attached. C is ore of the front wheels of the wagon, which is provided with toothed, segments, the teeth of which mesh into a corresponding pinion, D, which is secured to the outer end of the lower drum over which the elevating straps pass. E is a rock shaft from which two arms, K K, extend up and receive levers or bars, F F, which are connected to



by means of the curved brace, A, or-lever. By detaching the wagon box the front portion may be used

out salt, or pepper, or vinegar, or altogether to a like advantage, and to the utmost that can be taken with an appetite. Its healthful quality arises from its slight acidity, in this respect as valuable, perhaps, as berries, cherries, currants, and similar articles; it is also highly nutritious. The tomato season ends with the frost. If hung up in a well-ventilated cellar, with the tomatoes hanging to the vines, the "love apple" will continue to ripen until Christmas. The cellar should not be too dry nor too warm. The knowledge of this may be improved to great advantage for the benefit of many who are invalids, and who are fond of the tomato.

PETROLEUM lubrications do not seem to be the right thing. The Union Mills of Fall River, Mass., have just had 6,000 cases of calicoes thrown back on their hands, damaged by petroleum oil, which was used as a lubricator on the looms, and spattered on the cloth. All the washing and bleaching the fabric was subjected to at the print works failed to eradicate the petroleum and the consequence is a chemical "spotting" effect on the colors.

^{\$3} PER ANNUM IN ADVANCE.

RECENT PHOTOGRAPHIC IMPROVEMENT.

Dr. Angus Smith, of Manchester, England, has lately communicated to the Photographic Society of Scotland, a process for removing the last traces of hyposulphites from photographic prints, and thereby rendering them entirely permarent. This he accomplishes by the use of peroxide of hydrogen, which converts the hyposulphites into sulphate, which latter are innoxious and soluble salts. The discovery seems to have made quite a stir among photographer on the other side the Atlantic. The Brilish Journal of Photography says:-

"From the experiments which we have already made, we feel justified in asserting that no contribution toward the improvement of photographic silver printing, since the introduction of alkaline toning, is comparable in importance with that which we annonnced and partially described in last week's Journal. Dr. Smith, although, we understand, not a practical photographer, has done the art great service

"It needs no experimental proof, at the present day to show that hyposulphites are the primary cause of the fading of photographic prints. We have been long ago conscious of this, and have been devising every sort of possible and impossible means of getting rid of them, without, however, having achieved all the desired success. We know, unfortunately too well, how the least trace of hyposulphite ot soda left in a silver print, slowly but surely entails its destruction, by forming, with the silver, another very unstable hyposulphite, which is rapidly decom posed into suphide of silver and sulphuric acid. The jaundiced appearance of such prints is but too familiar to every one, and their sudden transition into the "sere and yellow leat" has done more to lessen the public estimation of photographic work than all other causes put together. Hence it is of the utmost consequence to the full development of our art to annihilate, once and for ever, our treacherous friend in need, hyposulphite of soda, as soon as it has fulfilled its useful mission, otherwise we shall find it our bitterest loe.

"It is very doubtful whether any amount of washing in cold water will remove the last traces of hyposulphite of soda from the texture of the paper on which the print is impressed. The hyposulphite seems to be so entangled with the size that without removing the one we cannot succeed in entirely getting rid of the other by mere ablution. But if, by the method suggested by Dr. Smith, we have it in our power to convert the noxious hyposulphite into an innoxious compound, namely, the sulphate, our whole process is accomplished; for be it observed, a particle of hyposulphite of soda may be locked up in a position from which water cannot displace it, but still, like other substances, it is suitable of chemical decomposition in situ by a susceptible reagent placed within chemical contact. This fact is well known, and it constitutes the whole sum and substance of Dr. Smith's discovery. We shall presently show that peroxide of hydrogen possesses, in a remarkable degree, the desired property of converting hyporulphites into sulphates. For this reason it must henceforth take the position of an indispensable chemical in the photographic laboratory.

" Peroxide of hydrogen (HO_2) is a very singular compound, discovered by Thenard in 1818. The method of preparation is so elaborate and complica ted that we need only just sketch its outline here. Very few photographers or even chemists are in a position to prepare it economically for themselves; indeed, we only know one firm in London which has hitherto manufactured it commercially, and that apparently for medicinal purposes. It is produced when the peroxide of barrium, sodium, or potassium, etc., is acted on by any diluted acid which forms a soluble salt with the base. Peroxide of barium is generally employed. When it is dissolved in hydro. chloric acid and water the excess of oxygen does not escape, but is absorbed by the water which it converts into peroxide of hydrogen. The protoxide of sulphuric acid. After filtration the same process is again and again repeated, until the water becomes saturated with oxygen. The solution is then purified solved salts, and that is done by a long and troublesome series of operations.

"Peroxide of hydrogen is a powerful oxidizing agent, and it is in virtue of this property that its value will henceforth be recognized in photography.

It converts many of the protoxides into higher oxides, and several acids-the hyposulphurous, for instance-into those of a higher class. Dr. Smith's announcement that it converts hyposulphite into sulphate of seda, can easily be proved to be true; but we shall only here give the following striking experimental illustration of the fact, which any photographer can test for himself with the ordinary chemicals at his disposal.

" Dissolve in a wine glass any quantity of sulphate of soda, and add to the solution a few drops of tincture of iodine. The solution will remain permanently discolored, showing that sulphate of soda does not dissolve iodine. In another wine glass half filled with plain water, drop sufficient tincture of iodine to strike a permanent dark sherry color throughout the liquid; then add drop by drop a weak solution of hyposulphite of soda till the color is discharged, taking care to add as little excess of hyposulphite as possible. So far this experiment shows that iodine is soluble in hyposulphite of soda. Now fill up the glass with an aqueous solution of peroxide of hydrogen, and observe the effects. After a few minutes the jodine is no longer held in solution, and the liquid will resume the dark sherry color it had before adding the hyposulphite of soda. The explanation is as follows:-The hyposulphurous acid (S_2O_2) combined with the soda has been oxidized by the peroxide of hydrogen, and has passed into a higher sulphur acid, the sulphurous (SO₂), and then sulphuric (SO₃), still holding the same base (soda) in combination; and this salt, whether sulphite or sulphate of soda, we have seen, does not dissolve iodine. Moreover, it has no injurious action on photographic prints, even if left to dry in the interstices of the paper.

"The best method of applying peroxide of hydrogen to the prints will readily suggest itself. After they have been thoroughly well washed, so as to be cleared of all except the mearest trace of hyposulphite of soda, immerse say filty of the card size in a quart of water containing one ounce of ten-volume strength of peroxide of bydrogen, and let them soak for an hour. One ounce of this solution contains (besides the oxygen, which is a necessary constituent of the water, and which is not available) ten ounces of volume of oxyger, which it is ready to part with to the hyposulphite, and thus convert it into a sulphite or sulphate. Perhaps a less proportion than this might be sufficient for the purpose, but it will require more extended experiment than we have as yet been able to bestow on the subject to determine the approximate proportions."

Scientific Steel Pens.

These pens are manufactured upon an entirely new principle, the inventor having discarded the quill shape as being unfit for a metallic pen, and made this pen with three arches or corrugations, the two corrugations on the back acting in opposition to the forward arch or bowl of the pen, thereby rendering and keeping the points or nibs square together, which enables the pen to glide over the paper without any fear of catching. These pens are also covered with a solution which prevents them from corroding.

With this pen is connected a new ink-retaining penholder. This pen holder has been invented expressly to hold a quantity of ink near the point of the pen, and is extremely useful to the penman, when using very thin or limpid ink. This improvement is effected by a blade or tongue, which slides in the inside of the holder, and can be drawn in or out at the option of the writer. For further information, address Wm. B. Stimpson, No. 37 Nassau street, Room 8, New York.

An aerial navigation society has been organized in London for the purpose of pushing forward the interest of their science, hoping thereby to rescue it barium in solution is then precipitated by means of from ridicule and preposterous caricature. The secretary of the society regards the balloon as a fulcrum from which with comparative safety a man may learn to fly as easily as he can learn to swim with a cork by eliminating from it the excess of acids and of dis- jacket. No one can deny this statement, but the great question to be determined is, can the balloon be made serviceable for purposes of navigation?

OUR SPECIAL CORRESPONDENCE.

Trial of Breech loading Rifles for the Army. WASHINGTON, May 22d, 1866.

The SCIENTIFIC AMERICAN has for several years urged the manifest superiority of breech-loading rifles for infantry soldiers over the muzzle-loading small-arms, and the experience of the last war pretty fully demonstrated the soundness of these views. This experience having determined our military authorities to adopt breech-loaders for infantry rifles as well as for cavalry carbines, a commission was appointed last year to make a series of trials of all breech loading rifles that might be offered by their inventors for competition, in order to select the one which should prove to be best adapted to army use. The trial was made at Springfield, Mass.; some sixty inventors submitted their guns for competition, and the result was a report giving the preference to the Peabodyrifie. A second commission was then appointed, with Major General Hancock at its head, to make another trial in this city; that trial is now going on, and I made it my business yesterday to learn the manner in which it is conducted.

The commission is composed of the following named gentlemen, all officers of the United States Army:-Major Gen. Hancock, President; Brevet Major Gen. Buchanan; Brevet Brig. Gen. Hagan; Brevet Brig. Gen. Griffin; Brevet Col. Benton; Brevet Col. Porter; Brevet Lieut. Col. Owens; Brevet Lieut. Col. Parsons, Recorder.

I found all but two of these officers dressed in civilian's clothes while engaged in this duty. Major General Hancock is a stout, powerful-looking man, and impresses you as being the incarnation of force. He looks as if he would go through or over anything that might stand in his way. He is one of the born leaders of men. and is in exactly the right place. as the commander of armies. General Griffin looks like a Southerner-one of that considerable number of our West Point officers who have resisted the most subtle, seductive, and powerful temptation that ever drew a soldier from fidelity to his flag. Col. Benton is a short, thick-set, vigorous-looking officer; but the soul of the commission is Lieut. Col. Parson, the Recorder. He is a young man of light complexion, clear eye, loud voice, prompt military manners, and courteous address. The whole commission is a most perfect tribucal for the decision of the question submitted to its arbitration. With large experience and thorough understanding of the problem to be solved, with the consciousness that their award will be subjected to the intelligent and impartial criticism of all army officers, not only in this country, but throughout the civilized world, their decision, after their longcontinued and laborious trials, must be accepted as of the very highest authority.

To illustrate the number of considerations to be taken into account in making the selection. General Hagan showed me one of the guns submitted for trial, the breech of which opened with a gate swinging on a hinge. When the cock was down-the only position in which it could be when the gun was discharged-the gate was securely closed, but when the gun was cocked the gate was very easily opened. Gen. Hagan said that the consciousness of this had an unfavorable effect on the mind and nerves of the soldier, causing him to shrink in firing the weapon.

The following rules have been published for the guidance of inventors submitting their guns for trial:-

UTAI: -- PROGRAMME FOR BOARD ON BREECH-LOADING ARMS. I. Each arm will be taken apart by the inventor, or his agent, and its construction and operation fully ex-plained to the Board. At the same time a written de-scription of the arm, setting forth its special merits, pa-tent claims, etc., should be furnished for the records of the Board. of the Board.

of the Board. II. After a suitable number of arms shall have been examined, the Board will proceed to the Arsenal and test their working qualities, and for this purpose each gun will be fired by the person submitting it not less than one hundred times.

than one hundred times. III. After all the arms have been submitted to this preliminary examination and test, the board will select those deemed most suitable for the military service, and subject them to further test, in the hands of sol-diers, by firing for range, accuracy, penetration, and rapidity, and for strength and endurance by firing in-creasing charges. IV. The question of caliber will be determined by the Board after due consideration of the experiments made by this and foreign Governments on this subject. The Board, however, will yeify, by actual trial, the conclusions arrived at.

conclusions arrived at. V. Each person will state, in writing, the lowest price at which his arm will be furnished by himself, or the

rate per thousand at which he will allow the Govern-ment to make them. These proposals will be made separately on forms to be furnished on application, and will be directed, sealed, to the Recorder of the Board, and endorsed "Proposals for furnishing Breech-loading Arms," and will be opened at such time as the Board may direct.

After the hundred rounds fired by the inventor, the gun is taken by the Board, and without being cleaned, is fired first to test its strength. The powder used is fine-grained rifle powder. The gun is fired first with 65 grains of powder and 2 bullets, then with 70 grains of powder and 3 bullets, then with 75 grains of powder and 4 bullets.

It is then fired for accuracy at 200, 500, and 1,000 yards. In firing for accuracy the arm is secured in a clamp which has a sliding motion on ways to permit the recoil. The test for penetration is made by firing through a number of white-pine boards placed an inch apart, and each an inch in thickness; they are placed at a distance of thirty yards from the gun.

Among the inventors who were present to explain their guns to the Board were Governor Jackson, of Rhode Island, formerly of the Burnside Rifle Company, Dr. Maynard, of New York, and other gentlemen who had made the rifle, and especially breechloading rifles, the subject of long study and experi-ment. The only objection made by these men to The only objection made by these men to the trials was the extreme severity of the test for strength to which the guns are subjected. Governor Jackson said that the test of firing with four bullets was first adopted in examining the old muzzle-loading musket, on the ground that the soldier, in the confusion of battle, was liable to load his gun three or tour times without firing it; but as it is impossible to get more than one charge into a breechloader, he did not see the necessity of so severe a test for this style of arm. The reason assigned by the Board for this test is that cavalry carry their carbines with the muzzle down, and it is liable to become filled with mud. In reply to this, Governor Jackson says that if the muzzle is closed with mud, the barrel will burst, whatever the strength of the breech; he has tried the experiment of closing the muzzle with a cork, and the gun always bursts at the muzzle.

The inventors present seemed all to agree that no good shooting could be done by fastening the gun in a clamp; the proper way being to have a good double rest, and fire from the shoulder. I also put in the suggestion that for firing with any accuracy 1000 yards, a telescope is essential. No man can tell at this distance, by looking with the naked eye through the open sights of a rifle, whether the piece is, or is not, pointing at a barn door. In a trial for skill among rival riflemen, I approve of firing offhand and with open sights, but in testing the gun, all errors of aim should be eliminated if possible.

When among men familiar with the subject, I always raise the question of the comparative accuracy of breech, and muzzle loaders. I found the men here all to agree that a good breech-loader is even more accurate than the American target rifle. Dr. Maynard said that Cyrus Bradley, of Otsego Co., N. Y., was ready at any time to bet that with his breech-loader he could beat any muzzle-loader, the barrel of which was not heavier than his entire gun. For this accuracy Dr. Maynard insists on the condition that the cartridge shall be of the right material, and shall be properly designed and made. Then, he contends, the axis of the bullet may be made to coincide more exactly and more surely with the axis of the barrel, than by swedging through Clark's false muzzle. I am now pretty well satisfied, though not fully, of the correctness of this position, and if it is sound, there can be no doubt that breech-load. ing rifles will rapidly supersede muzzle-loaders for sporting purposes, whatever may be the decision in regard to the army. A serious drawback from the pleasure of rifle shooting is the great amount of greasy and filthy labor in cleaning and loading the gun atter every discharge. This is nearly all avoided in the breech-loader, and will be entirely avoided when inventors succeed in producing a cartridge that will effectually clean the gun at every fire. G. B.

WEIGHTS AND MEASURES.

THE METRIC SYSTEM AND ITS EQUIVALENTS. The bill passed by the House of Representatives to

and measures-now pending in the Senate-provides that the following tables shall be recognized in contracts and legal proceedings as the equivalents of the weights and measures of the metric system: Any apparent complexity of the system will disappear when it is observed that it depends upon a single unit-the meter-and that any denomination of measure can be expressed in meters, square meters or solid meters. The gram is the weight of a cube of water a hundreth of a meter on each side. For ordinary uses the words meter and gram are the only new words to be learned.

It should also be noticed that although the weights and measures are in value precisely the same as those used in Europe, the names have been so changed as to accord with the spirit of our language.

POHHHH								
Kiloliter, or stere 1,000 Hectoliter	Names. Num	METRIC DENOA			Decim eter Centi meter	Myri ameter	Metric Denomi	
1-10 1-100 1-1000	ber of	INATION					•	
1 cubic meter 1-10 of a cubic meter 10 cubic decimeters 1 cubic decimeter 1-10 of a cubic decimeters 10 cubic centimeters 1 cubic centimeter	Cubic Measure.	S AND VALUES.	MEASURES OF			10,000 meters. (1,000 meters. 32 100 meters. 39 1 meters. 39		MEASURES OF
· · · · · · · · · · · · · · · · · · ·	Dry Measure.	EQUIVALENTS IN DEN	CAF AUITY.		6-2137 miles. 0-62137 miles, or 3,280 feet a 8 feet and 1 inch. 3-7 inches. 3-37 inches. 3-937 inches. 0-3937 inches. 0-3937 inches.			OF LENGTH.
,. nces. ns.	Liquid or Wine Measure.	OMINATIONS IN USE.			-	-	inations in th se.	
Kilogram or kilo Hectogram. Dekagram. Gram. Decigram. Centigram. Milligram.	Myriagram.	Millier, or Tonneau.	Names.	METRIC 1			Metric Den	
1,000,000 100,000 100,000 10 10 10 1 1-100 1-1000 1-1000		Number of Grams.	DENOMINATIONS			minations and Va	MEASU	
00,000 1 cubic meter 2,204 01,000 1 hectollter 220 01,000 10 liters 220 100 11 deciliter 221 100 1 deciliter 221 100 1 deciliter 221 100 1 deciliter 221 100 1 deciliter 10 11 1 cubic centimeters 0 12 1.101-10 of a cubic centimeter 15 1-1000 1 cubic millimeters 0 1-1000 1 cubic millimeter 0		Weight of what qua of water at ma imum density	AND VALUES.	WEIGHTS.	1 square meters 1 square meters		MEASURES OF SURFACE.	
f eter.			ix-			·	Equivalent	
2,2046 pounds. 22046 pounds. 22.046 pounds. 3.5274 ounces. 0.5274 ounces. 1.5432 grains. 1.5432 grains. 0.01543 grains. 0.0154 grains.			Avoirdupois weight.	NOMINATIONS IN USE.		cres. quare yards- quare inches.	Use.	
	Dr store 1,000 1 cubic meter. 1 300 264-17 gallons. Hectogram or kilo 1000 1 definetres 10 10 cubic decimeters. 9 08 quarts 264-17 gallons. Hectogram. 10 10 cubic decimeters. 10 10 cubic decimeters. 10 10 cubic decimeters. 9 08 quarts. 264-17 gallons. Hectogram. 10 10 cubic centimeters. 10 cubic centimeters. 10 10 cubic centimeters.	s. Number of Libers Cubic Measure. Dry Measure. Liquid or Wine Measure. Quintain Liquid or Wine Measure. Quintain Myriagram. 1000000000000000000000000000000000000	METRIC DENOMINATIONS AND VALUES. EQUIVALENTS IN DENOMINATIONS IN USE. Miller, or Tonneau. 1,000,000 1 cuble meter. 2,2 a. Number of Liber o	METRIC DENOMINATIONS AND Values OF CALCULY. Number of the quartity. Num density.	MEASURES OF CAPACITY. METRIC DENOMINATIONS AND VALUES. METRIC DENOMINATIONS AND VALUES. EQUIVALENTS IN DENOMINATIONS IN USE. Names. Number of Grams. Number of Grams. Number of Muse	Induction Induction <thinduction< th=""> <thinduction< th=""> <thinduction< th=""></thinduction<></thinduction<></thinduction<>	10,000 meters 6-2137 miles 2-471 a 1000 meters 0-62137 miles 0-000 meters 2-471 a 1000 meters 0-3937 meles 100 meters 100 meters 100 meters 100 meters 3-937 meles 100 meters 3-937 meles 100 meters 100 meters 3-937 meles 3-937 meles 100 meters 100 meters 100 meters 3-937 meles 3-937 meles 100 meters 100 meters 1-100 of a meter 3-937 meles 0-3937 meles 100 meters 1 square meters 1-100 of a meter 0-3937 meles 0-3937 meles METHERS METHERS METHERS Number of 0-3937 meles 0-3937 meles 0-3937 meles METHERS METHERS METHERS METHERS 11000 of a meter 1-000 of a meter 0-3937 meles METHERS METHE	trre Decominations and Values. Equivalents in becominations in tise. Determinations and Values. Equivalents in tise. Performations and Values. Performations and V

It is intended to start the Great Eastern on her authorize the use of the metric system of weights second attempt to lay the Atlantic cable July 1st.

EDUCATION OF WORKINGMEN.

The grand movement now on foot, confined to no particular section of the country, for the reduction of the hours of labor, urges, among the best reasons for its success, that of giving the workingman more opportunities for mental culture. Without arguing either for or against the claim that the two hours thus proposed to be taken from each day's labor will be employed, even partially, in study, there is an obvious need for a better mental and theoretical education among our workingmen, especially mechanics. Those departments of industry are the best paid and highest valued into which enters most of the intellect-the brain labor.

The expertness necessary to guide the machinist's drill, turning chisel, or planing tool, to use the file or the cold chisel, or to wield the blacksmith's hammer, necessitates only a certain amount of practice; but above this animated machine, working under another's will, there is a position where guiding, and managing, and controlling brain exerts its wonderful power. Still further we may look and see the scientific mechanic and the inventor, one the trusted and trustworthy means of achieving works which are destined to benefit coming generations, and the other a genius who, more than diplomats or statesmen, guides and controls the destinies of nations. These grades between the laborer and the thinker are necessary and will always exist. Machinery, well called "labor-saving," will more and more infringe upon the province of the muscle user, although it may never entirely dispense with his services. It cannot, however, more than trench upon the boundaries which defend the brain user; his position is one of comparative security.

Arguing from these premises, what ought to be the object of our delvers, our laborers, our musclemen? Evidently to quality themselves to ascend another step on the ladder of improvement. Education of the reasoning faculties is the only means to that step; not book knowledge merely, but that alertness and discipline of the mental powers which is stimulated by study and maintained and strengthened by observation and practice.

Take a familiar example of the advantage of a knowledge of principles and the proper application of them to practice. A workman in a machine shop is required to cut on a shaft a thread of perhaps eight to the inch; the chart attached to all modern screw-cutting lathes gives him the gears for the spindle and the leading screw. The result is the required thread. But why? Somebody, he who planned the lathe, knew; why not he who uses it ? How easy to know! The rules of arithmetic which enables the workman to calculate his wages by the day, the week, the hour; applied to this matter, would explain all. Suppose the leading screw which guides the cutter to be of a pitch of two to the inch; if it revolves at the same rate as the shaft to be threaded. the result will be a duplicate of the leading screw. But he desires to make four threads on the shaft to each thread on the screw. It is evident, therefore, that the latter should revolve only once, while the former rotates four times. Now the way is clear. If he places upon the spindle a gear of forty teeth that on the screw must contain just four times as many, or one hundred and sixty. So with any gear first selected, the proportions must be as four to one.

Simple as is this philosophy of relative motions, thus familiarly illustrated, it is well known that many machinists have never given it a thought. And it is a shame to some mechanics that they do not care to know "the reason why," but are content to worry through their week's work and receive their week's wages without having gained one iota of additional knowledge, beyond the mechanical expertness inseparable from constant practice. No appeal to professional pride or personal ambition can be of value to such men.

To the ambitious workingmen, of whatever branch ot industry, we appeal to use their opportunities. A single half hour out of the twenty-four, devoted earnestly to the study of some department of knowledge applicable to their particular business, will result in one short year-if the mind is active to make application of the knowledge by observation and experience-in an improvement which will astonish them. They will notice it in an increasing interest in their work; what was before a distasteful drudgery becoming a pleasant employment. They will see it in an increased appreciation of their services by an intelligent employer; for nothing is more amoying to an employer, manager, or foreman, than to be compelled to watch every movement of his workmen, from the fear that the job may be retarded, injured, or ruined. They will feel it in the growing consciousness of increasing independence, in the certainty of employment in dull times, in the opportunities for advancement, and in their fitness for higher and better positions.

MONITORS IN ENGLAND.

Our English exchanges continue to discuss the monitor question at great length. The *Engineering*, Mr. Colburn's new paper, and the *Engineer*, treat the matter by correspondence, by the burin of the engraver, and by leaders. Mr. John Bourne, whom all the engineering world is well acquainted with through his works, openly advocates them, and argues in their favor, condemning in strong terms those antique ships with top lofty sides and thin armor which constitute the naval force of European nations.

It must not be inferred that monitors meet with favor on all sides. Quite the reverse. The Engineer declares that "such ships as the Dictator are unseaworthy and objectionable as cruisers in every respect. Even Americans admit the fact. We must, in short. have free board. Of what should it consist? Of vessels of moderate size, apparently of thin, tough plates of the best possible iron, say three fourths of an inch to seven-eighths of an inch from the upper edge of the armor plating up say twelve or fourteen feet;" and the editor goes on to say that this thickness of metal would not offer sufficient resistance to explode a fuseless shell, and that splinters dislodged by bullets and round shot would not do much damage to the crew if mantlets of rope or hide were suspended in-board. The Engineer also says it would appear that on the whole ships with unarmored upper works are safer than those with imperfect armorlaborious conclusion to arrive at in a leading article of a column and a-half.

"Three wise men of Gotham went to sea in a bowl; if the bowl had been stronger this song would have been longer", and that is the predicament of our British friends. Two horns of a dilemma are presented, but they are both sharp and unpleasant: Either they must abandon the monstrous ironclads they have constructed at such immense outlay, and build others on approved plans, such as the monitors, or lose their boasted supremacy on the sea in case of a naval war.

On the whole, it is inferred by the journal which claims to lead in matters of this kind, that armored ships are of no particular utility when they are fourteen or filteen teet out of water. No one familiar with the performances of our vessels would dispute this statement. We are quite well satisfied with the performance of our ironclad fleet, and the comments of the English press strengthens our confidence.

SALT AND SODA.

The *Tribune* of the 29th ult. records the fact that within the last ten days soda ash has gone up half a cent a pound, and laments that "there is not a single living, kicking, soda-ash factory in all our country." Although the *Tribune* is slightly mistaken about the existence of soda-ash factories in the United States; yet its complaint that we are dependent upon foreign countries for soda ash is well founded. The American soda ash is manufactured only incidentally or accidentally, and is so small in quantity that it does not affect the price or the consumption of the article. It is made here simply to use up materials about acid factories which otherwise might be wasted.

The present obstacle to the manufacture of soda here is the want of cheap salt; in this country salt costs eight or ten times more than in England. The other raw materials needed, sulphur, coal, and manganese, we have in great abundance, in fact, we are more favored than any other country. But there is plenty of salt in the sea, and we have plenty of places like the Jersey flats which might be used for its extraction.


Some of our readers may ask "what of it ?" and "what is soda ash to us ?" The soda ash manufacture implies more extensive manufacturing establish-

ery becoming a pleasant employment. They will see it in an increased appreciation of their services by an intelligent employer; for nothing is more amnoying to an employer, manager, or foreman, than to be

Some of our most important arts are built on soda ash. Without it, no soap, no glass, no white paper. If the supply of soda ash should be interrupted for six months, what would become of us? As we have suggested above, our salvation, would be salt. The American people cannot do any thing more profitable than to find us salt for ten cents a bushel.

HICKMAN'S IMPROVED WASHER.

The annexed engraving represents a bolt with a longitudinal slit, and a washer with two lips, one of which enters the slit in the bolt and prevents the revolution of the washer, the other being bent up against



the nut to prevent the latter from becoming loosened. The object is to prevent the loosening or loss of nuts or burrs where exposed to jar or tremulous motion, and in many places will answer a very desirable purpose. Patented May 29, 1866, through the Scientific American Patent Agency, by G. G. Hickman, Coatesville, Pa., to whom address for further information.

How American Velvet is Made.

The machinery for the manufacture of American velvet was introduced into this country by the inventor, a Mr. Holt, of Cheshire, England, and its superiority in the matter of rapidity is said to be as great as that of the modern railroads over the old stage coach system. The method is as follows:—Grooved brass rods or wires were placed under the web which forms the pile, secured by threads woven into the warp. The weaver cuts the threads by means of a knife, held in the hand, the blade of which sildes along the groove, dividing the pile into two rows of threads, thus giving a nap or pile of the depth of the rod inserted.

The manufacture, according to the patented method, is accomplished by weaving two warps or foundations, with a middle warp alternately rising into the upper and lower, being secured by two shuttles moving at once. The knile moves horizontally, in the same direction as the shuttles, and the two warps and the pile between are divided, and the naps are cut into equal lengths. Two piled fabrics—the exact counterpart of each other— are thus made at one time. The shuttles and knives are all impelled by the ordinary motions of the power loom.

The statement that 110 picks or threads are made in a minute (or nearly two every second) will give some idea of the rapidity of the manufacture. A man with a patented machine can make from fifty to sixty yards per week, while eight or ten yards would be a good week's work for the same person should he make use of the ordinary hand-loom. The saving of labor by this process over the wire-weaving method is estimated at from fifty to seventy per cent., while the fabrics are equal, and, in some respects, superior to those of ioreign make. The looms are adapted to the manufacture of piled fabrics, such as silk plush, since an article of this nature for gentlemen's caps has become very popular as a substitute for fur. Tartan, or clan velvets, are also made.—Commercial Bulletin.

STAMP YOUR RECEIPTS.—The importance of stamping receipts was recently determined in this city in a suit against a party who neglected to attach the required two-cent revenue stamp to seven receipts. The fine for such neglect is \$200 for each and every offence, and the party sued was fined \$1400. The example is worthy of remembrance.

An Extensive Salt Mine.

The New Orleans Times gives an extended account of what it considered the purest and most important natural deposit of salt in the world, located on the coast of Louisiana at Petit Anse Island. The deposit was known as early as 1698-99, out all knowledge of it appears to have been lost until after the commencement of the recent war. During that period, when the supply from other sources was cut off, the mine was discovered by residents of the interior who had resorted to the island for the purpose of procuring salt by boiling, and for two years nearly the whole of the trans-Mississippi region was supplied from that source, no less than two thousand pounds having been taken from it in three months. When the island passed into the hands of the Federal forces, the works, buildings, etc., were destroyed, but it has recently been purchased by New York capitalists, who, in developing the property, have found the salt rock from thirteen to twenty-two feet below the surface, extending over a great number of acres. Pits of over forty feet in depth have been sunk through the salt without finding any indications of reaching bottom. The salt formation is almost perfectly pure, chemical analysis showing that it contains about ninety per cent pure salt. The development of the property is being rapidly pushed. and the product has already reached two hundred thousand pounds per week, with a force of ten hands. This mine is regarded as forming a prominent part of the material resources of Louisiana.

Estimates about the Cotton Crop.

A good deal of interest is manifested in the probable amount of the cotton crop for 1866. Some writers have estimated it as high as 2,500,000 bales, but a correspondent of the Vicksburg *Journal*, who has recently visited several counties in different sections of the State, estimates the cotton crop at a fraction less than 1,500,000 bales.

A letter from Georgia, recently published, says :-"The cotton crop of 1860 was 5,000,000 bales, which brought into the Southern States \$175,000,000. Southwest Georgia produced 110,000, receiving \$3,500,000. The crop of the current year will range somewhere about 1,200,000, and south-west Georgia will yield at least 90,000 bales; hence, if cotton sommands 25 cents per pound next fall, this favored section will obtain nearly \$12,000,000, and consequently will be, by long odds, the richest district south of the Potomac. This country suffered comparatively nothing from the war; no enemy penetrated into this portion of the State; labor was uninterrupted; property was not destroyed or wasted, and a greater quantity of first-class land is now in cultivation than in 1860: and lastly, the planters are turning their attention exclusively to the production of cotton.

"In the present disordered state of Southern society, it is almost impossible to collect sufficient reliable data to ground an estimate upon, and I freely confess I am not able, by reasoning, to maintain the figures made elsewhere; but this we do know, an immense tract of our cotton-growing region is now idle, and that numbers of what were formerly most productive plantations, are now being worked with one-half of the customary force. Some of the papers say that the crops will be diminished one-third from this cause alone. Then there are three other causes operating in this direction—the scarcity of mules and horses; the scarcity of cotton seed; and the scarcity of labor."

How TO CURE A FELON.—As we often see friends suffer with these very troublesome things, we publish the following cure for them, which we have heard highly recommended:—As soon as the parts begin to swell get the tincture of lobelia, and wrap the part affected with cloth saturated thoroughly with the tincture, and the felon is dead. An old physician says he has known it to cure in scores of cases, and it never fails if applied in season.—Journal of Medicine.

PRIZE FOR AN INVENTION.—The French Government has issued a decree, published in the *Moniteur*, by which a prize of 50,000 frances, or \$10,000, is to be awarded, within the next five years, to the person who shall discover a system by which the voltaic battery can be economically applied to heating or lighting purposes.



Ancient War Implements,

MESSRS. EDITORS :-- I am not familiar with the history of the experiments and improvements in artillery, only having read somewhere, when a boy, that the first cannon was made of leather and the first balls of stone; and having a distinct opinion, during our late war, that grape out of smooth bore batteries at short range, would, upon an average, do more work than single bolts fired from rifled guns at ranges of one to five miles. But I have been under the impression that the advocates of the breech-load ing system claimed it as a modern invention. Am I right or wrong in this supposition ? There are, in the Museum of Northern Antiquites, at this place, two pieces of breech-loading ordnance, taken from a wreck in neighboring waters, which are at least-three hundred and fifty years old The guns are of wrought iron, and the workmanship is evidently that of welding one flat ring on to another, which I had also taken to be quite a modern idea. I have heard if said that there is a pretty good pattern for a Colt's revolver in an old collection in Germany, but to this I cannot vouch.

The hatchets and arrow heads of the stone period found in the north of Europe, are many of them of the same pattern as those found all over the United States; the arrow heads being of inferior, and the flint knives and spear heads being of superior workmanship to any I ever saw in America. Did the inventive powers of savages run by necessity in the same channel in different continents? or were the patterns of these instruments and the unknown art of fashioning the hardest of stones inherited by tradition from the original diverging kindred families in Asia? Does the shape of implements of hunting and of war throw any light upon the question of the first peopling of America ? From the brolze period there are in the same Museum specimens of curious spiral war trumpets cast in one piece, a work which it is said could not now be done any where but in Japan. Is this true that savages could cast metal into forms which a Yankee cannot, or is it only the innocent enthusiasim of an honest attiquary? Y.

Copenhagen, Denmark, May 5, 1866.

[In reply to our correspondent we would say that his comparison between the smooth-bore guns firing grape, and the rifled guns discharging bolts, is based upon a wrong theory. One is intended for one purpose and the other for an entirely different one. Discharges of grape, from smooth bore guns, upon bodies of men at short range, is one of the most destructive agencies of wartare. Balls, bolts, or shells are rarely used at short range, from rifled guns, unless to pierce the sides of ships or breach the walls of fortifications. The object of the rifled bore is to obtain greater range and accuracy.

Breech-.oading cannon are probably as old as any style of guns. It is difficult to assign the precise date to their use, but Benton in his "Orduance and Gunnery" says: "Among the earliest cannon are found those which were loaded at the breech instead of the muzzle. One of the earliest methods was that of having a rectangular, horizontal opening at the breech to receive a sliding chamber containing the charge, the block being held in its place by a key inserted from the top of the piece."

The Colt's revolver, or rather the principle of its operation, is by no means modern. We have heard Col. Colt, himself, acknowledge this. At the time he invented his revolving arm he did not know that 'he was reviving one of the lost arts. Subsequently, however, he obtained a specimen of rude workmanship, which we believe dated back to the sixteenth century. The b rrels or chambers in this machine were revolved by hand.

The similarity of the rude stone weapons and implements found in the north of Europe to those found on this continent, does not, in our opinion, argue a recesses, held in place by the circular plate, A, and consanguinity of races or mutual intercourse. The same necessities of men in one locality would urge them to the adoption ot similar means, to provide for those necessities, as those adopted by other tribes, opposite A, B opposite B, and so on, each fixed letter | England but crossing in her himself, we should really

however far removed; for God made of one blood all the nations that dwell upon the face of the earth. The spear, the bow, flints for arrow heads, and other articles, have been found indiscriminately among the savage tribes of all parts of the world, and in all ages.-EDS.

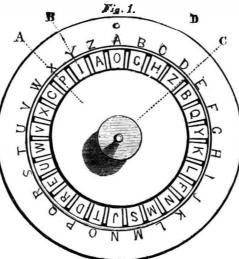
Crytography.

MESSRS. EDITORS:-In the SCIENTIFIC AMERICAN of May 5th appeared a very interesting article on cipher writing, and it struck me that a description of a little instrument I invented during the war, for producing unlimited numbers of cipher alphabets, might not prove uninteresting to the readers of your journal, especially as the Chief of the Signal Corps of the U. S. Army ordered fifty of the instruments, and for all I know, manufactured his ciphers during the war by them. They were never patented, and the Government received them at cost price.

With regard to ciphers, it will be well to remember, that owing to the constitution of our language, a given number of words will contain the same letters repeated a certain number of times, so that there is no cipher, however complicated, which, if used for any length of time, cannot be discovered, the clue being the repetition of the signs.

Besides this, a cipher cannot be produced without the effort of thought, except mechanically, and it is safe to conclude that what one mind can conceive another mind is capable of tracing out.

Having these considerations in view, during the first year of the rebellion, I set myself the task of producing a pocket apparatus which would be capable of producing ciphers perpetually without mental effort, and therefore without mental bias or sequence; thus the operator being able to produce 365 ciphers as easily as he before could make one, had no inducement to repeat the same cipher twice over; and as the little pocket disk in its operations followed no bias or rule, depending entirely on chance for its changes, the chances were very great against any discovery being made without the key in the posssion of each communicating party.



The instrument consists of a brass disk, D, about the size of the illustration (Fig. 1), upon which an alphabet was indelibly stamped in a circle. Within this circle of fixed letters there was another circle of movable ones, B, fitting into little recesses opposite each fixed letter. The movable letters are represented separate from the disk in Fig. 2.

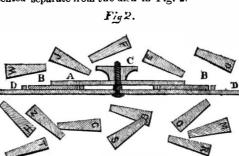


Fig. 2 represents also a section of the disk, in which D D is the disk, B B the movable letters in their the nut, C.

To illustrate the mode of using the disk: suppose the movable letters to be put into the disk-the A with a corresponding movable one opposite. We now wish to make a cipher-turn the disk over on the table, the letters will fall out with their faces downward. Now mix them up like a set of dominoes, and replace them at random in the disk; screw the cap down upon them, and the cipher is ready. Probably such an arrangement of letters as represented in Fig. 1 may be the result.

You wish to telegraph to headquarters "Early has entered Pennsylvania," it would not be necessary to use all the letters; you would use, say, EARLY HS ENTD PNSLVA. To transmit this by the disk as arranged in Fig. 1, you would use BOEMIRUBJWZ DIUMXO.

The system recommended was to form, by means of the disk, 37 ciphers, numbered 1 upward. Copies of these were to be furnished to each of the signal officers, with instructions to change every ten days. This afforded ciphers for a year-the date upon which the cipher was transmitted indicating at headquarters the arrangement or key to be consulted in translating, and vice versa-the disk being set according to the copy served as the key, and was always at hand. It any of the copies were lost, headquarters were to be at once apprised of the fact, so that a new set of ciphers might be manufactured. Thus, to produce a new cipher, the time only is required necessary to unscrew the nut, upset the movable letters, and replace them at random-the mind has no part in it; therefore, if not used too often, it will be impossible, by any rule, to find out the cipher in time to make use of it.

J. WYATT REID, Consulting Engineer. New York City, May, 24, 1866.

The European Naval Excursion.

MESSRS. EDITORS :--- If there is any thing this country should look upon with apprehension, it is the adop tion of the monitor system by England or any othe maritime rival. This subject is now being agitate in England by the most influential and scientif. bodies. Already lectures of the most exhaustiv character, accompanied by diagrams illustrative of our system, have been delivered before the Institution of Naval Architects and the Institution of Civil Engineers, before sudiences composed of the highest dignitaries of the kingdom, attracted by the serious national importance of the subject.

Mr. John Bourne, the eminent English engineer, in a lecture before these scientific bodies, was so emphatic in his condemnation of the system adopted for their ironclad fleet as to cause great consternation among those who are responsible for it, while, on the other hand, so complete were his demonstrations of the correctness of the monitor system, that the supporters of the government plans were utterly discomfitted. Indeed, so prompt, decisive, and unanswerable were Mr. Bourne's replies to the interrogatories, which the members of these bodies are permitted to ask the lecturer, that even the Chief Constructor of the Navy, Mr. E. J. Reed, one of the most accomplished naval architects in Europe, was driven to the wall. Mr. Bourne concludes his demonstration with the following curt interrogatory, "Why then have we not got monitors? And what would our mediciment be if such vessels were suddenly to confront us?"

Still further, we find that Mr. John Scott Russell, he builder of the Great Eastern, in his great work on naval architecture recently published in London, devotes much space to the discussion of the monitor system, and concludes with an endorsement fully as emphatic as Mr. Bourne's. Many others appear to have taken up and endorsed these views, for we find that for the last month, the columns of the London mechanical journa's have been, to a great extent, occupied with correspondence backing up by even new arguments, the demonstrations of Messrs. Bourne and Russell.

To make a long story short, it may be briefly stated that opinion in England on this (to them vital) subject has reached such a pass that it seems only recessary for one of our conitors to anchor safely in the Mersey, to cause John Bull to commence at once a fleet of heavy monitors.

It seems that Mr. Assistant Secretary Fox. in the fullness of his wisdom has undertaken to complete this demonstration It Mr. Fox can assign any reason, or even a pretext for not only sending a monitor to

ike to hear it. We cannot afford to have a system, purely American, which has been proved through many a hard-fought battle, and in which consists our great naval strength, actually forced upon our great maritime rival, and that, too, simply because Mr. Fox has taken into his head that nothing short of a heavily-armed monitor will answer his purpose. If Mr. Fox really thinks it necessary for him to inspect the vents and breechings of foreign ordnance, and to place his fingers in the perforations in French and English ironclad targets, and that a national vessel should be detailed for this duty, we cordially approve of the plan; but, at the same time, we must be permitted to suggest that a "double rudder" would be the most appropriate vessel, both from their extraordinary speed and great maneuvering qualities. Either the Winooski or the Eutaw, if they can be spared from the dock trials, and Potomac excursions, are well adapted for this duty.

PRO BONO PUBLICO.

Sawing Lumber.

MESSRS. EDITORS:-Having had much experience both in building and in running saw mills, having also acquired useful information upon this subject from others, I think I can justly claim to be "a practical sawyer," and I would like, for the benefit of those seeking information in relation to circular saw mills, to give some of my ideas, and in so doing take exceptions to some of those advanced by Mr. Churchill in your paper of May 12th.

We are beginning to think out here in "the virgin forests of the West," that we have better and more effective mills, and know better what is required in that line, than is known in the soft pineries and second-growth timber lands of the Eastern States; at any rate, we know that the directions to give the saw one-half inch rauge toward the carriage in 20 feet, and to give the mandrel one-eighth inch end play, although possibly beneficial under a certain condition of the saw, or perhaps in sawing a certain kind of a log, are not at all to be relied upon under innumerable other circumstances; it is frequently as neces sary to give the caw lead or - range "trom the carriage as toward it; in fact it is very desirable to be able to vary and change the lead of the saw at pleas ure. I like to have a mill constructed so that I can change and control the lead by varying the line or angle of the mandrel in relation to the carriage, so as to correct any tendency of the saw to vary from the true line either way. The provision made for this in the Martin & Ashcroff patent mills is the best and only convenient one I have seen as yet.

In using these mills I have many times in a day had occasion to make this variation, and have often done it while the saw was cutting in the log, and always with the most perfect success in correcting any difficulty in the lead of the saw (it is done by simply turning a nut upon a screw connected with the back box of the mandrel). I have also in the use of these mills found great advantage in keeping the points of the teeth in good order, and preventing the lumber from being scratched by the edge of the tooth. by using the arrangement for throwing the saw away from the log in running back; it saves the edge of the tooth next the log from being worn off unequally, and the face of the saw from being heated by the log rubbing against it.*

With regard to the one-eighth end play, it is an old idea, and is about run out, out here. If a saw commences to deviate from the true line it will be very apt to Continue to do so, (this was learned long ago in using the handsaw). The effect of allowing this deviation is to saw irregularly, and often seriously injures the saw. The right way is to have your saw cut perfectly free and on a true line, and if it commences to vary, correct it at once; have the log held firmly against the head blocks so that it cannot spring, it it has any tendency to. †

The idea that the teeth of the circular saw should have the same form as the sash saw, is, I think, a great mistake, because it is desirable in all cutting instruments to have them as keen and sharp as they will stand in use without bending or breaking, and it is found that leeth of the circular saw will stand to

*The use of Martin's & Ashcroit's patent is owned by Messra. wens, Lane, Dyer & Co, of Hamilton, Ohio, who are extensively Decaded in manufacturing them.

†A good device for this in many cases is an improved saw mill o3, patented by A. S. Petigrew, August 2, 1864.

saw

I find that the best adjustment of the saw for general purposes (have it true, of course, both edgeways and sideways) is to hold it by means of the saw guide exactly at right angles with the line of the mandrel. I swedge back and spread out the points of the teeth of the common plate saw sufficiently to make a firm, cutting edge, and also to cut perfectly free and clear the face of the saw (I do not bend the teeth sideways at all but depend upon upsetting and spreading). I keep the tooth gummed out and filed under as hooking as it will stand; this depends upon the kind of timber to be sawed; the proper line for this will be one drawn from the point of the tooth to a circle from one-half to five eighths the diameter of the saw. I have found the freest and best cutting saws (requiring the least power) to be those made with inserted teeth: the reason is obvious; the edge of a forged tooth can be drawn out much thinner and sharper and will stand a finer edge than the rolled-steel plate can be made to.* An objection to these saws is a danger that the teeth may get loose and fly out, yet a great many of this kind are in use with, perhaps, as few accidents as from the use of ordinary machinery. I hope the importance of the saw mill interests will excuse the length of this article, and hold myself ready to verify the correctness of it by practical tests if necessary. WM. RICHIE.

Thorntown, Ind., 1866.

*Saws of this kind are manufactured by Messrs, Spalding & Brothers of Chicago, by the American Saw Company of New York, by Woodrough, McParin & Co., Cincinnati, Ohio, and probably by other saw manufacturers.

NEW PUBLICATIONS.

A MANUAL OF BLOW-PIPE ANALYSIS AND DETERMINA-TIVE MINERALOGY, FIFTH EDITION. Wm. Elder-herst, T. Ellwood Zell, Philadelphia, 1866.

This book is used as a text book in several of the colleges, and is the best book on the subject extant, at least in the English language. It will prove of great utility to chemists, miners, and mineralogists.

The blow pipe is an instrument easy to use for ordinary purposes and enables one to determine in the readlest manner the character of minerals. highest skill in its use, however, requires great study and labor, and perhaps genius. Platner, who might be named the Paganini among blow pipers, could do about as much with a shilling blow-pipe as crdinary chemists with all their costly apparatus and chemicals.

The price of this book is \$2,50 and in this city may be obtained of D. Van Nostrand, 192 Broadway. DIFFERENTIAL CALCULUS .- With Unusual and Particular Analyses of its Elementary Principles, and Copious Illustration of its Practical Application. By D. John Spare.

We have received the above work from Messrs. Bradley, Dayton & Co., Boston. We do not doubt

that it is a valuable mathematical work, but we would thank the publishers who send us books to be noticed, to forward them at their own expense, and not charge us for the privilege of noticing them.

THE IRON MANUFACTURER'S GUIDE .- This is the title of a volume of over 800 pages, royal octavo, compiled by J. P. Lesley, Secretary of the American Iron Association, under whose authority the work is issued. Two hundred and sixty-two pages are devoted to a full history of all the anthracite and charcoal furnaces, bloomeries, forges, and rolling mills in the United States, making it highly valuable as a book of reference to the manufacturer, dealer, and capitalist. The remainder of the volume treats of iron as a chemical element, an ore, and a manufactured article. It will be seen that the geologist, the mineralogist, the miner, and the manufacturer, have each somewhat of interest in the work. It is evidently a book of practical utility as well as of theoretical interest. Published by John Wiley, New York.

COAL, IRON, AND OIL.-This is the unpretending title of a work just published by Benjamin Bannan, editor and proprietor of the Miner's Journal, Potts ville, Pa. The book is compiled and edited by himself and S. H. Daddow, mining engineer, and is the most practical and exhaustive treatise on the subject that has come under our observation. The theories explaining the formation of coal and the generation of petroleum are somewhat novel, but appear to be based upon careful observation and analogy. We cannot but agree with the evident belief of the at that heat.

be much more hooking and pointed than the sash authors of this treatise, that the formation of petroleum, if not of coal, is not altogether and wholly an event of the past, but that the process is still going on, although perhaps not so rapidly as formerly.

The description of the great coal and oil basins of this country will be found valuable and interesting to the business man and general reader, while the statistics and information relative to these two great natural products, will arrest the attention. of the practical man and the scholar. The manufacture of iron from the ore is treated in an eminently practical manner, making the work one of great value to mechanics and manufacturers. We shall take occasion to refer again to this treatise when time and space permit.

The volume is one of eight hundred pages and contains over two hundred engravings with numerous tables. It is a most valuable work, and one that deserves to be read by all intelligent men.

Report on the Cattle Plague.

The possible introduction of this dreadful scourge into our country cannot be contemplated without causing much uneasiness, when the fact is borne in mind that in England the plague has swept off sixtyfive thousand cattle, valued at \$4,500,000. A commission was appointed by the British Government to consider this subject, and the result has been any thing but conclusive. There has been a great deal of confusion about remedies, and medical treatment has been of no avail. It is, however, made clear by evidence that the proportion of recoveries is very largely increased "by judicious feeding with soft mashes of digestible food." Under this treatment, out of 503 cases, 191, or nearly 38 per cent, recovered. It is remarkable, moreover, that dividing these beasts into two groups, according as they belonged to large or small stocks, in the former 22 per cent, while in the latter 62 per cent, recovered. The explanation offered is that in smaller stocks fewer beasts are ill at once, there is less concentration of the poison, less crowding, and, not least, better nursing. An analysis of another group of 813 cases indicates still more conclusively the influence of feed-Among cottagers' cattle, generally fed on ing. mashed 100d, the recoveries were 73 per cent; in large stocks, where dry food was often given during convalesence, the recoveries were 57 per cent; with mixed food of mashes and hay they were 22 per cent; while among cattle fed entirely with dry food, and treated medically with drugs, the recoveries were but 13 per cent. The number of cases is too small for us to depend on these averages; but they are sufficient to establish the general fact. We may take it as ascertained that "powerful drugs of all kinds greatly highten the mortality of the Cattle Plague. . . . Perfect cleanliness, ample ventilation, constant disinfection of the air and discharges by tar acids, and the most careful feeding with soft mashes of the most digestible food-such, and such only, are the measures which our present experience sanctions for the treatment of the disease." Such a conclusion is quite in accordance with the congested state of the stomach which has been observed after death, and the commissioners believe that a similar restriction as to diet formed the most important part of the cure.

Storage of Gun-cotton.

Gun-cotton is now made into ropes for storage, and kept under water. When an order is received at the manufactory, a few hours suffice to send the cotton on its way. It has been found that by making the ropes with many air channels through the mass, the cotton explodes almost instantaneously. and is as violent in action as the strongest fulmi. nates. Charges for guns are now made into two parts; an exterior composed of cotton of loose texture, the ignition of which starts the ball), and an interior of denser material, which supplies the gas necessary to keep up the constantly accelerating speed of the ball. The result is great gain in initial velocity. Compared with powder in an Enfield rifle the cotton gave a trajectory having an incurvation of $3\frac{1}{3}$ inches, the powder $3\frac{3}{3}$ inches in the first 100 yards.

SLATES .- The test of a superior slate is its ability to remain unbroken, after being made red hot in a furnace, and suddenly immersed in cold water, while

NEW INVENTIONS.

The following are some of the most prominent of the patents issued on the 29th irst., with the names of the patentees :--

FORCE PUMP.-J. H. A. GERICKE, New Orleans L1.-This is a force pump operating on the principle of a turbine wheel, designed for raising great bodies of wa er in short periods of time, as when draining low lands, pumping water out of ships, numes, and other low places.

STEAM BOILER.—A. J. SMITH, Greenville, Ohto.—This is a boller in which the steam is formed in small quantities as required. It consists in combining a perforated interior boiler and induction water pipes with each other and with the outer boiler

SWIVEL SHACKLE.—T B. ROCHE, Folsom, Cal.—This shackle possesses many advantages over the ordinary swivel blocks—being much cheaper, works better, and the rope cannot possibly be twisted.

SELF-SEALING FRUIT CAN.-J. R. and N. E. LUPTON, Stafford, O.-By means of this invention fruit can be sealed air-tight by an improved stopper, so that the fruit can be kept sound and sweet for any length of time, and the stopper can be removed without injuring it.

LAMP-LIGHTER'S TORCH -- C. D. WALTERS and JOHN WILSON, Harrisburgh, Pa.--This is a convenient apparatus forlamp-lighters' use; and consists of a torch formed by combining a lamp, a system of wrenches, and a match box with each other and with a handle.

ROLLS FOR WASHING AND WRINGING MACHINES.—S. F EMERSON, Seville, Ohio.—This invention consists of a hollow slotted cylinder of wood, on which the roller is made, the rubber being recured to the cylinder by wedges, bands, and ferrules, so that the rolls may be removed from, and attached to, the shaft of the machine when required.

LOWERING SHIPS' BOATS.—SAMUEL BROWN AND LEON LEVEL, San Francisco, Cal.—This invention is to provide a means whereby both the hauling parts of the tackles may be junder the control of one person instead of two, as heretofore, and in such a manner that a friction brake may be employed to lower the boat fast or slow.

STEAM TRAF.-WM. FUZZARD, Chelsea, Mass.-This device consists in the arrangement of a buoyant stopper made of cork and placed in the exhaust chamber, which is provided with a suitable seat at its bottom, so that who steam passes into the exhaust chamber the buoyant stopper is depressed on its seat by its own gravity assisted by the pressure of the steam, but if water accumulates in the exhaust chamber, the buoyant stopper begins to float, and the water has a chance to escape.

SEWING MACHINE.—ALBIN WARTH, Stapleton, N. Y.—This sewing machine, by a single change in the mechanism, can be adapted so as to produce the loop or the chain stitch.

CUT-OFF FOR RAIN-WATER PIPES.—L. W. DOTY, Aurora, III.—This invention consists in the construction of a box of metal or other suitable material, with a partition extending up for a certain distance from the base, at the top of which there is pivoted or hinged a swinging gate, so arranged in recard to an induction pipe opening into the top of the box that the water entering the box may be thrown into either of two eduction pipes emanating from the bottom of the said box, and thus the water may be directed into different receptacles.

TURNING BOILER FLANGES.—EDWARD PAYE, New York City.— This invention consists in the use of a series of hammers in combination with cames or other suitable mechanism by which a reciprocating motion can be imparted to them, and with a suitable device for supporting the flue sheet in the required positions to that by a succession of blows of the hammer the flange of the flue sheet is turned with little trouble and in a comparatively short time.

ATMOSPHERIC GOVERNOR.—BENJAMIN MACKERLEY, Paint, Ohio.— This govenor by the compression of the atmospheric air in a cylinder or suitable receiver, a brake is applied, and by these means the speed of a motor of any desired description, but particularly such driven by animal power, can be regulated with the greatest care and accuracy.

COMBINED SCREW WRENCH AND HAMMER.-L. S. and E. G. HOYT, Croton Falls, N. Y.-This is an arrangement of a stationary and a hinged adjustable spring jaw on one end of a handle, to the other end of which a hammer is rigidly attached, so that a tool is obtained which serves the double purpose of a hammer and a screw wrench, and is cheap and very convenient.

CYLINDER BRUSH.—SILAS STUART, Ster"ing, Mass.—This brush relates to tha: class used in lathes for polishing metals; it consists in forming the holder for the bristles in sections but so that when joined together the bristles will present an unbrokon periphery, while a brush of any desired lengto may be tormed by simply using more or less of the said holder sections.

WATER INDICATOR.—GEORGE LUTZ, of Lancaster, Ohio.—This invention is to simplify the construction and arrangement of the parts of a water indicator for steam boilers, to render it more effective in operation.

SKIRT SUPPORTER --WILLIAM BACHELLER, West Newbury, Mass.--This skirt supporter is worn around the waist just above the hips over which the skirts are placed and so supported as to be free from the hips, and so as to accommodate itself to their movement when the person wearing it is walking.

STRETCHING AND TACKING CARPETS.—F. M. OSBORN, Dover Plains N. Y.—This is a novel combination of a carpet stretcher and a hammer for driving the tacks; they are so arranged with regard to each other and operated by a common lever handle, that when the carpet has been stretched the hammer will be brought down with sufficient force to drive the tack through the carpet into the floor.

SCREW-CUTTING MACHINE.—A. B. SIMONDS, Youngstown, Ohio.— By the combination and arrangement of the different parts of this machine, screws may be cut accurately and of any required length without changing gages or stopping it.

LEATHER DRESSING MACHINE.—TYLER C. LORD, Portland, Oregon —This invention relates principally to an adjustable table far scour ing, finishing, and doing general table-work in dressing leather, to gether with other machinery, to be used for similar purposes, in con nection with such table. FRUIT GATHERER.-ELIZA H. NEWCOMB, New York City.-By the construction and arrangement of the several parts of this gatherer the operator is enabled to produce a shearcut by the resistance only of the stem of the fruit usion withdrawing the gatherer, thereby avoiding the necessity of great exertion on the part of the operator.

BEER PITCHER --W. P. AYRES, Nashua, 'N.H.-This invention conslsts in constructing a pitcher, or other vessel into which brewed liquors are drawn from the cask, with a par ition plate dividing off a chamber in front of the spout, and in placing transversely across this chamber as well as across the main portion of the pitcher, per forated plates which serve as strainers or condensers, whereby the liquid may be poured out clear of toam; the pitcher is also providea with a tunnel-like mouth for the better guidance of the liquor into the pitcher.

CHURN POWER.—DAVID J. KNAPP, Fallsburgh, N. Y.—This is a means for operating churns with rising and falling dashers; it con sists of a train of wheels having a spring for a motor, driving a pitman passing through a guide and connected with the dasher rods.

SHAFT COUPLING.—GEORGE L. BARRON, Bethlehem, 1²a.—This is a shaft coupling, simple and easy of adjustment, which will hold the shaft securely coupled. It combines a shell, key, and set screws with the ends of the shaft to be coupled.

WEIGHING SCALES.—JACOB KING, Fort Wayne, Ind.—This invention consists in pivoting the scale pan to the short arm of a curved lever, the long arm of which is weighted. The lever is pivoted to the scale frame by a knife-edged pivotin; pin, the latter also operates the index finger.

WATER COOLER.-J. M. BAIRD, Wheeling, West Va.-This invention consists of a tank with a cone-shaped bottom, set vertically in the ground a few feet below the surface. Its top is connected with a water pipe, and the apex of the cone-shaped bottom with the discharge pipe of the hydrant.

HORSE HAY FORK -T. H. ARNOLD, Troy, Pa.-This invention consists of bars, levers, and hooks or prongs, so arranged as to take nearly a vertical position when thrust into the hay, which may then be opened into;the form of a harpoon to lift the hay, and which may be again closed to drop the hay where required.

TRACE BUCKLE.—ADAM HAGNY, Keokuk, Iowa.—This is a doubletongued trace buckle, so constructed that the irace itself may keep both tongues clessed, and thetwo tongues may divide the draft strain of the race.

GRAIN CLEANER.—JOHN STEVENSON, Lionville, Ind., and JOHN J. CRIDER, Greenfield, Ind —This invention consists in so constructing the acreen that by its revolution the grain can be thoroughly cleaned from cockle, cheat grass, etc., which seed find their way through the meshes of the screen.

HAY LOADER.—CHAS. GIBBS, Pittsfield, Vt.—This invention consists of a hay loader or fork pivoted to the side of the wagon frame, and so arranged with ropes, pulleys, levers, ratchet wheel and paw₁ that, by the advance of the wagon the hay will be raised from the ground and depo lted on the wagon.

REAPER-SPECIA GILLAN, New York City.—This improvement consists in dividing an ordinary sickle or cutter into the two sections, one working outside of the other, and each having a cutting front distinct and separate from the other, so that the weight of the sickle is divided, and then driving the different cutters or sections by different cranks placed a tright angles to each other, so that the cutting labor is also diviced—one crank being at its dead point when the other is at the center of its stroke.

STEAM BATHING AFPARATUS.—J. YOUNG, M. D., Williamsburgh, N.Y.—This invention relates to an apparatus which enables persons to take a steam bath in their room without requiring a cumbersome mechanism, steam being generated in an ordinary tea kettle or any other suitable vessel, and injected into an annular chamber, which is placed under the chair occupied by the patient, said chair being situated within a light frame of wire or other suitable material, on which a sheet is hung so as to concentra e the steam escaping from the annular chamber on the body of the patient.



W. G., of Pa.—We thank you for your suggestion in regard to the proposed bill for taxing inventors. Remonstrances signed by inventors will do good—but inasmuch as they are much scattered as to locality it will not be easy to procure their signatures. We advise them to write letters of remonstrance to their U. S. Senators.

S. P. C., of N. Y.-Salt, heated with coal in a gas retort to a dull-red heat for five or six hours, is volatilized to the extent of about 60 per cent.

A. R. C., of S. C.—We are not acquainted with any machine tor pressing Sea Island cotton in round bales, though we do not doubt that cotton presses can be modified to meet you_r wishes.

H. H., of Ohio.—You did not sign your name to your letter, therefore, we are unable to address you by mail. We prefer to give opinions respecting the novelty of inventions by mail, as such questions are not usually of general interest.

W. H., of Ill.—Your communication in regard to perpetual motion is received, but inasmuch as it does not contain any thing useful we decline to putlish it. We say to you candidly that you are hunting a needle in the hay mow, and all your time and money will be wasted, and you will be a disappointed ad venturer. We have said the same thing before hundreds of times E. T., of Ohio.—We are not aware that any reward is

offered for the discovery of the principle of the Giffard's Infector T. C. K., of Pa.—The boiler you describe, if properly set and having a good draft, ought to be sufficient to drive your engine. Much depends, however, on the construction of the boiler as to dre surface.

W. H. S., of N. J.—Many persons who are ignorant of the practical working of patented inventions, will insist that not one in a hundred is worth a farthing. There are thousands of inventors who are successfully engaged in the manufacture o their improvements, and the records of the Patent Office show that the sale and assignment of patents are very numerous.

H. H., of La.—Otis Tuits, of Boston, has secured patents for vertical railways or elevators for hotels. They are used in some of our largest hotels.

H. G. B., of N. Y.-We know of no better way to start rusty nuts than to put a few drops of kerosene in the end of the bolts, so that it will penetrate the threads, and the screw will immediately loosen.

J. H. P., of Ill.—The question you ask involves a complicated mathematical problem, and would require a good deal of time to prepare it.

T. P., Jr., of Me.—Byrnes's statement is as nearly correct as can be. Our correspondent must recollect that if the facts do not square with his theory, it is not seldom that a wide difference is detected between theory and practice. For all practical purposes the indicator card will exhibit the amount of friction in the steam engine.

A. G. C., of Ill.—The present issue of our paper contains a communication on filing saws, which, we think, has some good points. We have heretofore published considerable on this subject and can do no more than to refer our correspondent to our columns. We know of no better manual on the subject, than the one reterred to by you. Your ideas on manuals for me chantes are sound and sensible. Next to personal instruction and practice, a plainly written manual by a practical man, is the best means of correcting false notions and reform ng bad habits, These books cannot be too plainly written. Scientific verblage_q for the use of mechanics generally, necessitates a glossary.

Sub. of Pa.—Crude petroleum is utterly unfit for an unquent, and no preparation from it has yet been made that did not contain substances and elements very injurious to the har.
A. B., of Md.—Queen Anno's "pocket-plece" is about twenty-five feet long and carries a ball (spherical.) of only eighteen pounds. We do not know the diameter at the breech, but from the style of guns made when this was cast, and the weight of the ball, it cannot be three teet. We have many guns much larger every way except in length. This nation has the largest guns in use in the world. There can be no question on this point.
F. B., of Pa.—Undoubtedly sufficient light for reading

F. B., of Pa.—Undoubtedly sufficient light for reading or observing objects could be concentrated from phosphorio vegetation, insects, etc., but *cui bono?* The cost of apparatus would be more than the benefit gained. The glgaulic glowworm of the torrid zone is sometimes inclosed in a glass bottle and made todo duty as a lantern, and the sugar bugs, it is said, will light up a case field at night so that a person can read.

A most extraordinary occurrence took place along the line of the Nashville and Decatur Railroad, between Columbia and Pulaski, lately, during a thunder storm. A full mile of the telegraph wires were melted, and divided over that whole distance into small fragments, irregular in shape, and many of them no longer than a buck shot or a small rifle ball. The fragments found along the whole distance, would not, if put together consecutively, make more than thurty feet in length. The glass insulators were bursted, and the poles shivered into fragments.

THE most curious work at present going forward in Paris is the leveling the hill of the Trocadero, on the right bank of the Seine, opposite the bridge of Jena. One-tourth of the work is already completed. The ground is mined, and four mines are fired simultaneously by means of an electric battery. A surface of more than two acres is raised by each explosion, and wagons are ready on a temporary railway to carry away the earth thus loosened.

THE Lansingburg (N. Y.) Gas Works has recently made some interesting experiments in the manufacture of gas from peat taken from a bed in this State. The peat used was air-dried without pressing, and then thrown into the retort. The gas was pronounced to be in every way equal to that made from the best coal. It gave a clear, white, and strong light, and stood the chemical tests well.

NEARLY twenty-five hundred pounds of wax are now required yearly in scaling patents for inventions in Great Britain. This relic of barbarism is about the size of a large Dutch turnip and, is suspended to the parchment by a stout silk cord, and boxed in a tin case.

THE Richmond *Republic* urges, as a practical measure of reconstruction, that the people of the South bend their energies to restore the waste places of the land, to build up agriculture, manufactures and commerce, and to unite themselves by railroads with all parts of the country.

PROFESSOR AGASSIZ, in a recent letter, reports the discovery of 1,400 new species of fish and animals, a number far greater than he had any reason to expect.

Portable Boring Machine.

It is not many years since it was the custom. in nearly all the machine shops in the country, to put on their large wheels, pulleys, etc., with four, six, eight, and sometimes twelve keys; and it is no small jobas the writer knows from actual experience-to cut the key seats in a cog wheel eight or ten feet in diameter, stake it on the shaft true, and fit the keys. And this mode of doing work prevails to a great extent at the present time, not because this is considered the proper way to do work, but because proprietors of small shops cannot afford to put up a

lathe of sufficient capacity to do this kind of work, as it would involve an outlay of from three to six thousand dollars, and then perhaps they would not have work enough to keep it going one-fourth of the time.

The machine here illustrated is designed to meet the wants of all, as it can be used with advantage and profit in both large and small establishments: it frequently happens, in large shops, that they make large fly wheels, spiders for cog wheels, or propellers, that would require a great deal of time and labor to move them into the machine shop and set them on a boring mill. In cases of this kind this machine can be taken to the work: and, if not convenient to power, can be run with small portable engine or man power.

One of these machines has been in use some time in a shop where they have a horizontal boring lathe, and it is used at all times in preference to the lathe, doing about double the work the lathe can do; the great advantage being in setting the machine ready for work. not requiring one-fourth the time that it takes to set the work on a horizontal lathe.

The engraving fully explains the construction and working of the machine. The base plate or ring, A, in Fig. 1, is turned-top, bottom, and edge-true with the spindle or boring bar, BBB, and has the

legs, C, and box, D, cast on it to suppert the other parts of the machine. The feed is worked by the eccentric, E, and bell crank, F, having a slot so as to adjust the feed to the work; by throwing the small pawl, G, over, it will feed down or up. The pulley, H, is put on with set screw, so as to be changed for different size of hole. For boring deep holes the guide bar, I, is bolted on the under side of the wheel to be bored, so as to steady the bar. For boring large holes a cutter head is put on the spindle.

By using a differential pulley block to elevate the machine while changing the work, it makes a most simple, efficient, and neat arrangement for boring.

A patent is pending through the Scientific Ameri can Patent Agency. For further information or machines, address Allison & Bannan, Franklin Iron Works, Port Carbon, Pa.

SPECIAL NOTICES.

Luther C. White, of Waterbury, Conn., has petitioned for the extension of a patent granted to him on the 7th day of Sept., 1852, for an improvement in the method of making lamp tops, rivets, etc. The petition will be heard on the 20th of August next. Joseph Guild has made an application for the ex-

tension of his patent for an improvement in mortising machines, granted to him Nov. 30, 1852. The petition is to be heard on the 12th day of November next.

A Royal Locksmith.

A collector of artistic curiosities was recently exploring the store of a dealer in old iron, in the Rue de Meaux, at Petite Villette, France, when he remarked an elegant little lock, covered with rust, but bearing the inscription, Lud. XVI. me fecit, and which he

Bottled Caloric

"Never despair," says Professor Jeannet, of Bordeaux; "your coal fields may fail, but acetate of soda will at any rate prevent your noble race from perishing during that gloomy British winter." This substance affords, in fact, says the Professor, a means of "storing up the solar heat." Its peculiarity is, that while it crystallizes when exposed, in solution, to a very slight degree of cold, it will cool without crystallizing if placed in a closed vessel. Cooling thus, it retains the greater part of the caloric which it had absorbed while being melted; and this caloric is

given off the moment the

bottle is uncorked or the

jar uncovered. M. Jeannet

has proved it. "One kilo-

gramme of acetate, melted

and then cooled down in a

closed vessel to the freez-

ing point of water, disen-

gages, when crystallization

is induced by uncorking,

heat enough to melt 300

grammes of ice, or to raise

300 grammes of water

from the freezing point to 79° centigr." Swift was

not so very wild after all,

then. Sunbeams from cu-

 $\mathbf{cumbers} \ \mathbf{would} \ \mathbf{scarcely} \ \mathbf{be}$

stranger than solar heat

from bottles duly placed

"in a glass frame that the sun's rays may be concen-trated upon them." Well

may the Union Medicale

call the path woich M.

Jeannet has struck out "a

seemingly fantastic one."

Still it clearly hopes for

great results from the dis-

covery, and seems to look

forward to the time when

there will be a brisk trade

between England and the

south of France in "bot-

tled caloric," and when

the Englishman, graduat-

ing his hospitality (as M.

Kervigan tells us he does

already in the matter of

drinks) according to the

quality of his guest, will,

for an inferior, simply un-cork a few bottles of the

watery sunshine of his native island,—treat an equal to the strong but


coarse caloric of Bengal-

but if he has a lord at his table, will send down to

his "heat cellar" for some

of the "meilleur cru of

the cote rotie "-warm but



ALLISON & BANNAN'S PORTABLE BORING MACHINE.

since sold it for two thousand four hundred francs at | full of bouquet. Nous verrons. Any how, it is kind a large curiosity shop in the Faubourg St. Germain, of which sum he immediately carried one thousand two hundred francs to the petty dealer in the Rue de sible loss of our coal fields.-Pall Mall Gazette. Meaux.

Louis XVI. was, it is said, a very skillful amateur blacksmith. He was much ridiculed by the fashionable people of his time for soiling his hands with menial labor. But he did many things more toolish, and if he had attended more to his shop and his fellow crattsmen, the guillotine would not have been invented, and he would have been buried with his head still on his shoulders.

A HINT TO SMOKERS.-M. Melsens, a French chemist, has found that tobaccocs from various countries contain nicotine in very different proportions. In tobacco from some parts of France there is 7.96 per cent of nicotine; while Havana tobacco contains only 2 per cent. He proposes to smokers a way of preserving them from the effects of the alkaloid, by putting into the tube of the pipe or cigar holder a little ball of cotton, impregnated with citric and tannic acids. As the smoke passes through the cotton, it will deposit the nicotine therein, in the shape of the tanuate and citrate,

of M. Jeannet to try to console us under such a visitation as that which Mr. Jevons predicts, in the pos-

HUMORS OF BUSINESS.

Newspaper offices are frequently visited by very amusing letters, and though to many minds the details of our own office may appear as chiefly made up of dry facts and figures, we are, nevertheless, often relieved by the receipt of humorous correspondence. Thus, for example, we have now before us a letter from a patentee who wishes an illustration of his machine to appear in our columns. In a note to our artist he says very quaintly, "If you please, you may represent the driver with broad shoulders, bilious temperament, prominent Grecian nose, heavy moustache, short hair, full whiskers, trimmed short, broad brimmed hat turned up at the sides."

Another correspondent, with a view to secure special attention to a very modest request, with an air somewhat serio-comic, says of himself, "On week-days I am farmer, glazier, and homeopathic physician, and on Sunday I am a preacher of the blessed Gospel." A useful man, most certainly.



MONN & COMPANY, Editors & Proprietors

PUBLISHED WEEKLY AT NO. 37 PARK ROW (PARK BUILDING), NEW YORK

O. D. MUNN, S. H. WALES, A. E. BEACH.

Messra, Sampson Low, Son & Co., Booksellers, 47 Ludgate:Hill London, England, are the Agents to receive European subscriptions for advertisements for the Scientific Augenian. Orders sent or them will be promptly attended to. "The American News Company," Agents, 121 Nassau str New York.

are American and Mexican News Company, Mexico, are Agent Fr the SCIENTIFIC AMBRICAN. ag- Messrs. Trübner & Co., 60 Paternoster Row. London, are also Agents for the Scientific American.

VOL. XIV., No. 24. [NEW SERIES.]. Twenty-first Year.

NEW YORK, SATURDAY, JUNE 9, 1866.

Contents:

(Illustrations are indicated by an asterisk

COAL AND A SUBSTITUTE.

In our last issue we referred to the subject of the anticipated exhaustion of the coal beds of Great Britain as having engaged the attention of Parliament, through the agency of such eminently practical men as John Stuart Mill and Mr. Gladstone. That there is some reason for the anxiety manifested by these gentlemen, at least so far as coal is concerned, there can be no doubt, but we do not subscribe to the opinion that, with the last tun of coal, goes the welfare of the toiling millions of England. Coal, either bituminous or anthracite, is not a condensed form of carbon. It is bulky, and in combustion leaves a large residuum of no value at all as a fuel. Already, even in this country, where the supply is apparently inexhaustible, invention is busy to provide a substitute for coal, or rather to procure a better and less bulky article of fuel. Of course the growth of our forests cannot be depended upon, as wood is more valuable for other purposes, and its bulky nature, even if it could outlast a hundred generations, would prevent it from ever superseding the fossil fuel now so generally used.

But there is another substance more generally diffused in all countries than either wood or coal, and one which is being continually formed. This is peat, which in some respects has qualities as a fuel far in advance of coal. It is now being manufactured by disintegration and compression, and put in use for stationary and locomotive engines. For many years it has been used in its crude state for domestic purposes in this country, and in Ireland it is the common fuel. The "bogs of Ireland" are immense receptacles or reservoirs of this substance-the debris ot dead vegetation-and in Wales and many portions of England it abounds. It is not less common in this country, and since coal has ruled so high, attention nas been turned to this substantial in plentiful and so easily obtained. It is said to give, weight for weight, a much greater heat than coal, and for foundery and smelting purposes, is superior, as being entirely free from sulphur.

The bogs, or meadows containing peat, are in many localities continually encroaching upon the firmer land. The movement of the immense masses of decayed vegetation in morasses between hills or on the slopes of mountain ranges, is analagous to that of the glacier-imperceptible but sure and certain. There are cases in England, in Scotland, and even in this country, where the bogs have pushed their struction to opposing objects." boundaries, year by year, until large tracts of valuable

farm lands have been overwhelmed and ruined. Here, then, are inexhaustible mines equal to those of coal, and having the advantage of being on the surface and easily wrought.

But the experiments in working petroleum as fuel have not yet proved failures. There is but little doubt but this substance will be made to occupy an important position in the economy of domestic and manufacturing enterprise, so soon as its production in quantity sufficient will reduce its cost to a figure which will authorize its employment as a fuel.

Common pitch, from which the spirit of turpentine is distilled, has been tried in a pulverized state by a Russian naturalist, and is now being tested by the Russian Admiralty as a fuel for generating steam in the boilers of steam frigates. The result thus far, has been, report says, eminently satisfactory.

A French chemist claims to have realized the fable of bottling up sunlight by means of acetate of soda. He claims that by evaporation, after being confined, this substance will give out a strong heat. If he is successful our English friends of this generation may be able to carry in their pockets portable stoves for warming the outer man as many now carry stomach warmers.

Seriously, however, we cannot suppose that a diminution of the fuel now used can occur to such an extent as to threaten the prosperity of a great manufacturing nation without bringing with it a discovery which shall at least make good the loss.

BREECH-LOADING BIFLES FOR SPORTSMEN.

By reference to our Washington correspondence, it will be seen that at least one man is ready to bet that, with his breech-loading rifle, he can surpass in accuracy any muzzle-loader that can be producedproving pretty conclusively that in the one thing needful-accuracy-breech-loading rifles have at last reached a point of excellence equal to that of muzzleloaders. As they are greatly superior to muzzleloading guns in convenience, ease, and rapidity of loading, and as they obviate the necessity of carrying into the woods a variety of apparatus-ramrod, powder horn, charger, percussion caps, and in the case of false-muzzle guns, mallet and driver-they will now, no doubt, be generally adopted for sporting purposes.

A very general defect in breech-loading rifles, made up to the present time, has been a want of sufficient weight in the barrel. For army purposes it is manitestly extremely desirable to have the arms of infantry soldiers made just as light as possible, the man being required to carry on foot a load of other things; but for any considerable range this lightness can be obtained only at the expense of accuracy. There is no use in offering to sportsmen a gun, however excellent in all other qualities, that is not absolutely perfect in accuracy. If there is anything which he regards with intolerable abhorrence it is a rifle that will not carry the bullet where it is pointed.

A very light rifle is peculiarly objectionable for those long ranges which are now in universal vogue. For those ranges it is necessary to have heavy elongated bullets and large charges of powder, producing a recoil which throws a light rifle out of position, and utterly destroys all accuracy of fire. The extent of the range is also diminished by lightness of the barrel. It was formerly supposed that one-half of the force of the charge was expended on the shot and the other half upon the gun, but Professor Treadwell has demonstrated that the portion of the force expended on each is in proportion to the distance which each is moved while the force is acting upon it—that is, during the passage of the shot along the barrel. This proposition was overlooked by a writer so well informed as Professor Silliman, and so recently as 1858. In his "First Principles of Philosophy," page 22, he says, "By the principle that action and reaction are equal (27), we know that when a musket is discharged the force of the explosion reacts upon the musket with the same intensity as it projects the ball. According to the principles of momentum, the weight of the gun, multiplied by the velocity of the recoil, must be equal to the weight of the ball, multiplied by the velocity of its projection, yet the recoil of the gun is received by the sportsman with perfect impunity, while the moving ball deals death or de-

Protessor Treadwell's proposition results from the any reward ?

first principles of mechanics. Work is measured by the amount of the force and the distance through which it acts, regardless of time. It is somewhat surprising, therefore, that the proposition has been so generally overlooked.

The fatal want of accuracy, and the diminished range of very light guns, may be well worthy of consideration by our ordnance officers in determining the weight of our army rifles.

EDUCATING OTHER NATIONS.

Quite enough has been done, we think, in the improvement of other nations by our example alone, in originating, experimenting, and carrying to completion radical and valuable improvements in every department of mechanics, without carrying our schools to their doors and furnishing them with instructors gratuitously. Of course it cannot be expected that any national improvement, the operation of which must be open to the inspection of foreigners as well as our own people, can be kept a secret, but it is not necessary for the government to spend hundreds of thousands for the purpose of combating foreign prejudice and compelling a recognition of our superiority, when, if successful, the result will be merely to enable other nations to equal us, and thus relatively reduce our position.

The proposition of sending the Miantonomoh to Europe, in charge of Assistant Secretary Fox, ostensibly on a visit of ceremony to the Czar Alexander, but really to exhibit our progress in naval affairs to Europe, we do not really approve. It is unnecessary for us to go cruising about the world with a traveling show, in order to gain the respect of other nations. The game is not worth the powder. We know that we are the peer of any nation that boasts a navy, and if we desire to prove it we have only to refer to the achievements of our monitors during the past four years.

The resolutions of respect, sympathy, and congratulation, of which Mr. Fox will be the bearer, could as well be forwarded through our Minister at St. Petersburg, as sent in one of our largest monitors at an expense of at least one hundred thousand dollars.

Changes in Forms of Letters Patent.

We understand that Commissioner Theaker prooses some changes in the forms of patents issued to inventors. It is intended to reduce the size of the instrument from fifteen by twenty inches to ten by fifteen inches, thus rendering it of a more convenient size for mailing. The present large vignette of the Patent Office will be replaced by a much smaller view of the Patent Office, surrounded by small medallion engravings, representing the advancement made in machinery in the present century-all to be engraved in the highest style of the art, and printed on parchment paper. The seal of the Patent Office, insteal of the words, "Seal of the Patent Office," will hereafter contain "United States Patent Office," and the sentence below it, "Countersigned and sealed with the seal of the Patent Office." will be omitted.

The specification for the patentee and the bound record in the Office will be printed instead of written as now. Another important improvement is in the manner of inserting the drawing, which is required to be ten by fifteen inches in dimensions. In the present form of patent the drawing cannot be newly inserted, but in the form proposed it can be adjusted with newness and precision. These changes can be made, the Commissioner thinks, without additional expense to the Government, and will render the patent a credit to the Office and to this Government. when sent abroad.

STEAM omnibuses are to be established in Paris to run from the Champ de Mars, the spot where the great exhibition is to be held, to the Place Bastilemaking six halts. The distance is now traversed by horse omnibuses in one hour and twenty minutes. The steam company undertake to accomplish it in forty-five minutes including stoppages.

The Evening Post of the 25th ult., informs us that a Western gentleman has discovered the lost art of hardening copper. Will some one kindly inform us who lost it, how valuable it was, and if the finder got



400

ISSUED FROM THE U. S. PATENT OFFICE FOR THE WEEK ENDING MAY 29, 1866. orted Officially for the S ntife Ame

are Pamphlets containing the Patent Laws and full particulars of the mode of applying for Letters Patent, specifying size of model required, and much other information useful to inventors, may be had gratis by addressing MUNN & CO., Publishers of the SCIENTIFIC AMERICAN, New York.

55,034.—Self-labricating Knitting Machine Burr.—Charles Allardice, Cohces, N. Y. Antedated March 29, 1866; I claim the shatt B. having its closed cup, b, in combination with the spindle, D. and its spiral groovs, a a, and the reservoir C, substantially as described, and for the purposes set forth in the above specification. 55,035.—Horse Hay Fork.—F. H. Arnold, Troy, Pa.: A horse hay fork frame by combining the burs, A and C, the lever, D, and the prongs or hooks, E and F, the parts being constructed and ar-ranged substantially as described, and for the purpose set forth. 55,036.—Machine, for Chutting, Cock.—Androy J. Bailey.

ranged substantially as described, and for the purpose set forth. 55,036.—Machine for Cutting Cork.—Andrew J. Bailey, Charlestown, Mass.: First, I claim the rotating knife, D, having its face in the form of an arc of a cylinder, and its edge parallel with its planes of rotation, when arranged in segments of a circle and operating in combination with the rotating mandrel, S, substantially as herein shown and described. Second, The centering feeder constructed with elastic or self adjusting grippers, for the reception of blanks of varying size, applied and ope-rating in relation to the rotating mandles and oppost e center, substan-tialig as herein specified. Third, The compround carriage, K M, having attached to it the man-drel which carriles and produces the rotation of the cork in its rotation, and made adjustable relatively to the cutter wheel to rary the size and form of the contrological paradition. I M Baird Wheel-

55,037.

5,037.—WaterCooler and Purifier.—J. M. Baird, Wheel-ing, West Va.: I claim a water cooler and purifier, formed by combining the tank, o, constructed and airanged as herein described, with the induc-ion and discharging pipes, c and e, substantially as and for the surpose set forth.

purpose set forth.
55,038.—Method of Collecting and Separating Carbonic Acid from Mixtures of Gases.—James S. Baldwin, New York City:
I claim separating, purifying, and transferring carbonic acid gas from waster gases, by means of water, or its equivalent liquid, sub stantially in the manner, for the purpose herein set forth.
I also claim driving the pumps, or other machinery, by the waster gases evolved in this process, substantially as described.

55,039, —Method of Preserving and Storing Carbonic Acid Gas. —James S. Baidwin, New York City: I claim the combination of vessel, A. with vessel, c. or the equiva-lent thereof, arranged and prepared substantially in the manner and for the purposes herein set jorth. 55.039.

and for the purposes herein set for h. 55,040.—Method of Charging Water with Carbonic Acid. —James S. Baldwin, New York City: I claim charging water, or other equivalent liquid, with carbonic acid, by inclosing sold liquid with solid carbonic acid, in the same vessel, or series of vessels, substantially in the mahner and for the purpose herein set forth.

purpose h 55,041.-I claim

-Shoe.—Achilles Ballard, Dublin, Ind.: a shoe, the vamp, A, and quarter, B, of which are shared substantially as set forth. um a snoe nited subst

and united substantially as set forth. 55,042.—Machine for Bending Horse Shoes.—Hazen J. Batchelder, Boston, Mass.: I claim the benders, H H, made and arranged in combination with the spring, f, in manner and so as to operate with the former, A, substantially as d-sorthed. I also claim the combination and arrangement of the jaws, i k, with the former, A, combined, and to operate with the spring bend-ing levers, H H, substantially in manner as described I also claim the combination av well as arrangement of the dis-chargers, h b, with the former, A, and the bending levers, H H.

55,043.—Pruning Shears.—Adam Baumann, Philadel-phia, Pa.: I claim the rod. D, and its special spring, h, combined with and adapted to the booked portion and knice of pruning shears, substan-tially as and for the purpose herein set forth.

55,041.—Stereoscope.—Alexander Beckers, New York

50,011.—Stereoscope.—Alexander Beckers, New 10rk City: First, I claim a concave mirror or reflector, combined with the stereoscopic box and movable reflectors, b and c, substantially as and for the purposes set for th. Second: I claim the sheet metal "lasp, i, attached to the wire frame of she picture bolder, as and for the purpose set forth.

45.—Horseshoe.—Jacob Bchel and John M. Buell, Rockford, Ill.: 55,045.

First, We claim the curved clamp, F P, in combination with a shoe having recesses, E, and op nings, A, with projections, B, and the nut, y. for securing and tightening the shoe, the parts being constructed and arranged for us, substantially in the manner and for the purpose set forth.

55,046.—Means for Operating the Doffer Comb of Carding Engines.—Anthony A. Bennett, Newark, Conn.:
 I claim the arrangement with the comb shaft, B, and its oscillat-ng slot ed arm. A. of the crank pulley, G, constructed as described, and its adjustable pin, D, in the manner and for the purpose set

orth. 55,047.—Lock.—Wilson Bohannan, New York City: First, I claim the arrangement of the catch or hook of the keeper, C, below the plate, a, and in rear of the base of the socret into which it enters un combination with the arrangement of the bolt, c, of the lock, substantially as and for the purpose described. Second The construction of the booked keeper, C, with a beveled nose, in combination with the beveled nose of the self-locking bolt, c, substantially in the manner and for the purpose described.

c, substantially in the manner and for the purpose described. 55,048.—Lock.—Wilson Bohannan, New York City, and Frank G. Johnson, Brooklyn, N. Y.: First, We claim inclosing the groored tumblers g g, together with their spring, h. b. within cells which are formed in the movable case, C, constructed substantially as described. Second, The construction of the celled case, C, with a hooked bolt, c, a groove for receiving the guard plate. D, and a notch for receiv-ing the nose of the has. B, substantially as described. Third. The movable cao, "g", in combination with the nose, c, con-structed for receiving the tumblers, g g. substantially as described. Fourth. The combination of the guard plate, D, and movable scribed. Fifta. The combination of the notebed cylindric case (C, all constructed a cylindric case (C, all constructed cylindric case (C, all cylindric case (C, all constructed cylindric case (C, all constructed cylindric case (C, all constructed cylindric case (C, all cylindric cas

scribed. Fifth. The combination of the notched cylindric case, C', 2, with the hasp. B. 1 the said parts being constructed and operating sub-stantially as described and for the purpose set forth. Sixth, The means substantially as herein described and shown for throwing the hasp open when it is unlocked, in combination with

the tumbler, case, C, constructed and arranged substantially as de scribed. scribed. Seventh, The combinaton of the friction spring, S, with the movable tumbler case. C, for preventing this case from moving too freely when the hasp is unlocken, substantially as described Eighth, The construction of the tumblers with depressions in them for receiving and keeping in place, the springs, h, substantially as described.

55,049.-Washing Machine.-J. E. Briggs, West Ran-

dolph, Vt.: I claim the combination with the grooved board, B, of the per-orated irregular pressing block, C, joint, G, and handle, D, when he parts are constructed and applied to a tub, A, in the manner and for the purpose specified.

-Snap Hook.-Charles B. Bristol, New Haven, 55,050.-

Conn.: I claim as a new article of manufacture, the hook and loop part, A and B, cast on a plane in combination with the tongue, e, and prinz, g, when the parts are constructed, attached, and fitted for use, substantially as herein described. 55,051.—Portable Fence.—Albert Brooker, Atlissa

I claim a fence having posts, A B and D, with brace, C, and cro lats and rails as represented, all constructed combined and a anged substantially as herein specified.

ranged substantially has herein 'specified. 55,052.- Reversible Lock or Latch.-Asa T. Brooks, New Britain, Conn.: First, I claim a latch hub made in two or more parts, acting con-jointly with each other, substantially as and for the purpose described. Second, I claim the arrangement of the several parts in the man-ner substantially as a described, by virtue of which the spring is made to act in the double capacity of actuating and holding the latch and alide isepectively in place. Third, I claim the combination of the latch holts, b, spring, e, with or without the place, d, slide, i, and two or more part hubs, substantially as and for the purpose described. 55, 052. Apports for I covering Shing? Boat Samual

substantially as and for the purpose described. 55,053. — Apparatus for Lowering Ships' Boat. — Samuel Brown and Leon Level, San Francisco, Cal.: We claim a breaking block for running out even lengths of two or more ropes having an extra set of sheaves, c, which are capable of being moved to and from the real sheaves, a, by a breaking lever. F, the different sets, a c, or sheaves being se ured rigidly to their pins, b d, substantially in the manner and for the purpose set forth. 55,054. Lower Other

55,054.—Lamp Chimney.—V. W. Brown, Camden, N. J. and D. Frankish, Philadelphia, Pa.: We claim the climney, A, having a portion at X, flattened of depressed, as and for the purpose described.

depressed, as and for the purpose detectibed. 55,055.—Method of Blasting.—Nirum Cadwallader' Birchville, Cal: I claim the use of compressed air in combination with all explo-sive sub-tances, for the purpose of increasing the explosive force of said substances by the aid of a greater amount of oxygen, and assisting by the force of pressure, as well as by the expansion of the air from the uest generated by the explosion, sold compressed air to be confined in a chamber with the explosive material, or when in a chamber or recess contiguous to it, to be lec free at the time the explosion takes place, substantially as described and for the purpose set forth. t forth

55,036. Ick

1076.—Machine for Punching Paper for Telegraphs.— Edward A. Calahan, Brooklyn, N. Y.: claim a type wheel revolved by iriciton in combination with pring stops and keys, and an apparatus, substantiallyka specified, punching fillets of paper for composing telegraphic messages, as or punching fillets of paper for composing structures. Second, I claim the stoppage bar, 39, escapement, 33, and ratchet Pheel, in combination with the shatts, B' and g'', as and for the purposes specified, Support E. A. Campbell, William's

55,057.-Sash Supporter.-E. A. Campbell, William's Bridge, N. X.: I claim the lever sash supporters, f and i, formed with their ends wide in the manner shown, so as to be fitted noon tulerum screws in rec saw in the casing beneath the molding, as and for the pur-bases set turb.

ports set for h. 55,058.—Farm Cate.—Jarvis Case, Spirngfield, Ohio: First, I claim so constructing and arranging the rests or sup-ports, r, with shoulders, c. in combination with the notches, n n, and post, A, that the gate may be readily placed on said rests or supports in its proper position in relation to the post, and moved forward to close the gate or swamp round t. fully open it, or if so desired, may be taken off the rests or supports and removed from the posts, substantially as described. Second, I claim so constructing and arranging the rests or sup-ports, r, and adjusable plece, D, with the gate and posts, that when closed the gate is firmly held in place, or may be partially opened and still retained in its proper position. resting a portion of its weight on each post, substantially as set forth.

55.059.-

is weight on each post, substantially as set forth. 55,059.—Harvester Rake.—William J. and Rhutson Case, Pittstown, N. J.: First, I claim the combinati not a vibrating sweep rake, with a rrane post rigidly secures to and turning upon the main frame by means of a system of levers forming a parallel rule joint, substan-tally in the manner described, for the purpose of enabling the rake o contorm to the undulations of a hinged pitform without the second, The combunation with the rake, of the bevel gear, F, cam, f, tsppet, o, rock shaft, G, and arm, P, as described, for the purpose of raising and lowering the rake. Third, The combination of the rake and crane post by means of nellned arms, arranges and operating austantially as described, to enable the rake to strike close to the finger beam. Fourth, The combination of the rake and locking its driving mutaneously uncoupling the rak

Hith, The guide, R, to support the rake after discharging the

Filth, the guids, K, to support the race after discussion, the ravel. Sixth, The arrangement between the cranks, g i, of the adjustable oftman, H, as described, for the purpose of varying the stroke of be rake, as set forth. Seventi, The combination of the levers, K M, with the rake arms by the socket joints, I', as set forth. Eighth, The combination of the rake head with a system of levers, substantially as described, for the purpose of locking the take in a vertical position over the trame for transportation, as set forth. Ninth, The combination with the self-locking automatic rake so locared up on the main frame set to enable the finger beam to be folded up for transportation.

55.060. -Harvester Rake.-P. Charles Chipron, High

5,000, — narvester racke, —r. Charles Chipron, High land, Ill.: I claim the combination of the teeth, e curved wire teeth, f, and he rake head, E, arranged and operating in the manner and for he purpose herein specified.

55,061.—Fruit Basket.—W. Clement, Charleston, I claim a fruit box, constructed substantially as herein de

55,062.—Self-tilting Bucket for Wells.—Aaron J. Cook, North Branford, Conn.: Iclaim the comunation and arrangement of the shaft, C, drums, D and E, and the bucket, G, suspended on cords or chains of an equal lengto, the whole being constructed and arranged, substan-tially as herein described and set forth.

55,063.—Flour Packer—Issac Cook, St. Louis, Mo.: iclaim the use and combination of the packing tube. C, the con-necing tunnel. B, and the feed spout. A, with such flour packers as use a packing device which in packing rises out of the tube, C, and when otherwise arranged as set forth.

55,064.—Fastening for Garments.—William P. Cook, New York City: I claim a fastening for garments and other articles, constructed and operating substantially as herein described.

and ope-ating substantially as herein described. 55,065.—Open Coal Grate.—Clay Crawford, East Cleve-land, Ohlo: First, I claim the magazine, B, in combination with an ordinary open fire place, substantially as and for the purpose set forth. Second, in combination with the magazine, arranged in the open fire place as described, I claim the grate. D, having the bars in-elined to throw the coal to the front, as shown and described.

© 1866 SCIENTIFIC AMERICAN, INC

Third, The air chamber, H, or its equivalent, arranged to operate in combination with the magazine, B, as set forth. Fourth, The tube, E, arranged to operate in connection with the magazine, B, substantially as set forth.

55,066.—Screw Wrench.—John L. Christ, Harrisburg, Pa. :

F3a. : First I claim the combination of $\blacktriangle A^{2}$, and B B², operating sub-tantially in the manner described. Second, The slotted rotating ferrule, D, serving also as a lock for be sliding jaw, A, and operating in the manner shown and de-cribed.

the shuth have and operating in the manner shown and de-scribed. 55,067.—Car Brake.—John Davis, Alleghany City, Pa. : First, I claum applying brakes to wheels of railroad cars, so that said brakes become operative by the action and maction of the locomotive and cars always operating with relation to the wheels, so that they will adjust thems-twees, and bring the procer force to bear on the wheels, when the locomotive becomes inoperative from any cause, or when any undue or improper action is imparted to the cars, said brakes being constructed and arranged ubstantially as herein described and set forth. Second, So arranging the cranks, O and O', on the spring shaft, that is will require less power to hold the brakes off the wheels, than is required to draw them off, as herein described and set forth. Third, the combination of the pawl, m. and ratchet wheel, n. with the shaft, 1¹⁷, cranks O and O', and coil spring combined ar-ranged and operating substantially as herein described and for the purpose set forth. Fourth, The combination and arrangement of the coil apring, 11, cranks, O O', rods, 1 k' k' levers 18 and 16, and shaft, x with the ords, 1¹⁷, and hs' brake bars, e. and brake, d. the whole being con-structed, combined, arranged and operating, substantially as herein described and for the purpose set forth. 55.068.—Washing Machine.—Georgre M. Denison. New

5,068. -Washing Machine .- George M. Denison, New

5,063.—washing movement London, Conn. : I claim tree elastic knobs. F, in combination with elastic ribs, n the surfaces of the rubber and bed, respectively, of a washing achine, substantially as herein set forth and for the purpose spo

neu. 55,069.—Plow.—Liberty B. Dennett, Portland, Me.: f clvim the standard, C. supported by the wing or brace, F, ex-cending from the standards to the rear of the mold board, the standard, C, being so placed as to offer no resistance to the stubble or grass as it fails over the mold board inro the central cavity of he plow.

. - Rock Drill.-Julius C. Dickey, New York City: a the combination of the drill bits, A B and C, substantially 55,070. – R I claum the as set forth.

as set forth. 55,071.—Apparatus for Distilling.—Silas R. Divine and Charles A. Seely, New York City: We claim the apparatus and its modification, substantially as herein described. We also claim the combination of the shell, A, with the pipe, B, and the guiter, C, substantially as described. 55,072.—Rain Water Cut-off.—L. W. Doty, Aurora, III.: I claim the gate, E, and spring. d, in combination with the parti-tion, D, arranged relatively with the induction pipe, B, and educ-tion pipes, C C.

55,073.—Conposition for Lining Barrels.—Alpheus C. Dunn, New York City: I claim a composition substantially as herein described of gum copal, bolied inseed oil, and an aqueous solution of :oda or potash, ether with or without glue.

55,074.-Construction of Finger Bar for Harvesters.-

55,074.—Construction of Finger Bar for Harvesters.— Rutus Dutton, New York City: Iclaim forming the finger bars of harvesting machines from a metallic piece rolled or formed by suitable machinery, of suffic ent vidth for two tager bars, and having the edges turned or rolled up, as described when such metallic piece or plate is made thinnest at its edge and mores up in thickness toward the center, substantially as and for the purpose set forth. Second, Making in the center of such metallic plate a recess or thinner portion, for the purpose of facilitating the dividing or cut-ting such plate, substantially as set forth. Third. Making the finger bar of harvesting michines wedge. sider, and rolling or turning up its thinnest edge, substantially as a described, so that or by which the finger is braced and supported by the bar at the backjend of the under side of the slot of the finger, substantially as and for the purposes set forth. Fourth, The combination of the finger of finger bar, substantially as described, so that or by which the finger is braced and supported by the bar at the backjend of the under side of the slot of the finger, substantially as and for the purposes set forth.

55-475.—Lamp.—Michael B. Dyott, Philadelphia, Pa.: riaim the air de ecting drip cup, E. constructed and a ranged su as to operate in combination with the bowl, C D, and the shell A B, on a lamp, substant ally as and for the purpos-described, I also claim the combination of the scr-en. F, with the said drip, E, and the opposite sides of the shell, A B, substantially as and for the purposes described.

55,076.-Beer Pitcher.-Winslow P. Eayrs, Nashua.

55,076.—Beer Pitcher.—Winsicw P. Eayrs, Nashua, N. H.: I claim the arrangement of the divisional plate, B, perforated plate, C C'C'D D'D', as described, mouth, b b, in combination with the pitcher, A, constructed and operating in the manner and for the purpose herein specified.

for the purpose herein specified. 55,077.—Roller for Wringer Machines.—S. M. Emerson, Seville, Ohio: First, I claim the hollow slotted cylinder, A, constructed as Herein described in combination with the wedges, D, and with the rubber, C, substantially as and for the purpose set forth. Second, The combination of the central band, E, with the cylinder, A, wedges, D, and rubber, C, substantially as described and for the pur-pose set forth. Third, The combination of the weakers or forming E, construct Third, The combination of the weakers or forming E. construct the construction of the weakers or forming E. construction Second The combination of the weakers or forming E. construction Third, The combination of the weakers or forming E. construction the construction of the weakers of forming E. construction Second The combination of the weakers of forming E. construction Second The combination of the weakers of forming E. construction Second The combination of the weakers of forming E. construction Second The combination of the weakers of forming E. construction Second The combination of the weakers of forming E. construction Second The combination of the weakers of forming E. construction Second The combination of the weakers of forming E. construction Second The combination of the weakers of forming E. construction Second The combination of the weakers of the second the secon

set forth. 55,078.—Numbering Stamps.—David Emonuot, New York City: I claim the type-carrying wheels No.6, the ratcbet wheels, 7 and 9, the pawls, 10, 11, 11', and spring catch or trigger, 13, in combination with the guides, 17 and 19, and thesp ring mount d shart, 15, operating together in the manner substantially as and for the purpose set forth.

55,079. - Furnace. - William Ennis, New York City: First, Iclam, in a furnace having a downward draft, the introduction of the steam above the grate in such a manner that it may pass down-ward through the burning fuel and through the grate, substantially as and for the purpose herein sat forth. Second, The tubniar steam generating grate and the elevated steam chamber in combination with a chinnery below the grate, substantially as and for the purpose herein set forth.

as any for the purpose herein set forth. 55,080.—Steering and Turning Apparatus for Vessels.— Caleb G. Forshey, Washington County, Texas: First, I claim the application of a rotary steering apparatus to a port-able frame, C, which is so constructed that it can be readily applied to or removed from the side of a vessel at pleasure, substantially as de-scribed. Second, The construction of the support

Second, The construction of the supporting frame, O, so that it shall be self-holding when applied to the ade of a vessel, substantially as de-

55,081. — Steam Trap.—William Fuzzard, Chelsea, Mass.: I clam the buoyant stopper, C, in combination with the exhaust cham ber, A, and a suitable sest, B, in said chamber, substantially as and for the purplese described.

the purpose described. 55,082.—Turbinate Force Pump.—J. H. A. Gerlcke, New Orleans, La.: First. I claim a turbinate wheel inclosed as shown, with three sys-tems of vanes or paidles, D & F. substantially as described. Second, The fixed case. H. over the tubinate wheel or engine which drives the water upward, fitted with three different systems of curved vanes to direct the water toward the center of the said case, substantially as described.

a described. Third, Separating the column of water in the case, H. and above it rom the turbinate wheel above described by means of a fixed plate, M,

55,083.—Hay Loader.—Charles Gibbs, Pittsfield, Vt.: First, Iclaim the loader.P. constructed substantially as described, in combination with the hay frame of a wagon or cart for the purpose set

Becond, The combination and arrangement of the pulleys, S' W and U, the arms, O S and T, and the rope, R, with each other and with the hay frame, substantially as described and for the purpose set forth. Third, The combination of the pulley, U, ratchet wheel, X, stoo, B' spring pin, G', and pawl, A', with each other and with the whole of the wheel of the wagon or cart, substantially as described and for the purpose set forth.

pose set forth. ourth. The combination of the levers, D' and F', the har, E, pin, G' ispring. I, with each other and with the pawi, A, and hay frame stantially as described and for the purpose set forth. 55.084.-Harvester Cutter.-Sewell Gillam, New York

15,05*.--Introduction of the pliman, a, and crank, d, pliman, b, and crank, c, in combination with the sickles, A and B, operating in the nanner and for the purpose hereinspecified.

55.085.—Refrigerator.—John C. Gove, Cleveland, Ohio: First, I claim the frame, D. with alats, G. slides, K and F, with spring, d, constructed, arranged, and used as and for the purpose herein set

COU Second, The box, A, ice box, B C, with shutter frame, D, constructe the manner, substantially as and for the purposes herein specified.

55,086.-Socket Joint for Oil Tools.-Robert Gracey

Dittsburgh, Pa.: I claim the use of the swivel head, d, key, g, and key seais, o and h when used in combination with the mais and female parts of the join and the sizeve or band, c, the whole being constructed, arranged, and operating, substantially as herein described and for the purpose se forth. 55.087

-Cement Roofing.-William Green, Cleveland, Ohlo: I claim the herein described cement roofing made substantially as set orth, for the purpose specified, being a new article of manufacture.

55,088.-

088.—Buckle.—Adam Hagny, Keokuk, Iowa: (caim an improved trace buckle formed by combining the two gues, G and I, constructed and arranged as herein described, will ch other and with the frame of the buckle, substantially as and fo eac

-Toy Spring Gun.-Albert Hall, New York (105), 100 Spring Guil.—Albert frain, New 1015 City: The couled wire, b, sord, plate, r, and spring, m', arranged and ope ing in relation with the barrel, B, and case, C', as herein shown and scribed. Th

55,090.—Sheep Rack.—Lester Hall, Richfield, Ohio: I ciaim the arrangement of the grain trough U, tubes or pipes, D, menger, E, and trough L, with the adjustable rack, F, door, G, and trame, constructed as and for the purpose described.

55,091.—Portable Field Fence.—Manley Hall, Richfield

Ohio: I claim the arrangement of the panels or sections, $A \to C$, and posts, D. so connected to said sections as to lock them together, it combination with the cross pleces, G, and stakes, d, in the manner and for the purpose set forth.

combination with the cross pieces, G, and stakes, d, in the manner and tor the purpose set forth.
55,092.—Rotary Steam Engine.—Samuel G. Hall and Geo. W. Bugbee, Norwich, Conn. Antedated May 21, 1866:
First, We claim the valves, e, in the body of the piston wheel, B, in combination with the sildes, D, substantially as and for the purpose specified.
Second, The friction roller, h, and intervening blocks, i, in combination with head, f, of the piston wheel and with annular grooves, g h, the cylinder head constructed and operating substantially as and for the purpose set forth.
Thrd, The annular grooves, g', in the heads, f, of the piston wheel, in combination with leads.
Fourth, The thin layer of Babbitt's metal, or other suitable mateomy the purpose described.
Fourth, The thin layer of Babbitt's metal, or other suitable mateomy in the purpose specified.
Fifth, The pipes, p p', with branches, g g' q'q's, in combination with branches, g, and with hevelve chamber, f, and steam and exhaust pipes, r s, substantially as and for the purpose second.

use purpose set forth. 55,093.—Wheel Cultivator and Gang Plow.—William Hammond, Marshall, Mich.: I claim the employment, independently, or in connection with each other, of the best axie, bearing levers, L, in combination with the julcrum plos, F, and adjustable stop gage plates, G, connected and arranged relatively to, and with the irame and wheels of a cul-tivator, or gang plow, substantially as and for the purpose herein specified.

55,094.-Car Ventilator.-George Hardy, Lawrence

Mass: I claim the vibratory ventor, E, const ucted as described, and its combination and arrangement with a passage, c, leading into a car or structure to be ventilated, and with the guard, A, made and ar-ranged with respect to the said ventor and passage, as hereinbefore

explained. 55,095.-Shutter Fastening.-John Harrar, Ph ladel-phia, Pa.: I claim the combination of the coupling shanks, B and C, and their respective parts, the pin, p. throat, t. and holes, n. n, with the shanks, A, and their respective parts, the slits, S's, rest holes, r r, and the Arranzeme t of the spindle and its parts, D et g h im and K, to operate together, substantially in the maner and for the purpose herein set forth.

96.—Mode of Attaching Handles to Tools.— George W, Harris and Andreas Franz, New York City: 9 cam the ombination of the counter-sunk shoulders, B, the res or keys, figs 22' and 2', and the clamp or ring, R, as and he purpose herein set torth. W

for the purpose berein set forth. 55,097.—Blocks for Polishing and Glossing Watch Hands —George Hastings, Walthum, Mass.: I claim as mv invention, the carrier, constructed substantially a described, and also the employment of such carrier, or its equiva-i ent, in manuer, and for the purpose, as herein explained.

55.098

ent, in manner, and for the purpose, sr herein explained. 5,098.—Machine for Raking and Loading Hay.—A. W. Heany, Doylestown, Pa. I claim the arrangement of the frame, C, shafts, R F Q, heads, H, esti, J, rearwardy laclined, rotating st aps, S, and tee h, T, all for ated at the front of a wagon, and operating in the manner and for he purposes set forth. I also claim the heads, H, rod. J, and arms, K K, connected by a of L, in connection with the d iter's seat, M, all arranged to ope-ate in the manner substantially as and for the purpose set forth.

-Sawing Machine.-Luman F. Heath, Lansing, 55,099.—Sa Mich.:

M10h.: First, I claim the spring, q, constructed and operating in the man-ner and for the purpose herein set forth. Second. The combination of the spring, q, the platform, p, the rods, t, and cross bar, M, for operating a saw in the manner herein describel.

55,100 .- Screw Wrench .- John Hegarty, Jersey City

N. J.. I claim the arrangement of the cross piece, A, fixed jaw, O, slid ing jaw, D, and screw, E. in relation with each other, and with the shark, B, substantially as herein specified.

55,101.-Stove Pipe Damper.-Milan Hicks, Richmond, ni • 111.: claim the band I, concave plates, $A A^i$, perforated plates, B B(C, constructed and arranged substantially in the manner and the purposes herein set forth.

ne parposes nerein set forth. 02.—Lifting Jack.—Aaron Higley, South Bend, Ind.: 55,102

IDU.: I claim the link, D', pivoted to the standard, A', and lever, B ingred to said standard by the straps, E, and plates, C, and to the ase, A, by the shait. a, and staples, a', in combination with the ack, C, and bands, C', arranged as and for the purpose set forth.

55,103. -Knitting Machine .-- Jonas Hinkley, Norwalk,

Obic: an eye pointed needle, (for carrying a thread First, I claim an eye pointed needle, (for carrying a thread ren), a work supportied comb, (on which which the work or fab set up or supported) and a looper or looping mechanism (by me

of which the stitch or loop is taken from the needle and conveyed to or deposited on the comb), or the irequiraients, combined to operate for the production of knit fabries, substantially in the manner set forth and

ed. nd, I also claim an organism or combination consisting of an inted needle, a .work-supporting comb, and a looping nism, substantially and as described, and a traversing mech by which traversing movements of the said comb may be pro-essentially in the manner and for the purposes set forth and ad

avectied. Third, I also claim an organism or combination consisting of an eye-obinted needle, and a wors-supporting comb, and a looping mechan-sm aubstantially such as described, and a tension mechanism, by means of which a proper friction or tension is exerted on the yarn or hread while in the act of being knil, as and for the purposes set forth. Fourth, I also claim an organism or combination consisting of a work-supporting comb and traversing mechanism, by which the more-ments of the said comb may be reversed in the manner and for the pur-poses shown.

ments of the same como may be the second sec

supporting comb, and its traversing mechanism, substantially such as described, and a detent mechanism, much similar such as described, and a detent mechanism, much similar such as described, and a detent mechanism, much similar such as described, and a detent mechanism or combination consisting of an eye-pointed needle, a work-support ng comb, and a looping mechanism, sub-stantially such as described, and a cast-off mechanism, by which the loop is pushed from the tooth, in manner and for the purposes set forth. Seventh, I also claim an organism or combination consisting of an eye-pointed needle for carrying the yarn being used, a work-supporting comb, on which the work is set up or supported, a looping mechanism, by which a loop or loops are taken from the needle and conveyed to or deposited on the comb, a traversing mechanism, by which traversing movements of the comb are produced, a shipping mechanism by which the traversing movements of the comb are reversed, a detent mechan-ism, by means of which the comb is held white the loop is forme:, and a comb, and a tension mechanism by which traversing movements of the comb is held white the loop is forme:, and a comb, and a tension mechanism by which tension is applied to the yarn, the said instrumentalities, parts, or mechanism being sub-stantially as hereinbefore described, and combined and used for the pro-ductom of knii fabrica, essentially in the manner set forth and specified. Bighth, I also claim the combination of a work-supporting comb, substantially such as described, and a device by which the manner and for the purposes specified. They use has described, and a lodey mechanism being se-plated as the arrangement or application of the rod, s2, with the comb will be reversed, substantially as the forth and described. Twenth, I claim the ormbination of a work-supporting comb, sub-stantially such as described, and a lodey mechanism of or the pur-poses specified. Eleventh, I claim the strumporting comb, constructed with a rod, s2, and a rack and teeth

et forth. Thirteenth, I claim the bracket, t2, for supporting or holding the parts is posed in or upon the same, as constructed and arranged, substantially a described.

a described. For ricenth, I also claim a combination composed of an eye-pointed seedle, or a work supporting comb, substantinily such as described, and guard mechanism, by which the discharged loop is prevented from eing carried too far from the comb, by the advancing needle, as de-

weing carried too far from the comb, by the advancing needle, as de-scribed. Frideenth, I also claim a combination consisting of a work-support-ing comb, an eye-pointed needle, and a looper, substantially as described, uid the projecturg piece, 6°, or its culvaicnit, so arranced as to prevent he me clie from b ing apr ung upwari by the action of the looper, sub-tantial its ad described. Intreenth, I also claim a combination consisting of an eye-soluted needle, and a spring finger, 82, fortassisting in the con-revance of the loops from the needle to the looth, as needled. Boventeenth, I also claim the finger. S2, so constructed and vranged as not only to assist in conveying the loop as slated, but. Je to act as a part of the guard mechanism, substantially as and or the purios set forth.

for the purrose set forth. Eighteenth, I claum a guard mechanism, one part of which spring so arranged that it will yield to admit of the use of a or small needle, as circumstances may require, substantial

"small beedle, as circumstances may require, substantially as hown. Nineteenth, I claim the combination of the cast off, G, directly with the needle carrier, so as to be operated by it in the manner lefforth and descubed. Twentieth, I claim the combination of the tension spring, R, ifreelly with the needle carrier, so as to operate with and be operated by it, substantially in the manner shown. Twenty-first, I claim the combination of the arm or detent, H lirectly with the needle carrier, so as to be operated by it, sub-tantially in the manner shown. Twenty-first, I claim the combination and arrangement of an yee-pointed needle, A, a tension mechanism or spring, R, e cast of, A, and a detent, H, or their equivalents so that any two or more of item will have but one carrier, substantially as set forth and legended.

escribed. Twenty-third, I claim the extension of the tension spring, E, back the pitman or rod, h, so that the same may also act to keep the sid rod on the crank writs, substantially in the manner shown nd specified. Twenty-fourth, I claim the needle carrier and loping mechanism, o combined and arranged with respect to each other that the opping mechanism will be operated by the needle carrier, sub-tantially in the manner set forth

b combined and arranged with respect to each other that the poping mechanism will be operated by the needle carrier, sub-tantially in the manner set forth. Twenty-fich. I claim the needle carrier as constructed with a cam-haped slot; 12, or is equivalent, for operating the looping mechan-im, substantially as shown. Twenty-sixth, I claim the combination of the slot, 12, tri-srmed vyer; 03 suid, b2 looper rod, c2, cam groove, k2, cam groove, k2, rojection, r2, and stud, 22, or their equivalents, for producing the omnound movement of the looper, substantially as set forth and escribed. Twenty-seventh, I claim a looping mechanism, considered or

projection, r2, and studie, or corr equivalence, to production, and beached. Tweaty-seventh, I claim a looping mechanism, considered or aten as a whole, constructed and operating substantially as set orthand speedfied. Tweaty-sighth, I claim the combination and arrangement of the ocket, 2, 30 or its equivalent, with the cluten shart, or its crank. far connecting the spool or bobbin to the said shart, preparatory to lilling it, substantially as described. Tweaty support of the close, w, the pins, x' x' the silde ord, q' pro-rided with projections. p' p' and s' to operate with the pins, x' x', and clutch lever, o', or their equivalents, substantially as set forth and described. Thirtieth, I claim the application of the shipping pins, x' x', di-cetly to the index plates y' y', substantially as the loop on he tooth until the needle has fairly entered the loop, uch being frected by the looper itself, substantially in the manner and or the purposes specified. Thirty-second, I also claim a combination composed of an eye-olated ext, a corision methanism, a work-supporting comb and alooping mechanism, substantially such as described, and arra guide, arranged and used in the manner and for the purposes pecified. Thirty-second, I also claim a combination composed of an eye-onind a looping mechanism, substantially such as described, and a arranguide, arranged and used in the manner and for the purposes pecified.

ified

yaru guide, arranged and used in the manner and for de purposes specified. Thirty-thi-d, I claim th peculiar construction of the eye-pointed neesie, that is the bent or crocked form described, so that the old loop may have room to pass back under the tooth, when said needle is arranged, and used substantially in the manner set f rh. Thirty-fourth, I claim the arch, k', or its equivalent, arranged with Pespect to the comb, as shown, for supporting the plate, i, and bracket, t2, subitantially in the manner set forth. Thirty-fifth. And finally. It caim a knitting machine, composed of all the instrumentalities hereinbefore mentioned, or their equiva-lents, when constructed, combined and used substantially in the manner and for the purposes specified.

55,104.—Car Coupling.—William W. Hinman and Wil-liam W. Neville, Jackson, Ill.: We claim the frame or draw head, C, which contains the spring-hoka, H H. secured within the frame, B, attached to the under side of the Car, subsantially as shown, to admit of the vertical and horizontal move-ment thereof, in connection with the vertically sliding frame, I, ar-ranged as shown, or any equivalent way, for the purpose of adjust-ing the frame or draw head, C, higher or lower, as may be desired. 55 1007. Well, Detundent Y, Manuel A, Manuel A, Santa M, Santa -Nail Extractor. - J. H. Hogan, St. Louis,

55,105.—Nail Extractor. — J. H. Hogan, Sw. More, Mo: I claim the combination of the handle, A, the slide, B, and the nippers, C, substantially as described and set for th.

© 1866 SCIENTIFIC AMERICAN, INC.

55,106.—Beverage.—E. G. Holland, Union Springs, N.Y.: I claim the aforesaid discovery of making wine, vinegar, and brandy, from the properties of the sumsch drupes or berries.

401

,107. — Screw Wrench and Hammer.—L. S. Hoyt and E. G. Heyt, Croton Falls, N. Y.: We claim the implement herein d-scribed, having at one end of its ank, A. a hammer. C. and at its other end a stationary jaw, B. ja com-ation with the adjustable spring jaw, D, as a new article of manufac-55,107. We

55,108. -Carriage Plow.-A. Ingalls, Independence,

i5,108,—carriage I.c., Iowa: Iciaim the lever, m, standard. E, rod. J, pulleys, n n', in combi-tation with the chain or cord. I guide plate, D, and plow arranged, substantially as and for the purpose set torth. Wearach I coll C. Jackson, Rochester, 55,109.-Screw Wrench.-Joel C. Jackson, Rochester, N. Y.:

N.Y.: I claim the sectional screw rack extending from the bracket, of the moving law, c, and occupying a groove in the bar, b, in c, bination with the nut, g, surrounding said bar, b, contiguous to socket, h, ubstantially as set forth.

socket, h. substantially as set forth. 55,110.—Process of Coloring Wood, Etc.—Barton, H. Jenks, Bridesbury, Pa.: I claim the process substantially as described of injecting wood and other porcess substances with coloring matter. Also, The new manufacture of wood, prepared substantially as de-

schose.
 55,111.—Mode of Treating Wood for the Manufacture of Carding Engines.—Barton H. Jenks, Bridesburg, Pa.:
 First, I claim the construction of the cylinders and rollers of carding engines of wool, which is impervious to the action of mola-ture, substantially as described.
 Second, Applying card clothing to the base or backing which is composed of a compination of wood and parafilmo or other equiva-lent substances, substantially as described.

55,112.--Whiffletree.--Niles Johnson, Ripon, Wis.: I claim the clruses, C' C' arranged with the doubletree and whiffletrees, as and for the purpose herein set forth.

55,113.-Buckle.-George B. Kelsey, West Haven, Conn.: I claim the combination of the bow and lever, Figs. 3 and 4, then the two parts are constructed, put together and fitted for ise, substantially as herein described.

use, substantially as herein described. 55,114.— Amalgamator.—Washington Kendrick, New York City. Antedated May 14, 1866: First, I claim the use for amalgamating and separating ores of a tubular heater. E provided with suitable pipes for injecting and discharging wet or superheated steam or hot ar in combination with the tanv. A constructed and operating substantially as and for the purpose set forth. Second, The agitator, P, in combination with the tubul r drum, E, and tank, A, constructed and operating substantially as and for the purpose described.

55,115.— Adjusting Door Knob to Spindles.—Thomas Kennedy, Branford, Conn. Antedated May 20, 1866 :

1306 : I claim the combination of the nut. D, and spindle, E, with rose, G, and neck, F, constructed and arranged with the projecti a a, and notches, c c, substantially in the manner and for the pose specified.

pose specified. 55,116.—Wool Press.—P. B. Killam, Alina, Mich. : I cla'm the arrangement of the shafts having wheels or pulleys, or their equivalents, connected tog-ther by a chain or belt, knnckle jointed levers forraising and lowe ing the leaves of the table, in combination with any suitable device for holding the leaves in an upright position, substantially as herein described and for the pur-pose specified. I also claim the combination of the fixed and movable guirds when arrangel together, and so as to operate in the manner and for the purpose specified. I also claim the use of the catch buttons for holding one end of the binding cords for the twine as described.

55,117.-Bent Lever Scale -Jacob King, Jr., Fort Wayne, Ind

Ind. : Iclaim an improved lever weighing scales formed by combining the lever, F, scale pan, G, cog wheels. K and L, and inder, J, with sch other, and with the frame of the scales, substantially as serein described and for the purpose set forth.

55,118.—Picker House for Opening and Cleaning Cot-ton, Etc.—Richard Kitson, Lowell, Mass. : I claim the hollow wals or flues. B B. and openings, C. in combi-nation with the enclosed spaces between the beams, or their equiva-lents, the whole arranged substantially in the manner and for the

55,119.

55,119.—Attaching Sole to Horseshoes.—A. H. Knapp, Coxsackie, N. Y. : I claim the combunation of the spring frame, B. lips, b, and web, C. applied relatively with the receased shoe, A, in the manner and for the purpose herein specified. 55,120.-Churn Power.-David J. Knapp, Fallsburgh,

N. Y.: I claim the slide, G, fitted in suitable guides or a slot in a stand-ard or support. H, with the pit an F, passing through it, substan-tially as shown an described, in combination with the gearing and spring, all arranged to operate in the manner substantially as and for the purpose specified.

55,121.—Coin Holder.—Norbert Landry, San Francisco, Cal. :

Cal.: I claim the arrangement of coins and medals upon a vertical in-clined or borisontal axis, between or upon transparent substances, to be revolved as pleasure. for the purpose of displaying said coins or medals, substantially as herein described and set forth.

55,122.—Steam Engine.—Finly Latta, Cincinnati, Ohio I claim the arrangement of the direct steam passages in combi-nation its team cylinders of nuequal diameter. In a steam en-gine, adapted to operate, as and for the purpose set forth.

55,123.-Medical Compound.-H. H. Lockwood, Madi-son, Wis. : I claim as a new article of manufacture, the medicine herein de

scribed. 55,124.—Self-acting Decanter Stopper.—Louis Loeffler, East Cambridge, Mass.: I claim the self-acting ball valve decanter stopper as made with the series of fingers applied to the valve seat tube, and so as to ex-tend therefrom and about the ball, when in places substantially in the manner as hereinbefore specified.

55,125.-Leather Dressing Machine.-S. C. Lord. Port-

55,125.—Leather Dressing Machine.—S. C. Lord, Portland, Oregon: First, I claim the arrangement of the duplicate legs, c. cross bars, f, slotted arms, g, shaft. h, arms, I, connecting rods, m. lever, n, and notched bar. O, in combination with the table. A. and support-ing legs, s. constructed and operating in the manner and for the purpose herein specified. Becond, The arrangement of the spring aboe. P. P, having slokers, x, and levers, u, for raking of lowering the same. the whole be-ing arranged together in a common frame, D, of a cross head, C, and operating as and for the purpose specified. Third, In combination with the above the roller s2, with its standards, bid s, gring, c2, and lever, d2, arranged together sub-tantially in the manner and for the ourpose storth, such sub-tantially in the manner and for the ourpose set of the cross head, C. and its frame, D, connects in the minner specified, through a pliman. rod, g2, so as to operate in the minner specified.

55,126.—Fastening Key in Locks.—S. B. Loughborough, Canandaigua, N. Y.: I claim the employment or use of the safety bars. b. constructed mutantially as and for the purpose herein shown and described, in combination with the clamping wedge, w, or its equivalent,

55,127.—Safety Valve.—Addison Low, Albany, N. Y. : First, I claim the combination of the measuring valve, H, with the platon, F, for the purpose harein set forth. Second, The combination of the platon, F, with the safety valve,

55.126.

D, and the measuring valve. H, as and for the purpose described. Third, The combination of the piston. F, lever, E, lever, G, and safety aivre, D, as and for the purpose named. Fourth, The combination of the measuring valve. H, with the piston, F, lever, G, and safety valve, D, as and for the purpose set forth. Joshua R. Lupton and M. E. Lup

402

10rca. 55,128.—Fruit Jars.—Joshua R. Lupton and M. E. L ton, Stafford, Ohio: We claim an improved fruit can stopper, formed by comm an india-rubber or equivalent surface or lining with a woode metailic cap, constructed and applied substantially as herein scribed and ior the purpose set forth.

55,129. Farm Gate.—D. F. Luse, Spring Mills, Pa. I claim the shoulders or offsets, d, and f, in the bar, H, post, A, so as to allow the pivoted rills, C D D, to shut by other, in folding, substantially as and for the purpose set forth.

55,130.—Water Indicators for Steam Generators.— George Lutz, Lancaster, Ohio: I claim therod, I, incased within a tube, J, and hung at its lower ends to the float rod, G, and at its upper end hung to the crank arm, O, of the shatt, P, in combination with the sector rack, T, of shaft, P, interlocked with the pinion, V, of the index spindle when arranged together, sub-stantially in the manner described and for the purpose specified. 55,131

tanually in the manner described and for the purpose specified. 55,131.—Sash Fastening.—John Lydy, Georgetown, Ohio: I claim the combination and arrangement of the pawls, D and D', the terrated plates, C and C', the plate, I, and the springs, a and a', substand sally as herein described and showr and for the purpose specified.

55,13?.-Gages for Augers.-Samuel L. Syford, Port land, Me.: T clai

calling agges for bits and augers composed of two pieces, A A, ned to fit the faces of the twisted blade of the bit or auger, so as to with the spiral twist, and adjustably united by set screws, substan-y as and for the purpose set forth--Car Truck. - Theodore Lyman, Sandusky 55.133.

ohio: cl im the combination of the braces, O P U V, and block, R, with the ng beam, D, of an ordinary railroad car truck, substantially as de-bed and for the purpose set forth. Icl

55,134 -Atmospheric Governor.—Benjamin Mackerley,

5,134.—Atmosphere: Paint, Ohio: I claim an atmospheric governor composed of a cylinder, A, with two istons, B C, and brake, D, arranged substantially as and for the pur-ose described.

55,135.—Mop Handle.—Henry B. Malbone, Middle-town, Conn. Antedated May 21, 1866: I claim the cloth holder for mop handles herein described, when con structed and arranged substantially in the manner set forth.

55,136.—Hydrants.—Ruben A. McCauley, Baltimore Md.:

M(1.) I claim the combination with the elbow seat, c', of the chamber, d, the trainer and supporting disk., j'', spring, i, holding cup, h, elastic ball, g, nd pipe, F, arranged and eperating substantially as described and for a purpose set forth.

the purpose set forth. 55,137.—Manufacture of Casks, Barrels, and Kegs.— Joshua Merrill, Boston, Mass.: I claim the improved cask, substantially as described, having its joints made with tongues and grooves, substantially in the way and for the purpose hereinbefore described and set forth. Alsoin combination with the joints of a tongue, d, and grooved cask a coating or studing of gue or simular gelatinous cement in the joints, substantially as hereinbefore described.

55,138.—Regulating the Draft of Furnaces.—Albert H. Mershon, Philadelphia, Pa.: I claim the ashpit door and drait door, the chain, H. pulleys, K. K. and weight, with the door and index gage when combined and con-structed substantially as and for the purpose herein described.

55,139.—Apparatus for Parlor Croquet.—William S. Messinger, Roxbury, Mass.: First, I claim the wickets, for stakes, i, with their sockets, D or F, in combination with the cioth, B, perforated to receive them, aubstantially as set forth. Second I also claim the perforated coth. B and frame C' in comth , I also claim the perforated cloth, B, and frame, C', in com with the wickets, f, and stakes, i, and their removable sockets substantially as described.

55,140.—Cheese Boop.—Henry W. Millar, Utica, N. Y. I claim a cheese hoop made of wood, hooped with iron bands, the inner surface whereof is liked with a metallic lining, as hereinbe for described, my in Feniton consisting in the application of the metallic

55,141.-Washing Machine.-John Miller, Russellville

Ky:: First, The combination of the loose balled drum, with the loose balled frame. constructed, arranged and operating substantially as set forth. Second, The combination of the furnace trough, drum and frame when constructed, arranged and operating as described, for the purpose s-t forth.

55,142.-Seeder and Cultivator Combined.-John Miller

Bo, 142.--Secure and Cultivator Combined.-John Miner Russellville, Ky.: I claim the combination of a cultivator which furrows and forms the ridge, with a planter that plants, covers, and finishes the ridge with a smooth, flat surface, all in once passing over the ground, substantially a set for th.

55,143.-Street Lamp.-Jacob G. Miner, UITISA N. ¥.:

N. ¥.: First, I claim a cylinder, or its equivalent, when sustained, substan-tially as described. Second, I claim the combination of cylinder frame and lid, for the purpose set forth.

55,144.—Auger.—Henry P. Moody, Newburyport, Mass. I claim the removable centring plug, D, in combination with the bit of auger, A, for the purpose set forth.

55,145.- Kettle Bottom. - Charles A. Moore, West Brook, Conn.: I claim the above described improvement in kettle bottoms, formed substantially as specified, and for the objects set forth.

55,146.-Brick Machine, - Isaac Morley, Pittsburgh

Fa.: First, The reciprocating slide, I, and plunger, K, arranged and ope ting in connection with the hopper, A, as and for the purpose se rth.

Fating in connection with the hopper, A, as and for the purpose set forth. Second, The combination and arrangement of the wheels, F and G, and the eccentrics, E for the purpose of operating the slide, I, and plunger, K, as shown and described. In Third, The frames, d, for the purpose of hold ng the molds in position while the ng filled and having the wire, h, arranged, as described, for ultimod the bork, as set forth. Outling of the bork, as set forth. Set of the purpose of elevating and depress ng the frames, d, as the required intervals. First, The frames, d, the the required intervals. First, The frames, d, as the frames, d, as the required intervals. First, I claim the combination and arrangement of slide, I, plunger, K, and frames, d, as the one thon, and at the proper intervals, substantially as herein shown and described.

55,147.— Ship Pump.—George Moulton, Jr., Bath, Me.: I claim arranging the valves in or over the pump, tube, or pipe, in combination with an open top above the valve, and a piston working in an auxiliary cylinder, substantially as described, so that the pump may be sounded by removing the valves, without removing or disturbing the vision.

Brick Machine.—Charles Murtha, Philadelphia 55.148.

Penn: First, The intermittingly rotating cylinder, H H, provided with blade r kulves, I, in connection with the encloses carrier. K, said parts being rranged in relation with a mud mill, substantially as and for the pur ose set forth.

artalged in reinition will a near and, substantially so and for the pur-pose set forth. Second, The plate, M, suspended on pivots above the endless carrier, K, to operate in connection therewith, and the sanding device, substan-tially as and for the purpose specified. Third The intermitingly rotating block. P, provided with a series of radial molds having plungers, R, fitted within them, and arranged in relation with the endless carrier, K, substantially as and for the pur-pose set forth. Fourth, The Cap, S, operated in the manner shown. or in an equiva-

lent way, and arranged in relation with the block, P, so as to impart an intermittingly relating movement to the block, and at the same time serve to confine the clay molds while the clay is under pressure there-in, substantially as set forth. Fifth, The heating of the molds by steam, substantially in the manner and for the purpose as set forth.

and for the purpose as set forth. 55,149.—Surface Condenser.—Joseph Nason, New York City: I claim the within described construction and arrangement of the plates, 123, etc., and coinciding holes, G H, etc., whereby one of the fluids is allowed to flow freely through the holes into and through alter nate spaces, m, etc., between the plates, and prevented from com-municating with the intermediate spaces, h h, etc., while the other fluid is ellowed to flow through said intermediate spaces, substantially in the manner and for the purposes herein set forth.

55,150.-Fruit Gatherer.-Eliza H. Newcomb, New York City

City: First, I claim the employment in a fruit gatherer of converging blade, b, applied to tee frame or ring, A, and operated by the simple with-drawal of the fruit gatherer, substantially as described. Second, I claim the combination of the ring, A, converging blades, b b, circed slats, m m, pins, n n, and spring, e, by means of which a shear action of the conver ging blades is obtained by the simple withdrawal of the fruit gatherer, substantially as described. Third, I claim the combination of the hinged frame, A, either square or circular, with four points or more converging blades, b b, and springs, by means of which a shear action of the converging blades is obtained by the simple withdrawal of the fruit gatherer, substantially as describ-ed.

ed. 55,151.—Apparatus for Preserving Beer.—A. F. Neyna-ber, Philadelphia, Pa.: I claim the method of preserving beverages of fermented liquors, as lager beer, slé, porter, etc., in airtight india rubber vessels, and dis-charging these liquors therefrom in parts, by means of compressing the vessel by weight, in such a manner as to avoid the admission of any air, substantially as set forth in the foregoing specification. I also claim the construction of the Deer Keeper, by the application, ornbination, and arrangement of the india rubber vessel, A, inlet, I, with plate, m, sorew, n, and bar, o, outlet, j, with valve, k, tap, I, and stand, D, substantially in the manner and for the purpose as herein de-sortbed e claims I makejointly and separately.

55.152.—Grain Screen. — Harrison Ogborn, Richmond Ind.: Ind.: First, I claim the crooked groove, S, in combination with the friction ollers or pulleys, n n, and arms, m m, when used for the purposes set orth.

h. econd, The perforated crank, c, shaft, b a, and hopper, A, in com-ation with the nest of screeus, D E and P, and crooked groove, S, an arranged and operated substantially as set forth, and for the pose specified.

purpose specified. 5.5,153.—Composition for Stiffening Felt Cloth.—Patrick O. Rork, Norwalk, Conn.: I claim the union of alom with a solution either of shellac and borax, shellac and sal-soda, or shellac and ammonia, for the purpose of stiffen-ing hank, hat bodies, hats for ladles' wear, and other articles, in which a greater degree of stiffness is required than the material used possesses of itself. grea

of itself. 55,154.—Carpet Stretcher and Hammer.—F. M. Osborn, Dover Plains. N. Y. Antédated May 22, 1866; I claim the combination, in one machine, of a scretcher, w, and ham-mer, o, arranged and operating with regard to each other, substantially in the manner described, sud for the purposes specified. I also claum the arrangement of the stretcher, w, hammer, o, with the intermediate parts or devices, connecting them with a common lever handle, g, substantially as and for the purpose set forth. 55, 155. Subtogramoan Becompair for Walls. Alongo Palm 55.155

auure, g, substantiany as and for the purpose set forth. 5,155.—Subterranean Reservoir for Wells.—Alonzo Palm-er and John Bean, Hudson, Mich.: We claim the arrangement of the cylinder, A, shaft, B, disks, S and , together with the agitators, d d, when used as and for the purposes grein ensembed

55,156.—Stump Extractor.—Alonzo Palmer and Robert Gilliland, Hudson, Mich.:

Verification and the second se

55,157.-Ratchet Wrench.-William Pierson, Newark, N.

J.: First, I claim the lever-like catch, D, applied as described, with a spring, f, in a mortise in the stock, and in combination with a circum-ferential groove, d, in the exterior of the ratchet socket, the whole ar-ranged substantially as herein described Second, The screw, s, in combination with the catch, D, substantially as and for the purpose herein specified.

55,158.—Manufacture of Caustic Alkali.—Louis Prang Boston, Mass.: I claim the mode herein described of combining any alkali with lime in such a way as to obtain a powder to serve when dissolved as caustic

Iye. 55,159.—Process for Manufacturing Glass.—Samuel Rich-ards, Philadelphia, Pa.: I claim the manufacture of merchantable glass from impure cullet and common fluxes by first melting them and straining the impurities out of them and then taking the product and mixing it with a small portion of ordinary batch, substantially as described. Constructed and arranged substantially as h-rein shown and described.
55,179 - Grain Cleaner and Separator. --B. T. Trimmer, Rochester, N. Y.:
I claim the special c matruction and arrangement of the machine, consisting essentially of the draught passages, d g h i, of the trunk, E, fan, C, shoe, H. beater chamber, H. and beater, M, arranged and operating substa tially as and for the purpose herein set forth. I also claim the combination and arrangement of the passages, d g h i uniting in a common discharge, having the turns or deflections, k t, and the pockets, m, the whole forming a trunk that is connected with the op and bottom of the machine in such a manner as to form a circuit through, substantially as described.
I also claim discharge fan, C, operating above, the whole arranged substantially as the rein specified.
I also claim discribed.
I also claim disched.
I also claim disched.
I also claim disched.
I also claim disched.
I also claim the orthole arrange the substantially as described.
I also claim disched.
I also claim for the outer casing of the frame, substantially as specified.
I also claim forming the disks, M M, of the beater with the star 55,160.-Medical Compound.-Margaret Richardson, Nor

ristown, Pa.: claim a medicine for the cure of cholera and other bowel complaints de of the ingredients herein described and in about the proportions cified. I cla

55,161.-Washing Machine -Charles Roberts, Lake Vil

55,161.—Washing Machine — Charles Roberts, Lake Village, N. H.: Iclaim a washing machine composed essentially of a concave of concentrically arranged rollers, I, nearly touching each other, except a wider space at the top, for the introduction of the clothes, and having a cylinder, c, with elast.cor yielding pressure bars, revoiving unside thereof, the whole to be placed within a tub, or other vessel holding water or suds, substantially as herein specified. I also claim giving the rolls, II. a positive revolving motion nearly equal to and in the same direction as the pressure bars surfaces of the revolving cylinder by means of purious, J J, on said rolls, and a driving cog wheel, H, on the cylinder, or its shaft gearing into said pinions, substantially as here near forth. I also claim the arrangement of the stationary bars, FF, and yielding pressure bars, FF, in the heads of the cylinder.c. substantially as here.

nere:n set forth. n the arrangement of th: stationary bars, FF, and yield bars, EE, in the heads of the cylinder, c, substantially as ibed. pressure ein descri

55,162.-Swival Shackle.-Thomas B. Roach, Folsom Cal: I claim the swivel shackle, constructed substantially as herein de cribed.

55,163. — Training Hop Vines.—Benjamin C. Rogers Stockbridge, Vt.: I claim the arrangement of stakes and lines substantially as herein described, and as represented by the accompanying drawing.

55.164. — Machine for Cutting Succulent Roots for Feed. —Elbert J. Roosevelt. relham, N. Y.: First, I claim the combination of the curved kn.fe. E, attached to the projection, G, of the arch. F, which the hopper C, the parts being constructed and operated substantially as and for the purpose here in recited

constructed and operate substantiation in the entrance of the edge of the second, I claim the groove, M, for the entrance of the edge of the knife, and the hip, N, under the groove, for clearing the throat or space under the edge of the knife, as herein described.

55,165.—Burgiar Alarm.—A, J. Ross, Rochester, N. Y.: I claim the portable burgiar alarm, maste up of the combination of the ularm bell, C and base plats, D, engaged and disengaged by simply changing the position, as described, and the cam plate, d, provided with a series of corrugations or cams, k k, for giving a suc-cession of alarms, as herein set forth.

55,166.—Padjock.—Cyrus W. Salader, Newark, Ohio Antedated May 24, 1366: I claim securing the wards or guards, B, for the key, in the body of the lever. A, or its guivalent, in the manner and for the purpose substantially as set forth.

© 1866 SCIENTIFIC AMERICAN, INC.

55,167.—Padlock.—Cyrus W. Salader, Newark, Ohio: Antedated May 24, 1866: First, I claim the lever, S, or its equivalent, in combination with the lock bar, A, in the manner and for the purpose, substantially as shown and described. Second. I claim the spring, B, or equivalent, in combination with the lever, S, and lock bar, A, in the manner and for the purpose substantially as shown and described.

55,168.—Heating and Ventilating Railroad Cars.—Thos H. B. Sanders, Philadelphia, Pa.: I claim the arrangement of air pipes, P, and registers, R, with hot or cold air chamber, c'c', of stove, S, and fan. B B, combined to-gether as and for the purpose hereinabove described.

55,169.—Churn.—John F. Seaman, Cortlandville, N. Y.: First, I claim the arrangement of bars, O and Y, in their connec-tion with the lever, 2, and penculum weight, L, for the purpose

specified. Becond, I claim churning by an attachment to the bottom of a Becond, I claim churning by an attachment to the bottom of a specified. Third, I claim the arrangement of the springs, 2 and 3, as set forth and for the purpose specified.

and for the purpose specified. 55,170.—Carpet Holder.—E. Shopbell, Ashland, Ohio: I claim the combination of the cleats and button, when used connection with the carpet and mop board, as and for the purpo-set forth. i in

set form. 55,171.—Screw Cutting Machine.—Amos B. Simonda, Youngstown, Ohio: Iclaim the combination and arrangement of the dies, H, movable jaws, F, and stops. J, constructed and operated as described, with each other and with the head, d', of the shafts, D, substantially as and for the purpose set forch. Second, The combination of the spring, M, with the arms, f', of the movable jaws, F, substantially as described, and for the purpose setorth.

5: 10TL. Third, The combination of the sliding conical block. L, gage rod, arms, P and N, and connecting bar, O, with each other, with act, D, and with movable jaws, F, substantially as described and or the purposes set forth.

55.172. -Steam Generator.-Andrew J. Smith, Greenville, Ohio:

while, Ohio: I claim an improved steam boiler, formed by combining the per-orated interior boiler, B, and the water induction pipe, D d' E, with ach other, and with the outer boiler, A, substantially as described, and for the purposes set forth.

Solution and process set for Litting Smoking Tobacco.—H. M Smith, Richmond, Va.: I claim the fine s'cel or iron comb, made single or with two edges to reverse, in combination with the fine steel teeth in the cylinder, and in combination with the screen, operating for the purpose and in the mainer as above described and set fortb.

55,174.—Grain Cleaner.—Geo. Stevenson, Lionsville, Ind., and John J. Crider, Greenfield, Ind.: We claim the combination of the outer drum screen and the in-ner casing, K. provided with a revolving brush, the whole con-structed and operated substantially as described and represented.

structed and operated substantially as described and represented. 55,175. - Cultivator. - Amos D. Stocking, Dowagiac, Mich.: First, I claim the application of a swivel wheel, a, to the rear end of the frame of a cultivator, which is constructed substantially in Becond, Keeping the shovel standards, E, in proper position dur-ing their passaye through the soil by means of the transverse rods, h', and nothest, i, combined with the forward braces, k, substan-tially as described. Third, The pivoted board. G, or its equivalents, arranged trans-strengt and connected to the shovel standard, E, substantially as described. 55.176. - Rotory Funch.

55,176.—Rotary Brush.—Silas Stuart, Sterling, Mass.: I claim the periorated corrugated toothed cylinder, A constructed and operating in the manner and for the purpose herein described

and operating in the manner and for the purpose herein described 55,177.—Tobacco Cutter and Nut Cracker.—Howard Til-den, Boston, Misss: Islaim a tobacco cutter and nut cracker, having the operating lever in the form of the tall of a dog, or other animal, and the jaws that hold the nut corresponding to the mouth of an animal, the operating mechanism, or its equivalent, being contained in the case, H, as herein described. I also claim the combination of the transversing knife or cutter, operated as herein ast forth, with the jaw, V, and the case, H, con-structed as herein set forth.

55,178.—Apparatus for Collecting Floating Oil from Streams.—Hamilton E. Towle, New York City: First. I caum the combination with the squeezing roller of an ap-paratus, constructed as herein described, of a swinging apron or scraper, actuated by means of a sprinz, or equivalent mechanism, and arranged and operating as and for the purposes herein se; forth. forth. Second, In combination with the squeezing roller and swinging scraper, as described, I claim the emploiment of a record scraper, arranged and operating as herein shown and set forth. Third, In combination with the squeezing roller, I claim the lever arms, in which it has bearings, and the rods or bolks, by means of which the pressure of the roller may be regulated, the whole being constructed and arranged substantially as herein shown and de-scribed.

without removing the outer casing of the beater with the star specified. I also claim forming the disks, M M, of the beater with the star points, having opposite sides, g² h², for attaching the wings, ff f, in opposite angles substantially as described. Warthout on Friedrich Villard.

55,180.—Air-cooling Ventilator.—Friedrich Villard, Mount Eaton, Ohio: First I claim the water grate. C. D. constructed substantially as described, for distributing the vater over a number of conductors. Second, In combination with the distributing water grate con-structed and adapted to operate as set forth, I further claim the two tanks, A G, and water elevator. J, for passing the water re-peatedly over the evaporating urfaces, as explained. 55, 181. Ounstra Will, C. Bh. Woorman, Norr, Norle Cittar

beatedly over the evaporating urfaces, as explained. 55,181. - Quartz Mill.—C. Ph. Wagner, New York City: First, I claim communicating an alternate reciprocating move-mant bodily to the lower end of the crushing jaws, I J, and at the same time a vibrating movement to the upper ends of said jaws, so as to produce a rubbing or guiding action and a crushing action combined employed for the purpose by means, substantially as de-scribed. Second, Pivoting the lower ends of the vibrating jaws, I J, or their equivalents, to bearings which hav-a vertical vibration and com-municating a lateral vibration to the upper ends of said jaws, by means, substantially as shown and described.

55,182. -- Sewing Machine. -- Albin Warth, Stapleton,

N. Y.: First I claim the combination of the rak-s. v. w. teelh or pins, b'', slip weight, a', and adjuviable dog, b', arranged and operating in the manner and for he purpose herein specifies. Second, The elastic pad, li u combination with the needle slide, C, pendulum, b, and needle, n, constructed and operating substan-tially as and for the purpose set forth Third, The perforated flat sole shurtle, S, in combination with the shoe, G, and peedle, n, grranged and operating in the manner and for the purpose herein described.

constru scribed.

Fourth, The combination of the curved tail piece, 1¹⁹, and shuttles **5**, for the parpose herein described. Fifth, The take shuttle, S¹, with tongue, e3, and hook. d2, in com-bination with the shoe, G, and needle, n, constructed and operating substantially as and for the purpose described. Sixth, The cavity, h2 d2¹, in combination with the book, d2, and needle, n, as described, so that the loop can be brought in such a position as to allow the needle to pass through it on its subsequent descent.

escent. Seventh. The cavity, c2*, located as shown, in combination with he sole of the shuttle and the shuttle race, constructed and operat-ng substantially as and for the purpose set forth. Eighth, The tracer, y2, and adjustable cloth guide, M. in combina-ton with the design wheel, s2, and with a sewing mechanism, con-tructed and operating substantially as and for the purpose described. ti

55,183.—Lamplighters' Torch.—C. D. Walters and John Wilson, Harrisburg, Pa.: I claim as a convenient article of manufacture the lamplighter's torch, herein described, as represented.

55,184.-Grain Drill.-Levi N. Warren, Milwaukee Wig

W 18.: I claim the inclined metallic aperture plate, K, or its equivalent, the metallic sub tube, p, with flexible joint, the attachment of the rround tubes, q, to the tailing bar, x, all in combination. I also claim the combination of the detachment rod and lever in levating the ground tubes and detaching the gearing wheels at one operation, substantially as described and shown, and for the purpose of continelo

set forth. 55,185.-Cultivator.-Timothy W. Webb, Springfield, 111.: First, I claim the construction of the frame. the timbers, A A, and cross bars, or timbers, B B, so notched and halved together on an angle that the face of the cross bars, B, will place the straight standards, C O C C, in t e proper inclination for supp rileg and bracing the plows or cultivators, substantially as herein described. Second, I claim making corresponding series of holds, e e, through the cross bars, B B for the purpose of bolting and bracing the cultivator standards, C C C C, so that the cultivators may be changed to work either right or left and the spaces adjusted between them, as and for the purpose herein set forth. 55,186.-Tweer.-Joseph Weller, Washington C. H., Ohlo:

Ohio:

Ohio: First, I. claim the construction of a tweer of an annular chamber, B, surrounding a central throat which communicates with the double conteal chamber, G, substantially as described. Second, The construction of the plunger, H, with a head, b', eyiladrical portions, bl b2, and a reduced stem, b3, in combination with the chamber, G, substantially as described. Third, The construction of the plunger, H, with a head, b', eyiladrical portions, bl b2, and a reduced stem, b3, in combination with the chamber, G, substantially as described. Third, The conical ring, J, applied within the throat of the tweer in combination with a contrivance for cleasing the throat, substan-tially as described. Fourth, The oscillating ring, J, provided with wings, e e, in com-linavion with the plunger, H, substantially as described. Fifth, Providing for giving a vertical, and also, an oscillating movement to the sold or holdow plunger, H, by means of a lever, K, substantially as described. 55, 187. — Spring. Rolt. — Glihert, D. Whitmore. Boston.

substantially as described. 55,187.—Spring Bolt.—Gilbert D. Whitmore, Boston, Mass. Antedated May 20, 1866: I claim the improved spring lock as made not only with the bolt retaining mechanism or catches, g h, but with the handle, F, and the inclined or cammed side, c, arranged together and with the bolt and the case and the spring of the bolt, substantially as described. \$5.188

the case and the spring of the bot, sub-tantially as described. 5,188.—Boots and Shoes. Henry Wight, East Cam-bridge, Mass.: I claim the within described constructions of a boot or shoe con-sting of the peculiar formation of the edge of the sole and the con-ostion therewith of the vamp as shown with its edge turned out-ard, the sole and vamp being united by suitable fastenings driven arough the upper into the sole at the bottom of the groove, also the mpl syment of substantially the staple-formed fastening described combination with the construction above claimed. ward, the so

55,189.—Clinching Iron.—Daniel H. Williams, Antwerp, N. Y.: I claim the above-described cylindrical elinching iron, having groove, A A and B B, substantia IIy as set forth.

groove, A A and B B, substantially as set form. 55,190.—Pipe Wrench.—William W. Mills, Janesville. Wils: I clain the combination and arrangement of the toothed jaw, F sleeve, D, spring, A. jaw, B, screw rod, F, all constructed and operat ing in the manner and for the purpose herein specified

55,191.-Thill Coupling.-A. and G. Woeber, Davenport

IOWA: First, I claim the construction of a slot, a, in thill iron, C', in the rear, and obliquely to the bolt, and the application of Inuia-rubber, a', therein as airanged whereby the eve of the thill iron is thus made to have a bearing on the slip without any addition or device to either one or the other or heretofore, substantially in the minner and nor the purposes as herein set forth. Second, The application of the key, E, and strap, D, as arranged in combination with the bolt, c, substantially in the manner and for the purpose as herein set forth.

-Thill Coupling.-A. and G. Woeber, Daven 55,192

55,192.—11111 Coupling.—...
port, Iowa:
First, We claim the application of a double-slotted key, E, as constructed and arranged in connection with the strap, g, as constructed and applied in com bina tion with the grooved slide of the clip, B, and boit, F, substantially in the manner and for the purpose as herein set forth.
The combination of the key, E groove, f, and boit, F, with the adjustable slotted metallic spring, D, substantially in the manner and for the purpose as herein set forth.

55,193

55,193.—Ordnance.—Lemuel Wellman Wright, Thorn-dike, Mass. Antedated May 16, 1866: I claim an improved canon or piece of ordnance as made with the breech, f, the cen ral tube, a, and one or more series of tubes or concentric cylinders, arranged and combined substantially as specified, the woole being united or blaced together in the manner substantially as set torth.

55,194.-Steam Bath.-J. Young, M. D. Williamsburgh N. Y.:

N. Y.: I claim the arrangement within the case, B, which supports the nclosing sheets, of the perforated ateam chamber, A, with deflecto plate, c, substantially as described and represented.

55,195.—Combination of Lenses for Photographic Pur-poses.—Joseph Zentmayer, Philadelphia, Pa.; I claim a doublet made of uncorrected meniscus lenses of dif-ferent spherical curvatures, arranged concentricality or nearly so, substantially in the manner and for the purpose specified. Second, I claim the arrangement of a series of uncorrected menis-cus lenses of different spherical exterior any two of which series when set concentrically, form a corrected, or nearly corrected doublet, substan ially in the manner as specified.

55,196.-Supporter for Ladies' Skirt.-William Bachel

55,196.—Supporter for Ladies' Skirt.—William Bacheller, West Newbury, Mass., assignor to himself and J. Bradbury, Charleston, Mass.:
I claim a skirt supporter, A, madé of sheet metal or other suitable material, and in two parts or sections, secured together by a hinge having each of its wings or leaves fasten.d to the supporter sections in such a manner as to allow a vertical play or motion thereto, substantially as herein described, and for the purpose specified.
55,197.—Buckle Clasp.—Francis D. Ballou, Abington, Mass., assignor to Alfred B. Ely, Newton, Mass.: I claim the buckle clasp, substantially as and for the purpose described.

scribed. 55,198.—Sh ft Coupling.—George L. Baum (assignor to himself and Herman A. Dobster), Bethlehem, Pa.: I clam an improved shaft coupling formed by combining the shell E, key. D, and set screws, F, with the ends of the shafts to be coupled, substantially as described and for the purpose set forth.

coupled, substantianty as described and for the purpose set forth.
 5,199, — Machine for Upsetting Wagon Tires. — Edward Cook (assignor to himself and Bradford Jones), Valparaiso, Ind.:
 I claim in combination with the movable section. I, and the immovable section. C, united by the long screw, H, the inclined clampa, K, D, and the shril and clamping bars, M N, the whole arranged to operate substantially as herein described and represented.

ner and for the purpose set forth. 55,201.—Machinery for Printing Railroad Tickets.— William T. Cushing (assignor to Sanford Harann & Co.), New York City: I claim in machinery for printing railroad tickets and other articles, the teeding roller, substantially as described, in combination with a series of pressure rollers or separate adjustable stocks, substantially as described, whereby tickets of different thickness can be printed at the same time and by the same machine. Second, I also claim the one platen for receiving two series of forms of types in combination with two adjustable beds, substantially a described, whereby the two series of impressions are obtained by the movement of one platen alone.

the movement of one platen alone. 55,202.—Sawing Machine.—Branch W. Durkee, Livon-ica, N. Y. assignor to himself and J. Barns, West Lakeville, N. Y.: First. I claim the arrangement in an adjustable frame of one, or more vertical, with one or more horizontal saws, substantially in the manner and for the purpose set forth. Second, The combination or vertical and horizontal saws in an adjustable frame with the driving drum arranged and operating in the manner and for the purpose set forth. Third, The combination and arrangement of the main carriage with the toggle lever mechanism and weight to render its recipro-cating motions automatic, substantially as set forth.

ag motions automatic, substantially as set form. 103.—Blacking for Leather, Harness, Etc.—Thomas James (assignor to himself, John McCrellish, John Rogers, W. H. James, and C. H. White), Medford, Mass.: laim the within described improvement in blacking for leather posed of the materials specified, mixed in the properties, sub-laily as set forth. Definition of the materials and the properties, subcompose fantially

tantially as set forth.
55,204.—Cupola and other Furnaces.—Philip W. Mackenzie, Jersey City, N. J., and Charles W. Isbell, New York City, assignors to the Smith & Sayre Manufacturing Company, New York City:
First, We claim tie two or more separate chambers, i arranged one above another around the lower portion of the furnace, and each communicating with a separate tweer, or series of tweers, for conducting the air into the same furnace at different levels, sub-stantially as herein set forth, for the purpose specified.
Second, In combination with such air chambers, we claim the valves, u, forming separate communications with the blast ploe for the purpose of admitting the air, and controlling or stopping the admission thereof to the several chambers, substantially as herein described.

described.
55,205.—Apparatus for Preparing Peat.—Samuel Marden (assignor to himself and Dustin Lancey), Newton, Mass.:
First, I claim the combination and arrangement of the corrugated or grooved breakers, q, in connection with the perforated bowl at the bottom of the hopper.
Second, I claim the combination of the lever, d, the pitman, J, the trioping lever, P, and the vertical slider or actuator, e, connected with the combination of the lever, d, the pitman, J, the trioping lever, P, and the vertical slider or actuator, e, connected with the cylinder, x, as aboye arranged and described.
Fourth, I claim the combination and arrangement of the forked lever, q, as connected with the cylinder, x, as aboye arranged and described.
Fourth, I claim the combination and arrangement of the forked lever, q, as connected with the cripinder, x.

ever, q', as connected with the irame, A. 55,206.—Potato Digger.—F. M. Morley, New York City, assignor to himself and J. W. Mouat, Medina, N, Y.: First, I claim a rotating cylindrical screen, F, entirely open through its cen ter and free from obstructions, in combination with the digger or shovel, E, substantially in the manner and for the purpose set forth. the combination of the shovel, E, frame, a, and rank axle, N, substantially in the manner and for the purpose de-withed, disc akle

ribed. Third, Takso claim the sinandards, O, having rotative adjustment a the crank axie, N, to regulate the depth of digging, substantially the manner and for the purpose specified. Fourth, I also claim the combination of the shovel, E, frame, A, ad pivoted drait pole, C, substantially in the manner and for the urpose set forth.

55,207.—Carpenters' Plane.—George Muller (assignor to himself and Henry Joseph Bang), New York

to nillisen and non-City: I claim the sliding box, E, with clamping screw, I, and the forked prize place, F, in combination with the cup plate, D, and bit, C, together with blacing the same in the throat, a, or forward end of the plane stock, 'substantially as and for the purposes set forth and described.

55,208.—Clothes Dryer. — William W. S. Orbeton 55,208.—Clothes Dryer. — William W. S. Orbeton, Haverhill, Mass., assignor to himself and George W. Campbell, Bradford, and George P. Russell, Haverhill, Mass.: I claim the combination of the wheel, A, the adjuster, D, the pulley, S, the posts, H and P, or their equivalents, and endiess line, o, with the lever, h, and lts rope, r, the whole being arranged so as to operate as and for the purpose set forth. I also claim the adjuster, D. constructed substantially in the manner as set forth, and provided with a clamping screw and nut and a journal, d, respectively applied to the post, H, and wheel. A, the whole being ar-ranged in manner, and so as to operate substantially as set forth.

ranged in manner, and so as to operate substantially as set forth. 55,209.—Machine for Turning Boller Flanges.—Edward Paye (assignor to himself and Cornelius H. Dela-menter), New York City: First, I claim the use, in a machine for turning boiler flanges, of a series of hammers, F', acted upon by a cam, b, so that the flanges are turned by a series of blows, as set forth. Second, Making the hammers adjustable on their shanks by means substantially as herein described, or any other equivalent means, so that the same can be adjusted for flues of different diameters. Third, The arrangement of a revolving cam, and cam grooves in crm-bination with the hammers, F, said hammers being constructed and operating substantially as and for the purpose described. Firth, The ciamp composed of two rings, u in combination with the purpose described. Sixth, The cam levers, w, in combination with the rings. 1 and u. and

purpose described. Sixth, The cam levers, w, in combination with the rings, l and u, and with the swivel bar, r', constructing and operated, substantially as and for the purpose set forth.

for the purpose set forth. 55,210.—Stove Pipe Thimble.—James F. Severance (assignor to himself, Eleazer C. Bennett and Oliver H. Wade), East Bridgewater, Mass.: I claim the arrangement and application of two or any other suitable number of adjustable slides, C of, made substantially as set forth, or the tube, B. I also claim the combination and arrangement of the cover, F, with the pipe thimble and its adjustable slides, C C', applied to it in manner and so as to operate, substantially as specified. I also claim the combination and arrangement of the damper with the pipe thimble and the adjustable slides thereof. I also claim the combination the damper, the pipe thimble, the ad-justable slides, with the cover, the whole arranged substantially as specified.

55,211.-Mode of Driving Spindles in Spinning Frame.

James Sutherland (assignor to himself and Joseph M. Mumford), East Hampton, Mass. : claim the combination of the drum A. spindles, a a b b. and ds, c c, the whole arranged and operating in the manner and for purpose herein described.

the purpose herein described. 55,212.—Drop Light Fixture.—S. B. H. Vance and E. M. Smith (assignors to Mitchel, Vance & Co.), New York City: First, we claim the arrangement of an adjustable drop light, D, centrally between two or more curved pipes, B, of a stationary chan delice operating substantially as shown and described, Second, The shield, r n, constructed and arranged in combinat on

© 1866 SCIENTIFIC AMERICAN, INC.

55,200.—Vise.—Peter Crowl (assignor to himself and H. H. Finley). Boonsville, Pa.: I claim, in combination with the movable jaw, A, having a rack upon the side of its stock, the ratchet, F, dog, D, lever, M, and springs, F and N. arranged and operating substantially in the manner and for the purpose specified. 55,213.—Bending Fore and Aft Sails.—William Wood-Third the non-conducting block, v, in combination with the drop light burner, b, and handle, E, substantially as herein set forth, for the purpose specified.

403

55,213.—Bending Fore and Aft Sails.—William Wood-bury (assignor to himself and Mellen Bray), Chel-sea, Mass. :

alam the two jacket ropes, c d, in combination with the said, D, mast hoops, a, arranged and operating substantially as set for the state of the second se

Scribed. 55,214.—Medical Compound.—Ellen V. Conway, (executrix of the estate of James H. Conway, deceased,) Richmond, Va.: I claim the compound or cough mixture, as herein described.

-Thomas

55,215.—Method of Attaching Shoes to Horses, Thom: Henry Ince, Westminster, London, England: I claim the mode here in described of attaching a horse shoe by screw whose heads shall be sunk within the body of the mental, as shown as described, and which penetrate the hoof in a direction parallel, or near so, with the outer wall there of, but without piercing the latter. u a directle ut piercin

30, with the outer wait there exit, but winnut piercing the latter. 55,216.— Preserving: Timber—Frederick Ransome, Ipswich, Kingdom Great Britain: I claim treating timber for the purpose of preserving the same with a solution of silicate of sold or potash, and afterwards with a solution of chloride of calcium or other soluble sait of an alkalin e earth or chlo-ride of aluminium or iron, substantially as described.

55,217.

55,217.—Cigar Machine.—G. Albert Reiniger, Stuttgart, Kingdom of Wurtemburg: First, I claim the adjustable screw clamp, d, in combination with the dexible apron, b, and table, A, constructed and operating substantially as and for the purpose described.

Second, The spring book, j, in combination with the table, A, apron, b, nd roller, a, constructed and operating substantially as and for the pur-ose specified.

55,218.—Feed Water Injector.—John Robinson and James Gresham, Manchester, Great Britain: We claim injectors where the internal nozzles, e' and f' are actuated by a toothed rack and pinion, and are arranged and combined with the external nozzle, c and i, and the sceam nozzle, c, substantially as here-inbefore set forth.

REISSUES.

7.—Machine for Pressing Bonnets, Bonnet Frames, Etc.—W. E. Doubleday, Brooklyn, N. Y., and J. Stewart, NewYork City (assignees by mesne assign-ment of William Osborn, deceased). Patented Aug. 19,1854. Reissued Feb. 17, 1857. Again March 27, 1860. 2.257

1860: First, I claim manufacturing, stretching, or shaping, by means of heat-ed dies, the whole of the bonnet tram (or similar article to be worn upon the head), at one operation, substantially as specified. Second. Manufacturing by stretching, forming or shaping, by heated dies, the flaring face piece and aids crown, of a bonnet, or similar arti-cle to be worn on the head, jointly at one operation, substantially as specified.

58.—Manufacture of Spoons. — Charles Parker and Russell B. Perkins (assigness of Russell B. Perkins), Meriden, Conn. Patented April 1, 1862: fe claim a spoon, the bowl and handle of which are united, substan-iy as described. 2,258.-

We claim a spoon, the bowl and handle of which are united, substan-ially as described. 2,259.—Harvester.—Lewiß E. Reese, Phillipsburgh, N. J. Patented April 10, 1860: Tirst, I claim the combination, with a series of revolving, rising and failing rake and yeel arms, pivoted to a rotating shaft, from which they derive their meson, of a guide which so controls the motion of the rake arms as to cause them to descend into the standing grain in advance of the linger beam, to press the grain back against the cutting apparatus, to sweep across the platform, and discharge the gavel at the rear end thereof, and then to rise and move forward in an elevated position out of the way of the falling grain, without projecting beyond the stubble upon which the driver may ride. Second, A combined reel, and rake with its arms so constructed that they shall have a revolving motionaround their shaft, and a rotating mo-ward when raking off, and uoward when moving forward. Third, The combination of the rake arms with the guide by means of the overlapping projections, stays or rods, i, substantially in manner described, for the purpose of holding the rake having its arm hinged

described, for the purpose of holding the rake to the guide during its entire circuit. Fourth, The combination of a revolving rake having its arm bluged to its shaft at the inner end with a guide located between the rake head and its pivol, whereby I cause the rake to descend into the uncut grain in advance of the finger beam, to press the staks back against the cu-ting apparatus, to sweep across the platform in a horizontal circular path, and discharge the gavel, and then to rise and move forward in an elevated position out of the way of the failing grain, without projecting beyond the main frame, or passing over the head of the driver.

beyond the main frame, or passing over the head of the driver. 2,260.—Horse Hay Fork.—Seymour Rogers, Pittsburg, Pirst, I claim in hay elevators which combine a penetrator and rod with a barb or barbs, attaching such barb or barbs to the rod or lever by which they are operated, substantially as herein described. Second, So constructing the hay elevator, substantially as herein de-sorrbed, as that the rod or lever to which the movable barb or barbs are titached, or are set and discharged shall serve as the handle by which he elevator is suspended and supported. Third, The notches, e and f, in the rod, D, in combination with the 26fore set forth.

2,261.—Car for Transporting Petroleum.—James and Amos Densmore, Meadville, Pa. Patented April

Amos Densmore, Meadville, Pa. Patentea Apru 10, 1866: First, I claim the two tanks, B B, or their equivalents, when con-structed and operating in combination with an ordinary railway car, substantially as and for the purpose set forth. Second, The two tanks, B B, or their equivalents, when set directly, or nearly so, over the car trucks, and when constructed and operating in combination with an ordinary railway car, substantially as and for the purpose set forth. Third, The frame, C C C C, the bolts 1, 2, 3, and 4, and the cleats, H H H H, when constructed and operating in combination with tanks, B B, and an ordinary railway car, substantially as and for the purpose set forth.

orth. Fourth. The steps, F F, the manholes and man heads, D D, the fau-sets, E S, and the run-way, G, when constructed and arranged in com-imation with tanks, B B, and an ordinary railway car, substantially as herein set forth and described.

DESIGNS. 4.—Trade Mark for Lead Pencils.—Lemuel H. Fler-sheim, Chicago, Ill.

2,324.—Pitcher.—Ernest Kaufman, Philadelphia, Pa. 2,325.—Spoon or Fork Handle.—G. I. Mix, Wallingford, Conn. 2,326.—Cook Stove.—George T. Spicer, Providence, R. I.

2,327. - Chandelier.—James F. Travis (assignor to Mitch-ell Vance & Co.), New York City.

RECEIPTS.-When money is paid at the office for subscriptions, a receipt for it will always be given ; but when subscribers remit their money by mail, they may consider the arrival of the first paper a **box-Ads** acknowledgment of our reception of their

2,324.

fands.

The Scientific American.

the second se		server a statement of the server of the serv	
CIRCULAR	1 and 1	SAWS,	BOLT, SPIKE, AND RIVET MACHINES 2,000 made from inchround or square iron. or under that size, are made end sky of ten hours, by one manand boy, on Hardaway's improved
WITH EMERSON'S	N	PATENT	Patent Bolt Machine. Our Spike Machine, for simplicity, durability, quality, and quan- tity of work turned out. is unequaled. Our Rivet Machine is simple, durable, and does good work.
MOVABLE	Prese C	TEETH.	Shop and Territorial Rights for sale by Assignces of Hardway & Sons. WHITE & BUTTERWORTH, P. O. Box No. 292, Baitmore, Md., 17 tf Office No. 2 Exchange Building.
serintive nemphot con	sy skill, less files—saw su always retains its origina itaining infor mation of nd sawing of any descrip N SAW COMPANY, No. k.	value to all parties	DORTABLE AND STATIONARY STEAM ENGINES , 5 to 220 Horse-Power, New and Second-hand, with or without Bollers, of all kinds, ready for immediate deiivery. Shafting Belt, ing, Pulleys, Hangers, Mill Machinery of all kinds, in store and for J. B FULLER, J. B FULLER,
GODDARD'S BU	RRING MACHINE . 3 Bowling Green, New manufacture the	WORKS, York,	24 4] No. 8 Dey street, New York. GOVERNORS.
Patent I Patent Mestizo Wool-b Waste Dus Orders'respectfully s dressing	manufacture the Steel Ring and Solid Pac BURRING MACHINES, urring Pickers, Shake ster*, Gessner's Patent G olicited, and prompt at	king Willows, Wool and ligs, Etc. ention gryən, by ad- L. GODDARD,	THE GILLESPIE GOVERNOR COMPANY, OF BOS- ton, are now manufacturing GILLESPIE'S PATENT HYDRAULIC GOVERNOR, for Water Wheels of every description.
12 tf	No. 3 Bo A PATENT ?-FO ss MUNN & CO., No. 37 I Attorneys for American a uickly prepared. The SC at Cases have been prepa	R ADVICE AND	After a test of five years's service, this Governor has proved itself far superior to any other hitherto in use. Of sufficient power and velocity to run the gate from open wide to close shut in from ten to twenty-five seconds, according to the size of the wheel, yet so extremely delicate in its action, and under such perfect control, that while it moves the gate instantly at any call, it will not run by. Every Machine guaranteed to give entire satisfaction to the purchaser,
	TRIP HAMMERS.		or no sale. TIMOTHY S. HOLTON, Selling Agent of Water Power Department, 13 Kilby street, Boston, Mass.
Persons intendin vited to call and exam CHARLES MERRILL They are very simple	ine Hotchkiss's Fatent A SONS, No. 556 Grand in construction, require harmer. The hammer hare and in the same pla qualed, and many kinds a crop. They are your w	g hammers, are in- Hammer. made by I street. New York. E less power and re- moves in vertical	Also Manufacturers of GILLESPIE'S GOVERNORS FOR MARINE AND STATIONARY STEAM ENGINES. Office 13 Kilby street, Boston, Mass. JOHN S. ROGERS, Treasurer. For sale in New York by J. E. STEVENSON, 40 Dey street, and GEO. TALCOTT, 69 Liberty street.
foundation or walls.	a grop. They are run w used in any building w The medium sizes, for 56 inches floor room. So	working 2 to 4 inch	REFERENCES: F/SHER & NORRIS Trenton, N. J. FRANKLIN MANUFACTURING CO., Paterson, N. J. STEWART & CO., So. Easton, Pa. STEPHEN SANFORD, Amsterdam, N. Y.
ENGINE LATH: to 48 inch swing, Screw Chucks, all sizes, Dies, Ratchets, liamm store, at the lowest rate	ES, NEW AND SE 6 to 26 feet bed. first-clas , Stubbs' Twist Drills and lers, and all kinds of les by	COND-HAND, 16 is tools. Scroll and sockets, Stocks and Machinists' Tools, in J. B. FULLER.	STEPHEN SANFORD, Amsterdam, N.Y. JAMES HUNTER & CO., North Adams, Mass. JACKSON & CO., Nashua, N. H. BELKNAP MILLS, Laconia, N. H. L. W. FAULKNER & SON, Lowell, Mass. METHIDEN CO., Methuen, Mass. WADE & WALWWIRTH. Lawrence. Mass.
24 4]		J. B. FULLER, street, New York.	L. W. FRULAVEN & SON, LOWEN, Mars. METHERN VOL Methuen, Mass. WANUE & WALWORTH, Lawrence, Mass. H. K. KENT, Pitsfield, Mass. NAULY, WOLLEN, C. POLINSWIENCE, Mass. HARLIN, WOOLEN, C. POLINSWIENCE, Mass. TURNER & CLARK MYG. CO. Wolcottville, Conn TROY MILLS, Fall River, Mass. F. C. WILSON & CO. Wedware Mass.
Patentees s PATENT V of the lates Navy Yards	D., CINCINNATI, OHIO, und Manufacturers of all WOOD-WORKING MACT t and most approved d articularly designed for Bash, Billid and Whegi, Felly Whegi, Felly	kinds of HINERY lescription	H. NAYLES & SON, Paccog, R. I. COLLINS CO., Collinsville, Conn A RIMCTON MILL'S Legrence Mass
Car and Agricult	stave and Shingl	e and Leth, aning and Resawing	EED: & BARTON, Taunton, Mass. E. DAVIS & SON, Lawrence, Mass. THOMAS GOODALL, Troy, N. H. ₩ A few of the many testimonials which the Company has re- ceived, In regard to the operation of their Governors, were publish-
Warranted superior t For further particula	co any in use. Send for C rs address J.	Circulars. A. FAY & CO., and Front streets, Cincinnati, Obio,	ed May 19, 1866, in No. 21 of this paper, to which reference is made. 23 tf THE HARRISON BOILER-A SAFE STEAM BOILER.
working Machinery in		& Co.'s Patent Word 4 ly	This new Steam Generator, combines essential advantages in Absolute Safety from explosion, in first cost and cost of repairs, durability, economy of fuel, facility of cleaning, and transportation, not possessed by any other boiler.
•J CHANICS' GUIDE New Inventions. Cont rections for doing busin best mechanical move Steam Engine, with e	ED—THE INVENT .—A new book upon Met atning the U.S. Patent 1 ness at the Patent Office; ements, with description ngraving and description; ; Hints upon the Value	chanics. Patents and Laws, Rules and Di ; 11 2 diagrams of the ons; the Condensing on: How to Invent:	It is formed or a combination of cast-iron hollow subleres,—each b_1 inches in external diameter, and λ_k' the of an inch thick, connected by curved necks. These spheres are held together by wronght iron bolts with caps at the ends. The form is the strongest known; its strength to reast internal pressure year creat.—unwakened as it is
sell Patents; Forms to of Inventors, Assignee ferences, Reissues, Ext	r Assignments; Informa s and Joini Owners; Insi tensions, Caveats, togeth ion in rezard to patents, h scientific tables, and ost valuable work. Price b. 37 Park Row N. Y.	tion upon the Rights tructions as to Inter-	by punching or riveting, which lessens the strength of the wrought iron boiler plate about forty per cent. Every boiler is tested by hy- oradic pressure at 400 pounds to the square inch. It cannot be burst under any practicable steam pressure. Under pressure which might cause rupture in ordinary boilers, every joint in this becomes a saf-ty valve. No other steam genera- tor possesses this property of relief, under extreme pressure without injury to itself, and thus preventing disaster. It is not affected by corrosion, which soon destroys the wrough-
U lytical Chemist,	EELY, CONSULTI No. 26 Pine street. New . Advice, instruction,	York. Assays and	iron boller. Most explosions occur from this cause. It has economy in fuel equal to the best bollers, arising from the large extent and nearness to the fire of its heating surface, as also from the waved line of this surface, which, thoroughly mixing the gases, induces better combustion, and breaking the flame, causes the heat to be more effectually absorbed than in the ordinary tubular or cylinder
A ers, 4½x2; 6½x2; cbasing. [23 5*]	LVERY SUPERI %; 8% x3 feet. Nend for L. E. OSBORN & CO.,		ooller. It gets up steam quickly, and with little fuel. It produces super- heated steam without separate apparatus, and is not liable to prim- ng or foaming. It is easily transported, and may be taken apart so that no piect
MANUFA PA I	7 S !! S A W S !!! GII & MCPARLIN CTURPRS OF TENT G ROUND & Dealers in Files, Gummer OLD SAWS REPAIRED F Works, Hamilton,	s, Belting, etc. ROMPTLY. Ohio.	need weigh more than eighty pounds. In difficult places of access, the largest boller may be put through an opening one foot square It is readily cleaned inside and out. Under ordinary circumstances, it is kept free from permanent deposi ^b by blowing the water en- trely out, under full pressure once a welk. It requires no specia skill in its management. Injured parts can be renewed with great lacility, as they are uniform in shape and size. When renewed the entire boller remains as good as new. The greater part of the boller mill noter need tenewed uniform in sure and sure well.
ENGINEERING full equipment, a	SCHCOL, FRANKI nd offers thorough instr t of living. For Circular G	LIN, N. Y., HAS ruction. Special ad-	A boiler can be increased to any extend by simply adding to its width, and being the multipl cation of a single form, is strength remains the same for all sizes. It has less weight, and takes less than one-half the ground area of the ordinary cylinder boller, without being increased in hight. Any Kind of fuel may be used under this boiler, from the most
	N STEREOPTICON TICONS, DISSOLVING IC LANTERNS, Etc., I of American, European,		expensive to refuse coal dust. Drawings and Specifications free of charge. For descriptive cir- culars or price address JOSEFH HARRISON, JR., Harrison Boller Works, Gray's Perry Road, 18 13* Adjoining U. S. Arsenal, Philadelphia.
graph Views for the s containing 15 Cuts and cation.	amell A Priced and I 56 Pages, will be sent f WILLIAM Y. MCALLI	ree by Ma 1 on appli-	TOOL AND HORTICULTURAL CHESTS FOR SPRING TRADE. A full Assortment of Tool Chests, all sizes, from \$2 up to \$110 Manufactured and for sale by
TO LUMBERME			Send for Circular. GEORGE PARR, Buffalo, N. Y. 21 tf
Eng PORTABLE AND ST. AND SIN They embrace all the are made of the best C gee of explosion and	ines and Machnery, to o ATIONARY ENGINES, GLE CIRCULAR SAW elatest and best improve harcoal No. 1 Iron, there asting much longer that	ur AND OUR DOUBLE MILLS. ements. Our Boilers by lessening the dan- those made of lron	chanics, called the Variety Moulding and Planing Machine, We own
now in general use; an and the workman hip from parties using our satisfactory to any or have no superiors. Ad 23 2*	dill the material is sele is the very best. The f Mills and Machinery, are be that in point (0 full idress, for Circulars and i MANSFIELD MA	cted with grear care, festimonials we have e such as will be very sh and material, we all information,	9 pacents covering the valuable investments matchines with upright mandrels. We hear there are parties manufacturing machines in fringing on some one or more of our patents. We caution the public from purchasing such infringements Our patent secure to us the machine with either iron or wooden table through which are two upright mandrels, having cutters in each head held by a screw nut also, combination collars, saving 75 ner cent in cutters, feed table to plane and cut, irons outside the cutters, preventing wood from taking in a scheme table.
LOR THE PAST	12 YEARS WE HA rth Planer, same Style bi Brooklyn. N. Y. Send STEPTOE, MC	VE BEEN MAK-	unque noid. Also guards acting as plane stocks, making it sale to a boy to run. These machines are manufactured for America and Europe, only at the Hamilton Machine Works, No. 211 East Twenty-second street New York. All communications addressed there will receive promp sitention. Agents solicited. Send for circular giving full description
inclurers regularly, th and adjoining Statess	HE GENUINE FAI 1, and are receiving froi e 24 and 26-in Planers. peak very highly of the th us various styles of acer, and giving largely BIEPTOE, Mo	RRAR PLANER. m the Eastern Manu- Persons in this city see Planers, and are	15 13 A MESSIEURS LES INVENTEURS.—AVIS IMPORT. ANT Les inventeurs non familiers avec la langue Anglaise, e qui préférenaient nous communiquer leurs inventions en Français peuvent nous addresser dans leur langue natale. Envoyes nous un idessin et une description condise pour natre eramen. Toutes som munications seront reques en candence. MUNN & CO., Scientic American odice, No. 57 Park Row, New York

NEW RATES OF ADVERTISING. FORTY CENTS per line for each and every insertion, pay-able in advance. To enable all to understand how to calculate the amount they must send when they wish advertisements published we will explain that eight words average one line. Engravings will not be admitted into our advertising columns, except on payment of one dollar a line each insertion, and, as heretofore, the publishers reserve to themselves the right to reject any advertisement the v may deem objectionable

NOTICE TO ADVERTISERS. Owing to the long list of Patent Claims. the space allotted for advertisements is very much reduced. We have therefore to ask the indulgence of some of our advertising patrons for the omission o their advertisements. Those which are left out this week will appea in the next issue.

TRON PLANERS, JUST FINISHED, FOR SALE .-Patent Mesti
 One 20-foot
 Bed 48x48 inches, Oue 12 " 36x36 " Two 8 " 36x36 " Two 6 " 24x24 "

 Two 6 " 24x24 " Two 6 " 24x24 "

 All New and First-Class Tools, for sale Low and ready for immediate shipment, by 24 4)
 Orders' resp iressing 12 tf CAN I C diate or TWENTY Caveats and 33 a year. 30 NYE'S IMPROVED DAMPER.-THIS ARTICLE, JUST Datented, is one of great product with a state NYE'S IMPROVED DAMPER.-THIS ARTICLE, JUSI patenteo, is one of great practical utility, which every consu-mer wants, and which has been pronou ed by the most scientific and practical men to be superitr to anything of the kind before produced-being adapted alike to the Stove Fundel and Chimney Plue, and must meet an immense sale throughout the country. State, County, and Town Rights for sale. Apply to either of the undersigned. S. R. NYE. F. G. BATES, Barre, Moss. WM. H. HAMILION, Petersham, Mass. or H. CARRUTH & CO. 234 A TMOSP Persons vited to call a CHARLES M They are ver pairs than as sildes; each bi swagipr they done ouicker little noise, an foundation or square iron, c ing full partic THE PHRENOLOGICAL JOURNAL FOR JUNE -Contains Portraits of Hon. Solomon Foot, Thomas Jefferson Aaron Burr, Constance Emily Kent, Jenny Lind, a Group of Moquis or Utah Indians, with upwards of twenty illustrations and sketches ENGINE to 48 incl Screw Chucks Dies, Ratchet of character; also Practical Physiognomy, Love and Lovers, Marriage and Divorce, Celibacy, Revelation and Science, Your Likeness, Strong Men, Hints to Preachers and Sextons, Phy ical Culture, True Politeness, How to Talk, Fashions, etc. \$2 a year, or 20 cents a numstore, at the l 24 4] J. A. FA ber. A new volume,—the 41th,—begins with the next number. Address, FOWLER & WELLS, P F of 24 2 389 Breadway, New York. \$10,000 WORTH OF PUMPS, HYDRAUL-IC RAMS, etc., of every description. Navy Yards Ship Yard Railro Ca Best makers in store, and will be sold at a large discount, by J. B. FULLER, 24 4j No. 8 Dey street, New York. 24 4) WANTED.-1 SELF-ACTING DRAWING FRAME, for Spinning Wool-120 spludies. 1 set double cylinder Wool Cards, to prepare woolf.r spinning on the above-30 inct. 6 Looms, for weaving Woolen Cloths, Tweeds, Jeans, etc. Shearing and Dress, ins machinery ior dressing the cloth. 2 Copper Kettles for dyeing-100 gallons each, all to be of the best quality. Address, with prices, terms, etc., F. E. HARRISON, Andersonville, South Carolina, May 19, 1866, 24 2 Warranted For further Who are the working Mach JUST PU J CHANIC: New Invention rections for do best mechani steam Enginn How to Obtain sell Patents; of Inventors, ferences, Reis ety of useful scientific sub 108 pages. TI dress MUNN GREAT ECONOMY IN FUEL IS OBTAINED BY GREAT ECONOMY IN STEAM SUPERHEATER. Prim-ing is prevented, and PURE Steam furnished to the Engine. Highly superheated steam, of any temperature, for Manufacturing or Chem-ical purposes, produced when required. Is easily attached and v. ry durable. Address ILENIXY W. BULKLEY, 57 Broadway, N. Y. 24 4 TO INVENTORS. — J B. TURCHIN & CO., Patent Office 92 and 94 Dearborn street, Chicago, Ill Patent: procured, etc. Branch Office in Washington, Direct Agencies in Europe. Unusual facilities to procure and sell Paten's in France, and particularly in Russia. 24 2* CHARLE lytical Analyses of useful arts. UNION IRON WORKS, RHINEBECK, N. Y.,-Manufacturers and Dealers in Cotton and Woolen Machiners of every cescr.pilon. Card Clothing, Belting, etc. New York Office 91 Maiden Lane. 21 4* A STRUE ers, 4½ cbasing. STRO 91 Maiden Lane. 24 4* MACHINERY AND MACHINISTS' TOOLS, ALL kind s, including the LEONARD & CLARK PREMIUM LATHE. A 150. Ste: m Engines, Saw Mills, Wood Cutting Machinery, etc., etc. Steamboat and Machinery Revealing at the 24 1) QUASSAICK MACHINE SHOP, Newburgh, N. Y. SAWS! BURGLAR ALARM AND FOG SIGNAL.— DR. VANDERWEYDE will sell a part or the whole of his Patent and improv ments for a new Alarm, worked solely by the flame of common street gus, bein loud like a steam whis ie. It is the cheap-est, best, and simplest Fog Signal and Burgiar Alarm, protecting any extent of property. It may also be attached to clockworks in-tended to awaken persons more effectively than any Uling existing. Address, for more particulars, 1714 Girard Avenue, Philadelphia, Pa. 241 Warehouse ENGINE full equi vantage—the 21 12 Pa. \$10,000. I HAVE AMERICAN AND FOR-cle much in demand. The busine's is a monopoly. I desire to send models to the Paris Exposition, and will sell one half interest in my Foreign Patents, giving a party a rare opportunity to make money. Address for particulars, "0. W. T., Care W. B. & Co.," 23 Broadway. 0^{XY-HY} UM S A Large As graph Views containing 15 cation. D. COGHLAN, MINING AND CIVIL ENGINEER, 57 BROADWAY NEW YORK, Room 33. Reports on Mines and makes, plans of the underground workings, Surveying of all kinds done, as well as Mechanical or other Engi-neering Drawings. Best references given as to long experience in the management of mining and amalgamating works, and of com-petency as a Civil Engineer. 21 52 TO LUM We desir PORTABLE They embra are made of t ger of explosi now in genera and the work from parties of satisfactory is have no super
 petency as a CVII Engineer.
 25 2°

 TOR SALE.—A MILL SUITABLE FOR ANY SMALL Monuracturing purposes, situated in West Norwalk. Conn. Address
 25 2°

 TURNING TOOLS.—MY SUBSTITUTE FOR THE slide rest meets with approval from practical men. It is in-tended for small lathes and light work; will bore out any hole six inches. In diameter and two and a half nches deep; will face flanges, turn a piece in the cluck, or round out a curve. Price \$10. EGBERT P. WATSION, BOX 773, New York.
 23 2* FOR TH ing the made by J. H **F**OR SALE.—ONE OF J. A. FAY & Co.'s MAKE of Woodworth Planers, "Little Giant." is 24 inches wide, has been used about 8 months, is in good r.par, will be sold low. Also, one double, 28 inches wide, same maker, used but little. Stand for particulars. 23 29 STEPTOE, MOFARLAN & CO., Clichmati, Onio. 23 2* FOR SA facturers reg and adjoining constantly ch make for the change. 23 2*

Incentiate, one of the second second

PATTERN LETTERS AND FIGURES (METALLIC)-For Foundervmen, Machiniar, Pattern Makers, and Inventors for lettering Patterns, etc. All sizes w'olesale and retail. 2010^e KNIGHT BROS., Seueca Falls, N. Y. "POWER-LOOM WIRE CLOTHS" AND NETTINGS STIMPSON'S SCIENTIFIC STEEL PENS. – PATENT-de March 20th, 1866. Agencies wanted in every city of the Union. For Terms address 24 2* General Agent, 37 Nassau street, Room 38, sew York. I of all widths, grades, and meshes, and of the most supe-rjor quality, made by the CLINTON WIRL CLOTHI CUMPANY, (0 62t* THE AMERICAN TURBINE WATER WHEEL, PAT-ented and manufactured by Stont, Mills & Temple Davton, Ohio, possesses ne wand valuable improvements, and remedies de fects which exast in all other wheels classed under the name of tur-bine. Per cent of power equal in oversholts guaranteed. For de-scriptive circulars address STOUT. MILLS & SEMPLE, Davton, Ohio or Oliver, Bro. & Co., agents, 45 Liberty street, N. Y., where sample wheels may be seen. IMPROVED STATIONARY AND PORTABLE STEAM Engrues and Boilers, also Saw Mills, Cotton and Hay Preeses, Corn and Flour Mills, on hand and in process of construction Marine Engrues. Iron Steamers, Light-draft River Boats, Barges, Iron Bridges, Tanks, and generaliron work constructed to order. Address 9 26* Continental Works, Greenpoint, Brooklyn, N. Y. WAUGH'S COMBINED SQUARE AND CIRCLE Shears, the most practical Machine for Tinners in use. Ad dress [21 4*] J. WAUGH, Elmira, N. Y. CASTINGS-STOVE AND LIGHT MACHINERY, ALL Founders, on short notice and at low rates. Freehold Iron Founders and Machine Shon, Freehold, N. J. Orders received by 22 4* OAKLEY & KEATING, 184 Water street, New York. FOR WOODWORTH PATENT PLANING ANI MATCHING MACHINES, Patent Siding and Resawing Ma chines address J. A. FAY & CO., Cincinnati, Obio. 3 ly KEP YOUR CARRIAGES AND WAGONS PROPER-ing them run easy and still. Use the Patent Washer Cutter, for cut time certlage washers, pump packing, etc. 18 10* KING & SMITH, Middletown, Conn. OLMSTED'S PATENT FRICTION CLUTCH PULLEY is adapted to any machine that runs with a belt and especial-ly to the driving of lines of shafting where it is desirable to occa-sionally stop a whole line without stopping the main line. Its distinguishing features are simulicity, durability and adjusta-bility, as it can be adjusted to set in motion heavy bodies gently, or together uninstantic. GROVER & BAKER'S HIGHEST PREMIUM ELAS: TIC Stitch Sewing Machines, 495 Broadway, New York 1 tf \$250 A MONTH MADE WITH THE BEST STEN-YAYN, Payn's Block, cor. Church and Cherry sts., Burlington, Vt. 18 tt WIND MILLS-SELF-REGULATING, FOR PUMP-ing, Grinding Grain, and other purposes, from one to thirty horse power. Also, ORVIS'S AMERICAN FARM MILL for Grind ing, manual and the second sec ospeed up instantly. Parties wanting these Pulleys are invited to correspond with WM. M. BETTS, Sole Proprietor, Stamford Machine and Tool Works, 19 13 Stamford, Conn EMPIRE WIND MILL MANUFACTURING COMPANY, Syracuse, N. Y. ROCKWOOD & CO., PORTRAIT, LANDSCAPE, and mechanical pho ogriphers, 839 Broadway, New York. This establishment received two Medals, the highest Premiums awarded at the last Fair of the American Institute, for mechanica photographs. Models, lettere-patent, and drawings photographed 19 Sm ANDERSON & SCHERMERHORN, PATENT AND Model Makers, Gearing Cocks, Valves and Engine. Patterns of every description. Rear No. 47 Ann street, second floor 21 4* PORTABLE ENGINES, SUITABLE FOR THE OIL Regions, from 8 to 20-horse power, with large fire place inde pendent steam feed oump, steam gage, and improved water heater. The most complete and best engines in the market. For particulars address WM. D. ANDREWS & BRO... 1 ti No. 414 Water street, N. Y. UMBER CAN BE SEASONED IN FROM TWO TO four days by Bulkley's Patent at an average cost of \$1 per 1000 frum the green. For cir sulars or information, address C. H. BULK-LEY, 124 Superior street, Cleveland, Ohio. 205* THE CELEBRATED "SCHENCK" WOODWORTH Pianers, with new an 1 important improvements, sre manufac-tured by the Schenck "achine Co., Matrawan, N. Y. T. J. B. SUHENCK, Treas. JOHN B. SCHENCK, Prest. 17 tf M. BAILEY & CO., PROVISION BROKERS, 40 West Fourth street, Cincinnati. Orders for Provi Lard, Tallow, Grease, Oils, etc., carefully and promptly filled. NO MPORTAINT TO BRANCH DECEMBER FOR POWER. KELLEY & LAWS'S Improved Steam Engine Governor, the only overnor that will give the same speed, with high or low pressure 'steam, or the Engune being light or heavy loaded.—is considered y those who have used it to have no equal, and is warranted to ve satisfaction. Send for Circular. LAMB, COOK & CO., Proprietors. 2026 GOULD MACHINE COMPANY, NEWARE N. J. IRON AND WOOD-WORKING MACHINERY, STEAM FIRE E-SCIPER. SEND FOR A CATALOGUE. **FOR PATENT SCROLL SAWS, PATENT POWER** Mortising Machines, Tenoning, Boring and Doweling Machines, Sab, Blind and Door Machinery, of the latest and most improved description, address J. A. FAY & CO. Cincinnati, Ohio. 60tf 13 13 A MERICAN PEAT COMPANY.—THIS COMPANY, having the right to operate under five patents, are now selling Yachunery and Territorial Rights to the same, to manufacture fuel of the best description for steam or domestic use. 12 26* ALBERT BETTELEY, Agent. 42½ Kilby st., Boston. 20 26 WHEELER & WILSON, 625 RROADWAY, N. Y. Lock-stitch Sewing Machine and Button-hole Machine. It **IMPORTANT TO COTTON AND WOOLEN SPINNERS.** William C. Davol's patent mode of working the cam shait, with other valuable improvements, on Sharp & Robert's Self-acting Mule. The above mentioned improvements can be seen on a pplication to MARVEL DAVOL& CO.'S Machine Shop, Other on Pond street. Fall River, Mase. 23 4* **ERICSSON CALORIC ENGINES OF GREATLY IM-**PROVED CONSTRUCTION.—Ten years of practical working by the thousands of these engines in us, have demonstrated beyond caril their superiority where less than ten horse-power is required. Portable and Stationary Steam Engine: Grist and Saw Mills. Cot-ton Gins Air Pumps, Shafting, Pulleys, Gearing Pumps, and General Jobbing. Orders promptly filled tor any kind of Machinery. JAMEE A. ROBINSON, 164 Duane street. cor. Hudson, New York. 10 Jy \$1500 PER YEAR, paid by SHAW & CLARK Biddeford, Me., or Chicago, Ill. 19 13* PEQUOT MACHINE CO., MYSTIIC RIVER, Conn., LO O M S FOR WEAVING TAPES, BINDINGS, WEBBING. RIBBONS, ELAS-TIC GOODS, AND ALL KINDS OF NARROW FABRICS. \$150 A MONTH ! NEW BUSINESS FOR AGENTS [19 13*] H. B. SHAW, Alfred, Ne. FAN
sizes, in store forsale by
12 13*DIFFERENT
LEACH BROTHERS,
No. 102 Liberty street, N. Y. Our Looms will run faster, do more work, are less liable to get out of order than other kinds, and are warranted superior to all others in every respect. Supplies of all kinds furnished for the same. 23 4 REVNOLDS'S TURBINE WATER WHEELS! T^{owers} PATENT POWER AND FCOT-PUNCHING PRESSES the bast in market, manufactured by N. C. STILES & CO. West Meriden, Conn. Cutting and Stamping Dies made to order Send for Circulars. 17 10^o

ENOIR GAS ENGINES, FROM HALF HORSE TO Four Horse-nower. Manufactured at the DRY DOCK IRON WORKS, No. 55 East Tenth Street, New York. 17 10*

WOODWORTH PLANERS, BARTLETT'S PATENT Power Mortise Machine, the best in market. Wood-working Machinery, all of the most a "proved styles and workmanship. No 24 and 6 Central, corner Union stree". Worcester, Mass. 17 11* WITHERBY, RUGG & RICHARDSON.

STEAM GAGES-BATES'S PATENT-GOVERNMENT Gard City Standards-The cheapest and best steam grace ever offered in this market Also Water Gages, Marine Clocks, Regis-ters, Etc. Model making and repairing promptly attended to. Call and Examine, or send for circular before purphabiling elsewhere. REFERFNCES,-Messrs. Hopper and Douchas U.S. Inspectors; Capt. Lord. M. P. Inspector; Messrs. T dd & Rafferty, No. 4 Deg street; New York S. E. Works, Twenty-third street, E. R.; Wash. I. Works, Newburgh. 20 th

PORTABLE STEAM ENGINES-COMBINING THE maximum of efficiency, durability, and economy with the mini numof weight and price. They are widely and favorably known, more than 300 being in use. All warranted satisfactory or no raio Descriptive circulars sent on application. Address J. C. HOAD LEY 4 CO., Lawrence, Mass. 1

A NDREWS' PATENT CENTRIFUGAL PUMPS.-CA-ADDREWS' PATENT CENTRIFUGAL PUMPS.-CA-and irritering lands, wrecking, collerdam, condensers, cotton, woo and starch factories paper mills, tenneries, and all places where a large and constant supply of water is required, these pumps are un equaled. They are compact, require little power, and are not liable to get out of order. For descriptive pamphlet address 1 tf W. D. ANDREWS & BRO., No. 414 Water street, N. Y. to get

STEAM ENGINES -WITH LINK MOTION, VARIA-BLE automatic cut-off, of the roost approved construction; Mik Gearing, Shafting, Hanger, Etc. Address M. & T. SAULT, 728* New Hoven, Conn.

FOR DANIELLS'S PLANING MACHINES, CAR MOR-ITSING, Boring Machines, Car-Tenoning Machines, Car Planing and Beading Machines, Etc., address J. A. FAY & CO., Cincinnati Ohio

RON PLANERS, ENGINE LATHES, DRILLS ANT other machinists' tools, of superior quality, on hand and finish ing for sale low. For description and price address NEW HAVER MANUFACTURING COMPANY New Haven. Conn. Itt

21 8

aru,

dry san " Hink

in use.

Oill ! Oill ! Oil PEASE'S Improved Engine Signal, and for machinery and Burnins, PEASE'S Improved Engine Signal, and Car Oils, indorsed and re-commended by the highest authority in the United States and Eu-rope. This Oil possesses qualities vitally essential for lubricating and burning, and found in no other oil. It is offered to the public upor the most reliable, thorough, and practical test. Our moss skillin anyother, and the only oil 'har is in all cases reliable and will no superior to any other they have used for machinery." For sale only by the Inventor and Manufacturer, F. S. PLASE, No 61 and 63 Main street. Buffalo, N.Y. N. B.-Reliable orders filled for any part of the world. Iti

 Image: State of the state

IMPORTANT TO MANUFACTURERS AND INVENT ORS.-SMITH & GARVIN, No 3 Hague street, New York, Ma chimists and Mode: Makers, are now ready to make proposals for buildingall kinds of light Machinery, Manufacturers' Tools, Models, etc. Satisfactory reference given. 22 44

REYNOLDS'S PATENT SWEEPS THE FIELD! New Improve-ments; Low Prices; Does not Cloz; Has no Complications of Gates or Costly Flume Work; Compact for Shipment; Great Water Saver; THE ONLY WHEEL THAT EXCELS OVERSHOTS. Gold Medal awarded by American Institute for Superiority Agents wanted in GEORGE TALLCOT. very county. GEORGE TALLC 21 13* Late TALCOT & UNDERHILL, No. 95 Liberty

CAMDEN TUBE WORKS (OFFICE AND MANUFAC-tory Second and Stevens streets, Camder, N. J.), Manufacturers of Wrought from Weldel Tube of all sizes; Prace's linger ved (ias Pine Screwing Machines for both Hand and Power; Pipe Vises, stocks. Dies, Taps, Reamers, Tongs, and all other too's used by steam and gas fitters Also Upright Drill Presses forboth band and power, constantly on hand and ready for deivery. 22 4*

PRESSURE BLOWERS

PRESSURE BLOWERS-FOR CUPOLA FURNACES, Forges and all kinds of Iron Works. The blast from this blower is four times as strong as that of ordinary fan blowers and fully equal in strength to piston blowers. when applied to furnees for melting iron. They make no noise and possess very great durabil-ty, and are made to run more economi ally than any other blowing machine. Every blower warranted to give entire satisfaction. Ten sizes, the largest being sufficient to melt sixteen tuns of pig iron in two hours. Price varying from \$40 to \$345. FAN BLOWERS, from No. 1 to No. 45, for Steinships, Iron Mills, Ventilation, Etc., manufactured by B.F. STURTEVANT, 1.tt No. 72 Sudbury street, Boston, Mass.

A NDREWS' PATENT OSCILLATING ENGINES. Double and Single Engines, from ½ to 125-horse power, fi ished at short notice. These engines leave the shop ready for use require no special foundation; are compact, light and simple, an economical of power. For descriptive pamohiets and price list ad dress the manufacturers, W. D. ANDREWS & BRO. 1 tr No. 414 Water street, N. Y.

SETS, VOLUMES AND NUMBERS. Entire sets, volumes and numbers of SCIENTIFIC AMERICAN (Old and New Neries) can be subplied by addressing A. B. C., Box No 715, care of MUNN & CO., New York. 5 tf

MODELS, PATTERNS, EXPERIMENTAL AND other Machinery, Models for the Patent Office, built to order by HOLKE & KNEELIAND, Non, 528, 530, and 542 Water street near Jefferson. Reier to SCIENTIFIC AMERICAN Office. 11 tf

RARE CHANCE FOR INVESTMENT.-FOR SALE.

STEAM BOILERS CLEANED AND KEPT CLEAN.-N. SPENCER THOMAS'S Extract of Hemlock Bark. Cheapest and Best article ever discovered for removing and preventing scale in Boilers. Acts like a charm. Price only Ten Cents per pound. Send for circular. Address the Manufacturer, N. SPENCER THOMAS. 20 cow tf Painted Post, Steuben Co., N. Y.

CLOCKS FOR TOWERS, OFFICES, ETC., ALSO Glass Dials for illuminating. Address 713eow*j JOHN > HERRY, Oaklan : Works. Sag Harbor, N. Y.

SCHOOL OF THE MASSACHUSETTS INSTITUTE OF Technology, Boston — A professional school for the Mechanical, Civil, or Mining Engineer, Fractical Chemist, Build-r, and Archi tect; also provides a general edu- fon founded upon the Sciences, Modern Languages, and Mental and Political Philosophy. Regul-sites for admission - Artthmetic, Algebra, Geometry. Engl sh Grammar, Geography, and the rudiments of French. Examinations for admission, June 4 and Sept 20. Special students admitted to partial courses without examination. For catalogue apply to 6 13cow⁺ WM. P. ATKINSON, ry Secreta

WOOD-WORKING MACHINERY.—THE SUBSCRI-BER is Agent in New York for J. A. Fay & Co., C. B. Rogert & Co., Ball & Williams, Richardson, Meriam & Co., H. B. Smith, Gray & Woods, Lane & Bodley, D. Doncaster, and all other manufacturer of Wood-working Machines. S. C. HILLS, No. 12 Platt st., d

MPORTANT TO MANUFACTURERS USING STEAM

TOWERS' ALCOHOL PROCESS OF TANNING. Attented Dec. 1865; requires but one-third the time necessary by any ther process. It will tan the heaviest hides in less than two months It will akse better leather and more of it. Caltskins tanned by it will average a quarter of a pound more weight than can be obtained by any known process. The leather is botter. Everyone knows the oreservative effect of alcohol upon all animal matter. It is applicable either to kimed or sweated skins or hides. From weated skins can be made upper leather as pliable and sole leather is easily sowed, as any limed beather in the market. No confidented to the use of this process, for less than one hundred lollars.

No complicated or expensive machinery is increase. Any tainery may be adapted to the use of this process, for less than one hundred dollars. Specimens of the leather and the operation of the process may be seen, and any further particulars obtained, at the office, No. 30 Hanover steet, Boston. 21 13* L. FREDERICK RICE, Agent.

WINTER'S IMPROVED CIRCULAR SAW MILL, with LANE'S PATENT SET AND FEED WORKS, the sim-plest and most effective device known. Labor-saving and time-

plest and most entective upvice anown. Labor and the saving. The entire log, of any length, instan'ly and unerringly set through-out by the sawyer, with a single motion of the hand. The world challenged to produce its equal. The patentee (Mr. Lane) will wager \$10000 that the mild can be made to cut from se-lected timber 20,000 feet of inch boards in twelve consecutive hours. And this is by no means a limit to its capacity. What rival in-terest, or who else will accept ? Open to all. Pamphlets furnished. Address WINTER & CO.

WINTER & CO., No 40 Broadway, M. Y.

TOPLIFF'S PERPETUAL LAMP WICK!

For the use of Coal Oil Lamps, the most useful invention of the age, NEEDS NO TRIMMING, consumes less oil, and gives more light than the common wicks. Samples sent for 20 cents, or two tor 30 cents. Addrose MURPHY & COLE, sole manufacturers, Jersey City, N. J. N. B. To delars, and those who wish to become agents, we of

Cit7, N. J. N. B. To dealers. and those who wish to become agents, we of for hiberal inducements. Travelinz agents can easily make from \$5 to \$20 per day. Orders by mail promptly attended to. 22

PLANS AND SPECIFICATIONS Prepared for Marine, Railway, and Manufacturing Machinery of every description

Prepared for Marine, Railway, and Manufacturing Machinery of every description. STEAN VESS ELS AND MACHINERY, STEAM ENGINES, NEW AND NECOND-HAND, Bought and sold on Commisson. Hoisring Engines, STEAM FIRE ENgines. STEAM, POWER, AND HAND POURPS, SHAFTING, HAAGERS, AND PULLEYS. Glfard's Injec-tors, Steam and Vacuum Gages, Blast Pressure Gages. Sewall's Sa innome'ers, Reliance Damper Regulators, Water Gages. Hydraulic Jacks, Dimpfel's Patent Fan Blower. ROEDLING'S PATENT WIRE ROPE for sale. 204 171 Broadway, New York.

SHAPERS, HAND LATHES, PUNCHES, and DIES. Also, all kinds of Machinery made to order, by 21 4* STOCKMAR & DUVINAGE, 580 Hudson street, N. Y

21 4* STOCKMAR & DUVINAGE, 550 Hudson street, A. J ALUABLE REAL ESTATE IN RICHMOND, VA., FOR SALE OR LEASE. We are authorized to sell or lease four half-acre lots in the heart of the business portion of Kichmond adjoining the celeorated Gallego Mills and Shoccoe Warehoue. An abundant water power can be obtaine 1 from the Basin of the James River and Kanawha Canal, which is very near the propery. A most any description of Manu-facturing Establishment, in Richmond, would vield great profits at vantages for such enterprises. The Lessee or Purchaser could buy, ac reisonable rates, a large quantity of valuable building materials now on the lots. Liberal Forms will be extended to persons giving good security. For particulars, apply to HARRISON, GODDIN, & APPERSON. Richmond, Va.

BIND YOUR OWN MUSIC, NEWSPAPERS, ETC. Use ADHESIVE BINDING TAGS (Heyl's Patent). Circulars and samples, etc., sent gratis. Address H. R. HEYL & CO., 113 Sonth 4th street, 214

22 3*

K ENDALL'S \$1 BAROMETER or Weather Indicator sent freefor \$1, Government money. Dealerssupplied. Agents wanted. [21 4*] D. B. KENDALL, Box 188, Syracuse, N. Y.

406

The Scientific American.

CONNER'S SCREW WRENCH.

That so simple an implement as the common screw wrench should be made the subject of a number of patents, is perhaps surprising; but whenever strength and facility of handling can be secured by an alteration, such alteration is an improvement and is worth patenting. The implement now under consideration appears to be a strong and well-made article. It is fully described below.

This improvement consists in forming with the hab or outer jaw of the wrench, and projecting at right angles from its inner face, a hollow cylindrical tube having a slot extending the whole length, in which

slides and is guided the movable jaw.--The heel of the movable jaw is made in a tubular shape, and fits in the said cylinder.

In the engraving, A represents the outer jaw, and B the inner jaw. C is the handle; D the screw that moves the inner jaw. The shank of the screw, D, is rigidly secured to the handle, C. A screw thread is cut through the inner portion of the movable jaw, through which the screw. D. passes, and by which it is moved. The end of the screw passes through the outer jaw and is allowed to turn freely in position, so that the inner iaw is readily moved back and forth on the screw.

This invention was patented February 6, 1866, through the Scientific American Patent Agency by T. J. Hennessey, to whom it was assigned by J. C. Conner, the inventor, before the issue.

Further informa-

tion may be obtained by addressing Mr. Hennessey, No. 81 Beaver street, New York.

Remarkable History of a Torpedo Boat, General Maury's report of the defence of Mobile narrates the eventful history of a torpedo boat as follows:-" It was built of boiler iron, was about 35 feet long, and was manned by a crew of nine men, eight of whom worked the propeller by hand. The ninth steered the boat and regulated her movements below the surface of the water. She could be submerged at pleasure to any desired depth, or could be propelled upon the surface. In smooth still water her movements were exactly controlled, and her speed was about four knots. It was intended that she should approach any vessel lying at anchor, pass under her keel, and drag a floating torpedo, which would explode on striking the side or bottom of the ship attacked. She could remain submerged more than halt an hour without inconvenience to her crew. Soon after her arrival in Charleston, Lieut. Payne, of the Confederate navy, with eight others, volunteered to attack the Federal fleet with her. While preparing for their expedition the swell of a passing steamer caused the boat to sink suddenly, and all hands, except Lieut. Payne, who at the moment was standing in the open hatchway, perished. She was soon raised and again made ready for service. Lieut. Payne again volunteered to command While lying near Fort Sumter she capsized and her. again sunk in deep water, drowning all hands except her commander and two others. Being again raised and prepared tor action, Mr. Aunley, one of

her in Cooper River. While submerged at great depth, from some unknown cause, she became unmanageable, and remained for many days at the bottom of the river with her crew of nine dead men. A fourth time was the boat raised, and Lieut. Dixon, of Mobile, of the 21st Volunteers, with eight others, went out of Charleston harbor in her, and attacked and sunk the Federal steamer *Housatonic*. Her mission at last accomplished, she disappeared forever with her crew. Nothing is known of their fate, but it is believed they went down with the enemy."

EVANS'S WEATHEB STRIP.

This invention relates to an attachment which may be readily adjusted to the sills or lower portions of French window or door frames, so as to prevent wind or rain from passing under the sash or door, as shown in Fig. 1, in which A represents a strip rabbeted or grooved upon the under side, which is fitted to a tongue or projection upon the upper side of the sill, as shown in the transverse view, Fig. 2. At the outer edge of the strip is a rabbet or projection, extending up a suitable distance above the lower edge and outside of the sash, C. When it is desired to close the joint underneath the sash, the eccentric lever, D, is turned up, which brings the eccentric portion of the lever against the upper side of the sill, which raises the strip against the bottom of the sash and the rabbeted portion snugly against the inside of the sash, thus rendering the joint proof against wind and rain. These attached strips may be made of either wood or



metal, and when properly constructed, will be found of vast benefit to those who use the casement window.


Rights for the sale and use of this invention may be obtained of Edmund C. Evans, Cabinet, Pa. It was patented March 13, 1866. [See advertisement in another column.]

RYERSON'S CHURN.

This invention consists in the combination and arrangement of gear wheels with the dasher of a churn and their supports.

again sunk in deep water, drowning all hands except her commander and two others. Being again raised and prepared for action, Mr. Aunley, one of he constructors, made an experimental cruise with

means of hooks and eyes, the cover to which the sup' porting frame, G, and inclined guides or braces, A A are attached. To this frame, G, are attached the spur or driving wheel, B, which meshes into a corresponding pinion, C, both of which run in suitable bearings. Upon the inner end of the shaft of the pinion, C, is a crank wheel, O, to which is attached the pitman, I, which is connected to the upper end of the dash handle, E. The pitman may be connected at any point of the dasher handle, E, and adjusted to any desired position by means of thimble or band and set screw, J. At the outer end of the shaft of the spur wheel, B, is a crank, H, by which the churn is operated.



It is claimed by the inventor that this churn is easy, rapid, and perfect in its operation.

The invention was patented Feb. 27, 1866. Further information may be obtained by addressing the inventor, Ira J. Ryerson, Box 30, Princeton, Ind.

THE whole army of Prussia has been placed in marching order, and the soldiers are chiefly supplied with bre ech-loaders on the needle principle. The Austrian army is supplied with excellent muzzleloaders.



INVENTORS, MANUFACTURERS.

The SCIENTIFIC AMERICAN is the largest and most wide'y circulated journal of its class in this country. Each number con tains sixteen pages, with numerous illustrations. The numbers for a year make two volumes of 416 pages each. It also contains a full account of all the principal inventions and discoveries of the day Also, valuable illustrated articles upon Tools and machinery used in Workshops, Manufactories, Steam and Mechanical Engineering Woolen, Cotton, Chemical, Petroleum, and all other manufacturing and producing interests. Also, Fire-arms, War Implements, Ordnance, War Vessels, Railway Machinery, Electric, Chemical, and Mathematical Apparatus, Wood and Lumber Machinery, Hydraulics, Oil and Water Pumps, Water Wheels, Etc.; Household, Horticultural, and Farm Implements—this latter department being very full and of great value to Farmers and Gardeners. Articles empracing every department of Popular Science, which every body can understand and which every body likes to read.

stand and which every body likes to read. Also, Reports of Scientinc Societies, at home and abroad, Patentlaw Decisions and Discussions, Practical Recipes Etc. It also con tains an Official List of all the Patent Claima, a special feature of great value to Invectors and owners of Patents. Published Weekly, two volumes each year, commencing January

and July.

Per annum	\$3 00
Six monthe	1 50
Ten Copies for One Year	
Canada subscriptions, 25 cents extra.	Specimen copies sent fro
Address	

MUNN & CO., Publishers, No. 37 Park Row, New York City

NO. 31 FARK NOW, New York City Messrs. MUNN & CO. have had twenty years' experience in procuring Patents for New Inventions. Inventors who may have such business to transact can receive, free, all needful advice how to proceed.

FROM THE STRAM PRESS OF JOHN A, GRAY AND GREEN