

A WEEKLY JOURNAL OF PRACTICAL INFORMATION, ART, SCIENCE, MECHANICS, CHEMISTRY AND MANUFACTURE

Vol. XIV.---No.16. (NEW SERIES.)

NEW YORK, APRIL 14, 1866.

Improved Hot-air Furnace, It is a well known fact to all who have given at-

gention to economy in burning fuel that it is used to

Ireat disadvantage in ordinary stoves and ranges.

n cooking stoves particularly the spaces are so

H. G. Agency. For further information address

Dayton, Spencer House, Cincinnati, Ohio. DEVIATION OF THE COMPASS IN IRON SHIPS

At a meeting of the Royal Institution of Great cramped and the passages so contracted that the products of combustion, smoke and gas, completely choke them, so that all the draft that can be ob-viation of the Compass in Iron Ships."

myself to an attempt to explain the principles on which the forces which cause the deviation act, and the principles on which the deviations produced can be reduced to law, and to stating generally what has been accomplished, and what remains to be accomplished.

General Considerations.-1. A magnet is a bar of steel, the ends of which have opposite properties:

an energetic fire. A great deal of attention can be profitably bestowed on the common cooking stoves, for they are by no means economical, or so efficient, as they should be for the coal consumed.

tained is required to have

The furnace here shown is intended for heating purposes. It is a moist hot-air furnace; so arranged that the air is charged with steam or moisture, as it passes into the apartments to be warmed, and deprived of the dryness which is so distressing to many and so apt to induce diseases of the throat.

In construction this furnace is simple. It is easily cleaned when loul, and requires no complicated array of dampers to render it effective. It is only necessary to build the fire and keep it burning, and the rest of the duty is done by the furnace itself.

In detail it is a structure, A, filled in with nonconducting material, B, so as to confine the heat in the center and prevent it from radiating. At the bottom of the furnace is the fire-pot, C, communicating with the combustion chamber, D, by segmental openings in its upper part. Above this fire-pot are the hot-air passages, E, surrounding one another and fitted with pipes, F G H, to convey cold air as fast as that already heated escapes.

The smoke-pipe is at I, and the hot air is distributed about the building from the openings, J.

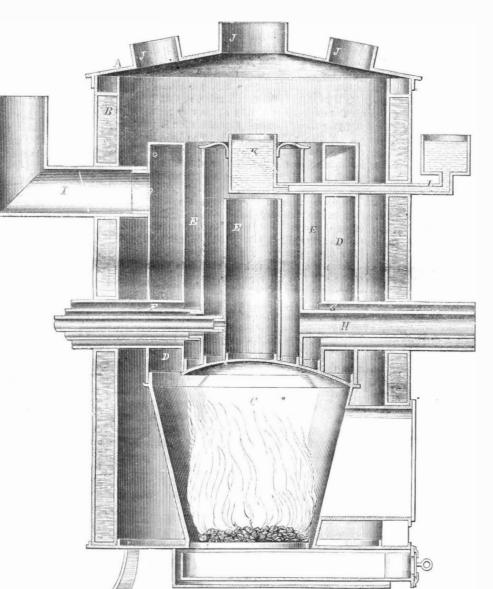
A supply of water is maintained in the central vessel, K, through the tank and pipe, L. This being kept full continually insures the proper degree of moisture in the heated air. These are the principal parts.

This furnace seems to be very well designed for its purpose. The chamber wherein the products of combustion unite is large and roomy and is directly exposed to a high heat from the fire-pot crown. It is necessary that this should be so to insure ignition, or at least combustion of the smoke and gas. It should prove economical and efficient. A patent pending through the Scientific American Patent

DAYTON'S MOIST HOT-AIR FURNACE The deviation of the compass is a subject of great | present is the same as if there were a blue pole 2010 and increasing importance, owing to the great and

increasing amount of iron used in the construction of vessels, and the consequent increase in the amount of the deviation and in the apparent irregularity of its laws.

On the present occasion it will be necessary for me to omit altogether some of the most important and most interesting parts of the subject, viz., first, the mathematical part, including algebraical formulæ, arithmetical processes, and graphic constructions of great interest and utility; and secondly, the numerical results for different ships and classes of ships which have been obtained from the reduction and discussion of observations made in a large umber of ships in the Royal Navy. I must confine | further, the magnetism will be reversed; the amount



to the west of north, and 68° below the horizon, and a red pole $20\frac{1}{2}^{\circ}$ to the east of south, and 68° above the horizon. This direction is called the line of force, or the line of "dip." If we hold a soft iron the line of dip, it becomes instantly magnetized, se north or lower end becoming red, the south or upper end becoming blue. It we hold the rod vertically, the lower end will still be red, but of less intensity, the upper end blue, also of less intensity. If we hold the rod horizontally north and south, the north end will be red, but of still lower intensity. If we now turn the rod in the same horizontal plane, its magnetism will diminish till it becomes east and west, when it will be neutral, and if we turn it still

N. and S. (north and south), but to avoid the confusion which would be occasioned by speaking of the magnetism of the north end of the needle or of the north end of the earth as south magnetism, it is convenient to distinguish them as red and blue (which may be remembered from R occurring in north and U occurring in south.)

they are generally marked

\$3 PER ANNUM

IN ADVANCE

The property is that the red end of one magnet attracts the blue end. and repels the red end of another magnet, and vice versa.

If we lay two 'magnets at a little distance in the same line with unlike poles turned to each other, and lay a soft iron rod in the interval between them, the soft iron rod will be magnetized by induction; the end next the blue pole of one magnet will become red, the end next the red end of the other magnet will become blue. If we turn the rod about its center, it will gradually lose its magnetism, till, when at right angles to the line of magnetization, it will be neutral, and if we turn it further, it will become magnetized in the opposite way.

The earth is a magnet, having a blue pole in latitude 70° N., long. 96° W., and a red pole in lat. 75⁰ S.,and long. 154° E. The direction of the magnetic force in London at of the changes will be greatly increased by hammering the rod in each position. In a rod which I used, the effect was increased by hammering from 12 to 80, or between six and seven fold. If the iron had been perfectly soft it results from the experiments of Weber and Thalen that the effect would have been about 36.

A sphere of soft iron will be magnetized in the same way however held. The diameter in the line of dip will be the axis of magnetism, and the lower and north half of the surface will be red, the upper and south half blue.

In bodies of any other shape the effect will be similar, though less regular, if the shape be irregular.

In an iron ship, on the stocks, intense magnetism is developed by the process of hammering; red magnetism being developed in the part of the ship which is below and toward the north, and blue magnetism in the part which is above and toward the south

As the usual position of the compass is near the stern, it follows that in the case of ships built head north, the compass is in a position where there is an intense blue magnetism drawing the north end of the compass strongly to the stern and downward, and generally producing a very large deviation, besides a large heeling error. In such ships it is of importance to have a standard compass well forward.

In ships built head south, there will generally be less deviation and little heeling error in the usual position of the compass.

In ships built east and west, the amount of deviation is generally small, but is less regular than in ships built head south.

Theoretical Representation of the Deviation. we place a magnet before the compass with its blue end turned to the compass, it will draw the north end of the needle to the ship's head, and as the ship turns round, there will be, in the first or eastern semicircle, a deviation of the north point of the compass to the right hand or east, in the second or western semicircle, a deviation to the left hand or west. This would produce one part of what is called the "semicircular" deviation.

The effect of the two magnets and the one iron rod, which we have considered, make up the whole of what is called the "semicircular" deviation.

If we place a soft iron rod vertically in front of the compass, with its upper end at the level of the compass, this end, which will be blue, will attract the north end of the needle, and produce a deviation of exactly the same kind as the magnet which we have considered. It will, therefore, simply increase the semicircular deviation caused by the first magnet. If the red end of the imaginary magnet, or the lower end of the imaginary rod, be nearest the compass, or if the magnet or rod be abaft the compass, an effect of the same kind, but in an opposite direction, will be produced.

A magnet to starboard or port of the compass will produce a similar effect, except that a deviation of one kind will be produced when the ship's head is on the north semicircle, and of the other kind when on the south semicircle. This is the other part of the "semicircular" deviation.

If we lay a horizontal soft iron rod in front of and directed to the compass, it will easily be seen that when the ship's head is N. S. E. or W. it produces no deviation. When N. E. and S. W. it produces a deviation to the right hand or E. and when S. E. or N. W. a deviation to the left hand or W.; it therefore produces what is called the "quadrantal" deviation.

A horizontal soft iron rod directed to the compass. but placed to the starboard or port, will produce an effect of exactly the opposite kind, and would correct that produced by the first rod; but if the second rod, instead of being on one side, passes, as it were, through the compass, it will produce exactly the same effect as the first rod. The two rods will then conspire to produce the quadrantal deviation.

A quadrantal deviation of the same kind will be produced if the first rod instead of being on one side of the compass passes through it, provided always that its force is less than that of the transverse rod.

The magnets and soft iron rods we have imagined must not be considered as mere possible cases, but as representing truly the actual case in all ships.

Poisson's general formulæ for the action of induced magnetism, which interpreted amount to this-that the effect of the iron of any body, however irregular, on a magnetic particle, is exactly the same as that of nine soft iron rods and three magnets. When the iron is symmetrically distributed, as in a ship, the rods are reduced five in number, viz., the four we have considered, and the fifth lying fore and aft, with one below the compass, which would make the heeling error greater or less with the ship's head north than it is with the ship's head south, but this is not an effect of much importance.

Effect in Particular Ships .- In wooden ships the semicircular deviation is represented by the effect of a single vertical rod of soft iron in front of the compass, and the quadrantal deviation is very small.

In iron ships the semicircular deviation is generally represented by the effect of a magnet at the part of the ship which was south in building, with its blue end turned to the compass.

Armor-plated ships are generally plated after launching; the semicircular magnetism is greatly affected by the position in which they are plated. If they are plated in the direction opposite to that in which they are built, the deviation is generally diminished; when they are built, the semicircular deviation is generally increased.

Change of Deviation from Time.-What we have called the permanent magnetism is in truth only subpermanent, and changes much, particularly if the ship is exposed to blows or strains, so that the semicircular deviation generally alters very much in the first year after building. The alteration is generally a diminution, although it might be an increase if the compass had by accident or choice been placed in a position where the semicircular deviation from induced magnetism exactly counteracted that from the permanent magnetism.

In consequence of this change the Government has, on the recommendation of the Superintendent of the Compass Department, laid down a rule that no iron ship shall be taken up as a transport till it has made one long voyage.

There is a very remarkable change in the capacity of the soft iron for receiving magnetism by induction, which seems to indicate some molecular change in the iron, viz., that it becomes less susceptible of induction by the lapse of time. The effect of this on the strength of the iron is one of the most important points to which attention is now directed.

Change of Deviation from Change of Place.-When ship sailing south reaches the magnetic equator, the earth's magnetism acts horizontally. The vertical soft iron rod which I have imagined will then have no magnetism, and the semicircular deviation arising therefrom will disappear. When she goes into south magnetic latitudes, the upper end will now become red, and will repel the north end of the needle, and change the direction of the semicircular magnetism caused by the rod.

There will be no corresponding change in the semicircular magnetism caused by the permanent magnetism, except that near the magnetic equator the directive force of the earth's magnetism being greater than in England, the amount of deviation which the same disturbing force produces will be proportionately diminished.

Careful observations on the changes which take place in the deviation of iron ships in different latitudes are much wanted. They are being made in some of Her Majesty's ships now in the South, but there are no means of procuring such observations from merchant ships.

No change is produced in the quadrantal deviation by a change of the ship's geographical position.

Effects of Special Arrangements of Iron.-The upper or lower ends of all vertical masses of iron produce powerful effects on the needle.

The stern post, iron stanchions, funnels, gun turrets, generally produce large deviations, but if the place of the compass is judiciously selected, they or some of them may be used as correctors.

Horizontal masses of iron, such as deck-beams, produce a great effect, generally increasing the quadrantal deviation and diminishing the directive force. Both causes of error may be reduced by They are, in fact, the physical interpretation of having as little iron as possible immediately below

the compass, or within a cone traced out by a line passing through the compass, and making an angle of 54° 45 with the vertical.

DESIDERATA.

I. Royal Navy .- The only desiderata seem to be that greater attention should be paid to the preparing a place for the standard compass, and to the position of the ship in building and plating. The position of the standard compass should be shown in the drawings of every ship, which, before being finally settled, should be submitted for the observations and suggestions of the Superintendent of the Compass Department.

Ships should be built as much as possible head south, and should be plated in the opposite direction to that of the building.

Caretul recommendation as to the special points to be attended to have been submitted to the Admiralty by the present Superintendent of the Compass Department, and we may hope that much benefit will be derived from them.

A proof of what may be effected in this way, has already been given in the case of several of the ships of the Imperial Russian Navy, in which the arrangements made under the superintendence of Captain Belavenetz have greatly reduced the amount of deviation.

II. Mercantile Marine .- This is a more difficult question, from the want of any general superintendence, or any mode of establishing a uniform system, or any opportunity of receiving, recording, reducing, and discussing the observations made.

Till some change takes place in this respect, it is not probable that much improvement will be introduced, or that merchant ships will make their due contributions to the advancement of science.

What seems desirable is-

.1 That in all iron steam passenger ships there should be a standard compass distinct from the steering compass, placed in a position selected from the small and uniform amount of the deviation at and around it.

2. That the deviations by the standard compass should be ascertained and returned to a department of the Government.

3. That these deviations should be carefully recorded, reduced, and discussed by a competent superintendent.

Many indirect advantages might be expected to flow from following, in these respects, the example of the Royal Navy.

THE ATLANTIC TELEGRAPH---MEETING OF THE NEW COMPANY.

The Anglo-American Telegraph Company has been established for the purpose of executing, in the course of the present year, the enterprise of loving a submarine cable between Ireland and Newfoundland. so as to connect telegraphically the Old World and the New, and to raise the cable partially laid last year in order to complete a second line to America. An important meeting was held on the 14th of March, in the Common Hall, Hackin's hey, Liverpool, for the purpose of having the prospects of the undertaking fully explained. It was very numerously attended by some of the leading ship owners and merchants of the town, and by the representatives of the various telegraph companies.

STATEMENT OF THE ELECTRICIAN.

Mr. Varley, electrician to the company, made a long statement, from which we extract the most interesting portions. He said that Prof. Wm. Thomson, professor of natural philosophy at the University of Glasgow, who was second to none in mathematical engineering, had gone very carefully into the question relating to the effect of the water upon the operation of laying and recovering cables. And from the fact that the strain on the cable was only fourteen hundred weight during the operation of paying out, he was enabled to calculate precisely what was the action of the water during the operation of submersion; and he had found that the cable from the ship, owing to its light specific gravity, and the resistance which it experienced in passing through the water, sank so slowly that the cable from the stern of the vessel to where it touched the ground followed an incline extending over a distance of no less than seventeen miles from the stern of the vessel; in other

words the cable was nearly three hours in going to the bottom of the water. From that he had calculated what would be the amount of friction in lifting the cable through the water from the bottom. The cable was paid out at the rate of six knots an hour and the operation of receiving would not be performed at a greater rate than one knot an hour, and at this latter speed the friction upon the cable from the bottom-a distance of two miles-the weight of the cable would be about 28 cwt., making a total of about 30 cwt.; and, as the breaking strain of the cable was 7 tuns 15 cwt., it would at once be seen that there was a large margin of strength. The new cable was found to lift a tun more weight than the old one. This would lift over 8 tuns without any fear, and, in addition, this cable instead of being 34 cwt to the knot was only 31 cwt. Captain Anderson and Mr. Canning made a suggestion last sutumn, which had been acted upon, which was of the utmost moment coupled with the fact which Prof. Thomson has brought to light, that the cable was 17 miles behind the ship before it reached the bottom. Their suggestion was this, that should anything happen to the cable the ship would be stopped, and the picking up would instantly commence; and should the fault be overboard, the paying out machinery could be reversed so that the cable could be picked up from the stern of the vessel without transferring the cable from the stern to the bow. That difficulty would be got over in the new machinery, and that great source of risk and delay entirely obviated.

PROSPECT OF RAISING THE OLD CABLE.

Mr. Gill said they had a great deal of this property at the present moment at the bottom of the Atlantic, and he would like to hear from Mr. Canning whether, if it was in a proper conducting electrical state, it could be used hereafter for a cable.

Mr. Canning would refer Mr. Gill to Mr. Varley. He could only say that from the tests they had read, the cable was in the same condition it was in when it was made.

Mr. Varley said since the cable was submerged it had been continually tested from Valentia, and it showed no change whatever. It insulated about four times as well as when it left the Medway in the *Great Eastern*.

Mr. Pickering asked if Mr. Canning would tell them if there was any chance of getting hold of the cable again ?

Mr. Canning replied that he believed they would certainly get the cable again. When they unfor tunately lost the end on the 22d August last, they all naturally thought it had gone from them for ever. They were not, however, to be beaten by such a thought as that; and although they had not appliances at the time sufficient for grappling and bringing to the bight of the cable from a depth of 2,000 fathoms, they had sufficient buoy rope to buoy it up, and it obliged to leave the buoys from stress of weather they could find these again. After a consultation upon grappling for it, they had no difficulty in finding the cable, and in hocking. In their very first attempt they met with the greatest success; and although they had at first great doubts about ever knowing when they hooked the cable, from the weight of the Great Eastern, the great depth of water, and their cable only bearing the weight of seven tuns, they thought they should not have the knowledge indicated on board when the cable was hooked. To their great supprise, when they came to the cable, the Great Eastern began to swing round to it, and there was no doubt they had hooked some thing at the bottom. (Hear, hear). They commenced lifting seven hundred fathoms from the bottom, when the swivel parted with it. Now, it was an indicated fact that they lifted the cable seven hundred fathoms from the bottom of the Atlantic; and he said if they could lift it through a space of seven hundred fathoms there was no doubt whatever that with stronger ropes and power of machinery for lifting they could get the cable of 1865 again, and put it in good working order during the ensuing summer. (Hear, hear). It was only a question of strength of materials for lifting the cable. (Hear, hear). They would have three good ships for cutting grapnels and holding grap. nels, so that they could buoy and lift the cable in three parts.

Mr. C. E. Rawlins, Jr., remarked that there were

certain buoys laid for marking the places where the cab'e was lost. Were these buoys in existence ? Mr. Capping replied that the buoys were moored quite as a temporary means, but he thought they were floating about.

Mr. C. E. Rawlins, Jr., asked if Mr. Canning was perfectly certain he could go to the place where the cable was lost.

Captain Anderson said the real object of the buoys was not so much to mark the place where the ship was at the time the cable was lost as where it was drifting. It was just as easy to find the end of the cable as it was to sail to Sandy Hook or Cape Clear. It was a matter of common nautical astronomy. (Hear, hear).

Mr. Varley said in the attempt to grapple the cable on the last occasion, they were near to the end of the cable in order to save it; but supposing any difficulty was experienced in that depth of water, they had only to run into 500 fathoms shallower water, so that it would be unnecessary to grapple two miles deep. He firmly believed that no difficulty would be experienced in getting at it from that depth, but if there should, they could run nearer to Ireland. (Hear, hear).

Mr. King-Would there be more risk in underrunning it than bringing it up ?

Mr. Canning said that if they could only get the bight they would splice on a run to America. He would not think for a moment of stopping the expedition to complete the cable; he would leave another ship besides the *Great Eastern*, which would be with them to do that work. (Hear, hear).

THE WAY THE OLD CABLE IS TO BE RAISED.

At a meeting in Manchester on March 15tb, the Chairman asked what means would be taken for the recovery of the old cable.

Mr. Canning said that after laying the cable of 1866 they would return to pick up the cable of 1865. Three ships would be used, the Great Eastern and another, which would be a chartered vessel, and a government ship fitted out with machinery for hauling up, the same as the other vessels. In lifting, the ships would be grappling at the same time at certain intervals apart, from two to three miles. The one to the west would put the greatest strain upon the cable, while the other two ships gently lifted it to the surface. The rope employed would bear a breaking strain of twenty-nine to thirty tuns; the swivels would be tested up to twenty-five tuns. and the grapnels would be tested up to the same; and therefore, he thought, with this strain, they would have an ample margin of strength. If the western ship, by hauling, shou'd part the cable, there would then be other two ships with the bight on their grapnels, and by so doing, if the western ship should part it, that would materially lessen the strain upon the middle ship and also on the one to the eastward. If the ship to the west did not break it, and they wished to make an end, they could always do that by using the cutting or jamb grapnel which would so damage the cable by the strain put on it that it would break it and make an end. They could also adopt another mode-by lifting the cable up to a certain extent, and then buoying it, going further again, so as to get up the greater length from the ground, and get more slack, for the purpose of lessening the strain upon the cable. He thought that by these modes there was no doubt that they would be successful in recovering the lost cable. Mr. Fairbairn had gone into the calculations and agreed with him in every respect.

The Chairman said he had some doubts some time ago, but Captain Anderson had so explained the principle he intended to act upon with regard to the recovery of the cable that he had no doubt, it it was done with care, so as not to throw any severe strain upon the cable, instead of having one new cable in operation they would shortly have two cables.

Mr. Canning said he thought the fact that the directors of the Telegraph Construction and Maintenance Company had subscribed as much money as £100,000 toward this new attempt, proved the great confidence which they had in its success. Besides this, eight of these gentlemen had each subscribed £10,000 to the new company, and Mr. Cyrus Field had taken a like amount of stock in the new company.

At the Manchester meeting, Mr. Varley, the elec-

trician, said, it was a significant fact that they had no instance on record of a cable that has been properly laid failing in deep water-all the failures had been in shallow water, or were due to faults that had existed in the cable prior to its being laid. There was no reason to fear, if this cable were properly laid, that it would fail for flity or a hundred years, because the heavy shore ends would reach into deep water of one hundred fathoms. The question of success had been spoken to by Captain Anderson. Mr. Canning and Mr. Field. Therefore he would at once pass to the question of remuneration. It was at first proposed that only five shillings a word should be charged for the transmission of messages to America. But at the present moment there are thirty-one electric wires working between Europe and Great Britain, which were somewhere about half full-say about fifteen wires working continuously. What, then, would be the effect of one single wire connecting not only Great Britain and Europe, but Africa and Asia, with that tremendous telegraph system which had grown up in America and Canada? It was perfectly clear that one wire could in no way cope with the amount of work that would pass between the two countries, unless a high rate were charged to keep down the traffic. In the first instance, the government offered a subsidy to the Atlantic Telegraph Company of eight per cent. so long as the cable worked, and nothing the moment it stopped. That subsidy was useless, because if the cable worked at all it would earn a vast deal more than eight per cent. The government wished to limit the price to 23 6d a word. The consequence would have been so enormous an influx of messages that before the second day's messages could be transmitted to New York the mail packet would have arrived there. (Mr. Field-That agreement is now cancelled). There was only one legitimate way in which they could limit the traffic, and that was to augment the price. The line from San Francisco to New York, which was a very costly line, passing twice up into perpetual snow and down again, charged for a message of ten words somewhere about £3, and had paid, ever since it had been in operation, from ninety to considerably over one hundred per cent per annum on the original cost. The Persian Gulf line, badly managed as the feeders to it were, paid £95,000 a year. The Malta and Alexandria line took £100,000 a year simply between Egypt and Europe. If, then, one Atlantic cable took no more messages than the Malta and Alexandria line, or the Persian Gulf line, and charged only six times the rate charged by those lines, their receipts would amount to over half a million. He had bee watching the progress of telegraphy for the last nin-teen years, and he was certain that the demand upon their line would be much greater than that He did not believe that less than 203 per word would keep their line free for the first twelve months; and after the first twelve months a higher rate still would be necessary in order to limit the traffic sufficiently. He thought £1,000,000 per annum was a very moderate estimate of the earnings of the cable

THE extremely thin sheets of iron which may now be obtained, some of them weighing no more than 0.36 gr. per square inch, and being not more than the 4,800th of an inch in thickness, have been noticed as possessing to an extraordinary degree the power of resisting oxidation. This is doubtless attributable to a fused layer of magnetic oxide, with which they are always covered; and the fact has been applied to the protection of articles of wrought iron. The latter are embedded in a pulverized layer of native oxide of iron-hematite, for instance-and kept at a full red heat for several hours, after which they are allowed to cool gradually. Plates treated in this way are perfectly covered with the oxide, and are well suited for ship-building. A combination of the oxides of zinc and iron, formed by the use of oxide of zinc also gives rise to a black coating, which is, perhaps, even more effective.

THE barque *Truelove* is a ship of the old school, recently sailed from Hull, England, being the only vessel dispatched this year from Hull to the Davis Straits whale fisheries. The *Truelove* is one of the oldest vessels afloat. She was built in Philadelphia, in the year 1764, and is consequently 102 years old.

Improved Center-board.

The subject of this invention is a new method of hanging center boards used on small vessels. By an improved method of hanging them the vessel is controiled with much more ease and certainty on rough water and may be run in shallower water than with the old style of board.

The inventor provides a yoke, A, which slides in a groove in the casing, B, straddles the center-board and is confined by a bolt, C. The usual tackle is fastened to the upper end of this yoke and another | torily to comprehend the object of these birds in | forces a jaw, C, up to the protruding end of the bit,

line to the rear of the board. It is easy to see, therefore, that by lowering either one or the other of these lines, or both at the same time, a greater or less amount of the centerboard surface will be below the vessel, and that it is capable of being placed on line with the heel when desirable. These fixtures can be applied to boards now in use, and any change may be made in the shape of the upper end of the yoke so as to use different kinds of tackle, according to the weight and size of the board.

A patent was obtained on this invention through | quitting another region, and passing into our island. | information. the Scientific American Patent Agency on Feb. 20, 1866, by J. F. Hall, of Westerly, R. I., whom address for turther information.

Periodic Phenomena.

Considerable interest attaches to what may be termed the "periodic phenomena" of nature. Of such a character are the appearance and disappearance of animals, as bats and badgers, which conceal themselves during the winter, and pass through a period of hibernation; the change of dress at different seasons by the ermine, the stoat, and their allies; the coming and going of the regular winter or summer migratory birds; the retirement and hibernation of reptiles; the movements of certain fish up and down stream for the purpose of spawning; the appearance, transformations, and disappearance of insects; the leafing of trees; the flowering of plants; the ripening of seeds; the fall of leaves-all these and more, are worthy of the attention of the lover of nature, and not beneath the digni y of man. Linnæus constructed for himself a floral clock, in which the periods of time were indicated by the opening or closing of certain flowers. Gilbert White, and others since his time, not disdaining to be his disciples in such a work, constructed a calendar, of which periodic phenomena presented themselves to their notice. Humboldt observes of the insects of the tropics, that they everywhere follow a certain standard in the periods at which they alternately arrive and disappear. At fixed and invariable hours, in the same season, and the same latitude, the air is peopled with new inhabitants; and in a zone where the barometer becomes a clock (by the extreme regularity of the horary variations of the atmospheric pressure) where everything proceeds with such admirable regularity, we might guess blindfold the hour of the day or night by the ham of the insects, and by their stings, the pain of which differs according to the nature of the poison that each insect deposits in the wound. And the Rev. Leonard Jenyrs, the naturalist, remarks :-"If an observant naturalist, who had been long shut in darkness and solitude, without any measure of time, were suddenly brought blindtolded into the open fields and woods, he mignt gather with considerable accuracy from the various notes and noises which struck his ears, what the exact period of the year might be.

All such observation as we have alluded to are easily made and as easily recorded, and of all, none are of more interest than the migratory movements of birds. We know that some visit us in the spring and abide during the summer; others direct their flight hither late in the autumn, and spend with us their winter. But why this change, whence do they come, and whither do they go? We can partly answer this question, but

that self-preservation and the perpetuation of the species, is the great moving cause. That the journey's undertaken in search of food, or a milder climate, or both, as a consequence the former of the latter, or in search of suitable conditions for rearing their young; yet there are many special circumstances in which this answer is inapplicable or insufficient."

delays the workman, and we are sure that many ca bear witness to one trial carpenters and joiners have to bear; that is, when withdrawing a bit from a hole just bored, to have it part company with the brace and fall out. This does not matter much where there is but one hole to be made but when there are many the evil is a serious one.

The reader will see in this engraving a remedy for Knapp, in his "Journal of a Naturalist," remarks it. The shank of the brace is provided with a screw of the willow wrep :--- " It is a difficult matter satisfac- thread, A, and nut, B. This nut, when screwed up,

an l also against the body

of it below, so that it is

firmly held in place be-

yond the possibility of ac-

Besides the sense of se-

curity thus given, the bit

bores better and straight-

er. Sometimes the shanks

of the bits do not fit the

squared socket in the

brace, and they wabble

about. With this fasten-

ing any bit can be secure-

Patented through the

Scientific American Pat-

ent Agency on Jan. 16,

1866, by J. P. Gordon,

whom address at West

Garland. Me., for further

cidental detachment.

HALL'S CENTER-BOARD.

These little creatures, whose food is solely insects, could assuredly find a sufficient supply of such diet during the summer months in the woods and thickets of those mild regions where they passed the season of winter, and every bank and unfrequented wild would furnish a secure asylum for them and their offspring during the period of incubation. The passage to our shores is a long and dangerous one. and some imperative motive for it must exist: and, until facts manifest the reason, we may, perhaps, without injury to the cause of research, conjecture for what object these perilous transits are made."

The record of periodic phenomena made in the same district over a series of years is always of interest: but contemporaneous records made at numerous stations distant from each other, and in which the same kind of observations are made, would be of more interest still. Take, for instance, the first appearance of a swift for ten successive years in twenty stations between the Isle of Wight and Caithness; or the last note of the cuckoo heard between the Land's End and the Tweed. Many such trifles, apparently insignificant in themselves, become of importance when carefully and faithfully recorded, and such a work may be accomplished by those who make no pretensions to be men of science, but are content to call themselves "lovers of nature." Scientific Gossi p.

GORDON'S BIT FASTENING.

Every trade has some special annoyance or vexa



only partially. We may declare, in general terms, tion appertaining to it which tries the temper and safety valve.

POLYTECHNIC ASSOCIATION OF THE AMERICAN INSTITUTE.

ly held.

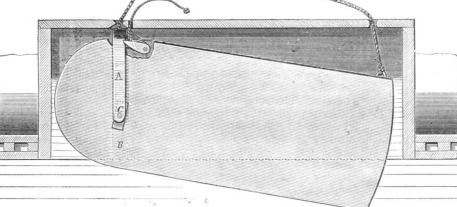
INFLUENCE OF INVENTIONS ON CIVILIZATION.

Dr. R. P. Stevens read a long paper on the "Influence of Inventions on Civilization." The paper was mostly made up of statements of facts showing the wonderful effect of different inventions in increasing the rewards of labor and improving the condition of mankind. The most impressive of these statements was one made to illustrate the effect of railroads. "When Queen Elizabeth moved her court, 24,000 horses were called into requisition, and the consumption of provisions was sufficient to support 190,000 men. The royal progress was more dreaded than the march of an invading army, and the region through which it passed was reduced to famine from which it required years to recover. When Queen Victoria visits Scotland, she is carried in a special train at an expense of about \$5,000."

EXPERIMENT TO ILLUSTRATE THE ACTION OF WATER IN BOILERS.

Mr. Norman Wiard presented an apparatus to illustrate the sudden rise and fall of water in steam boilers. He had a cylindrical glass beaker, about four inches in diameter and twelve inches in hight, divided by ten tin diaphragms half an inch apart. The lower diaphragm had an inch hole through the center, and the one next above four halt inch holes near the periphery, and all the diaphragms were punched in the same alternate manner, about oneseventh of the area being removed. The object of these diaphragms was to obstruct the escape of bubbles of steam which were formed at the bottom of the beaker. The vessel was filled with water to a level with the diaphragm next to the upper one, and the water was made to boil by a spirit lamp under the beaker. So soon as ebullition commenced, the surface of the water rose about an inch and a half; the action being manifestly due to an increase of volume by so large a portion of the space being occupied by bubbles of steam. On injecting a very little cold water, which was led by a pipe to the bottom of the beaker, the boiling was stopped, bubbles of steam ceased to be formed, and the surface of the water instantly fell to its first level.

The experiment was designed to illustrate the cause of the sudden fall of water in boilers on the cessation of ebullition-a phenomenon that has been frequently observed by engineers, especially in boilers having narrow water spaces, where the free rise of bubbles of steam to the surface is obstructed. The boiling may be stopped either by opening the furnace doors, or by starting the feed pump, or by closing the



STREET RAILROADS

The regular subject of the evening was "Means of transit between different parts of New York City,' but the discussion consisted principally of expressions of individual opinion in regard to the various schemes which have been elaborately described in our columns. The weight of opinion seemed to be in favor of a road built in an open, dry canal, just deep enough to run the cars below bridges laid at the surface, and passing through the middle of the block west of Fourth Avenue and Broadway. It was suggested that there might also be a similar road on the east of Broadway.

PROFESSOR JOY ON CROWDED CARS.

Professor Charles Joy, of Columbia College, remarked that the engineering problems involved were not in the line of his studies or of his knowledge, but the social or humanitarian side of the question, which had been broached, was of interest to every citizen. He wondered that the people of New York city did not rise in their majesty and put an end to the abuses of our horse-railroad system. He had traveled during the last year 6,000 miles in Europe -just 6,000. Five hundred of this was by other means than steam, 5,500 by steam. He had rode in first, second, third, and fourth class cars, he had traveled under ground and above ground, on water and land, and he had never experienced discomfort which approached that to which he had been subjected that evening in coming down from Forty-ninth street to the Cooper Institute. He had come directly from his laboratory, but he never had in his laboratory odors so vile-his science was not able to produce so foul a compound of stenches as filled the car in which he rode. If the railroad companies treat us thus above ground, what will they do when they get us into subterranean tunnels? He thought that the principal care of the citizens should be to see that, in the granting of franchises, ample provision is made for the protection of the community from imposition,

THE CURRENCY DELUSION.

THE CURRENCY DELOSION. Money continues to get closer as our government contracts the currency. By drawing off the currency the common people are oppressed, and the interest of the money lender is enhanced. In creating the inter-est-bearing United States bonds was legislation enough in favor of the capitalists for one generation. If forty-five years' experience in mercantile, manu-facturing and farming business has taught me any-thing, it is that men prosper best when money is most plenty; and always run down, become poor, or break down when money is scarce. In this I find but one exception, and that is the money lender. We need \$1,100,000,000 of currency to do the business of the country this year, and as fast as the United states in-terest-bearing bonds fall due pay them also off in legal tenders, together with the premium on gold, if need be; and induce the capital now hoarded in bonds, by a suitable permanent protective tarif, to go into manu-factures, and to developing the vast resources of our country. H. March 20, 1866. country. Galesburg, Ill., March 20, 1866.

[It is a curious fact that while no one pretends to understand geometry, or chemistry, or geology, without a methodical mastery of the several problems in their natural order, most people suppose that they are masters of political economy without any study of it whatever

To give a complete answer to our correspondent it would be necessary to write a treatise on the science of political economy. In the limited space at our command we must content ourselves with reminding him that capital is not the same thing as money. The capital at interest in the country is twenty or thirty times greater than the amount of all the money in the country. Capital consists of horses, sheep, swine, corn, wheat, sugar, plows, steam en gines, cloth, and all those forms of wealth which are employed in the production of more wealth. If we had \$1,100,000,000 of currency in the country-if it was in the form of gold, we should send all but 200,000,-000 of it abroad, and exchange it for iron, copper, tin, cordage, and other kinds of capital that would be more useful to us than an excess of currency; if it was in the form of paper notes, it would be worth not more than 20 cents in the dollar, and would go no further in accommodating any man with the kind of capital that he needs in his business than \$200,000,-000 of currency would. The use of currency is to effect the exchange of commodities, and the same dollar is used over a great many times ; \$100 of readers are frequently writing to us for the above money may be employed in loaning \$1,000, or \$10,- articles.

000 worth of capital. The rate of interest depends upon the supply of the aggregate capital in all its varied forms, in relation to the demand-not to the desire, but to the commercial demand-by those who not only desire more capital, but who are also able to give satisfactory security for its repayment. In the year 1850 the people of California had more money in proportion to the population than any other community ever had, but the aggregate capital was so small in proportion to the demand, that the regular rate of interest on perfect security was ten per cent a month.

The money of this country is not more than two or three per cent of our aggregate wealth, but it is a very important part, for it is the general measure of values, and therefore, an element in all pecuniary transactions. Every man in the community is interested in having this measure always of the same capacity. The fluctuations inseparable from an inflated paper currency are disastrous in a thousand ways-they impair the obligations of contracts, they rob the workman of his wages, they check the growth of our towns and cities, they infuse uncertainty and distrust into all business relations, and they materially diminish the production of wealth. The tendency of an inflation of the currency is to increase the difficulty of hiring money, and to raise the rate of interest on all ordinary securities.

The most disastrous measure that Congress ever adopted was the inflation of the currency, and every month's continuance of that inflation is costing the people of this country untold millions of dollars.

Application of Electricity to Paddle Engines.

General the Count de Molin, an Italian nobleman, nas constructed and patented a paddle engine, working by electricity, to be adapted to a small boat, christened L'Electricite, destined to ply on the large lake of the Bois de Boulogne. The working parts are thus composed :- There are two upright hoops, about two feet and six inches in diameter, placed three inches apart, in the periphery of each of which are encased sixteen electro-magnets, placed opposite each other. Between these there is another hoop or wheel, of soft iron, of the same diameter as the others, and so articulated as to receive, when alternately attracted by the magnets at each side in succession, a sort of rolling from side to side, or "waddling' motion. To this wheel is fixed an axis about seven feet long, which constitutes the prime moving shaft of the machine. When the wheel between the magnets takes its rolling motion it causes the ends of this axis to describe circles; one end turns the crank of a fly wheel, while the other end is adapted to a framework, on the same principle as the pentagraph, which enlarges the motion received from the central disk, and communicates it in the form of a stroke by a connecting rod to a crank on the paddle shaft. This end of the moving bar also sets to work the distributors for alternately establishing and cutting off the electric communication between the magnets and the battery. There will be in all sixteen elements of Bunsen's. The force of the machine while at work with four elements was found to be one quarter man power, so that with sixteen cells the power will be about that of a man. The paddle wheels are two feet and six inches in diameter.

The Iron Clad Monadnock.

The Navy Department has received intelligence of he arrival of the double-turreted iron clad steamer Monadnock at Montevideo on the 17th of January. after a passage of five and a half days from Rio de Janeiro.

The average knots an hour run by the Monadnock was 7.37; the greatest distance run in 24 hours was 184.2; the least distance, 173.6.

The following is a detailed statement of the time under way, coal consumed, etc. :-

Total time under way	Days.	Hours. 18
Tuns. Total amount of coal consumed168	cwt.	lbs. 67
Average per day	7 tarboard	16 Port
Total revolutions of engines519,36 Average per minute	57 52 •7	2,093 63
Greatest number per minute60	3	66

SAW manufacturers will find it profitable to advertise in the SCIENTIFIC AMERICAN constantly. Our

MISCELLANEOUS SUMMARY.

CURRIOUS COUNTER-CURRENT IN LAKE ERIE. - The Clevelanu Herald, of a recent date, notices a phenomenon in Lake Erie. Many persons gathered along the banks of the Cuyahoga river to see the water flowing toward the source whence it came, carrying with it logs, blocks, and other floating material. In the afternoon the river rose about two feet, being at its highest stage about four o'clock, when from some cause the water began to flow in an opposite direction from the lake. The wind was blowing a stiff breeze from the south, which makes the matter more singular.

THE consumption of coal, including waste, in the United Kingdom, amounts to three times the quantity expended in 1845. In the year 1845 the consumption in Great Britain, for domestic and all manufacturing purposes, was 31,800,000 tuns, and there were exported in the same year, 1,800,000 tuns. In 1865, however, there were consumed for domestic and all purposes of manufacture 87,000,000 tuns, 9,000 000 tuns being exported.

THE greatest pressure of wind ever registered at Glasgow Observatory, was 55 lb. per foot. Professor Airy, however, states that it may reach 80 lb. per foot in this country, while Mr. Scott Russell asserts that 40 lb. per foot is about the maximum force which it is necessary to reckon upon in constructing roofs, etc. This is identical with the maximum registered at Menai Bridge.-Engineer.

RECENT accounts from Leghorn state that there is a rise in the price of petroleum, of which the consumption is said to be so large in Italy that the supply is not equal to the demand. The price has so much increased lately that companies have been formed at Turin and Genoa for working and purifying the produce of the petroleum springs which exist in Parma and Calabria.

MAKERS of clothes-wringing machines will do well to advertise in the SCIENTIFIC AMERICAN. We have constant inquiries from all parts of the country. A short advertisement constantly published in our paper would doubtless prove profitable to the manufacturer and convenient to readers.

It appears from a number of experiments that the bronze of which the ancients formed their weapons and other articles, was composed of 88 parts of copper to 12 parts of tin. It is remarkable that the same mixture has been employed by nations very remote from each other.

In the year 1541 the deviation of the magnetic needle from the meridian at Paris, was found to be from seven to eight degrees to the east; in 1,550 from eight to nine degrees, and in 1,580 eleven degrees and a half to the east.

AN American student, Francis A. Channing, of Boston, has lately taken the Arnold prize at Oxford, Eng., for an English essay. The prize amounts to two hundred and ten dollars, and is open to all Oxford graduates of less than eight years' standing.

THE French ordnance committee have come to the conclusion, first, that breech-loaders are a mistake for large calibers; and that for rifled guns, throwing heavy shot, the Whitworth gup is the best. The only thing against it is its cost.

PUGET succeeded in adjusting the eye of a flea so that by the use of the microscope he was enabled to see objects through it. It multiplied and diminished every object. Thus a soldier appeared like an army of pigmies.

PATENT EXCHANGE .- We are requested to state that in consequence of the destruction by fire of building No. 229 Broadway, Mr. Orwig's patent sale exchange has been located at No. 111 Fulton street.

IT HAS been estimated that a tun and a-half of water falling one foot per minute, will grind and dress a bushel of wheat per hour.

IF hydrogen gas be breathed for a few moments it has the curious effect of changing the voice. The effect very soon disappears.

13,392 tuns of water are every day converted into steam and discharged into the air from locomotive engines alone in Great Britain.

As MANY as 12,500 facets have been counted in the eve of a dragon-fly.



A. of Md.-Carbolic acid is composed of carbon, hydrogon, and oxygen with the formula according to the old

C₁₂ H₆ O₂.

which gives the proportion carbon 62 pounds, to hydrogen 6, and oxygen 16. It is one of the constituents of coal tar. and is separated first by fractional distillation, then by agitating the oil which comes over between 300 deg. and 400 deg. with a solution of potech. solution of potash, and saturating the watery portion with hyrechloric ala

C. R. J., of N. Y .- The notion that there is any more power in a long screw driver than in a short one-the handles of the two being of the same size-is the result of careless observa-

E. K. C., of Me .- An index plate for a small gear cutter can be purchased in this city for about \$1?. G., Ind.—Machinists' tools can be had in all tool stores

H. O., of-quickly, can be found on page 328 Vol. XI. L. S. B., of S. C.-Your notion that the attraction of

the earth is due to magnetism instead of gravitation would be overthrown by a consideration of some obvious facts--for in stance of the fact that the earth attracts all bodies alike in pro portion to their mass, while magnetism does not attract any two stances with the same force, and some it does not attract at all. If youtry the expe iment you will find that a coin weight more than a feather in a vacuum.

A. & G. W., of Pa.-The officers of the Government usually express the amount of the public debt in figures, leaving readers to call the amount thousands of millions or billions, to suit their own fancy

A. A. R., of Pa.-The picture that you send us is a wood cut printed from three blocks. One block is cut o print the blue, another to print the yellow, and a third the purple; and the naper is pressed successively on each block

A. G. M., of Min. To get the circumference of a circle multiply it diameter b 3:1416. Multiply the circumference of a Interface of the second second

D. R. T., of Va. - The sketch of the governor you send us is novel, but there are others so much better that we do not advise you to proceed with it. You wil find directions for making artifical ivory on page 198 Vol X. H. B. S., of Pa —We never heard that the injector

ad any effect whatever on the slide valve. Your question is so at that no other answer will apply to put that no

H. R., of Ohio .- There is no cement that will hold d rubber to iron so that it will not co

G. S., of Pa.-If there is no pressure from below, you must calculate the pressure on the whole upper area of the valve The address of the party you require is New York City.

W. F. S., of Md.-Your case is that of many others. You have an invention and wish to bring it before the public, but have no friends to whom you could confide the secret of it to introduce for you. Your only course is to take out a patent for it when if it is really useful you will find plenty of p sons who will buy it.

F. Olnevville, Box 129.-We have no idea what the question was that you sent us \$1 for and that you only received " a three cent book for." If you will send your question again we will endeavor to answer it satisfactorily.

B. W. R., says:-"I am the manufacturer of a known chemical combination, but having made several improvements in it lately, have as yet taken no patent. Should I die could my a patent out for the same ?"

H. A.G., of N. Y .- The "shiny black paint" used on fancy iron castings, is japan varnish sold by all wholesale paint dealers. It is applied cold, and baked in an oven at a moderate heat for some hours.

T. R. N. Y .-- You require to know whether the recipe AMEBICAN, will unite wrought iron and steel. It seems that you might put a piece of each in your fire and try it, and so tind out in the most satisfactory manner. No water must be added to sal ammoniae in melting it. It is the water of crystallization tha is to be driven off.

B. & Co., Ohio.-In philosophical terms, a pulley on a vertical shaft rotates in a horizontal plane; in popu ay said to run horizontally.

H. C. B., N. H.-Our information in regard to the state of the cabinet business in Iowa, is at present so limited the could not advise you with any degree of accuracy.

Worcester Rule Co.-We have never had the pleasure of reading your pamphlet, but will give attention to any articly you may forward :s.

C. W., N. Y .- The eccentric on a horizontal engine is nearly at right angles with the crank; whatever the lap and lead is willchange e angle that a line through the center of th eccentric forms with a line drawn through the center of the crank. If the ergine runs backward, that is, toward the cylinder and the connection is direct from the eccentric to the valve stem the eccentric will be on the upper side when the crark i forward center. Agents who sell our paper have no right to collect postage, they get their papers by express.

E. A. W., Ohio.-Green hide is generally applied as a cushion to receive the edges of knives in straw cutters. On paper cutters a piece of maple wood is used.



Machine Taps-Steam in Cemented Cisterns

MESSES. EDITORS :- In a recent number of the SCIENTIFIC AMERICAN, "Apprentice" asks for some information about the best mode of filing taps. Your answer to him is correct, and agrees with my experience, as far as the filing of the flutes is concerned. I call the attention of your readers, however, to another very important point which is generally overlooked by mechanics making the taps.

Taps for use in machines are now made almost universally straight; that means, the part on which the thread is cut is turned of even diameter. and after the thread is chased, a portion of it is turned off tapering loward the end. To make a tap of this kind to cut free and without much heating, the tail stock of the lathe should be set to on side, enough to turn the tap on the end which enters the nut first, about 0 15 larger, then the required finished size of the other end of the thread; on large taps even .02 is not too much.

Taps, particularlythin ones, will spring considerably in turning, and more so by chasing (unless a steady rest is used), which causes the tap to be of a larger diameter toward the left end of the thread. It is evident from the nature or curve of the thread, that the sides of the same cannot cut and present a smooth surface to the iron in contact with them. It is further evident that the friction on the sides causes the tap to expand, and also the nut; if the tap is larger toward the finishing part, the friction is greatly increased, and heating and breaking of the taps is generally the consequence. On the other hand, a tap made according to the above direction will always cut free and without perceptible heating. The tapered part forms a series of cutters, and none will cut more than its projection above another; the expansion of the nut will always correspond with the diminished size of the tap, so will the strain and power required for cutting as the width of the cutting edge decreases.

The taps in use at the place I have charge of. have all three semicircular flutes, the thread on the tapered-off portion is slightly filed off to the edge, to reduce the friction, and to allow the teeth to cut free, and not to squeeze Our 1.25 tap is 14 inches long, the thread part 4 inches, the tapered part 3 inches. The machine is not stopped for taking off nuts, the tap is simply taken out of the socket into which the shank is fitted. The shank is turned down to the bottom of the thread the whole length, which gives room for 7 nuts to remain on it. Our 3 tap is 7 inches long, thread part 2 inches, tapered part 1.5. These taps have been used for five successive hours, without heating materially, if oil is regularly supplied. Such taps, if dull, can be sharpened up very casily on the grindstone.

In your "Notes and Queries" you express the wish of learning the result of exhausting steam into a cemented cistern. We have one at this place, into which the steam of a 65 horse-power engine is exhausted during winter only, for the last 10 years, and we never experienced any difficulty. Yet I am of opinion that it will injure the cistern sooner or later. Another very serious objection against this practice is, it keeps the water in constant agitation, and prevents the settling of its impurities, and as we draw our feed water from this cisteru, dirt will be deposited in the boilers. There is one reason, however, why we continue to do it; rain water falling on all our large buildings in the yard is conducted through pipes into this cistern, and the hot steam keeps these pipes and conductors all the time open and prevents them from freezing in cold weather. The water gets very hot, particularly when the supply gets low, and under such circumstances we find it it very injurious to the packing of the feed-water nump. M. N.

Alleghany, Pa., March 22, 1866.

run true enough to do it properly, and few men, especially bolt cutters, have skill enough to grind a tap without some rest. It would pay in all machine breaker than a horse's sharp shoe. All his weight

shops to have a solid emery wheel of fine grade to sharpen special tools on, together with rests suited to different work.-EDS.

Projectiles Used During the Crimean War

MESSRS. EDITORS:--I take great pleasure in communicating to you the following extract from official documents in my possession, and which may be read with interest by your numerous readers :-

Number of projectiles used:-French, 29,460.363; English, 15,000,000; Piedmontese, 50,000; Turks, 50,000; Naval Forces (Allied), 35,000; Russian, 45 000,000. Tota¹, 89,595,363.

Killed and wounded by these projectiles :- French, 50,836; English, 91,038; Piedmontese, 183; Turks, 1,000; Naval Forces (Allied), 2,000; Russian, 100-Total, 175,057. 000. LIONEL D'EPINEUIL.

Philadelphia, March 21, 1866. [It will be seen that only one projectile in 512 did any execution.-EDS.

A Crystalline Car Axle.

MESSRS. EDITORS:-The accompanying metal, just as it is, was taken off a broken axle of a freight car on the Pittsburg and Erie R. R. on March 20. 1866. The axle was broken near the hub of the wheel and both parts had the same appearance. The yellow is not rust as there is no crack in the axle to let moisture in, and it is in the same condition as when I broke it off. Being a passenger train and being detained by this break is the manner in which I got it. Sizer & Co. was on the wheel, but nothing else, no location or any thing to know where it was made. I may not be a judge of iron for car axles, but it seems to me this is very poor material.

G. M. M.

Oil City, Pa., March 26, 1866. [The specimen is a mixture, in about equal proportions, of peroxide of iron and bright crystals of iron. It is manifestly very brittle, and wholly unfit for use as a car axle.-EDS.

The Cascade, of Light in Boston, Mass.

MESSRS. EDITORS :- In remarking upon an article in your paper of the 24th inst., entitled "Light in a Bowl of Water," you say, "One of the most brilliant experiments ever exhibited in a lecture room, is the throwing of the electric light upon a column of falling water." Never was a remark more true, as all can testily who were so fortunate as to be present at Prof. Lovering's lecture in this city last Friday evening, before the Lowell Institute.

With the aid of a very powerful Rumkoff coil, ... stream of falling water was made to produce, as you say, "precisely the effect of a cascade of light."

The object of this note is, with your permission, to say that, "this dazzling experiment has been exhibited" most successfully in this country as well as in J. A. D. England.

Boston, March 26, 1866.

Electricity from Combing the Hair.

MESSRS. EDITORS:-I would like very much to see explained in your interesting paper, the following fact that occurred to me some nights ago. While I was combing my hair, using an india-rubber comb, I remarked that every time that I passed the comb through my hair, there was a crackling noise like the explosion of sparks of electricity. Rather astonished at this, I put out the gas light, and effectively I perceived in the looking glass before me, the bright sparks shining and disappearing in the obscurity.

As I am not acquainted with the mysterious ways of elegricity, I would feel obliged to you for an explanation. A SUBSCRIBER.

New York, March 30, 1866.

[A common phenomenon. Electricity is produced by friction, and one of the very best electrics is hard india rubber.-EDS.

Strength of Ice.

MESSRS. EDITORS :-- Your statement in your last number, as to the strength of ice, is calculated to mislead, and any officer trusting to it in moving a body of men would be very apt to give them a cold bath. Two inches of good ice will bear a man, but not a [We cannot agree with our correspondent about number of men. In deep water it will always crack the teasibility of grinding taps. Few grindstores a little even with one man's weight, and would very soon be weakened. Four inches will scarcely bear a horse. You could not invent a more perfect ice

atomic weights-

© 1866 SCIENTIFIC AMERICAN, INC

son two feet, and the sharp caulkers do not give one inch surface for it. Ice also is very different in its strength when formed in excessively cold weather; it is then flinty and brittle, cracks easily and requires some days of milder weather to make it bear well. This is one of the mysteries of the formation of ice. I have resided many years on Newburgh bay, and the matter of crossing it in winter either for business or pleasure is of some importance. Six inches of good ice is safe for a tun load on a sleigh, and for a few days safe for a wagon. A valuable team of horses was lost last winter with a load of 1,500 lbs. of coal on a wagon. The ice was six and one-half inches. A drove of cattle running too much together broke through ice measuring ten and one-fourth inches, in 1864. In very cold weather the water, where ice is formed, goes down to thirty-two and onefourth degrees and is the same temperature at any depth. This year I have not seen it lower than thirtytwo and one half. When it rises to thirty-three the ice melts rapidly. Many years since a heavy gun was run over from West Point to Cold Spring, and the thickness of ice was published, I think, in the Franklin Journal. I have made many experiments on the ice and temperature of the water, and if interesting to your readers, will be pleased to give them to you. W. H. DENNING.

Fishkill, N. Y., March 27, 1866.

[Definite information like this is always acceptable to us, and we are obliged to our correspondent. As the maximum density of water is 39.2° , we think it must be in exceptional cases only that it will be found at 32.25° at all depths.—EDS.

The Cigar Steamer.

MESSRS. EDITORS:—In No. 13, current volume, of the SCIENTIFIC AMERICAN, you comment upon the form of Winan's **G**igar steamer as follows:—"If the vessel was to be wholly submerged, the form would be excellent; but as she is to float at the surface, the submerged portion only will act upon the water, and it seems to us that the form of that portion is very badly calculated to overcome the resistance of the water."

May I trouble you for an answer to a question, relative to the same? If that form of hull is excellent when submerged, and subject to increased resistance from the water, why should it not be excellent when only half submerged with less resistance ?

All aquatic fowls when swimming have an unequal immersion of body. No person will deny that their buoyancy is perfect, and speed very great, comparatively. R. B. S.

Sing Sing, N. Y., March 22, 1866.

If the cigar steamer was cut in two at the surface of the water, is it not plain that the lower slice-the submerged portion-would have a form entirely different from that of the whole vessel? If this submerged portion had a square house built on it, or a cabin with vertical sides, or any other form of superstructure, its power, in a smooth sea, of overcoming the resistance of the water, would be just the same as with its present spindle-shaped upper works. The best form tor pushing the water aside is a wedge with a vertical edge; and the sharper the wedge the better. In the cigar model the several wedges that make up the bow under water, have rounded ends, and they are not so acute in proportion to the relative length and width of the vessel as in ships of ordinary construction.-EDS.

Cold Cast Iron on Melted Cast Iron,

MESSRS. EDITORS:—I have noticed the question repeatedry, why cold cast iron will float in liquid or melted cast iron.

I tried one experiment on the same by taking probably a pound, filed it bright, and removed all the sand and scale, and it sank like a stone in water. Shrinkage is about an eighth of an inch per foot, consequently sand and scale is buoyant enough on small castings to float. DANIEL ZUERN.

Shamokin, Pa., March 28, 1866.

[Was not the piece of iron dropped from a considerable hight, so that the momentum carried it under, and did it not rise immediately to the surafce? Dr. Parmelee, of this city, tried a piece weiging thirty pounds, made perfectly clean, and it floated. —EDS.

Lottery and Gift Swindles.

MESSRS. EDITORS :- Does it not become your duty, through your widely-circulating journal, to give the public warning against the fraud and deception now being perpetrated by a company or companies of lottery dealers in your city? Honest, hard-working, poor men are becoming the dupes of their nefarious swindling. The agents of these lottery managers send out their circulars and list of prizes to be drawn in their "scheme," to individuals whom they designate as chosen by them to aid in their enterprise, offering them a carefully selected package for ten dollars. and binding themselves to pay two thousand dollars to the individual should his prizes fail to draw that amount. Who would refuse so good an offer from responsible men doing an honest business? The writer has received such a circular and proposition, but has not yet sent the ten dollars. Shall I send? Respectfully, J. C. R.

Grand Rapids, Mich., April 2, 1866.

[We answer, yes—send on your ten dollars. If you have not good sense enough to discover the cheat, after you have sent the ten dollars you will find out by experience what you may never learn from the advice of others.

We are constantly receiving inquiries similar to the above, and with a view to see what could be done to break up such frauds upon honest and unsuspecting people we called upon Mayor Hoffman, who assured us that he had done all in his power to suppress them, and had warned the public through the newspapers to take no notice of such circulars when received. In spite, however, of every effort these lottery and gift swindles still flourish, and always will flourish until people learn the common-sense fact that when an advertiser promises to return two dollars for one, he simply means to swindle. If people will be gulled by such transparent frauds, there is no hope of our enlightening them upon the subject. The carefullyselected package to which our correspondent refers as being offered for ten dollars, in all probability could be purchased for a dollar of any honest tradesman, of which class there are thousands in this city. But swindles take better with some people than honest deaing, there seems to be a sort of charm about these bogus operations.-EDS.

A Sawyer Answered.

MESSRS. EDITORS :- Having had some experience in making and running circular sawmills, I should answer the questions of "F. M. E." in the following manner:-Place the saw from the center forward parallel with the carriage, provided that does not throw it off more than one-thirty-second of an inch on the back side. Give the mandrel one-sixteenthinch end play, and do not try to run the saw at a speed much above what you can maintain through the log, carrying from three-fourths to one and one half inch feed. Place the guides as high as they can be. Now take hold of the pulley and pull the mandrel endwise until the collar strikes the box; then set up the guide on that side so as to crowd the saw a little; then pull the mandrel the other way, and set up the other guide the same. Have the play between the guides less than the end play of the mandrel. To joint the saw use a piece of grindstone, and run the saw fast; then it will not saw into the grindstone. I always leave just a shade of this jointing on the points of the saw teeth. File the teeth about one and threefourth inch long on the under side, and have that side on a line that would cut off one-fifth of the saw. File the top of the tooth one and three-fourth inch from the point on a line to strike the point of the next tooth behind. I use an upsetting tooth to bring out the corners of the teeth as they wear off. Each side of the saw needs to be exactly alike, both as to set and angle of filing. Do most of the filing on the under side, and never turn a feather edge; better leave the tooth a little dull; the saw will not run so long, and soon gets out of round. Push the file the whole length with a straight and strong but slow motion. Any cutting edge on hardened steel cannot stand much speed. TAYLOR D. LAKIN.

Hancock, N. H., April 2, 1866. [What is the object of giving end play to the mandrel? Where it is done the saw has to do what the shoulders of the mandrel should.—EDS.

A Magnetic Safe.

MESSRS. EDITORS :- Please explain the following sixty-eight feet long in one continuous piece.

phenomena, and thereby arrest an argument, which the parties seem determined to fight out all summer. Take a mariner's compass in one hand, a bar of iron in the other. Hold the bar vertical on the north of the compass. Bring the two in contact at the upper end of the bar. Gradually push the compass down to the lower end, and note how the needle has been reversed. Reverse the bar, put the compass on the north, hold the bar horizontal, and account for the various positions taken by the needle.

Try the experiment on the iron safe which is in your office, with this modification. Do not hold it in your hand. R. B. STUART.

Ossiping, N. Y., March 30, 1866.

[The north pole of one magnet will attract the south pole of another. Almost any bar or mass of iron that is kept for a long time in a vertical position, or in a north and south position, becomes a magnet; and then one end will attract the north pole of a mariner's compass, and the other the south pole. We have repeatedly triel shovels, tongs, safes, and other pieces of old iron with a compass, and we have never found one that was not a magnet. Of course, if such a bar of iron could be poised with sufficient delicacy, it would point north and south, and thus serve as a compass.—Eps.

Melting-pots.

MESSES EDITORS :-- A branch of the government may require melting-pots made of crucible clay. Should any maker advertise in your paper, I will write to him and will order through the proper office. D.C.

Washington, March 28, 1866.

To Prevent the Loss of Aroma in Beast. ing Coffee.

The berries of coffee once roasted, lose every hour somewhat of their aroma, in consequence of the influence of the oxygen of the air, which owing to the porosity of the roasted berries, it can easily penetrate.

This pernicious change may best be avoided by strewing over the berries, when the roasting is completed, and while the vessel in which it has been done is still hot some powdered white or brown sugar (half an ounce to one pound of coffee is sufficient). The sugar melts immediately, and by well shaking or turning the roaster quickly, it spreads over all the berries and gives each one a fine glaze, impervious to the atmosphere. They have then a shining appearance, as though covered with a varnish, and they in consequence lose their smell entirely, which, however, returns in a high degree as soon as they are around.

After this operation, they are to be shaken out rapidly from the roaster and spread out on a cold plate of iron, so that they may cool as soon as possible. If the hot berries are allowed to remain heaped together, they begin to sweat, and when the quantity is large, the heating process, by the influence of air, increases to such a degree that at last they take fire spontaneously. The roasted and glazed berries should be kept in a dry place, because the covering of sugar attracts moisture.

For special cases, such as journeys and marches, where it is impossible to be burdened with the necessary machines for roasting and grinding, coffee may be carried in a powdered form, and its aromatic properties preserved by the following process:-One pound of the roasted berries are reduced to powder. and immediately wetted with a sirup of sugar, obtained by pouring on three ounces of sugar two ounces of water, letting them stand a few minutes. When the powder is thorughly wetted with the sirup, two ounces of finely powdered sugar are to be added, mixed well with it, and the whole is then to be spread out in the air to dry. The sugar locks up the volatile parts of the coffee, so that when it is dry they cannot escape. If coffee is now to be made, cold water is to be poured over a certain quantity of the powder, and made to boil. Ground coffee prepared in this way, and which lay exposed to the air for one month, yielded on being boiled, as good a beverage as one made of freshly-roasted berries.-Liebig.

ME. O. C. CRANE, of No. 330 Delancy street, has shown us a long cut taken from a piece of round steel, two and one half inches diameter, which is sixty-eight feet long in one continuous piece.

Improved Sawing Machine,

This machine is principally intended to to cut down standing timber, but is so designed that it may be used subsequently to cut the wood up into lengths for any purpose, but more especially for firewood. Full views are given in the accompanying engravings of it in both positions as it appears at work. In

order to facilitate its transportation to various localities, or from one point to another when in use, the machine is set upon wheels.

In detail it consists of a frame, A, carrying a craik shaft, B, on the front end. The shaft, being driven by the crank wheel, C, imparts motion to the saw through the agency of a lever, D, jointed to a curved support, E, the saw being attached to the lever below the frame. Guides, F, are provided which serve to keep it straight and prevent buckling when at work. Where the machine is used to cut down trees the saw is above the frame and works horizontally, as shown, instead of vertically. A bolster, G, is also provided as a guide, in which there is a mortise through which the saw passes, and a gib, H, is fitted to this mortise against which the back of the saw works. This gib has a long surface and presses the saw, cr feeds it up to the tree, through the agency of a weight, I.

The hind end of the frame, where it bears on the axle, at J, is rounded off so that the machine may accommodate itself to inequalities of surface. By these several parts and the arrangement of them the inventor claims to have invented a useful machine which can be applied to the purpose set forth. The reader will understand that there is but one machine which is drical plate of forty square inch surface, whose interior was rather inaccessible and very corroded. " A set of six cylindrical cells of Groves' battery were thus, with the same materials, amalgamated, equipped, and primed for action in a quarter of an hour.

"No friction is needed; the plates should be well opening in the outer disk enabling the direction to

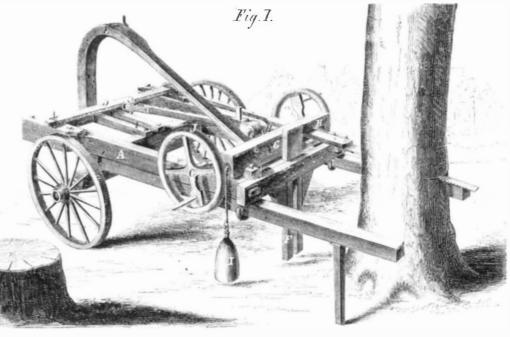



Fig. 2



LOGAN'S SAWING MACHINE.

capable of being used on different kinds of work. For further information address Jas. R. Logan, Bellmore, Ind., by whom a patent was obtained Dec. 19, 1865, through Scientific American Patent Agency.

Ready	Mode	of	Ama lgamating	Zinc
		Р	lates.	

Mr. B. Gibsone writes to the editor of the Chemical News and says:-"I venture to send you a method of almost instantaneously amalgamating corroded zinc battery plates, which occurred to me recently, after some twenty years' trial of different plans; perhaps economy of time in even humble matters of detail may be worth record where the process is of re-

peated occurrence. "The following treatment in the case of thickly oxidized plates will yield in speed and effectiveness to few :-- Place in a flat dish two ounces of common hydrochloric acid, one drachm of a saturated solution of bichloride of mercury (corrosive sublimate), and half an ounce of the latter metal; lay the zinc without previous scouring, in the liquid mixture, and gently smear the mercury over the surface of the plate with a tooth brush; the mercury will readily and thoroughly adhere to each portion of the surface as the oxide is rapidly dissolved by the HCl.

brittle, though this danger is lessened by the rapidity of the process."

THOMAS'S RAILWAY CHECK.

A novel check for use on railway trains has been lately invented, and we here give a representation of



it. It consists of two brass disks, one inside the other, held in the proper position by the strap. The "As a means of comparing spee, in seventy outer one may have the names of any roads en- the action of ether, benzole, and bisulphi seconds, I completely coated inside and out a cylin- graved thereon, while the inner one contains the bon, are at once dissolved by chloroform. outer one may have the names of any roads en- the action of ether, benzole, and tisulphide of car-

principal cities and towns along the route. This check is set, at the beginning of the journey, at the place the traveler starts from and the one he is going to, so the baggage master, or others in authority, can see, at any station, exactly where the trunk has come from and how far it has to go, a little

> be read, as may be seen in the engraving, where the check reads from New York to New Orleans.

> A very important consideration in reference to the through route check is, that one check will take the place of twentyfive checks, and can be constantly used on the different routes of travel. and also serves as an advertisement in keeping the name of the route which the traveler is past sing over continually before him. Immediately upon the arrival of the baggage with the check attached to it at any station, the baggage agentcan, in one moment of time, remove the check from the baggage just arrived, and return it with other baggage to any of the several points named on the check.

This is also a local check which serves to answer the purpose cf some two or three hundred checks. It represents one hundred stations by its peculiar construction, so arranged as to be kept constantly traveling to and fro from one end of the line to the other. As we have stated. they require but one minute's time for a person of the most ordinary capacity and intelligence to become acquainted with the manner of changing their destinations. They are in no way, manner, or form, complicated. No springs or anything connected with them which render them liable to get out of order; and their cost,

drained from excess of mercury, lest they become | comparatively speaking, is from two to three hundred per cent. less than the checks at this time in use, thereby the means of saving hundreds and thousands of dollars to railroad companies. For further information address G. F. Thomas, Nos. 443 and 445 Broadway, New York City.

Simple Process for Silvering,

An employee of the Bavarian Mint has published an improved process for silvering copper, brass, and other alloys by means of a solution of silver in cyanide of potassium; the difference from the usual method consists in the use of zinc-filings, with which the objects are coated; when the silvering solution is applied, an immediate deposition of a much more durable character taking place. The filings are easily removed by rinsing in water, and may be used repeatedly for the same purpose. Metallic iron may be coated with copper in the same manner, by substituting for the silver, a solution of copper in cyanide; and over this copper deposit a coating of silver may be applied.

It is suggested in the London Chemist and Druggist that chloroform is an excellent medium for the removal of stains of paint from clothes, etc. It is found that portions of dry white paint, which resisted



MUNN & COMPANY, Editors & Proprietors

PUBLISHED WEEKLY AT NO. 37 PARK ROW (PARK BUILDING), NEW YORK.

O. D. MUNN, S. H. WALES, A. E. BEACH.

Agents for the SCIENTIFIC AMERICAN. **then** Wessrs. Sampson Low, Son & Co., Booksellers, 47 Ludgate Hill London. England, are the Agents to receive Suropean subscriptions for advertisements for the SCIENTIFIC AMERICAN. Orders sent on them will be promptly attended to.

tog-" "The American News Company," Agents, 121 Nassau street New York.

OL. XIV., No. 16. [New Series.]. Twenty-first Year

NEW YORK, SATURDAY, APRIL 14, 1866.

Contents:

(Illustrations are indicated by an asterisk.

POWER REQUIRED TO DRIVE MACHINERY.

"How many pounds of steam does it take to turn your engine over without the machinervat work? said one engineer to another recently.

"Well I don't know," he replied ; "about ten, I suppose."

"I will wager," said the other, " you cannot pass the center with less than thirty."

He looked incredulous.

"To-morrow morning I will try it," and he did so. He opened the throttle when the gage showed fifteen pounds and the crank was on the dead half center, but the wheels never stirred. He waited a little until the cylinder got hot ; he blew the condensed water out and tried it again at twenty, but the crank never moved. At twenty-five pounds it made half a stroke but stopped on the center, and at thirty if barely turned over.

"I wouldn't have believed it," he said to himself. This was a high pressure engine, 11 1-2-inch cylinder and 32 inch stroke, working at a boiler pressure of fitty-five and sixty pounds to the square inch. Nearly two-thirds of the pressure was absorbed in the friction of the belts, shafting, and machinery.

This is not an isolated case. It is quite common, and few engineers are aware of the great loss daily incurred by simple neglect. It is not difficult to account for it when we reflect

that in many shops it is accounted of no importance it shafting is out of line, or belts laced up so tight that bearings heat; that it is of no moment whether the separate machines are in good order or not. and that one kind of oil is thought as good as another. To us it seems strange that men should be willing to pay tithes to carelessness-to waste means on nothing when money is so hard to get. It is certainly a small thing to line up shafting and to look after the other details. In the matter of oil, it is a well settled fact that the purest is the best, and that the use of cheap lubricants (so called) is a mistake Shafting that is in line will work without any binders on the bearings, for the belts serve the same purpose, and no cap is needed except a slight cover to eep dust out.

By actual test with a dynamometer Bourne gives the following work done by an engine of 23 1-2 horsepower : Two pair of stones, 4 feet 8 inches diameter. grinding wheat ; two of the same size grinding oatmeal; one dressing machine; one fanner; one dust screen, and one sitter. One set runs 85 revolutions copper was preserved—it was said that the copper SCIENTIFIC AMERICAN.

per minute, the other 90. The oatmeal stones run 120 and 140 revolutions per minute.

He also instances a cotton mill of 2,562 spindles, each making 2,200 revolutions per minute. The bobbins were $1\frac{7}{8}$ long, the thread portion being $2\frac{3}{16}$ long; there were also five turning lathes, three polishing lathes, two bobbin machines, two saws, one 22 inch, the other 14, and 24 hobbin heads. When all the machines were off except the spindles, the actual power required was that of 21 horses, so that each horse-power drives nearly 123 spindles. A small engine of 10-inch bore and 4-feet stroke, making 35 revolutions, with steam at 90 pounds, drove two muley saws of 34-inch stroke, cutting 30 feet of yellow pine per minute, 18 inches thick.

The friction of a steam engine in good order is variously estimated at from five to eight pounds to the square inch. Of course the proper way to find out the actual figures is to take a diagram with the engine and shafting in motion, and another with the engine alone-the difference of the two showing the effective pressure. Very few persons are willing to take the trouble to do this, but go on grumbling at the high price of coal and of the waste of fuel, when they alone are to blame.

It we are 10 have any radical change in the waste of power in manufacture, we must begin at the details. We have spoken of this so much that we fear our readers are almost as tired of it as we are. but when we reflect upon the immense losses through simple and sheer neglect, we cannot keep silent.

PETROLEUM AS FUEL FOR STEAM ENGINES TO BE TESTED.

Among the amendments to the Naval Appropriatiou bill which have been agreed to by both Houses of Congress, is one appropriating \$5,000 to test the value of petroleum as a fuel under marine boilers. It is to be hoped that this slice of the people's money will be entrusted to the hands of men who will expend it for the people's benefit-who will conduct their experiments in a fair and open manner, allowing all their steps to be made public as the experiments proceed.

There has been very general complaint among the engineers of the country, and manufacturers who are using steam power, that the costly experiments which are being made at the Novelty Iron Works, to test the economy of expansion, are withheld from the public. It is hinted that the conductors of these experiments, in forbidding the press access to the trial, intend to keep the public, who pay the expense of these costly private exhibitions, in blissful ignorance of the result until they can come out with a ponderous gilt-edged volume of reports, at another heavy expense, for their own glorification.

ZINC PLATES FOR PRESERVING BOILERS FROM CORROSION.

The statement seems incredible, that for forty-two years science has been in possession of cheap and simple means for completely protecting steam boilers from rust, and vot these means have never been made use of in the arts. The great Collins steamer Baltic is now lying in the East river, and on the wharf by her side is an enormous pile of iron rust, that formerly made up the tubes and tube sheets of her boilers. These boilers cost many thousands of dollars, and their condition is similar to that ot hundreds of other boilers in this and other countries. Can it be that a few plates of zinc soldered to these boilers would have preserved them entirely from this decay? There is every reason, short of extensive practical trial, to suppose that they would.

In the year 1824, Sir Humphrey Davy announced his discovery that if a metal which is corroded in salt water is placed in contact with a second metal that is more easily corroded, the action is confined to the second metal, and the first is perfectly preserved. This principle is not limited to the action of salt water, but holds in regard to all corrosive fluids; the most easily corroded metal is called the positive, and the protected one the negative.

Sir Humphrey Davy proposed to protect the copper sheathing of ships from corrosion by attaching to it pieces of zinc, but the plan did not prove a practical success. It has been generally understood that the cause of the failure was the perfection with which the

was kept so bright that barnacles adhered to it, a slight coating of the poisonous oxide of coppur being supposed necessary to drive these shell fish away. M. Becquerel says that this impression of Davy's was erroneous, that neither barnacles nor seaweed adhere to bright copper, but that the real cause of the failure of Davy's process was the erroneous theory adopted by its author. Davy supposed that the mere contact of the two metals was sufficient, while the fact is, the protection is due to the chemical action going on between the more easily corroded metal and the liquid. A coating of oxide or other salt soon forms on the surface of this metal, and stops the acticn, when the protection ceases. To continue the protection, therefore, it is necessary that this coating should be constantly, or frequently, removed.

There is a limit to the area of iron surface which a piece of zinc will protect, though it is very large. A tew small pieces of zinc would probably protect the largest boiler; they should be soldered to the iron, and should be so situated that their surfaces could be frequently scoured or scraped.

A BRILLIANT SERIES OF EXPERIMENTS.

Arrangements have been made for a course of three ectures at the Academy of Music, in Brooklyn, by R. Ogden Doremus, M. D., Professor of Chemistry and Toxicology in the Bellevue Hospital Medical College, and Professor of Chemistry and Physics in the Free Academy, on "Views of Life through the Medium of Natural Science." It is stated that "efforts will be made to demonstrate the recent discoveries in science, especially in the departments of heat, light, electricity, magnetism, electro-magnetism, thermo-electricity, etc., on a scale commensurate with the size of the edifice in which they will be exhibited."

As Professor Doremus is distinguished for the magnificent scale on which he conducts his experiments, and as these are to surpass all his former efforts, the opportunity to witness them must be a rare treat. Among them will be exhibited the cascade of light, of which we spoke in a recent issue.

THE ENGLISH IRON CLADS.

One of the latest English iron-clads, the Bellero*phon.* is only half clad. That is, for a portion of 160 feet on each side, she is entirely without protection. The central armor is only 100 feet in length, but an ircn-plated bulk head 51 inches thick incloses and protects the battery. All the forward part of the ship is vulnerable to shells, and may therefore be blown to splinters. Possibly the battery and the iron bulk head $5\frac{1}{2}$ inches thick, the engines and boiler possess sufficient buoyancy to keep the frigate afloat after one-half of her has been destroyed. It is said that broadside vessels cannot be completely protected and retain their speed; in other words, that fine models cannot carry the weight of armor necessary to render them invulnerable, but one of our ship builders has shown in the Re D, Italia, that a vessel of 285 feet in length, and 50 feet beam, $4\frac{3}{4}$ inches of armor all round, can cross the Atlantic fully equipped at the average speed of 11 knots, without in the least straining herself or even opening the seams in her armor.

NEW PUBLICATIONS.

AMERICAN JOURNAL OF MINING.-This is a neat well-printed journal, lately started, and devoted, as its title indicates to mining and kindred matters. It is illustrated and contains full reports of the condition and prospects of the mines in Colorado, California, and other territories. It is published by Western & Co., 37 Park Row, at \$4 a year.

THE MOTHER'S ASSISTANT AND THE HOME MONTHLY -These are two different publications issued from the same house, and are calculated to elevate the taste and morals of families. Select tales of an unexceptional character, together with music of a devotional nature, are given in each number. Besides there are poetry and pictures, so that all tastes are likely to be suited. C. H. Pearson & Co., Boston Mass., and American News Co., New York.

STEEL MARKING STAMPS.—Our readers frequently inquire for the above tools, especially patentees who wish to stamp the date of patent upon their inventions, upon brass or iron. Makers of dies would do well to keep a short standing advertisement in the



248

ISSUED FROM THE U. S. PATENT OFFICE FOR THE WEEK ENDING APRIL 3, 1866. Reported Officially for the Scientific American

ner Pamphlets containing the Patent Laws and full particulars of the mode of applying for Letters Patent specifying size of model required and much other information useful to inventors, may be had gratis by addressing MUNN & CO., Publishers of the SCIENTIFIC AMERICAN, New York.

53,552 -Quartz Crusher.-S. F. Ambler, Tuolumne Co.

Cal: I claim the strip or flange, c. attached to the mortar box, A, of a loat quartz battery, substantially as shown, for the purposes set forth

Forth.
53,553.—Weighing and Measuring Grain.—D. D. Armes, Decorah, Iowa:
First, Iclaim the combination of the measuring boxes, C D, sildes, R' & and bales, d d, and arms, e e, substantially as and for the purpose set forth.
Second, The self-emptying cups, m' n', in combination with the rods r' r', and links. s s, substantially as and for the purpose set forth.

rods r'r', and links s s, substantian, as a form forth. Third, The arrangement of the shoes, M N, links, s s, and rods r'r', in combinition with the cups, m'n', rods l, bar, K, and boxes C D, substantially as and for the purpose set forth.

D. Substantially as and for the purpose set forth.
 53,554.—Safeguard for Watches.—Eugene F. Badgley, Brooklyn, N. Y.:
 First, I ctaim the attachment to a watch or locket case of a clamp or ring, when constructed in the manner and for the pur-pose as described.
 Second, I also claim the strap or its equivalent, when attached to a watch or locket case by a clamp or ring, in the manner and for the purpose as desc. ibed.
 53,555.—Garge Cook Purpose as desc.

-Gage Cock.-Phinehas Ball, Worcester 53.555 Mass.

Mass.: First, I claim the combination and arrangement within the chamber, V, of the filter, s, with the water way, I, and port, n, as and for the purposes stated. Second. The combination of the coupling, B, with body, K, hav-ing a water way, I, and port, m, arranged and operating substa-tially as set forth. Third. The combination with the plug, P, of the ports, m, n and t, arranged and operating substantially as set forth.

-Carriage Spring, etc.-M. L. Ballard, Ganton. 53,556. Ohio

Uhio: I claim the uniting and holding the ends or plates of a spring by means of an independent cap, and bolt or rivet made and applied, substantially in the manner and for the purpose described.

Substantially in the manner and for the puriose described.
53,557.—Street Sprinkler.—L. F. Bancroft, Worcester, Mass.:
I claim making the upper part of the water reservoir, A, circular, and the bottom dat, in combination with the use of the clamping bands, L, and tightening nuts, f.

53,558.—Tool for Trimming Boot and Shoe Heels.—S. C. Bedell, Red Bank, N. J. Antedate. March 30, 1866. 1866

1866:
1 claim a tool for trimming boot or shoe heels, having the general construction and arrangement herein described, and ett er with or without an adjustable cutter stock, operated as specified.
53,559.—Plows.—Alonzo T. Boon, Galesburg, Ill.: First, I claim the spiral cam, C, in connection with the shoft, C, for oper ting either a mole or subsoil plow, substantially in the manner and for the purpose herein set forth.
Steonetion with the spiral cam, and proove of the beam, A, substantially in the manner and for the manner and for the end of the purpose as herein set forth.

substantially in the manner and to the prace bar, E, in its relation to forth. Third. The arrangement of the brace bar, E, in its relation to the standards, with sackle barand connecting rod, d. attached to the beam of the plow, substantially in the manner and for the pur-pose as herein set forth.

The standards, with Stackle Dar and connecting rod, d. attached to the beam of the plow, substantially in the manner and for the pur-pore as herein set forth. Fourth, The arrangement of the mold board, F, with the subsoil plow, substantially in the manner and for the purposes as herein set forth.

53,560.—Car Coupling.—John W. Boughton, Appleton, Wis:

I claim the combination of the shouldered tumbler, obliquely set coupling pin and corresponding opening, operating substantially as described and reversented.

3,561.—Social Game.—Milton Bradley, Springfield, Mass. Antedated March 30, 1866: I claim as an article of manufacture, the social game, substan-ally as herein set forth. 53,561. tially

Says and the sector of the

53,563.—Manufacture of Bronze Powder.—Leopold Brandeis, Brooklyn. N. Y.: I claim th: production of grains, scrapings. fillings, shavings or borings from copper, tin. etc., their alloys by proper tools, like a turning Li e or other tool; to flatten these particles of metal by means of rollers or stampors with polished ste-1 or chilled surface, for the purpose of getting them bright and beriliant to manufacture therefrom bronze powder in any way used for the purpose of gring a bright surface, just the same as if the metal had passed previous through all the processes of repeated hamm.cings, annealings, rollings, beatings, etc., etc.

 bd_{1} , bd_{2} , $bd_{$ 53,564 I clay

Substantiatly as shown, for the purposes herein set forth.
53,565,—Plowshare.—P. H. Bronson, East Avon, N. Y.: I claim securing the detachable false point, P. to the shares of nlows, by means of the screw bolt, S, and the dovertail lacking lips, a b and c, substantially in the manner and for the purposes herein set forth.
53,566.—Step Ladder.—Charles W. Brown, Newark, N. J.:

N. J.: Iclum the arched brace of word in one piece, spanning the ladder frame, substantially as specified. 53,567.—Corn Sheller.—William R. Burns, Lancaster,

Pa.: claim the combination of the adjustable shelling bar, with its s, I I, and the concave, double-inclined botton, P12, with opening, V, under the spiked cylinder, G, together with the I claim, First, Uniting or combining a solution of the nitrate of

vibrating sieve, S. shaking attachment, L m K and D, fan, B, and flue. C, when these several parts are arranged and operated substantially in the manner described for the purpose specified. 53,568.—Carriage.—Clarke T. Bush, Rensselaerville N. Y.:

N. 1.: I chain the art ageneration i combination of the side springs, e e, yielding perch, f, diagonal braces, h b', siot or loop, h, hinges, p p, subtantially as and for the purposes sect forth. 53,569.—Method, of Extracting Gold and Silver from

53,503.--Method of EXITACING Gold and Silver from Ores.--Charles F. Carpsuter, Louisville, Ky.: I claim the manner of using atmospheric air for the purpose of facilitating the extraction of gold and silver from ores, causing a separatio. between gold or silver and the ores of baser metals, and consists in introducing the said atmospheric air between the fame of a rever cratic gurnace and the ores containing gold or silver which are spread upon the hearth of the furnace.

53,570.—Valve Gear for Oscillating Engines.—Henry T. Carter. Portland, Me.: I claim the rockin z valve stem, S. arm, a, in combination with a slotted link upon the trunnion box cap, in the manner and for the purpose herein set forth.

53,571.—Means for Attaching Legs to Music Stools.— Elijah D. Castelow, Meriden, Conn.: I claim the combination of the pillar, A. B, with the blocks or precese, C, the legs. D. and disc, d, when the doverails are made to fit and the disc to hold, substantiaily as herein described.

fit and the dise to hold, substantially as herein described. 53,572.—Spring Power for Propelling Carriages.—Wm. K. Chase, Charlestown, Mass.: I claim the sorings, K K, one or more, applied to a drum, I, placed loosely on a shaft. E, to which wheels, F F, are attached, in connection with the pinions, D, on the hubs, a, of the hind wheels of the wagon, the ratearts at H and J, on drum, I, the yokes, L L, lever, M, and sliding rod, N, and the pawls. b, on the wheels, G G, or shart, E attaranged and applied to operate in the manner sub-tantially as and for the plate shart E, so that it will have a for-ward and backward movement in its bearing to admit of the wheels, F, being moved in and out o. gear with the pinions, D, when said shatt. thus arranged, is used in co-nection with keys, d d, of the levers, P, and the springs, K K, with their outer ends attached to the frame, A, or to a fixture thereof, substantially as described, 53,573.—Stair Carpet Pad.—George W. Chipman, Mel-rose, Mass.: rose, Mass .:

rose, Mass.: I claim as a new article of manufacture, the stair carpet pad constructed of one or more layers, consisting of fibrous matter covered on each side with sheets of paper and enveloped in a dosed case of textile material, when the whole is quilted at several points through all the materials composing the pad.

through all the materials composing the gad.
53,574.-Railway Car Coupling.—Thomas J. Christy, Noblesville, Ind.:
I claim the drop latch, L, when the same is constructed substantially as shown, with pivoted slot, p. and inclines, d and i, each performing the offices described, all constituting a self-acting cur coupling, as set forth in the toregoing specification.

performing the otheres described, all constituting a solt-acting cir coupling, as set forth in the toregoing specification. 53,57.5.—Grain Drier, —George Clark, Buffalo, N. Y.: First, I claum a closed or alr-tight grain drying kiln or chamber, combined and operating in connection with aur-heating furnaces, and blowing air pumps or fans, for the purpose and in the manner substantially as described. Second, In the combination with said air-tight grain drying kiln or chamber, of an exhausting air pump or fan, operating in the manner and for the purpose set forth. Third, Providing said air-tight grain drying kiln or chamber, having an exhausting air pump combined therewith, with valves or doors, which may be opened to admit coid air therein. for the purpose s.t for the. Fourth, The combination with said air-tight drying kiln or cham-ber of one or more eraporation escape vares. G, or other equiva-lent device, operating in the manner and for the purpose substan-tially as herein described. Fifth, In the combination with said air-tight drying kiln or chamber, or with an auxilary cooling chamber, of a cold air ling: Fith, In the combination with said air-tight drying kiln or chamber, or with an auxilary cooling chamber, of a cold air ling: valve or valves, II, er ather equivalent device, operating in the manner and for the purpose substantially as herein described. 53,576.—Broom Head,.—James O, Clary, Hudson, Wis.:

manner and for the purpose substantially as herein described. 53,576.—Broom Head.—James O. Clay, Hudson, Wis.: First, Iclaim a broom head or frame consisting of the piece, A, having the socket formed thereon, and the piece, A, provided with the arms, and d, fitting in the openings in said socket, said piece being hinged at b, as shown and described. second, securing the handle in place by means of the projection, c. and the groovs, 1 and e arranged and operating as set forth, Third, I caim, the central saip, F, in combination with the parts, λ and B, when constructed and arranged as herein shown and described. Fourth, I claim torming t' e teeth on bars, C and D, with their faces standing diagonally, as and tor the purpose set forth. 53.577.—Batary Plows—Levy H. Colhorn, Chicago, 111 ·

Fourth, I ciaim forming t'e teeth on bars, C and D, with their faces stanling diagonally, as and for the purpose set forth. 53,577.—Rotary Plows.—Levi H. Colborn, Chicago, Ill.: First, I claim giving the helcalor screw plow hades of a rotary plow, in addition to their screw trem, an additional curvature from the periphery toward the centre, beginning at or scars the entering edge, and gradually increasing roward the leaving edge, the same being a development of the mold board of the common plow around an .xis of r-vocurion. Second, Attaching to a rotary plow blade at any suitable place thereon, a horizontally projecting cutter in order to give a hori-zontal slicing undercut to the furrow, substantially as set forth. Thiro, Making rotary plow blades to the shaft, as set forth. Fourth, Connecting the plow blades to the shaft, as set forth their delivery ends i all project in rear of the shaft, as set fort Hoir delivery ends all project in rear of the shaft, as set fort Fourth, Connecting the plow blades to the shaft, as set fort Hoir delivery ends i all project in rear of the shaft, as the firther and unobstructed substantially as described Firth. Connecting the plow shaft to the axle of the driving wheels by a loose journal, D, so so allow the plow to virrate in order to pass small stones and other light obstructions, substantially as set forth.

53,578.-Gig Tree.-Edward A. Ceeper, Lancaster,

53,578.—Gig Tree.—EdWaru A. Overov, Lassen, N. Y.:
First, The square raised shank, C', on the check hook, E, and corresponding mortise in the tree plate, in combination with a binding serve or bolk, as described.
Second, The grooved contle b', and sliding back plate, F, combined and overaling n the manner and for the purpose set forth.
Third, The erret nuts, H, with end lips h', and notches, i2, in combination with the east tist, i, cast on the tree plate, as and for the purpose set forth.
Fourth, Rivsting the days, M, to the tree plate on each side of the back straps, L, as set for the back side of the tree plate to secure and hold the print in the manner described.
53,579.—Bed Spring.—Delos V. Crandall, Canton, lowa:

Iowa: claim inserting the coiled wire in the aperture, C, of the slat $B_{\rm e}$ f fastening the state stopper, D, as herein described and for the poses set forth.

S3,580.—Mangle and Wringer.—David Cumming, Jr., New York City: Jelam the use of the abutments, g.g. in combination with two or more rollers, arranged substantially as described and for the pur-poses set forth.

surbed. Second, The abnular steam chambers, C.D. one or more in com-bination with the evaporating pan, E site an jacker, d, still, A, and drum, B. constructed and operating substantially as and for the purpose set forth.

purpose setforth. 53,582. --Bullets for Small Arms. --John G. De Coursey, Philadelphia, Pa: I claim the within-described projectle for small arms, the same being com oxed of the central tubular liming of tioned iron, round and to which is a stackade exterior, takering in front as de-scribed, in combination with a hard metal washer. B, bearing against the rear of t a sale tube, the whole being otherwise con-structed as set forth, for the purpose specifica.

© 1866 SCIENTIFIC AMERICAN, INC

lead or its equivalent for this purpose, made substantially rs de scribed, with a solution of the carbonate of putash, or its equivalent for this purpose, made substantially as described for the purpose of producing the white icad of commerce. Second, Uniting or combining a hot solution of the carbonate of putash, or its equivalent for this purpose, without regard to the proport ons in when the two solutions are made, for the pur-pose of producing the white lead of commerce.

pose of producing the white lead of commerce.
53,584.—Reservoir for Wells.—R. H. Dewey and E. M Tillotson, *i*ittsfield, Mass.:
We claim in its application as a buried witer reservoir in the bottom of a well, the filtering chamber consistent of a periorated cylinder whose intrivening spaces are filled with filtering material, the central space forming a chamber from which the water supply is drawn by an ordinary elevating device, as described.
53,585 Door Lateb - Hanny L De Zong Concerner

53,585.—Door Latch.—Henry L. De Zeng, Geneva, N. Y.: N.Y.: Licentry D. De Zeing, Geneva, I claim, First, The silding latch, A, and bolt, B, constructed sub-stantially as specified. Second, The check latch, F, in combination with the cleat, D, and latch, A, and bolt, B, all being constructed and arranged substan-tially as set forth.

53,586.-Rock Drill.--Julius C. Dickey, New York

53,586.—Rock Drill.-Julius C. Dickey, New York City:
I claim the central drill bit, B, made to answer the purpose of a reamer, in combination with the drill bits, A and C, substantially as set forth.
53,587.—Typographic Printing.—John Donlevy, New York City:
I claim. First, The utilizing the spaces between the letters and lines of text, lett blank in ordinry printing. by filling such spaces, by means of utilizing lines, with a pictorial back ground, divided into sections and adapted to arrange alternately or otherwise, with the lines of text, spaces, qualitats, etc., substantially as and for the unposes set forth.
Second, The use and application of improved intaglio type, with plain surfaces, which addots such type to arriticically units with type of producing stereotype plates adapted to arrange of the type, for the purpose of producing stereotype plates adapted for subsequent ornamentation.

of producing stereotype plates adapted for subsequent or unmenta-ion. Third, The combination of the type previously described as bas-roller type, with plain surface intaglia types, for the purpose of pro-lucing illuminated and polychromatic effect. Fourth, I claim the combination of plain-surface intaglio types with dramented utilizing lines, or fizured surface intaglio types ful style of contrast-tint typography, substantially as and for the purposes set forth. Fifth, I claim the artistic dissection of any nictor'al or decorative sufface in spaces, quadrats and utilizing lines, and their combina-tio with each other and with letters or lines of letters or texts, so as to reproduced irrom the whole a typo-pictorial subject, substantially sand for the purposes set forth. 53,588.—Axle Box.—D. H. Dotterer, Philadelphia, Pa.:

as and for the purposes set forth.
53.588, —Axle Box. —D. H. Dotterer, Philadelphia, Pa.: I claim, First, Fitting the sections of packing of a journal box un such manner that they may be adjusted from the outside of the box, substantially as described.
Second, struct a sectional packing, C D, so t is the section.
may more within the section, t c, in combination with a bridge support, E, and springs, which are so applied as to keep such packing in place, substantially as described.

53,589.—Pen for Weaning Calves.—J. B. Dow, Daven-port, Iowa: I claim the calt-weaning and stall-feeding pen, constructed as herein described.

53,590.

3,590. — Process for Amalgamating Gold, Etc. — F. N. Du Bols, Black Hawk, Colorado: I claim theuse of an amalgam of gold and mercury, substantially f such consistency as to render it adaptable for the purpose set orth

53,591.—Churn.—Daniel Dunton, Brooklyn, N. Y.:

I claim the rotary dasher. B. constructed with an open center, s stantially as shown, in combination with the plates or gatherers, and arranged substantially in the manner as and for the purp specified.

specified. 53,592.—Cultivator.—Solomon Dwight, Rockford, Ill.: 1 claim the c mbination of the rigid tongue, the curvid side pieces, the adjustable rear and middle cross beams, the adjustable handles, the swivelling plows, and the yielding-spring corn guard, when constructed, arranged, and operating as described.

State Constructed, arta nged, and operating as described.
 S3,593.—Railway Switch.—Stephen A. Emeryand Frederick A. Prin ce, Portland, Maine:
 We claim. First, The peculiar construction of the lever, d, with wings, in manner above described, or their equivalents.
 Second, The peculiar construction of lever, f, and Es adjustment in connection with shoulder, r, and Key, z, and drop levers, e, e, in manner above described, or their equivalents.
 Thind, the combination and use of lever, D, with ever, f, in conjunction with the wheel of a car or locomotive operating in the manner above described.

manner above described. I don't a boomdarte operating in the 53,591.—Apparatus for Draining Cellars.—Augustus F. Erich, Baltimore, Md.: I claim, First, The combination with the stationary vessel, A, pro-vided with a pibe leading from the hydr nt or other water suoply, and with a discharge pipe, of the air-conducting pipe, E, vessel, G, discharge pipe or pipes, at H', and float, I, substantially as and for the purposes set forth. Second, I claim the combination of the spring, K, with the cocks of the supply and discharge pipes of the vessel, A, and rhe collars, F, for giving a positive and distinct motion to the vessel, G, when the cocks are reversed, as explained.

53,595,-Medicinc.-W. H. Farnham, Sparta, Wis.: I claim the medical compound of the several ingredients mi together or in about the proportions stated, and for the purp specified.

53,596.-Steam Engine.-Isaac Ferris, Cincinnati, Ohio:

Units: I claim, First, The open-ended cylinders, A A' E B' C C', and pis-tons, D D' E E', arranged, connected and operating substantially in the manner, and for the purpose set forth. • econd, In this connection the arrangement of the parts N R R' and S S', for operating the valves, κQ , substantially as described. the r

53,597.- Mash Machine.--Jacob T. Forrer, Peoria, Ill.: First, Iclaim the combination of the shaft, G. arci post, D. with the tub, A. substantially as described and for the purpose set forth. Second, decombination of the shaft, B. with the shaft, G. post, p. and tub, A. substantially as described and for the purpose set forth.

forth. Third, The combination of the shorels, G, and arms, E, with the shatt, B, and tub, A, substantially as described and for the purpose set forth Fourth, The combination of the cap or casing, o, with the shafts, G and B, and with the post, D, substantia ly as described and for the purpose set forth

the purpose set forth 53,598.—Grinding Cylinders of Paper Engines.—Clinton T. Frost, Medfield, Mass.: I claim the application of the grinding plates. a. to the cylinder of paper engines is such manner that they may be moved out-wardly from its circumference, and secured in position. as occasion may require, as hereinbefore explained. I also claim the pullar construction and arrangement of the plate, a. and its support, b, that is with the lip, c. and grooves, f f, substantially in the manner and for the purpose as above de-scribed.

53,599.—Rock Drill.—George P. Ganster, New York

53,600. —Brick Machine. —John George and Henry Hague, Jackson, Mich.: We claim the attaching of the grinding or tempering arms, J, of

the png inill of a brick press to a tubular bar shaft, F. fitted loosely on the shaft, B, which has the presser attached and driving said shaft by means of gearing, so arranged that the shaft, F, will rotate more rapidly than the shaft, B, substantially as and for the purpose herein set forth

3,601.—Shutter and Blind Fastening.—Charles H. Gil-man, Portland, Me.: I claim the comvination and arrangement as herein set forth of he plate, D. C. clinder, E. packing, B. B. bar, A., with a catch of taple, all substantially as and for the purpose described. 53,601

staple, all substantially as and for the purpose described.
 53,602.—Rock Drill.—Lucius M. Gilmore, Janesville, 'Wis.:

W1S.: I claim the drill or built tool, E, when constructed and arranged substantially a and for the purpose set forth. 53,603.—Grinding Mill.—Solomon Godfrey, Peoria, Ill.: I claim the combination of the openings, D and E, and the flange, C, with the rim, A, and the runner, substantially in the inarner and for the purpose described.

for the purpose described. 53,304.--Washing Machine.-J. 1'. Greenwood, Sen., Be-loit, Wis. Antedated March 13, 1866: I chann the crotchets, D D, and the appication of the regulating device, consisting of the levers, E E, screw rods, H H, thumb nuts h, plates, it, and the springs, II, when constructed substantially as herein described and for the purpose set forth,

53,605.-Stovepipe Damper.-Demas L. Grover, Groton

53,606.-Filtering Apparatus.-John P. Gruber, New

3,606.—Filtering Apparatus.—contact York City: Firs, I claim the combination of an exhausting and forcing ump with a filtering vessel, which is constructed with a cen itering purition. a movable cover, and with highes, ik leading in ne claubers, E F, to the pump chambers, substantially as ron de

scrib-d. Secon d, The combination of the adjustable imperforated cap, h with the cylinder, d', and partition. D d, arranged within a vessel, A, which communicates with an exhausting and forcing air pump, sub stanually as described.

53 607.-Railroad Station Indicator.-Parson E. and

53, 607.—Railroad Station Indicator.—Parson E. and John P. Gruger. Lancaster, Pa.: I claim the arrangement of the bolt. D. springs, S. S. spring case F. pawls or clicks, c² c2. in combination with the reversely toother ratchets. B B2. on the same shart. O that carries the cong wheel, M when al these parts are fixed upon a plate, A, constituting one end of the box or indicator, transferable from one rod, N, to the other and actuated substantially in the manner specified.

and actuated substantially in the manner specified, 53,608. — Photography. — C. A. Gull nette (assignor to himself and George P. Towle), Boston, Mass.: I claim making a negative from which to p int a photographic likeness of a person with a fact simile of an autographic signature, forming part of such photograph, by means of a card or tablet hav-ing the signature written upon it, and placed upon some part of the person, and so that the autograph shall be taken with the per-son is the negative picture and without showing the outline of the card or tablet, as bereinvlove specified.

53.609.-Rotary Blower.-Frederick Hainsworth, Chi

3,609.—HOUAT y provide. Cago, IU.: First, i.caim the employment of a rotary series of bellows, when irranged and operating substantially as herein described. Second, I claim in combination therewith, the holiow shaft or tube with the remov. ble coupling, when operated for the purpose herein the transformation of the transformation of the purpose herein the transformation of the transformation of the purpose herein the transformation of the transformation

specified and shown. 53,610.—Preparing Timber for Cutting into Veneers.— Thomas Hanvey, Elma, N. Y.: I clam preparing logs or blocks of wood for cutting or slicing into boards, veneers and the like, by the process of steam boling in tank or v.us of water, substantially as herein described. 53,611.-Hominy Mill.-James Hayden, Philadelphia

Doto 11.—Hominy Mill.—James Hayden, Philadelphia, Pa.: First, I caim the combination of the adjustable, slide, W, with the shaker, Q, for regulating the supply of corn from the hopper, the said slide being arranged and operating substantially as described. Second, The combination of the adjustable slides, J, with the plates, I, for regulating the discharge of the corn through the open-ings, p, substantially id the manner described. Third, Constructing the slots, I, of the cylindrical pieces, H, with counting edges, m, for removing a portion of the hulls from the corn, substantially as described. Fourth The combination of the beaters, I, and sections of the cen-tr. al shart, B, by means of the screws on the inner ends of the for mer, and the µins, I, the several parts being constructed and ar-ranged in relation to each ther substantially as described and for the purposes specified. Fifth, The combination and arrangement of the ventilator, S, with the central shart, B, for creating a current of air through the grain compartments, substantially in the manner described, and for the purpose set or h.

53,612.—Vulcanizing Vessels for Dentists' Use.—George E. Hayes, Bufialo, N. Y.:
Iclaim a vulcanizing vessel constructed of an outer shell and an inner lining, substantially as herein specified, whereby on the lining being corroded through sceam may escape between it and the shell, as herein set forth. 53,613.-Steam Engine.-William M. Henderson, Phila-

53,613.—Steam Engine.—William M. Henderson, Philadelphia, Pa.:
First, Iciaim the union of the valve chest with the steam cylinder in such manner that the roof of themalu steam ports is formed by the bottom of the valve chest, in the manner and for the purpose represented.
Second, The connection of two plston heads in a cylindrical valve chest, by a spindle or its equivalent, said heads being united in motion and the time manner and for the purpose specified.
The connection determines that of the driving heads, substantially for the purpose specified.
Fourth, The described arrangement of the grooves, V Y, and channels, 11, in the plston heads operavel by the action of the valve, the valve for the purpose sheeting as herein set forth.
Fourth, The arrangement of the valve, in the manner and for the purposes herein described.
24, the Aby, and Strawy, Cattan, William Hondaw.

for the purposes herein described. 53,614.—Hay and Straw Cutter.—William Henshaw, Spencer, Mass.: First, I claim the cast-fron knife frame, G, made in the peculiar manuer described, an) shown in the drawings. Second, The combination of the arms. ε F, with their ribs or flanges, C C, with the kuite frame, G, as shown and described. Third, The combination with the frame, J, of the adjusting screws, k, as and for the purposes stated. Fourth. The combination with the frame, d, of the lip, m, rubber, n, rod, o, and spring, p, as and for the purposes stated.

inf, rubber, u, roy, o, and eping, p, as stated. Fifth. The combination with the frame piece, J, of the arm, F', and table, K, when cast together, as shown and described. Sixth. The combination of the adjusting screws, g g, with frame, G', and koire, d, as and for the purposes set forth.

53,615.—Paper Bosom Machine.—Sylvester B. Hill, Chicopee, Mass.: First, 1 claim forming ornamented paper shirt bosoms by passing the prepared paper through or between rolers, constructed sub-stantially as and for the purpose set forth. Second, Ferming paper shirt boson, s between section rollers, so arranged that the chalge o. the relative positions of t esections will vary the ornamental design of the shirt bosom, substantially as set forth.

will vary the ornamental using of the rank sectoral roller with a as see forth. Third, The combination of an ornamented sectional roller with a solid roller, and thus forming ornamental paper shurt oforms, and varying their ossigns substantially in the manner described. Fourth, The new art cle of man facture, constituting an embossed paper shirt bosom, made substantially in the manner described.

53,616.—Fence.—W. D. Hillis, Elgin. Ill.: First, I claim the wire or rod flatened at int rvals, as described for the purposes set forth. Second. I claim the picket provided with holes, EHE, Fig. 6, in combination with the wire, CD, substantially as described.

Third, I claim the mode of fa-tening the stringers, by means of their bent cuds in the ring, I, secured by the spike, substantially as described and represented. 53,617.-Steam Generator.-Birdsill Holly, Lockport N. Y.:

N. Y.: I claim the combination and arrangement of the vertically pendent tubes, C.C. with the furnace, B. flues, d. d, and waterjacked, a, substantially in the manner and for the purposes described. 58,618.-Stave Machine.-Albert H. Hook, New York

Uty: I claim the clamp so constructed as to enable the jointing tools ind the howeling, crozing and chamfering to is to perform their ffice upon the stave, withour remiving the stave from the clamp, aid clamp being constructed for these purposes, substantially as ercla set forth. City:

53.619. --Button Hole Cutter.-James A. and Henry A.

House, Bridgeport, Conn. Fir-t, I claim the axially adjustable cutter, substantially as de cribed to: cutting button holes at any desire i angle to the selvage. Second, the combination of the axially adjustable cutter in ona aw of the pliers, with the adjustable plate in the oth r jaw of the diers, when both a e removable, to cut button holes of varying size, ubstantially as set forth.

53,620.—Folding Bedstead.—Tyler Howe, Cambridge

port, Mass.: I clam the combination of the brace, U. constructed substanti is described, with the rail, A, the leg, B, and cross brace, E, whole being arranged in manner and so as to operate togethe pecified. ally ^{53.621.} . —Water Elevator.—Edwin Hoyt, Stamford Conn.

Conn.: First, I claim the friction wheel, D, having either a bevelled or plan perphery, in combination with the brake on the end of the crank, F, constructed a.d arranged substantially as described. Second The brake, c, on the end of the crank, F, in combination with the friction wheel. D pin, E, end plate, B, and windlass, A, substant ally as specified. Third, Hangung or pivoting the crank, F, on a pin, E, which is secured oo-ely in the irriction wheel. D by the plate B, whereby the crank and pin revolve together for a vjusting the brake to the re-quired po-lition for arresting the velocity of the windlass, substan-tially as specified. Fourth, I claim the recesses and arms, e, in the friction wheel. D, and inclined as shown, substantially as and for the purpose specified for the rec-sees and arms, e, in the friction wheel, D, tor rotating the whollass, substantially as the period in relation Sixth. I claim the ind, G, the crank F, as arranged in relation for the rec-sees and arms, e, in the friction wheel, D, tor rotating described, and used in combination with the projection, c, on the crank.

crank

-Pen.-Thomas S. Hudson, East Cambridge,

53,622,...-Pen...-Thomas S. Hudson, East Cambridge, Mass.: I claim as an improvement thereon, the application of the ruler guard, A, to the pen carrier, by means of a tube, B, to encompass and slide on the said carrier, such tube being furnysized with a slot, C, or its equivalent, to operate with a stop, d, projecting from the carries, as set forth.

53,623.-Lamp Burner.-James G. Hunt, Cincinnati, Ohio

'Ohio: -First I claim the construction, arrangement and combination of the shell, A a.g., diaphragm D.c., tube, G., wick tube, E., and lamp coll at, C. substantially in the manuer described. Second, The construction, arrangement and combination of the liaphragm, D.c. lower perforated portion, at of else, A, and rubes, G. E. all applied to the collary. Co of the lamb, subscantially in the manner described. Third, The wood botton. P, in combination with the wick ad-luster of a lamp burner, substantially is subscentible. Manner described.

53,624.--Broom Head.-John E. Hunter, Mechanics-

burg, Ohio: l claim the construction of the case for receiving the broom corn n combination with the coothed jambs or rings, c, and support, P, irsched to the side of the said ring, substantially in the manner nd for the purpose set forth.

and for the purpose set forth. 53,625.—Process for Making Steel.—Thomas H. Jen-kins, New York City: I claim the process of making steel by using what is known as malleable cast iron, which has been subjected while in the heated state to the action of a solution, substantially such as described and melting it in admixture with wrought iron in a crucible and lent therefor, substantially as described. 52,000 Waching Machine 53,626.—Washing Machine.—Watson Kenderdine, Lum-

53,626.—Washing Machine.—Watson Kenderdine, Lumberville, Pa.:
First, I claim the combination of the retary cylinder, A, with is surface of cone-shaped fluted rollers, C, and the adjustable concave, G, operating substantially as described.
Second, I claim rai-lug the concave, G, by means of the lever, o, rods N and L, and cros; bar, M, or their equivalents, substantially as described.

53,627.-Stop Cock.-Martin C. Kilgore, Washington,

IOVA: IoVA: Iclaim a stop cock in two halves, united by screws or bolts for holding the parts together or loosening them, and having the plug through which the fluid passes made straight and with a groove or V, m its surface to p event its moving endwise, with linding in the box of soit metal having on it a projection answering to the groove or V, in the plug.

53,628.—Suspended.

53,620.—Blow Pipe.—N. W. Kingsley, New York City: I claim a blow pipe having a valve for regulating the supply of gastaereto arranged, and opperating substantially in the manner and for the purpose described.

and for the perpose described.
53,630.—Piston for Deep Well Pumps.—Elisha Y. Kneeland, Buffalo, N. Y.:
First. I chim a piscon valve constructed in sections, B B' B2, with intermediate leather crown packing, f, and guiang rod, h, for the purposes and substantially as described.
Second, The arr ngement of two, three or more leather packing combination with the piston, so that when the two parts of the parts at least of the pack of the pack of the pack of the piston are screwed together, the rings will be successively pressed upon the fances of the packing curs and held in piace for the part poses and substantially as described.

above the names of the packing cubs and held in pince for the pur-poses and substantia ly as described. 53,631. – Process for Molding Articles from Paper Pulp. – Edward H. Knight, Washington, D. C.: I claim the process of making boxes and other hollow paper articles, substantially as described. In the process of manpul ting proper pulp and in combination with the former, possessing bue described functional character. I claim an air forcing or exhausting device, operating substan-tally as described, an eastic hollow handle provided with valve guarded optimier or nearby. I claim a seamless box or other receptacle lid, limp shade or other hollow paper article, made directly from pulp mon a perior of ther fluid. 53,632. – Chamber Ruckot – Wm. W. United

53,632.-Chamber Bucket.-Wm. W. Knight, Phila-delphia, Pa. Antedated March 23, 1866;
 Iclaim the seat, D, with its place, E, adapted to and combined with the stop can, A, and its plate, b, in the manner described.

with the stop can, A, and its plate, b, in the manner described. 53,633.—Fluting Machine.—Susan Knox and W. D. Corrister, New York City: We claim a fluting machine h.ving the upper roller hung in a horizo.tal spring swinging frame, substantially in the manner de-scribed for the purpose specified.

-Portable Feed Rack.-Casper W. Lamb, Co-53,634

Jumbia (ity, Ind.: I claim the combination and arrangement of the different parts of my farm-stock portable feed rack and shed, substantially as de-cribed and illustrated.

53,635.-Seed Planter.-James N. Lane, Bethel, Ky.: Firs, I claim th scrapers, I, when bluged to the frame, and dis-posed disgonally to the line of drait, substantial y as set forth. Second I claim the arrangement of a seed planter for one borse, with seed valves operated by hand when the parts are constructed | and combined, substantially as set forth. 53,654.-Broom Head.-Jacob H. Mumma, Harrisburgh,

© 1866 SCIENTIFIC AMERICAN, INC.

53,636.—Purifying Isinglass.—Jesse Lewis and Isaac Stanwood, Gloucester, Mass.: We claim separating from the swimming bladler or sound of the hake, or other fishes from which singless is usually made, the impurities by boiling, substant ally as and for the purpose set jorth.

249

John R. Lomas, West Haven, Conn.:
 Sa,637.—Hinge.—John R. Lomas, West Haven, Conn.:
 I claim a binge constructed substantially as herein set forth.
 Sa,638.—Tag Needle.—Oscar Low, Chelsea, Mass.:
 J claim my improved tag needle, made substantially in the manner and for the purpose as above set forth.

53,639.—Car Coupling.—Alpheus A. Lusk and Samuel A. Wells, Wooster, Ohio: we claim a projection at the eye of the hook to prevent it from falling entirely back so that it will couple in any position.

tailing entirely back so that it will couple in any position. 53,640.—Manufacture of Steel for Safes.—Walter K. Marvin, New York City: I claim as a new metal or alloy the composition herein described, the same consisting of chromium cast iron and wrought iron com-pounded in t' e manner and proportions herein efore set forth. Second, the construction of safe boxes, vault doors and other burgar proof structures by asting the same of the metal herein-tefore described.

53,641.—Distilling Pine Wood.—James A. Mattocks, Swansboro, N C. I claim the construction and arrangement of a retort, protected by sheet iron or other material. furnace, flues, sliding grates and the application of heat to the upper surface of the tar, as shown in the accompanying drawings and specifications.

the accompanying drawings and specifications.
 53,642.—Machine for Cutting and Stoning Peaches.— W. D. Mayfield, Ashley, Ill.:
 First, I claim ine feed wheels. r and u, in combination with the knives or cutters, a' a', arranged with regard to each other and operating substantially in the manner described.
 Second, The wedgeshaped ends to the knives, for the purpose metified.

53,643.

3,643.—Manufacture of Hard Rubber.—Charles Mc-Burney, Rozbury, Mass.: I claim the use of waste rubber for the production of hard rubber, s set forth.

53,644 -Flour Sifter.-William C. McGill, Cincinnati. (3,6)48.—From Suter.— within 0. moonin, oncomentary, Ohio: 1 claim the arrangement of vibrating sweep, I, with flexible and pinted scraper, J, and concave sieve, B. substantially as set forth.

53,645.—Soap Mold.—John McRoberts, New Orleans,

La: La: I claim the mold constructed of two parts, G II, of V' form in their transverse section and placed in an inclined position so that said parts, when in contact, will form a rectangular box having an in-clined position and resting on one angle or crown, the upper part, H, being movable and all arranged to operate in the manner sub-stantially as and for the purpose set for h.

53,646.—Bleaching Stained Cotton.—James A. Meany, Brooklyn, N. Y.: relaim the process of cleaning and bleaching stained cotton by passing it thro gh solutions of soda ash and of chloride of line, and rinsing it after each operation in cold water, and in vinegar and water, in the proportions and manner substantially as herein described and for the purposes set forth.

53,647.—Machinery for Shaving Wood Screws.—Dustin F. Mellen, New York City. Antedated, March 14,

F. Mellell, New Lorse Constructions of the second s

In the outpart to carry around the screws therein, substantiany as de-scribed. I also claim the cylinder, t', grooved as herein specified, and the fingers, x, in combination therewith, as and for the purposes de-scribed. I also claim the curved spont, y, and spring inws, z, for delivering the screw blank to the feed arm, a', as herein specified. I also claim the feed arm, a', as herein specified. I also claim the feed arm, a', and the apparatus connected there with, for regiving the screw blank from the jaws, z, and delivering it to the splindle, c', constructed, arranged and operated substantially as and for the purposes herein set forth. I also claim the adjustable shaving apparatus gaged and oper-ated as herein specified. I also claim the revolving cross arm, t', and spring claws, or their equivalent, for stirring up the screw blanks in the hopper of the ised apparatus, for the purpose set forth. 53.648.—Machine for Nicking Screws.—Dustin F. Mel-

iced apparatus, for the purpose set forth.
53,648.—Machine for Nicking Screws.—Dustin F. Mellen, New York City. Intedated March 21, 1866:
Iclam the combination of the pixton rod, d, and directug iorceps. p. employed with the feeding apparatus as described for feeding the screw blanks to the uripping dies, as specified.
I also claim the gage plate, S, to d termine the exact radial projection of the screw blank from the face of the dies when brought to the cutter in combination with the gripping dies, c. here:n described.
I also claim the vibrating adjustable frame, l, in combination with the holding dies as and/or ihe purpose described.
I also claim the combination of the fraction clutch, w, spring, y, ratchet and stop, v2, for setting the clamps accurately, as herein specified.

53,649.-Handle for Milk Cans, Etc.-Charles Miller. Utica, N. Y.: I claim in combination with a milk can, the handles, C and d. constructed and appled substantially as described, whether the hardle, d, be hinged at h, or be made solid and immovable at its connertions, h and L.

connections, h and L. 53,650. -Machine for Cutting Files.-George Miller, New York City: I claim, First, The combination and arrangement of the chisel stock with the recoil springs, socket bearing and springs connected with the adjust tole transom, operating substantially as and for the purpose herein shown and described. Second, The combination and arrangement of the spindles, B J, with the feed motion, chisel stock, and rack and pinions, or their equivalents, as specified. and described.

for the purpose herein known and described. 53,651.--Railway Signal.-Patrick Francis Milligan, Washington, D. C.: I claim in combination with the frame work, on both sides of the rairoad track, the chars, S and X, and their supporting pulleys and bolts, whereby they are attached to the timber supports be-neath the railroad track, t e whole constructed and arranged as herein described and set forth.

N. Y.: fclaim the self-adjusting rubber, F, the side rollers, E, and guides, D, as herein described and for the purposes set forth.

Breis, O, the described and for the purposes set forth.
53,653.—Harvester Rake.—C. Moul, Hanover. Pa.: I calm, First, Applying the rakes and the reel arms to short ra-dial shatts, g', all of which have independent mcvements of each other upon a revolving crown wheel, d, substantially as described.
Second, Giving an intermittent oscilating motion to each one of the shafta, g', by means of toothed segments, h and fixed segments, (L, said segments being constructed with flat hearing surfaces, h' t2, t4 for bolding the rake and reel arms whilst passing over the platform and also over the oraft trame, surswantially as described.
Third, The construction of the astification roller. t', with the plate surface, t2, of the toothed segment, L, and the flat surfaces of the oscillating segment's h substantially as described.
Fourt, The combination of the upper and lower toothed seg-ments with the inter ediate revolving crown wheel, d, and the in-dependent oscillating shifts g', substantially as described.
Fourt, E construction and arrangem at of the esgment h', substantially as describ.d.
Events and the line construction and arrangem at of the regenent h', substantially as describ.d.

Pa.: I claim the combination of the jaws, B B, with the case A, one of

specified.

the said jaws being hinzed to the case as represented and one pro-yided with an arm and the o her with a sleeve, substantially as and for the purpose herein specified. Second, The bars CC and DD, constructed so as to form a joint for expanding to suit the broom. Third, The combination of the jaws, BB, with the bars, DD and C C, when constructed and used as and for the purpose herein specified.

250

C. when constructed and used as and for thepurpose herein specified. 53,655.—Stopper for Bottles.—L. B. Myers, Elmore, Ohio: I claim, First, The discharge spout, A. constructed substantially as specified, whicher it ce independently made and fitted to the art cle with which it is used, or formed with the article as a part of it, substantially as specified. Second, The cao, C. in combination with the spout, A, applied substantially as and f.r the purpose specified.

53,656.-Method of Deodorizing Petroleum.-Rober Newall, Marietta, Ohio:

Newail, marietta, UBIO: I claim deodorizing petroleum, and other hydro carbons hy treat ing and washing them wich a solution of lye containing chloride o lime, soda sah, and co umon lime, or their several equivalents, in the proportions above stated, substantially as above described.

53,657.—Press.—William Norman, New York City : I claim the toggle j int, H G, slots or guides, g, pulleys, J K, axels, I and a, spur whees, d f, and cords or roves, L N R, all ar-ranged with reference to each other and to the pressing box, C, substantially as herein et forth, and for the purpose specified.

53,658

53,658.—Apparatus for Refining Iron.—John W. Nys-trom, Philadelphia, Pa.: First, I claim the herein described method of an apparatus for effning metals so that the oxidizing blast shall be admitted. into he converting furnace under the molten mass, at elevations with espect to the suffree of the metal, higher, as the work of refining routenesse, as set forth.

the converting furnace under the molten mass, at elevations with respect to the surface of the metal, higher, as the work of refining See nd, In a converting furnace constructed and operatine as herein described, I claim forming the tuyeres of an ablong or rec-tangular section at a converting furnace constructed and operating as herein described, I claim forming the tuyeres of an ablong or rec-substantially as and for the purposes set forth. Third, In a converting furnace constructed and operating as herein described. I claim forming the tuyeres of a curved form, substantially as and for the purposes herein set forth. Fourth, The combination with the converting furnace constructed and operating as herein described, of cranks and friction wheels, which are indescribed of the purposes here in described to the purposes of substantially as an i for the purposes here in described of the substantially as an i for the purposes specied. Fifth, The employment in conceton with a converting furnace, constructed and operating substantially as herein descibed. of mor-suble ingot molds, so as to allow of their being brought under the furnace, in the manner and for the purposes ster forth. Sixth, Forming the ingot molds together successively, substantially as and for the purposes herein explained. Eighth, Clamping the molds together successively, substantially as and for the purposes herein explained. Sight, The ining of the inside of the converting vessel and also of the ingot molds, with a composition of silicate of oxide ot iron and fire clay or plumbago, as described. 53 659, —Stopper for Jars and Bottles.—Thomas O. Oli-

53 659.—Stopper for Jars and Bottles.—Thomas O. Oli-ver, New York City: 1 claim tre combination of the eccentric, A. with arm. a. at tached, with the staple, C. dirmly attached to the lower disk, E. of the stopper, substantially as described, and for the purpose set forth.

the st forth.

53,660.—Horse Hay Fork.—John K. O'Neil, Kingston, N.Y.: I claim the right-angled or bent lever, D, for producing the slid ing movement, of the slide bars ou the main bar, to open and close the darbs, B B, arranged and operating substantially as herein spe-

The harbs, D B, an inget and optimize browning be bench, a barb optimized of the operating tackle and angular lever in such a manner as to shift the suspension of the ustrument from one arm of the angular lever 1, the other, substantially as and for the purpose herein specified. I also claim the jointe i hook, H, constructed, arranged and overting in combination with the angular lever and operating tackle, substantially as and for the purpose herein set forth.

substantially as and for the purpose herein set forth.
53, 561. — Machine for Blocking and Shaping Hats. — George Osterheld and Rudolf Eickemeyer, Yonkers, N. Y.:
First, We claim the bending shell, H, applied and operating in combination with the int block, D. and with suitable means of holding the brim of the hat, substantially as and ior the purpose here m described.
Second, We claim so applying the holding plates for clamping the brim of a hat in a hat-shaping and blocking machine, that they are opened and closed automatically by the operation of the machine, substantially as herein described.
Third, We claim so applying and operating the banding shell and the holding plates as to produce the overstretching of the hat-operating in combination with the bandung shell, H, substantially as herein described.
Fourth, The banding ring, b, applied within the holding plate and operating in combination with the bandung shell, H, substantially as herein described.
Fourth, the bandung ring b, applied within the holding plate and operating in combination with the bandung shell, H, substantially as herein described.
Fifth, The tip flattener with a convolute face, substan-tially as al tor the purpose herein stericth.
S3,662, — Implement for Setting out Plants.—Edmund

53,662,—Implement for Setting out Plants.—Edmund
 W. Packer, Paulsborough, N. J.:
 I claim the combination of the snaft, A, tongs D D, and ram, F, when arranged together so as to operate substantially in the manner described, for the purpose specified.

ner described, for the purpose specified.
 53:663.—Cultivator.—C. S. Pangborn and George W. Beers, Onargo, Ill.:
 We claim the combination of the treadles, L L, plow beams, G, swivel sockets. H, arms, J J, treadles, O, and frame, D, constructed and arranged to operate in the manner as and for the purpose herein specified.

structed and arranged to operate in the internet of the internet pose herein specified.
53,664.—Horse Power.—George Partridge, St. Louis, Mo., and David M. Johnson, Coshocton, Ohio :
We claim the master wheel, B, and sweep. C attached to the upright shaft, A, in combination with the horizontal shaft, E, provided with the level pinion, B, and the ctark pulley, F, connected with the walking beam, G, all arranged to operate in the manner substantially as and fo the purpose set forth.
We further claim in combination with the parts above specified, the horizontal shaft, I, arranged with an eccentric collar, K, or the equivalent, for the purpose of throwing the pinion, J, in and out of gear with wheel, B, substantially as and for the purpose set forth.

gear with wheel, B, substantially as and for the purpose set forth. 53,665.—Weft Bobbin.—Oliver Pearl, Lawrence, Mass.: I claim the combination of the enlarged or bulbous end of a fill-ing bobbin with the barrel of the bobbin, as herein described and for the pur ios eset forth. In combination with the enlarged end of the bobbin, I claim the grooves or rings cut into the barrel at intervals to prev nt the yard from slipping from the bobbin, when in modon in the shuttle.

from suppling room the boots, when an include in the subtree. 53,666.—Dental Vulcanizing Heater.—D. J. Peer, Roch-ester, N. Y.: I claim two or more clamping bolts, B, in combination with the head and bolter of dentists vulcanizing heaters, sail bolts being constructed, arranged, and operating substantially in the manner and for the purposes herein shown and described.

_Vulcanizing Flask._D. J. Peer, Rochester 53,667.—

N. Y.: I claim in combinaton with the nowell, N, plate, P. cope, B, c equivalent, the swinzing or pivoted bolts, b, arranged and op ing substantially in the manuer and for the purposes shown described. described.

described.
53,668.—Secondary Electric Pile.—Geo. G. Percival, Brooklyn, N. Y. Antedated March 9, 1866 : I claim the forming of the electrodes of a secondary pile of 1, yers of gas carbon or some other conducting power, substantially as and for the purpose hereinbefore described.

for the purpose hereinbefore described, 53,669.—Electrical Lamp – Geo. G. Percival, Brooklyn, N. Y. Antedated March 9, 1866 : First, I claim the attachmen to a lamp or to the base or fixtures thereot. of a secondary pile which will store up and retam gal an-ism until given off from time to to time as may be required, for the purpose of lighting the lamp, substantially as hereinbefore dewithed. Ratend. The attachment to a lamp or to the base or fixiures there

of, of a helix of insulated wire, or its equivalent, forming part of the primary circuit of the secondary pile, when this helix is used to increase the spark produced by breaking this circuit, and the spark is used to light the lamp -Sawing Machine.-Charles L. Pierce, Buffalo, Y.: 53,670. N.

N. Y.: I claim supporting a drag saw bar, A, at its rear en 1 by a rocking slide bar. C, whose axis is in lne with the axis of the driving crank, in the manner and for the purpose set forth. Second. The combination of the slide bar, A. arranged as stated, with the driving crank and slotted cross nead, in the manner and for the purpose set forth. Third, Supporting the saw bar, A, at a point between the

The purpose set forth. Third, Supporting the saw bar, A, at a point between the driving crank and saw by the adjustable guide box, E', and ad-justing rack frame, F, and pinion, F', for the purpose and subs:an tially as described. Fourth, The combination of the windlass, I', and friction clutch, L5 L6, with the pulley, K, slidling chock, H', and buffer guide post, L, arranged and operating in the manner and for the purpose set forth.

53,671.- Spring Lever Clasp.-Gustavus D. Pike, Chatham, Conn.: I claim the employment of the second 53.671 and, COIDI:I claim the employment of the spring lever, 2, and the ears, d d and the teeth, E E E, or there q ivalents, combined with the strap-bole, a, and the riveting of clasp to strap, for the purposes specified.

53,672.-Tree Protector.-Joseph L. Piper, Winthrop,

Mass.: I claim the sail improved tree protector, as made, of the platform to be applied to the trunk of a tree, and with the trups of glass ar-ranged in such platform, substantially in manner as hereinbefore set for). claim the platform, as made, with the rebate and the saw eccess ar anged on and around ir, substantially in manner holding the plates of glass, as specified. erf or jecess nd for holdin

53,673.-Railway Frog.-Peter Quinn, Philadelphia, Pa

Fat: I claim a frog rail or rails adapted to the main rails of a railroad nd to those of turnout, and operating substantially as and for the urrose herein set forth. 53,664.—Railway Switch.—Peter Quinn, Philadelphia,

Pa: I claim the switch rails, D and D, when connected and operating ogether, as described, and when the inclined witch rail, D, bears on the top of the main rail, A, when it is necessary to transfer the ars from the main track to the turn out, all as set forth.

ars from the main track to the turn-out, all as set forth. 53,675.—Combined Switch and Frog for Railways.— Peter Quinn, Philadelphia, Pa.: I claim the combination, substantial'y as described, of the mova-le frog rail, G, arranged to resr on one, of the main rails with any suitableswitch rails, the whole operating together as set forth.

53,676.—Water Elevator.—Geo. Race, Norwich, Conn.: First, I. caim a water elevator having a supplementary frame operated and constructed as shown and described. Second, In combination with the supplemental frame I claim the system of gearing, as shown, and so arranged and operat d that the bucket can be lowered rapidly by a forward movement of the Third, In combination with the supplemental frame, I claim the Trind, In combination with the supplemental frame, I claim the prake lever, the hand rest, the spring pawl, and the adjustable fric-tion band, all constructed and arranged as described and for the purpose set forth

purpose set forth 53,677,—Cooler for Brewing and Distilling.—Ludwig Reich, New York City: I claim the pan, E, tubes, F, end box, G, communicating with each other and provided with the cold water vessel, A, and with or without the ice chamber, J, all arranged substantially as and for the purpose herein set forth.

purpose herein set forth. 53,678.—Box for Clgar Fuses.—Henry Reiman, Brook-lyn (E.D.), N.Y.: I claim the box with two compartments, and with a shding lid and stors so constructed and arranged as to permitte the compart-ment to be opened, but to prevent both from being opened or un-covered at the same time, substantially as herein described.

covered at the same time, substantially as herein described. 53,679. —Lamp Extinguisher. —Wm. A. Richardson and Henry D. Ward, Worcester, Mass.: First. We claim the two wings.r. combined and arranged in relation with each other and with the wick tube of the lamp, substantially as herein set forth, for the purpose specified. Second. The elastic coart uction of the lower parts of the said wings, r, for the purpose specified. Third, he combination of the shafts, u, arm; c and c', and elastic wings, r, substantially as herein set forth for the purpose specified. Fourth The catch, w, in combination with the arna, c and c', and wings, r, substantially as herein set forth for the purpose specified. South The catch, w, in combination with the arna, c and c', and 53.680.—Cut-off Valve Gear.—John T. Rich. Philadel-

phia: Fire bila: First, i claim actuating the cut-off valve of a steam engine pogi-ively, both in opening and closing through the medium of a toggie ant and multiplying the motion thereof, substantially as set forth. Second, So combining the governor and cut off valve of a steam neime by means of a bell crank, F, lever, G, and other connecting acchanisms, as set forth, that the valve may be operated by the overnor in connection with and independently of the toggle joint, s, substantially as set forth. Third, The connecting rod, D, toggle joint, E bar, m, link, L, and sver, G, in combination with the stud, H, valve stem, N, and valve, the purposes set forth. Fourth, In combination with the cut-off valve stem, N, the stud, I, constructed substantially as set torth. 2 Scal Rag Holder _S. R. Rockwell, Lansing, Mich.:

3,681.—Bag Holder.—S. S. Rockwell, Lansing, Mich.: I claim the shield, D. in combination with the sp ings, E, when sed ior the purpose of a bag holder, in the manner and for the pur se herein described. 53,681.

53,682.—Apparatus for Cooling Beer.—William Rose,

St. Louis, Mo.: I caim the process of forcing air through the liquid, thus bring ing the liquid in close contact with the air and reducing the temper-ature of the liquid to the temperature of the air forced through it, 53,683.—Lathe Chuck.—Richard Rothwell, Dover, N.H.: I claim the conical-shaped lathe chuck, a, having a series of lon-gitudinal grooves or depressions, d d, upon its periphery, substan-tially as and for the purpose specified.

ially as and for the purpose specified. 33,684.—Tackle for Raising Sunken Whales and other Bodies.—Thos. Welcome Roys, New York City: First, I claim the yielding connecting link, substantially as illus-rated in figures 1 and 2, introduced between the suspension rope nd tackle block or inthe suspension rope on either side of the locks, substantially as shown and described. Second. The use of a weight working within guides in combination with the said spring or springs, as above, substantially in the man-ur and for the purposes her inbefore described and set rorth. Lastly, The combination and use of the two horizontal bars or xite. B B', with the groved pulleys, plain or futed rolles, C, and diarrubber rings or endless bands, D, and suspender braces, E, ubtat. tailly in the manner and for the pulposes hereinbefore de-cribed and set forth. 53,684.

53,685.—Fruit Jar.—George H. Russell, Dickinson, Pa.: First, I claim forming one or more inclined ways or planes, with notches at their lowest points upou the cover of a fruit jar. can or other similar article, no combination with one or morefacts is suda at the mouth of the jar, substantially as j described and for the purpose promited. nes ner sir m fee mouth of the par, substantially as justerneed and for the purpose specified. fecond, Hermetically sealing fruit jars, cans or other similar ar-ticles, with a composition of rosin and tallow, substantially as here in described.

53,686.-Boring Artesian Wells.-Anton Saffer, New

53,686.—Boring Artesian wens.—anota and york City: York City: First, I claim the intermediate guides, b, arranged in the joints or couplings of the tube, B, and adapted to mutually steady the parts, B a: d C and allow an ample bussage for the full dor partial-ly fluid matter rising between them substantially as specified. Second, I claim the wheel, E, with its groover, e', and wher, F, arranged to operate relatively to the outters, B*B*, and their c-n-nections, substantially in the minner and for the purpose herein set forth. Third, I claim in connection with the above the conical or tapered upper surface of the part, E, and levers, H, arranged to operate to-

© 1866 SCIENTIFIC AMERICAN, INC.

geth r alternately lifting and liberating the cutters, B* B**, and their connections, substantially in the manner and for the purpose herein set forth. Fourth, I chaim the cutters, B* B**, arranged transversely in com-chanism with the braces, B***, and with suit ble reciprocating me-chanism for well boring, substantially as herein set forth. Firth, I claim the holiow screw, I, or its equivalent, ad spted to regulate the motion of the cutters, B* B**, substantially in the man-ner and for the purpose herein set forth. Sixth, I claim the shoulder, b*, arranged relatively to the screw threads and cutters and tubular stock, substantially in the manner and for the purpose herein set forth.

53,687.—Sound-boards to Pianos.—P. Schulor, Phil-adelphia, Pa.: I claim the application of a metallic plate, E, constructed sub-stantially as described, to the underside and directly beneath the treble portion of the bridge. C, of the sound board of a plano, sub-stantially as and for the purpose described.

53,688.—Tanning.—Judson Schultz, Ellenville, N. Y.: I claim the treating of hides or skins with saw dust, substantially as herein described.

53,689.—Shoe Brush.—H. E. Scotchmer, Chicago, Ill.: I claim a pocket or traveler's blacking case provided with a brush having the bandle and small brush detachable, and a blacking box, arranged to pack within the, case, substantially as shown and described.

described. 53,690.—Mold for Casting Flanged Pipe.—George T. Sheldon, Chelmsford. Mass.: I claim the use and application or the squaring blocks, D D, and the cores, f, for the purpose of squaring or finishing the ends. of flanged pipes, and forming the bolt holes, in the process of casting the same, substantially as specified.

53,691.—Skeleton Skirt.—S. J. Sherman, Brooklyn, N. Y.: First. I claim the within-described hinge joint on the ends of the hoops, the same being rigid in the vertical direction, and adapted to yield inwardly, but prevente: from yielding outwardly, by extend-ing the one part past the axis of the joint so as to bear against the other part, substantially in the manner a_{id} for the purposes here-in set forth.

In set forth. Second, The three hinges arranged at the sides and front of the skit hoop and canable of yielding inwardly but not outwardly, so as to allow the skit to be compressed inwardly at any of those points without protruding outward at either point beyond the gen-eral circuit of the hoop, substantially in the manner and for the purposes specified.

53,692.—Beer Faucet.—Emil Sirret, Buffalo, N. Y.: I claim forming beer or other liquids any degree desired previous to their beling dr. wn, by constructing a hollow room or reservoir within an ordinary faucet between the cross pin and the end to be tapped in the barrel, to be operated into by the syringe, E, for the purpose and in the manner set forth.

53,693.—Sirup Filter.—James L. Smith, Tuscola, Ill.: I claim the arrangement of sieves, D and B the body and the braces, C C C, in the manner and for the purpose herein specified Second. The wooi, F, in combination with the body. A and sieves, D and B, when used as and for the purpose herein specified.

D and B, when used as and for the purpose herein specified. 53,694.—Threshing Machine.—John P. ≿ mith, Hudson, N. Y.: First, I claim the concave provided with semi-spheroidal projec-tions or threshing teeth, n, substantially as and for the purpose herein set forth. Second, The deflecting board, F, so apolled to the rear end of the machine as to deflect the threshed straw downward, substantially as and for the purpose herein set forth. Third, The relative arrangement of the inclined board G2 the inbed threshing cynder, K, and the concave, D, substantially as herein described, whereby special feedingcontrivanc.s are dispensed with. bed herein with

53,605.—Process of Generating Gases to be Used for Motive Power.—Daniel E. Somes, Washington,

Motive Power.—Daniel E. Somes, Washington, D. C.: First, I claim the apparatus.-for generating steam or gas to be used as a motive power, sub-tantially as described. Second, Co., binung and u.ing the ingreeients herein described, substantially as and for the purpose set forth

53,696.—Machine for Stripping Sorghum.—John M. Spen-eer, of Ottawa, Ill.: I claim the arrangement shown and described of the toothed endless apron, B, the toothed cylinder, C, slotted plate, C, feed rollers, E E', and supports or table, J J.

53,697.—Laundry Stove.—Horatio Squyer, Rochester, N. Y.:

N, Y.: I claim the combination and relative arrangement of the furnace, H, having inclined planes or oblique sides, I, with the cauldron, D, as shown and described, the furnace being below, and in from to the caul-from, which latter is encased with a fire jacket, A. 53,698.-Spoke Shave.-John G. Steiger, Cleveland,

Ohio Unio : I claum the special construction of the cast handle and clamp with the shoulder, b, formed between the clamp and the handle blade, B, and set servews, d, and operating substantialy as described.

53.699.

53,699.—Piping for Boots and Shoes.—Charles Stone, Stoughton, Mass.: I claim as a new article of manufacture, a piping or binding for boots und shoes, having a rounded edge or nearly so, substantially as de-cribed.

and shoes, having a rounded edge or nearly so, substantially as de-scribed. 53,700.—Telegraph Cable.—James Story, Paris, Ky.: First, Constructing marine telegraph cables with a steel plate provided with projections upon its edges, for securing a platting of hemp coxls, in the manner and for the purposes described. Second, I claim the application and use of hemp cords or other equivalent substances in combination with a steel plate to support and take the tension off from the insulated conducting wires in marine telegraph cables Third, I chim the use of hemp cords in plats or other equiva-lens substances, in combination with a steel plate, when encased, and the jointssecured as herein described. Fourth, I claim supporting a series of curved conducting wires, in partition walls, placed in the cables at certain determined dis-tances, and which are constructed and secured in the manner herein described for the purposes specified. Fifth, I claim the elastic straps, e.e., the same being placed so as to triv support to the outer covering and secured to r. and the par-tition walls, in the manuer and for the purposes described. Sixth, I claim providing a marine telegraph cable with air chambers, constructed substantially as and for the purposes herein specified. 53,701.—Rail roadRail.—Zadok Street, Salem Ohio:

spectruce. 53,701.—Rail roadRail.—Zadok Street, Salem Ohio: I claim the combination of animal charcoal, vegetable charcoa or other caroonaccous m. terivi, such as animal oil or tallow and prussate of potash, in about the proportions specified, and for the purpose of hardening rails ad rails, as set forth. 53,702.—Umbrella.—George Styles, New York City: I claim the telescope tubes, a b, with holes. k1 m, in combina-tion with the spring catch j, and runner, e, of a parasel, constructed and operating substantially as and for the purpose described. Also the trigger spring n, in combination with the catch j, runner e, and tubes, a b, substantially as and for the purpose set forth.

53,703.—Curtain Fixture.—John B. Tarr, Chicago, Ill.: I claim the arrangement of the lower roller, B, endless cord, b b, curtain, a a, attached to the endless cord, and tension roller, c', substantially as set forth.

53,705.-Mop Head.-Levi H. Thomas, Waterbury, Vt.: I claim the handles or guards, E E, on the wire, D, substantially as and for the purposes herein set forth.

as and for the purposes herein set forth. 53,704.—Clothes Drier.—Samuel I. Trask, Guilford, N. Y.. Iclaim, Fust, The combination with the side frames which con-tain the bars for sus aining the clothes, and which are hunge to gether at the top of the latches, D and E, substantially in the manner and for the purpose set forth. Second, The combination with the said side frames, constructed as described, of the shoes, G, and rollers, F, the said shoes and rollers being on the same and of the clothes drier, as and for the purpose herein above specified.

-Bed Bottom.-Edward W. Tucker, Lowelly 53.706. Mich

Mich.: I claim, First, The ber, H. with cogs, a a, and rack bars, b b, when arranged in the manner and for the clevating or lowering the head of a bod bottom, substantially as and for the purposes specified. Second The bars, D, and bars, P, with springs, E, in combination with the springs, B B, rails, C, arranged substantially as and for the purposes herein set forth.

53,707.—Slide Valve for Steam Engines.—Reuben D. Turner, New York City: I claim the hollow piston, E. cylinders, C C, and inner valve chest, B, in combination with each other, and with the valve, D, and outer chest, A, substantially as and for the purpose herein specified.

53,708.—Balance Slide Valve.—A. E. Vanbebber, A. Salle and J. Britton, Fulton, 111.: First, We claim the combination with a steam engine valve, C, of the suspension rod, E. balancing piston, D D P, and guide, O, all constructed and arranged to operate as and for the purposes specifiel.

constructed and arranged to operate as and for the purposes specified. Second, The combination of the spring G, and temper screw, I, as and for the purposes specified. Third, The guide H, projecting inward over the edge of the piston, D, to act as a guard to prevent the blowing out of the piston, in the manner described.

53,709.-Burning Fluid.-Aaron C. Vaughan, Rains

burg, Pa.: First 1 claim treating benzine with common resin, in the manner and for the purpose set forth. Second, A burn ng fluid composed of benzine treated with resin and mixed with ordinary illuminating oil, as set forth.

53,710.—Corn Harvester-J. M. Wallis and Elias Miller, Milton, IoWa.: We cliim the bar, D. passing through the shaft, M. and arranged In relation with the arms, J, substantially as and for the purpose

53,711.—Construction of Pulleys.—A. Warth, Stapleton,

Ñ. Y

N. Y.: First, 1 claim the working' face or faces of a pulley of one or more layers of india-rubber or other soft and elastic material, covered with leather or other flexible material, substantially as and for the purpose described. Second, The combination and arrangement of the adjustable clisks, a a, india-rubber plates b', leather faces, d, and interv-ning metai plate, e, all constructed and operating substantially as and for the purpose described.

e purp tor th 53,712.—Egg Holder.—Franz Wegrather, Chicago, III. I claim the cup formed in s. ctions as shown and provided, with the cup, A, and spring, B, all arranged to operate as and for the purpose set forth.

purpose set forth.
53,713.—Harvesting Machine.—Thomas Welch, Church-ville, N. Y.:
First. Iclaim the pitman, P, and set nuts in harvesters in com-bination with the head or case, A, whereby the wear of the boxes.
b and b', may be compensated foc.
Second, The use of the swivel nut, E, constructed, arranged and operating substantially in the manner and for the purposes set forth.
Third, Securing the head or case. A, and boxes, b and b', to the crank pin. O, of harvesters, by means of the groove c, and rib, e, substantially as soown and described, and for the purposes set forth.

-Ladies' For.-Thomas Welham, Washington 53,714.-

D. C.: First, I claim a fan so constructed in relation to its handle that the fan and the hardle may be adjusted in line or at any desired angle, substantially as described. Second So pivoting said fan as to permit it to revolve upon the angle, whether fixed in line with the handle or set at any angle, all ubstantially as described. Third, In combination wich such adjustable or revolving fan, a saket in the handle thereof, substantially as described. Fourth, In combination with such adjustable or revolving fan, he weignede estremities of the fan or feathers thereof, substantially is described.

Artesian Wells .- Daniel Wheeler,

53,715.—Boring Artesian Wells.—Daniel Wheeler, Decorah, Iowa: First, I claim the combination of stop, F, catch, A, and ratchet, B, in combination with rollers, B and E, or any cquivalent con-trivance, working substantially as described. Second, The cog wheel, A N, with the square hole, A B, for the drill rod to work in, in combination with the moving dog, C, stop dog, F, and spring, E, connected with dg, C, or any equivalent driver working substantially as described

contrivance working substantially as described 53,716.-Roofing Cement.-Warren P. Wheeler, Water-loo, N. Y.: I c'aum the composition of matter above described for covering roofs of buildings, together with the process of applying the same, as set forth in the above specification.

53,717.-Belted Friction Gearing.-James D. Whelpley.

Boston, Mass: I claim the belted friction gearing consisting of friction drums, A B, belt pulleys, a' and b', and belts, d d', arranged, combined and apperated substantially as described and for the purpose stated.

operated substantially as described and for the purpose stared. 53,718.—Apparatus for Separating Ores.—James D. Whelpley and Jacob J. Storer, Boston, Mass.: First, Wesclaim the secondary hopper, in combination with the main hopper, and opening into it and into the open air by valves to be employed alternately, substantially as described. Second, The door. c, and its rod, g, in combination with partition, b, substantially as and for the purpose described. Third, The valves, e e' e', constructed respectively with their openings, k, of the same size and shape as the open area of the bot tom of the cavity to be closed, in combination with ub bottom of the hopper and the dust-tight felt packing, substantially as de-scribed.

53,719.—Scissors.—Luther G, White, Waterbury, Conn.: I claim forming a shoulder upon the handles of scissors or shears so that a recess shall be left between the sime and the blades when riveted thereto, for the purposes herein specined.

53,720.-Smut Machine.-S. B. Williams, Wheeling

West Va.: I claim the combination of the perforated concave, D, fan, J, be-low said concave, the beaters, U, air regula or, K3, and air conduc-tors, W X Y, all arranged as hereinspecified to force the air in sepa-rate dowward currents within, around and outwardly through the perforated walls of the concave, the external current being gov-erned by the regulator, K3, and all the currents mingled with the dust in the fan case below.

-Steam Gage.-Charles A. Wilson, Cincinnati, 53,721 Ohio:

Uhlo: I claim the air chamber, A, whose upper part communicates by pipe, B, with the boller steam, space, while its lower part communi cates by a pipe, D, with a diaphragm chamber of a steam pressur gage, and its extreme bottom by a pipe, (, with the boller wate space or devices, substantially equivalent, for the purpose set forth

Space or devices, substantially equivalent, for the purpose set forth 53,722.—Hollow Auger.—Arcalous Wyckoff, Elmira, N. Y.: I claim the cutters, A.A., constructed with two or more siternate-ly proje ted cutting points, () an o D, so arranged as to cut in paral-lel but concentric planes, substantially in the manner and for the purpose set forth.

purpose set forth. 53,723. —Postage and Revenue Stamps. —William C. Wyckoff, Brooklyn, N. Y.: I claim coating the side of the paper which is to receive the print-of the postage or revenue stamp, with a surface of water-color pig-ment or paint, or some sufficiently opaque or non-transparent sur-face as to receive a good impression from types or plates, and at the same time be seluble in water or other fluid, substantially as de-scribed.

scribed. 53,724.—Stove Blacking Cutter.—William W. Arming-ton, Meriden, Conn., assignor to himself and Stephen L. Usher, New Haven, Conn.: I claim the follower, E, and the cutter, D. constructed and ar ranged to operate eubstantially in the manerherein described, in combination with the pan, A, or its equivalent for the purposespeci-fied.

53,725.—Saw-grinding Machine,—John G. Baker (assignor to Henry Jisston), Philadelphia, Pa.:
First, I claim the cumbination with a grindstone. J of a segment, G. for holding a saw blade on its conceve surface to which segment, is marked by the mechanism described, or any equivalent to the same, for the purpose specified.
Second, The combination of the rock shart, H, rods, d. d. srgment, G. or the nuts, f1, or their equivalents, for adjusting the said segment on the rods.
Third, The combination of the reversible, pulley, F, belt or band, E⁹, and segment, G. Fourth, The combination of the segment, its set screw, h, the sliding piece, 1, and is set screw, h², and spring lever, l², the whole being arranged for the retention and release of the saw blade, sub stantially as and for the purpose herein set forth.
Sith, The grindstone dresser, comnog d of a number of disks, S. with pointed teeth, adated to the sliding substantially as and for the purpose herein set forth.
Seventh, The screw shafts, N N, having threads of different piches, those of one pitch controlling the position of the grandstone set is set screw. In the sliding substantially as and for the purpose herein set forth.
Seventh, The screw shafts, N N, having threads of different pick-source of the other pick controlling the position of the grandstone is grand to be of the other pick controlling the position of the grandstone is grand to be of the other pick controlling the position of the disting set forth.
Say the ond the order the other screw is the side set of the other pick control is the position of the disting set forth.
Say the ond the other pick control is the order to the dessing device, all substantially is the manner and row the purpose herein set forth.
Say the pince of the other pick control is the position of the dressing device, all substantially is the manner and row the purpose herein set forth.

53,726

53,726.—Check Hook.—Charles A. Ball (assignor to him-self and Thomas Livey), New York City: I claim the spring-check rein book attac'ed to the ocket or plate, by the ulcrum pun d, and provided with the moving end, x that by see against the socket or plate, a, as and for the purposes speci-ied

Bed 53,727.—Curtain Fixture.—John H. Barnes and Thomas W. Brown, Brooklyn. N. Y.: We claim the described device for holding and tightening the ords of window shades, etc. corsisting of the plate. A, with the hook, B. or its equivalent, for taking the cord. such plate and hood being so arranged as to have motion up and down upon the screw by which they are held to the casing. Description of the second and the plate and house the screw by which they are held to the casing.

53,728.—Keyboard for Organs, Etc.—Moritz Baumgar ten (assignor to himself, Jacob Heller, G. C. Clark, A. S. Keeler, and Morris Steinhart), New Haven, Organization (2019) (201 Conn

I claim constructing and combining two banks of kevs substan ially in the manner and for the purpose herein set forth,

53,729.—Inkstand.—Hezekiah Bradford (assignor to Horatio Bogert), New York City. Antedated March 30, 1866:

30, 1866: First. I claim a stationary cork or yielding stopper with or with-out a tapering or inclined end against which the pen comes in con-tact when it is dipped into the ins, as set forth. Second, I claim the combination of the stopper, e, well, b, and fountain, c, as and for the purposes specified. Third, I claim the fountain, c, and well b, in combination with a stopper in the bottom of the inkstand as set forth, whereby the fountain may be filled when the inkstand is inverted, as specified.

stopper in the bottom of the inkstand as set forth, whereby the fountain may be filled when the inkstand is inverted, as specified, 53,730.— Clamp Pulley.—Rufus Chandler, Springfield, Mass., a signor to himself and M. S. May, Milford, Mass.:
I claim a clamp pulley baving sections, A and B, with dove-tail connections therewith, as described, and aroll, e, all constructed, combuned and arranged substantially as herein specified.
53,731.—Rotary Steam Engine.—John Collicott (assignor to self and Otis Marshall), Boston, Mass.:
First, I claim the pistons, D D when formed in one piece with packing strips acted on by the pressure of the steam, substantially as and for the purposes herein set forth.
Second, I claim the steam chest with its rotating balance valve, in combination with the steam ports and channels o a rotary steam or air engine, when arranged so that the steams shall be allowed to impinge directly your the pistons in the center of theirs in the steam.
Stard and tright angles, or nearly so, with their surfaces.
Third, I claim the infined with set with gross in the conter of the steam, as described

described 53,732.—Cooking Stove.—John B. Crowley (assignor to Chamberlain & Co.). Cincinnati, Ohio: First, I claim a fire back of a cooking stove composed of two or more overlapping or rebated plates, F F, secured at the midwidth of the stove, while permitted unrestricted elongaton toward the sides of the stove, substantially as set forth. Second, The hollow perforated stand or rest, H, in combination with a center plate, perforated at its middle portion, substantially as set forth.

Second, The hollow performed at its middle portion, subscription, with a center plate, performed at its middle portion, subscription, as set forth. Third, A stand or rest having a circular or other symmetrical head which fits a Corresponding view on the under side of the cen-ter plate, for the purpose of support and reversal, as explained. Fourth, The arrangement of uepressed hearth plate, L 11, flaps, eccentric less, m, hock, N, and eye, O, as herein described. Fitth, The jamb plate, G g, formed and arranged in the manner and for the purpose set forth. To the purpose set forth. Battroor.

53,733.—Horse Shoe Calking Vise.—William Delano (assignor to self and Walter H. Foster), Bargor, Me.:

Me.: I claim the new or improved horse shoe calking vise, made substantially as described, viz., of the vibratory bearer or plate. G, and the common vise having the jaws, A B, the whole being arranged and combined substantially in manner and so as to operate as and for the purpose specified. 53.734.

53,734.—Corset Bugk Clasp.—William Devines, Brook-lyn, N. Y., assignor to Howell Smith, New York City: I claim the attaching of hooks and eyes to garments by means of clamps. constructed and arranged to flower and catch into slots n springs inserted in hems in the garment, the clamps passing brough openings in the soles of the hems, substantially as herein hown and described.

shown and described. 53,735.—Grain Separator.—J. H. Fairchild, East High-gate, Vt., assignor to self and George L. Haywood: I claim the lever, G. hammer, m, and spring, L I, in combination with the packing, j, and roller, p, when arranged and operating substantially as and for the purpose set torth. I claim the adjusting screw, o, spring, L, shafts, fc, arm or wrist, J, in combination with the hammer, m, hurg to the shaft, f lugs, g, and reei, as and for the purpose substantially as described.

53,736.-Hydrant Stop Cock.-Henry L. Frailey (as-signor to self and Christian G. Herr), Lancaster, Pa.:

F2.: I claim a stop cock, the barrel, C, of which is provided with three pipes, D' E' F, opening into the chamber, and the key, B, with a hollow central portion communicating by apertures, 1 2, with the pipes, D' E', and by its perforation. 3 4, with pipes, P' E, arranged and operating in the manner and for the purpose specified. 33,737.—Ditching Machine.—Conrad Freese, Aurelius, N. Y., assignor to self and Frederic H. Lyon, Ca-

yuga

N. Y., assignor to sent and Frederic R. Lyon, Ca-yugg: I claim the horizontal framing, A, and annu'ar plat form B, supported by or mounted upon rollers, c ° c¹, c¹, in combination with a rotary digger. M, operated by draught animals attached to sweeps. J. and walking around the platform, B, substantially as and or the purpose set forth. The two rollers, c °, arranged or apolied to the platform, A, substantially as shown and discribed, for the purpose of guiding or turning the machine, as set forth. The placing of the shaft. N, of the rotary digger, M, in a rising and falling trame, H, arranged in connection with racks, a a, and a pivoted bar, R, or their equivalents, for the purpose of adjusting the digger to its work, substantially as devolted. The construction of the rotary digger, M, as shown and described, to wit, of the circumal plate, c, annular plate, d, with the buckets, e, between them, provided with outters, e, at their outer ends and with bent inner ends, f.

53,738.—Bench Vise.—Richard Jones (assignor to self and Thomas Bromby), Paterson, N. J.: I claim the eccentric or cam, B, or its equivalent applied to a bench vise, to operate in the manner substantially as and for the purpose Leveln set forth. 53.752.—Hand Corn-Planter.—Salmon E. Tyler and Richard Tattershall (assignors to themselves and Jackson Simons), Anoka, Minnesota:
We claim the reciprocating head, E, rotating in the grooves, e e e,

© 1866 SCIENTIFIC AMERICAN, INC

53,739.—Hay Spreader.—Luke L. Knight, Barre, Mass., assignor to J. E. Taylor, Sutton, Mass. : I claim the combinition of the shaft, D. provided with the clearers, F. and the revolving shatt, B. provided with the elevating fingers or thres, C, as and for the purpose specified.

251

fingers or tines, C, as and for the purpose specing.
53,740.—Harvester Rake.—Joseph D. Loveland, Wheat-field, Niagara, N. Y., assignor to Dayton S. Morgan, Rockford, N. Y.:
I claim the combination in a harvester of treth or prushes on the reel ribs to sweep the grain upon the platform, with a vibrating sweep rake to remove it therefrom, the combination being and oper ating substantially as described.

ating substantially as described. 53,741.—Leather Splitting Machine.—J. A. Marden, assignor to Samuel Vance and Albert E. Currier Newburyport, Mass.: I elaim the rotating cvlinder, B. in connection with the recipro cating knife 8, arranged relatively with each other to operate in the manner substantially as and for the purpose set forth. The pressure shoes, Y, in combination with the rotating cylinder B, and reciprocating knife 8. The endless apron, U. in connection with the pressure, bar, W, shoes, Y, cylinder, B, and knife, S substantially as and for the pur pose specified.

shoes, Y, cylinder, B, and Kulle, S substan-pose specified. The placing of the cylinder, B, in adjustable bearings, substan-tially as shown when said cylinder is used in connection with the reciprocating knife, endless apron, pressure shoes and pressure bar substantially as and for the purpose set forth.

Substantially as and for the purpose set forth.
53,742.—Process for Desulphurizing Company:
I claim the combination of lime. nitrate of soda as d other equivalent alk aims substance with pulverised or disintegrated ore in a raw condition, preparatory to the calcination thereof, all substantially in the manner and for the purp se herein set forth.

tially in the manner and for the purp se herein set forth.
53,743.- Sewing Machine.-James S. McCurdy, Bridge-port, Conn., assignor to Elias Howe, Jr., Fairfield, Conn.:
First, I claim, a needle throat or die so constructed and arranged that it forms a guide for the needle throughout the whole depth of and below the shuttle case, and that its upper part presents above the work plate a rounded annu lar edge of such a character as to form a cent-r between which and the pressing device or devices the exist of the needle, substantially as herein described.
Second, In combination with the throat constructed and applied as above described. I claim the two independently but simultane-ously acting pressure rollers, E E', applied and operating as herein specified.

ously acting pressure rollers, & E', applied and operating as herein specified. Third, I claim the lever-like fingers, p, fulcrum, p', spring, s, and irregular shared trace, r r', in combination with each other and with the shutle race and shuttle, substantially as and for the pur-pose berein specified. Fourth, I claim the single-grooved friction roller, T, spring, U, and guide, w. applied in combination, and operating substantially as and for the purpose herein specified. Fith, I claim the statchment of the driving wheel or pulley to the main shaft of the sewing machine by friction, in the manner substantially as and for the purpose herein specified. Sixth, I claim the spooler attached to the sewing machine by means of a spring, Q, applied and having its position controlled by a screw, s, substantially as and for the purpose herein specified.

53,744

53,744.—Griddle Cake Baker.—Jonas Mull (assignor to self, Ara D. Reed and J. R. Calkins), Troy, N. Y.: I claim the employment of the inward and annuar or surrounding lange or projection, A', of the surrounding rim, A, and its combination with the griddle cake baking sections, B and C, and flues or apertures, 3, in the manner and for the purposes substantially as herein described und set forth

, in the manner and for the purposes substantially as net on described and set forth. I also claim the employment of the annular or surrounding chamber, , and the combination thereof with the flues or apertures, G, and with he inner flange or surrounding projection, λ^2 , in the manner and for the urposes substantially as herein described and set forth. a, and the com

STATE STATE AND A STATE A

forth. 53,746.—Machine for winding Yarns.—William Orr, Jr (assignor to himself and William Orr, Senr.), Clin-ton, Mass.: First, I claim in machines for winding yarn, hanging the swift on a pivot at one side of the center of its length, or at one side of its center of gravity, so as to give it a pendulous character, substantially as described. Second, I also claim pass ng the yarn on its way from the swifts to the gui I between elastic rolls, arranged and applied substantially as and for the purpose above described. Third, I also claim in combining in one machine devices for winding parn from the swifts, and quilling the yarn, when the two operations are performed by such combination in one connected operation. by means of sockets, V. W. the guides, H, H, and the elastic rolls, m, substantially,

as described.
 53,747.—Machine for Holding and Grinding Edge Tools.— John Richardson (assignor to himself and Edwin Fernald), Turner, Maine:
 I claim the improved machine constructed as herein before described, for bolding and grinding chisels. plane irons and and any other tools requiring a like bevel, and any tool having an angular edge of like berel, perfectly true and with entire accuracy to any bevel required, either acute or obtuse.

-Water Can for Railroad Cars.-Leon T. Richer signor to himself and Isaac L. Allen), New 53,748.-(assignor to York City : York City: First, I claim the employment of the waste or unclean water chamber, L, ne combination with the vertical connecting tube, K, and receptacle or box J, each being constructed and arranged in the manner, and for the purposes substantially as herein described and set forth. Second, I claim the employment of the discharge water valve, D, in combination with the discharge pipe, C, and with the valve chember, E⁷, each being constructed and arranged in the manner and for the pur-poses substantially as herein described and set forth. Third, I claim the employment of the coil or spiral spring, E, in com-bination with the valve rod, d, upper connecting rod, F, lever, G, thumb piece, H, and with the tube E⁶, each being constructed and ar-ranged in the manner and for the purposes substantially as herein de-scribed and set forth.

scribed and set forth. 53,749.—Attachment in Plows.—Milton Roberts, St. Pauls, Minnesota, assignor to himself and Nathan H. Roberts, Richfield, Minnesota: First, I claim the attaching of the purpose herein set forth. Second, I also claim the rod, J, pivoted to the axle, A, and provided with a hook, I, at its outer end in combination with the plow and the wheels and axle, substantially as and for the purpose specified. Third, I also claim the wheel, B, provided with the concave fiange, K, in combination with the plow, F, substantially as and for the purpose set forth.

In combination with the plow, r, substantially 24 and for the purpose set forth. Fourth, I further claim the rollers, N, placed in the frame, M, having the rods, O, O, attached in combination with the plow and the wheels and axle, substantially as and for the purpose specified. 53,750.—Pump.—H. M. Stoker (assignor to himself and J. C. Stoker), Watson, Illinois: I claim the reciprocating pump cylinder, B, in combination with the fixed or stationary varual pistons, E, E, and the abutment, F, placed or secure 1 within the pump cylinder, and provided with the opening and valve with the educiton or forze tube, G, communicating with said open-ings, substantially as and for the purpose herein set forth.

ings, substantially as and for the purpose herein set forth.
53,751.—Sheet-Metal Can.—George F. Stone (assignor to himself and J. H. Whithurst), Philadelphia, Pa.: I claim the disk, A, which forms the end of a tinned plate vessel, and its groove, c, constructed as described for the reception of the edge of the body, D, when the whole is applied to a bath of molten solder, having its depth arranged in respect to the said disk and its groove, as set forth for the purpose specified.

orth. For

the adjustable recessed cylinder, D, graduating the grooves, jj j, in con-nection with the set screw, H, when constructed substantially as herein set forth and described.

set forth and described. 53,753.—Cotton Gin.—Edward Alfred Cowper, Westmin ster, Great Britain: First, I claim the intermittent nipping or forcible holding of the fibre of the cotton very nearly clones up to the seed by the holding instruments caused to approach at intervals, so as to inp or hold the fibre whilst the seeds are detached by another part of the apparatus. Second, I claim the inipping-black, A roller, B, and beater, C, oper-ating in combination in any manner, substantially as herein described. 70.754.

ating in combination in any manner, substantially as herein described.
53,754 — Paring, Cutting and Coring Machino — William Weaver (assignor to E. Price), Phœnixville, Pa.: First, I claim the curved serrated plate, e, in combination with the lever, F. and knife, d.
Second, The box, A, receptacle, A', tubes, J J' and K, and plates, i, i, the whole be ng arranged as and for the purpose described.
53,755.—Rotary Engine.—Robert D. Wright (assigner to himself and L B. Holland), St. Louis, Mo. Antedated March 21, 1866:
I claim the emolyment of the plunge, b, in combination with the rotary piston, c f, all being constructed and arranged to operate substantially as here in described and represented for the purpose set forth.
53,756.—Means of Protecting the Rottoms of Shins.—

 tially as here in described and represented for the purposes set form.
 53,756 — Means of Protecting the Bottoms of Ships. — Cowper Phipns Coles. Ventnor, England. Patented in England May 21, 1864:
 I claim the combination of the exterior portions of structures that are liable to be submersed, with cement, by means of holding agents, the whole being combined, and operating substantially, as set forth. -Fire Alarm-Charles Dion, Montreal, Canada 53,757

East: I claim the spring, A, plate or tube, B, or other equivalents, as al the different modifications, in combination with the tilting lever, s equivalent, and with the failing weight, F, or its equivalent, rucied and operating substantially as and for the purpose deser 758.—Compressed Gas Generator.—Jules Gros, P 3.758

France France: claim the generator, d, provided with a revolving chambered cylin or any equivalent device, in combination with the receiver, a, con cted and operating substantially as and for the purpose described

structed and operating substantially as and for the purpose described. 53,759.—Propelling and Steering Apparatus for Vessels.— Jonathan Jopling, Bishopwearmoulh, England. Pat-ented in England May 30, 1865: I claim the apparatus for propelling and steering vessels, consisting of a fan or fanner wheel, lixed on a vertical shaft, and made to rotate within a movable case, secured to a holiow shaft, the combination of the fan, and case, and shafts, being substitutially such as described, and operating substantially in the manner set forth. 52760. W. M. Statis, Sta

operating substantially in the manner set forth.
 53,760 — Muffi — Moritz Mahler, Hungary, temporarily residing in Montreal, Canada:
 First, I claim the muff provided with a covering of leather or other suitable material, without fur or hair on the side that comes next to the person, as and for the purposes set forth.
 Second, I claim the muff formed wider at the bottom than at the top portions, so that the ends may be at an inclination, for the purposes and as an entired.

one, so that the ends may be at an inclination, for the purposes and exified. It. I calm rings or loove attached to the upper part of the muff, e recent of the suppending cord, as set forth. urth. I claim a pocket formed in the front portion of the muff and d'ad with a flas of align or for the forming from the top portion of the down over the front part of the same, as and for the purposes spefor F

cuied. 53,761.—Steam Generator.—Peter C. Moller, Leipsio, Saxony, assignor to Johann Tobias Rominger, Dres-den, Saxony: I claim the combination of the cross-shaped blocks. L, water passages. K. elbows, M. jackets. O, tank, F, and coll. G, constructed and arranged relatively to each other in the manner and for the purposes herein re-presented and described.

53,762.-Propeller for Vessels.-Ambroise Raphin, Paris France

FINICE: I claim the dir-wheel, C, mounted on two or more shafts, H, secured to the bull of a vessel, in combination with two or more parallel rods, D, and buckets, c, all constructed and operating substantially as and for the purpose described.

53,763.—Apparatus for Burning Liquid Hydro-Carbons.— Alexander Schpakofsky and Nicholas Strange, St. Petersburg, Russia:
 We claim the method of, and apparatus for, burning the vapors of hydro-carbon fluids, substantially as herein shown and described.

53,764.—Car Coupling.—A. B. and Frank S. Taft, temporarily residing in Montreal, Canada East. Antedated March 21, 1866.
 Wa ching the theorem in the state in the state in the state.

ch 21, 1866. in the shackle, E. provided with the shoulders, d e, and fitted in head as shown, in connection with the pins, B B, provided area. C, and having rods. D. attached, all being arranged to ope-antially as and for the purpose set forth.

REISSUES.

2,217.—Process for Bleaching Fibrous Substances.—J. J. Eckel and Isaac S. Schuyler (assigness of Joseph Short), New York City. Patented Jan. 23, 1866: First, Weelaim washing or cleansing liquid. composed of potash or caustic soda, and the chloride of softum. spirits of ammonia, or an equivalent substance, dissolved in water, about in the proportion as set forth.

orth. Second, The cold alkaline solution, composed of liquid potassa and the bloride of sodium, spirits of ammonia, or an equivalent substance, and water, about in the proportion as set forth. Third, The bleaching liquid compound of chloride of lime, and sul-phuric or other acid, about in the proportion as set forth.

2,218.—Artificial Limb.—Anton Mennel, New York City Patented December 20, 1864: I claim constructing the shell of an artificial limb of two or more lay-ers of wood, each composed of one or more strips, placed crossways to each other, substantially in the manner and for the purpose herein set forth.

forth. 2,219.—Mode of Lining Pipes with 'Tin.—W. Anthony Shaw, New York City. Patented March 10, 1863: First. I claim forming a double metallic piper tube out of any two of the ducille metals or their alloys by pressing them together; through, over, on or in a die, in such manner as to make each of said metals form a tube or pipe, the one inside of the other: Second. Putting the tinned lead together in a cylinder over said man-drel, and foreing them through a die over said mandrel, so as to press a lining of tin in the pipe, at the time of its formation. Third, the manifacture of lead, while over a core, out of a cylinder through a die, by hydraulic pressure, as specified. 2,220.—Ruler.—S. L. Simmson New York City Dat

through a die, by hydraulic pressure, as specified. 2.220.—Ruler.—S. L. Simpson, New York City. Pat-ented June 27, 1865: First. I claim the soring stop, d. applied in combination with avalve, a, substantially as and for the purpose set forth Second. The index. e. and scale. f in combination with the link, C. con-necting the two. parts of a parallel ruler, substantially. as and for the purpose described. Third, The adjustable pendil slide, F, in combination with the radius arm, D, connass.diu IE and parallel ruler. A d'. constructed and ope-rating substantially as and for the purpose set forth. Fourth, The clamping screw, k, in combination with the arbor, h, pin-ion, g, disk, j. compass-dial, E, parallel rulers, A. A', constructed and operating substantially as and for the purpose described.

DESIGNS.

2,288.—0. Mass. -Cuff and Collar.-William Bell, Jr., Boston,

2.289.-Alphabet Letters .-- William H. Carter, Cincinnati. Ohio.

Chicago, Ill. 2,290

2,291.-Clock Case.-William A. Giles, Chicago, Ill. 2,292.-Bust and Clock Case.-William A. Giles, Chi cago, Ill.

2,293. Pump.-B. S. Nichols (assignor to Downs & Co.'s Manufacturing Company), Seneca Falls, N. Y.

NEW RATES OF ADVERTISING.

FORTY CENTS per line for each and every insertion, pav able in advance. To enable all to understand how to calculate the we will explain that eight words average one line. Engravings will not be admitted into our advertising columns. except on payment of one dollar a line each insertion, and, as herefore, the scribber reserve to themselves the right to reject any advertisement they man eeu obiectionable

A NDERSON & SCHERMERHORN, PATTERN AND wodel Makers, Gearing Cocks, Valvesand Engine. Patterns of every description. Rear No. 47 Ann street, second floor. 164*

WINTER'S IMPROVED PORTABLE

WINTER'S IMPROVED FORTAGE CIRCULAR SAW-WILL with ENGINE and BOILER's complete. Combining LANE'S PATENT SET and FEED WORKS. THE GAEATEST IMPROVEMENT EXTANT. The entire .og of any length instantly and l unerringly set at both ends, at one and the same moment of time. by the man attending the Saw. Labor-saying and Time-saving. The capacity of the Mill being thereby doubled. Pamph lets turnished. 154* WINFER & CO., No. 40Broadway, N.Y.

CEEDS ! RARITIES ! EVERLASTING FLOWERS. Dis choice sorts mixed. Ornamental Grass, 5 sorts, mixed Each package 25 cents. Direct orders, EMIL, KELLERMANN. Grand Rapids, Mich., P. O. Drawer No. 189.

FRANK M. STEARNS & CO., MANUFACTURERS of Grindstones Community Scythe Stones, Pokonoker Ax Bitts, Oil Stones, Silps Shoes, Currier Blocks. Mounted Grind-stones, Kitchen Sand Stone, Saw Grinders, Ship Stone and Family Grindstones in every style. Plagging, Block Stone, &c. 54* Berea, Cuyahoga Co., O.

BOILERS FOR SALE.-CYLINDER, FLUE, TUBU-lar, Locomotive, new and second hand, 5 to 80 horse-power, ready for delivery. By J. B. FULLER, No. 8 Dey street, New York, 154

FOR THE CELEBRATED QUAKER MOWER, PORT-able Engines, and Circular Saw Mills, address TABERS & CO., Salew, Ohio.

CIRCULAR SAW MILLS OF THE MOST APPROVED construction, with engines, bollers and every thing requisite for running the same in store, ready for immediate shipment, at the lowest rates, by J.B. FULLER, No. 8 Doy st., New York. 14

WHITLOCK'S PATENT S EAM OVEN-JUST THE thing for hospitals, large institutions hotels, etc., wherever steam is used. To be seen at St. Luke's Hospital, Frity-fourth st. Rights for sale by J. G. wHITLOCK, 13 4* No. 954 Sixth avenue, New York.

TOR SALE. TWO 10-FEET 36x36 IN. AND ONE 12-Feet 36x36 in. New Iron Planers ready for immediate shupment. for sale low by J. B. FULLER, No. 8 Dey street. New York. 14 4

DUMPS ! PUMPS ! PUMPS OF EVERY DESCRIP-TION. with Lead. Iron, and Improved Wood Pipes, Garden and Fire Engines, Hydraulic Rams. Amalgam Bells in store, for sale low by J. B. FULLER, No. 8. Day street. 14 4

S250 A MONTH MADE WITH THE BEST STEN-AYN, Payn's Block, cor. Church and Cherry sts, Burlington, Vt.

ROBERT L. HARRIS, CIVIL ENGINEER, 72 MONT GOMERY BLOCK, San Francisco. Will also attend to the in troduction into the Pacific States and Territories, of Improved and Pa ented Matchinery or merit. Until April 15, address care HARRI & CHAPMAN, Boston, Mass. 14 24 and and ARRIA

uns pressure each. For particula s address For particula s address P O. drawer 6,305, Chicago, Ill

FOR MACHINIST TOOLS OF EVERY DESCRIP-TION, Seroil and Screw Chucks, Deill Chucks, Improved Twist Drills, Beltings, &c., go to J. B. FULLER, No. 8 Deystreet, New York, 144

WE GUARANTEE THAT CHISM PATENT SHIN-gic Machine will cut 30.000 shingles in ten hours with one horse-power. Weight of machine 1000 lbs. Send for circular to WM. H. HOAG & BRO. 222 Pearl street, New York. 14 3* FOR WOOD-WORKING MACHINERY OF EVERY description go to J. B. FULLER, No. 8 Dey street, Now York.

STATES RIGHTS FOR SALE. Markland's Patent Coal Scuttle. Half the labor and iron saved in making and a more durable article lilu-trated in SCIENTIFIC AVENICAN Sept. 234, 1865. Diploma awarded sta e Fair of Mary-land 1865. Pennsylvania and Ma-sachusetts sold. Address THOMAS T. WARKLAND. Jr., 144* No. 300 South Eighth street. Philadelphia. Pa,

STATE RIGHTS FOR SALE OF MARKLAND'S PA-TERT WATER COOLER, just granted. The ice is not in the water; no matter how dirty the ice 18, it does not effect the water, and the ice will last much longer. Address THOMAS T. MARKLAND, Jr., No. 1006 south Lighth Street, Philadelobia, Pa. 14 dt

PAINTER'S PATENT FOR RIVETING BLACKING Boxes, Spice Cans. Bucket Hoops, Stov + Pipes, &c. &c. By our process, Sheet Metal can be securely, neatly and expeditionsly fastened together with no other cost than the labor required to work the Machine, the rivet being formed out of the metal when joined together.

The maximum in the construction of the second of the secon

BRASS, ZINC, OR TIN. Brass, Zinc, Old 11N. The Subscribers are prepared to manufacture articles of Sheet Brass, Zinc or Tm. Stamp work or Spinning done at short notice. Orders solicited. 14.4 NEW YORK LAMP COMPANY, 259, Pearl Street.

FOR SALE -8 SETT OF 32-IN. DANFORTH COTTON Cards, new, for sale by J. B. FULLER, No. '8 Dey street, New

THE MOST VALUABLE MACHINE FOR BUILDERS THE MOST VALUABLE MACHINE FOR BUILDERS and Carpenters, Furniture, Carriage, Agricultural Implement, Sash and Door, Waived and Straght Moul-ine, and Pinno Manufac lurers, complete for all kinds of irregular and atraight work in wood, "ard or s-it, superfor to all others, having the capacity of 30 good me-chanics, c-lied the Variety Moulding and Planing Machine. We own pattors cover ng the valuable inventions for machines with upright mandrels. We bear there are parties manufacturing machines in finsting on ome one or more of ur patents. We cauting the bublic 'roun purchasing such infringements' Our patents secure to us the machine with either iron or wooden table through which are two upright mandrels, having cutters, in each head held by a crew nut; 380, combination collars, saving 75 per cent in cutters, freed table to plane and cut. irons or toice other turers, preventing wood from taking indue hold. Also guards acting as plane stocks, making it safe for boy to run. These machines are manufac ured for America and Eurone, only at the Hamilton, Machine Works, No, 211 East Twenty-second street. New York. All communications addressed there will receive prompt attention. Agentssolicited. Fend for circular giving full description 14 13

VALUABLE PATENT RIGHT FOR SALE. HUBBELL'S Broadcast Seed and Plaster Nower, Patented in 1259 for 14 years. TheP atentee made and sold machines, but sold or fights; they are universally approved and used in aim at every 8 ate in the Union. Took 1st Premium, a silver medal, at New York State Fair, 1860; islo, 1st oremium a medal at the Word's at Hamburgh Germany, in 1863. The whole Patent Right must be sol'to chese an estate; or Rights for States will be sold separately. FREDERICK A. SANDS, Administrator, Unadilla, Ctsego Co., N.Y 14 4*

Is a IRON CASTINGS AND STEAM BOILERS. - THE HINKLEY AND WILLIAMS WORKS, No. 416 Harrison avenue, Boston. are prepared to manufacture common and gun-metal cast-lags, of from ten pounds to thirty tun's weight made in green sand, dry sand or loam. as desired; also Flue and Tubular Boiler', and "Hinkley's Patent Boller," for locomotive or stationary engines, warraited to save a large percentage of fuel over any boiler now in use. 13:6*

GOULD MACHINE COMPANY, NEWARK. N. J. IRON AND WOOD-WORKING MACHINERY, STEAM FIRE E GINES. SEND FOR A CATALOGUE. 13 13

A MERICAN PEAT COMPANY.-THIS COMPANY, having the right to operate under for states A having the right to operate under five patents, are now selling facturery and Territornal Rights to the same, to manufacture fuel f the best description for steam or domestic use. 12 26* ALBERT BETTELEY, Agent. 42½ Kilby st., Boston.

FOR THE CELEBRATED LAW'S PATENT SHINGLE and Heading Machine, and the best Shingle, Heading, and Stave Machinery, address TREVOR & CO., Lockrott, N. Y. 11 8*

STEAM BOILER-A NEW, SPLENDID TUBULAR-Of about 40 hore-power, with grate, bars, safety valve, and other necessary fixtures complete. Made to order by Thomas Gan-nin, No. 25 Old Slip. For sale by 11 8* ISAAC LOHMANN, No. 159 Front street.

PATENT SOLID EMERY WHEELS, SILICATE OR Vulcanite. N. Y. EMERY WHEEL CO., 94 Beekman st., N.Y. 13 8*

GODDARD'S BURRING MACHINE WORKS, Office, No. 3 Bowing Green, New York, manufacture the Patent Steel Ring and Solid Packing BURRING MACHINES, Patent Mestizo Wool-burring Pickers, Shake Willows, Wooi and Waste Dusters, Gessner's Patent Gigs, Etc. Orders respectfully solicited, and piompt attention given, by ad-dressing 11 13 No. 3 Bowing Green, N. Y. piompt attention given, by ad-C. L. GODDARD, No. 3 Bowling Green, N. Y.

R IBBON, SUSPENDER, AND TAPE LOOMS; ALSO Looms to weave any kind of narrow goods, made to order. JACQ'JARD MACHINES manufactured and applied to Power and Hand Looms. FINDINGS for Figured Weaving in Silv, Wool, and Cotton. SPOOLING and WARPING MACHINES for silk and Cotton, and MACHINERY for the manufacture of DRESS TRIMMINGS. Manufactured and for sale by W. P. UHL NGER. Machinist, 118* No. 1,621 North Second street, Philadelphia, Pa.

ARGE ENGINES FOR SALE. -ONE NEW HORI-zontal 32x7' inch cylinder; one do. 20x24 inch cylinder; one do. 15x8 inch cylinder; two do 14x22 inc. cylinder; .All first class and ready for immediate deliver; .Also 12, 14, 16, 16 and 18x26 inch Woodruff & Beach Engines, with or without bollers, by 154 J. B. FULLER, No. 8 boy street. New York.

TO MACHINISTS AND MACHINE MANUFACTUR-ER⁴-Chas. B. Long's Patent Improved Gear or Cog Wheel Calculating Rules, 24 inches long, correctly graduated, giving the number of cogs in figures directly opposite their diameters, for over 2,000 different gears. Agents wanted to sell these rules, who will be assigned any part of the country they may desire, not previously occupied. Sam le rules with illustrated circular and free matuc-tions sent free to agents or others. upon receipt of \$4.50. Circulars free. Address Worcester Rule Co., Office No. 4 Central Exchange, Worcester, Mass., or Baragwanath & Van Wisker, 200 Broadway, Room 20, New Yerk.

ERICSSON CALORIC ENGINES OF GREATLY IM-PROVED CONSTRUCTION —Ten years of practical working by the thousands of these engines in use, have demonstrated heyond eavil their superiority where less than ten horse-power is required Portable and Stationary Steam Engine. Grist and Saw Mills. Cot-ton Gins Air Pumps, Shafting, Pulkys. Gearing, Pumps, and General Jobbing. Orders promptly filled tor any kind of Machinery. JAMES A. ROBINSON, 164 Duane street, cor. Hudson, New York. 10 ly

FNGLISH MACHINERY AND TOOLS OF ALL KINDS imported to order, at manufacturers' prices, by JOHN M. BATCH-ELDER, No. 31 Kilby street, Boston, Mass. 108*

MERCHANTS SHOULD HAVE PURINGTON'S Patent Alarm Drawer It has thirty (30) changes, and can be altered every day in the month. Frice \$7 All orders must be ad-dressed to A. S. TURNER, Willimantic, Conn. 9 13*

WANTED-ACTIVE MEN, TO SELL PURINGTON'S Patent Alarm Drawer. Great inducements to good business men. Address A. S. TURNER, Willimantic, Conn. 913*

A GENTS WANTED-TO SELL BIRD'S DIFFEREN-TIAL Chain Pulley Blocks. No. 167 East 26th st., N.Y. 134*

 FAN BLOWERS, OF sizes, in store for sale by 12 15*
 DIFFERENT KINDS AND LEACH BROTHERS. No. 86 Liberty street, N.Y.

FIRST CLASS MACHINISTS' TOOLS, -36 AND 25-inch Lathes, 32-inch Planers, 48-inch Rad'al Drill and Bol' Curter for immediate delivery; 10-inch Shapers and 24-inch Planer- making. 12 6*

TURNING TOOLS.-MY SUBSTITUTE FOR THE sliderest meets with approval from practical men. It is in-tended for small lathes and light work; will bore out any hole six inches in diameter and two and a balf inches deep; will face flanges, turn a piece in the chuck, or round out a curve. Price \$10. EGBERT P. WATSON, Box 773, New York.

MODELS, PATTERNS, EXPERIMENTAL AND other Machinery, Models for the Patent Office, built to order by HOLSKE & KNEELAND, Nos. 528, 530, and 532 Water street, near Jefferson. Refer to SCIENTIFIC AMERICAN Office. 11 If

PRESSURE BLOWERS.

PRESSURE BLOWERS. PRESSURE BLOWERS – FOR CUPOLA FURNACES, Forges and all kinds of 1 ron Works. The blast from this blower is four times as strong as that of ordinary fan blowers and fully equal in strength to piston blowers when applied to turr-ces for melting iron. They make no n ise and posses very great durabil-ty, and are mad-to run more economi ally than any other blowing machine. Every blower warranted to give entire satisfaction. Ten sizes, the largest brieg sufficient to mail state n tuns of pig iron in two hours. Price varying from \$40 to \$36. FAN BLOWERS, from No. 1 to No. 45, for Steamships, Jron Mills, Ventilation, Etc., manufactured by 1 tf

TIMOTHY ROSE, OF CORTLANDVILLE, N. Y. patented, Nov. 7, 1865 an improvement on Pumps for Clearing Oil Wells of parafine, and for bored wells; fresh water wells made in from one to three bours. For particulars send for circular, or terri torial rights.

TMPORTANT TO MANUF CTURERS AND INVENT. ORS.-SMITH & GARVIN, No 3 Hague street. New York, Ma chinists and Moder Makers, are now ready to make proposils fo building all kinds of light Machinery, Manufacturers' Tools. Models etc. Satisfactory reference given. 13 4*

⁶⁶ **DOWER-LOOM WIRE CLOTHS**" AND NETTINGS. of all widths, grades, and meshes, and of the most superior quality, made by the CLINTON WIRE CLOTH COMPANY Clinton, Mass.

200.000 ACRES OF OIL, COAL. TIMBER other improvements, for sale in lots to suit purchasers, at from \$3 to \$100 per acr*. Title indisputable. Address ASA BEE, White Oak, Ritchie Co., West Va.

IMPROVED STATIONARY AND PORTABLE STEAM Engines and Boilers, also Saw Mills, Cotton and Hay Presses, Corn and Flour Wills, on hand and in process of construction. Marine- Engines, Iron Steamers, Light-draft River Boats, Barges, Iron Bridges, Tanks, and general iron work constructed to order.

Tanks, and general iron work constructed to order. T. F. ROWLAND, Continental Works, Greenpoint, Brooklyn, N. Y. Addre 9 26*

THE SAFETY BRIDLE AND LINES PREVENT ALL accidents by horses. Cost no more than the old style, and pay larger profit than any other business to sell rights. See engraving No. 5, present volume. State and County Rights for sale. Send for a circular to S. B. HARTMAN, 6 12* Box 47, Millersville, Lancaster Co., Pa.

WANTED-AGENTS-\$150 to \$200 PER MONTH, TO sell the calchrated COMMON SENSE FAMILY SEWING MACHINE. Price \$18 The cheapest Family Sewing Machine in the United States. Every machine warranted for three years Send for descriptive circulars. Address SECOMB & Co., Cheago III., or Clervand, Ohio. 612°

CONNECTICUT IRON WORKS, Manufacturers of Portable and Stationary Steam Engines, Boilers, Steam Pumps, Etc. Also,

6 12* Evans & Burges' Parent Water Front Forge. No. 157 Temple street, New Haven, Conn

SAW GUMMERS, UPSETS, SWEDGES AND OTHER Saw Tools. Send for a Circular. G. A. PRESCOTT, Sandy Hill, N. Y.

LUMBER.—THE OGLETHORPE MILLS, Savannah, Ga., will manufacture (Goorgia Yellow Pine Jumber, for Mining Gompanies, Factories, Shin Bullders, Etc., Etc oddrss the agents. Messrs. WINBORN LAWTON & CO., Savannah, Ga., or Messrs. JOHN II. LIDGERWOOD & CO., 175 Pearl street, New York.

PATTERN LETTERS AND FIGURES (METALLIC — For Founderumen, Machinists, Pattern Makers, and Invent ors, all sizes, at wholesale and retail, by KNIGHT BROS., Seneca Fails, N. Y.

STEAM-BOILER EXPLOSIONS. - NO BOILER should be without one of Ashcroft's Low Water Detectors. Cal on or address [4 12*] JOHN ASHCROFT. 50 John st., N. Y.

MILL-STONE DRESSING DIAMONDS SET IN Patente Protector and Guide.—Sold by JOHN DICKINSON Patentee and Sole Manufacturer, and Importer of Diamonds for al mechanical purposes; also Manu acturer of Glaziers' Diamonds No. 64 Nassau street, New York City. Old diamonds reset. N. B.-Send postage stamp for descriptive circular of the Dresser. 6 12*

\$2000 A MONTH MADE WITH STENCIL TOOLS Don't fail to send for a free catalogue, containing full particulars. Address S. M. SPENCER, Battleboro, Vt. 11 8*

IMPORTANT TO MINERS, MILL MEN. AND PAINT MANUFACTURFRS —Roasting and Desulphurizing of Gold Ore successfully done away with. Iam prepared to run with Fire Assay, showing nearly the same results. Will r'n fifty pounds and up to a tun free of charge, giving parties the buillion. I also have machinery and furnaces for working Silver Ores, and machinery for artinding Paint Ore. Jewelers's weeps worked at one half the price of smelting. Machinery in operation daily from 1 to 4 P. M., at 87 Lewis street. 98

STATE RIGHTS OF A VALUABLE PATENT FOR sale Apply to S. HARTSHORN, No. 62 Center street 1*

UMBER CAN BE SEASONED IN TWO TO FOUR days, by Bulkley's Patent, at an averagecost of \$1 per M. from the green. For circular or information address 13.5* C. H. BULKLEY, No. 124 Superior s., Cleveland, Ohio

GROVER & BAKER'S HIGHEST PREMIUM ELAS TIC Stitch Sewing Machines, 495 Broadway, New York 1 tf

TO MACHINISTS. -- PROPOSALS ARE INVITED for furnishing aff improved apparatus for the use of the Am eri-can Iron and steel Association, to test the strength of Iron and Steel. The machine will be required to test the compressive, bu-sile, torsional, transverse and shearing strains, and must be capa-ble of exerting and regist-ring with accuracy aforce of 100 tuns. Address drawing and specifications to HENRY MCALLISTER. Jr., Secretary, 522 Walnut street, Philadelphia.

OLMSTEAD'S PATENT FRICTION CLUTCH PUL-LEY saves the wear of the belt, and the necessity of having an extra loosepulley. It drives any machine whether light or heavy without noise or jar in stopping or starting, and is warranted to give the most complete satisfaction. Orders for any size promptly filled, and shop rights to manufacture the same sold by The Stam-ford Machine and Tooi Works, Stamford, Con. 15 4* WM. M. BETTS, Proprietor.

DUNHAM'S PATENT NUT MACHINE MAKES SU-perior forged nuts by a newand economical process. Forfur-ther particulars inquire of GEO. DUNHAM, Unionville, Conu. 158

CAN I OBTAIN A PATENT ?-FOR ADVICE AND instructions address MUNN & CO., No. 57 Park Row, New York for TWENTY YEARS Attorneys for American and Forcign Patents. Careats and Patents quickly prepared. The SCIENTIFIC AMERICAN 88 a year. 50,000 Patent Cases have been prepared by M. & Co.

STEAM GAGES-BALES'S PATENT GOVERNMENT S and City Standards.-Flue cheapeet and best sleam gage ever dered in this marker Also Water Garwa, Marine Golda, Regis-ters, Etc. Model making and repairing promptly sitzended and and Examine, or send for circult's before purchashire elsewhere KEEN BROTHERS No. 28 Fulton st. REFERENCES.-Messrs. HOUPER and BROTHERS No. 28 Fulton st. REFERENCES.-Messrs. HOUPEr and Douglas U.S. Inspectors; Cupt. Lord M.P. Inspector; Messrs. T dd & Rafferty, No. 4 Dey freet: New York S. E. Works. Twenty-third street E R. Wash J

KEEN BR/D711*RS No. 238 Fulton st. REFERENCES.-Messrs. Hopper and Douglas U. S. Inspectors Cupt. Lord M. P. Inspector; Messrs. T dd & Rafferty, No. 4 De freet; New York S. E. Works, Twenty-third street, E. R.; Wash. 1 Works, Newburgh. 613

VATER-WHEELS-MANUFACTURED BY AMERI-(1AN WATER-WHEEL CO., No. 31 Exchange street Boston, Mass. This is admitted to be the most powerful wheel in the world. They are simple, and in a commact, portable form, rendering them the most suitable for the Nouthern and Western States. For par-ticulars address as above. 10 13*

Bolts address as above. In 15 Bolts, SPIKE, AND RIVET MACHINES, 2,000 made trom inch round or square iron or under that size, are made per day of ten hours, by one man and boy, on Hardaway's Improved Patent Bolt Machine, for simplicity, durability, quality, and quan-thy of work turned out is unequaled, Our Byles Machine, is simple, durability, quality, and quan-thy of work turned out is unequaled, Our Rivet Machine is simple, durable, and does good work. Sloop and Territorial Rights for sale by Assignees of Hardaway & WHITE & BUTTERWORTH, Y. O. Pox No. 22: Baltmoore Md., 16tf Office No. 2 Exchange Building.

THE WASHINGTON IRON WORKS HAVE ON HAND for sale their Improved Portable Steam Engines, Portable Cr-cular Saw-mills, Gang Saw-mills, Flour and Corn Mills, and manu-facture to orier all kinds of Steam Engines, Marine Stationary, and Propeller, Rallroad Cars and Turn Tables, Iron Steam Vessels and Barges; also, General Machinery, Iron and Brass Castings, Large and Small Foreings. Etc. Address

mail Forgings, Etc. Address GEO. M. CLAPP, Treasurer, Newburgh, N. Y., Or L. C. WARD, Agent, No. 55 Liberty street, Room 8, New York.

A TMOSPHERIC TRIP HAMMERS. Persons intending to creet, or those using hammers, are in-vited to cill and examine Hotchkis's Pitent Hammer made by CHARLES MERRILL & SONS, No. 556 Grand street, New York. They are very simple in construction require less power and re-pairs than any other bammer. The hammer moves in vertical slides; each blow is square and in the same place. For drawing or swagtor they are unequaled, and many kinds of dle work can be done onicker than with a aroi). They are run with a belt, make but little noise, and can be used in any building without injuring the foundation or walls. The medium sizes, for working 2 to 4 inch square iron, occupy 28256 inches floor room. Send for circular giv-ing full particulars. Stf

REYNOLDS' TURBINE WATER WHEELS.-GREAT Improvements and Reduction in Prices. The best, chennest, most reliable, and awarded the Gold medal for superiority. Circu lars sent free. GEO. TALLCOT. 170 Broadwarv. N. Y. 7 13* Late Tallcot & Underbill.

CIRCULAB SAW-MILLS-SINGLE AND DOUBLE-with heavy iron and wood frames, friction, feed, and improved head blocks, with Steam Englines dapted to the Mill. Drawing given to set up by. Address, for full description A CONTROL OF ALBERTSON & DOUGLASS MACHINE CO., 3 18*

TAYLOR, BROTHERS & CO.'S BEST YORKSHIRE Iron-Thistronis of a superior quality for locomotive and gun parts, ottom and other machinery, and is capable of receiving the lightest finish A ford searchinery, and bill pates in stock and for sale by JOHN B TAFT, sole agent for the U. S and Canadas, No. 18 Batterymarcu street, Boston. 1 23°

PORTABLE ENGINES, SUITABLE FOR THE OIL Regions, from 8 to 20-horse power, with large fre place. inde-pendent steam feed pump, steam gage, and improved water heaten. The most complete and best engines in the market. For particulars address WM. D. ANDREWS & BRO., 1 tt No. 414 Water street, N. Y.

M. BAILEY & CO., PROVISION BROKERS, NO. 40 West Fourth street, Cincinnati. Orders for Provisions, ard, Tallow, Grease, Olls, etc., carefully and promptly filled. M.

ROR SALE—A LARGE FLY WHEEL, 20 FEET IN diameter, weighing about 10 tuns, good as new. Inquire of OS BORN & SPRAGUE, No. 87 Dey street, or address 11 8*

ROR PATENT SCROLL SAWS, PATENT POWER Mortising Machines, Tenoning, Boring and Doweling Machines, Sash, Bilnd and Door Machinery, of the latest and most improved description, address J. A. FAY & CO. Cincinnati, Ohio. _____6dtf

WOOD-WORKING MACHINERY.-THE SUBSCRI-BER is Agent in New York for J. A. Fav & Co., C. B. Roger & Co., Ball & Williams, R'chardson, Meriam & Co., H. B. Smith, Gra & Woods, Lane & Bolley, D. Doncaster, and all other manufacurer of Wood-working Machines. S. C. HILLS, No. 12 Platt st.

SCHOOL OF THE MASSACHUSETTS INSTITUTE OF Technology, Boston.—A professional school for the Mechanical, Civil, or Mining Engineer, Practical Chemist, Built-r, and Archi-tect; also provides a general edu- tion founded upon the Sciences, Modern Languages, and Mental and Political Philosophy. Requi-sites for admission:—Arithmetic, Algebra, Geometry. Eng Ish Grammar, Geography, and the rudiments of French. Examinations for admission, June 4 and Sept 20. Special students admitted to partial courses without examination. For catalogue apply to 6 13eow* WM. P. ATKINSON, Sceretary.

CLOCKS FOR TOWERS, OFFICES, ETC., ALSO Glass Dials for illuminating. Address 7 13 cow JOBN SHERRY, Oaklan, Works, Sag Harbor, N. Y.

 Important To MILL OWNERS.
 DOUBLE PARAL

 LEL EDGERS constantly on band, edges from 2½ inches to 38
 inches to 38

 iches wide.
 For descriptive circulars and terms for rights address

 HAYES & NEWMAN,
 86*eow

 Unadilla, Otsego Co., N. Y.
 Unadilla, Otsego Co., N. Y.
 8 6*eow

FOR SALE.-FOUR 10-HORSE FIRST-CLASS Port-able Steam Engines in store. Will be old very low by 14 4 J. B. FULLER. No. 8 Dey street, New York.

MACHINERY.-WE ARE MANUFACTURING AND have constantly on hand Portable and Stationary Steam En-gines, Machinets' Tools of all kinds, also Saw-mills and Wood-working Machinery. etc., at Paterson, N. J. Office and warehous, No. 4 Dey st., New York. [14 4] TODD & RAFFERTY.

THE CELEBRATED "SCHENCK" WOODWORTH'S Planing, Tongueing, and Grooving Machines and Surfacers, with newand important Improvements, are manufactured by the Schenek Machine Co., Mattewan. N. J. Stationary and Portable Steam-Engines, Saw and Grist Mills, Shafting, Wood and Iron working machinery, Beiting, Casting Planing Knives, and duplicates for renaits. JOHN B. SCHENCK, President. T. J. B. SCHENCK, Treasurer.

WANTED-TO ARRANGE WITH PARFIES IN New York and other cities 'o manufacture and mitroduce a very useful and popular article for household use requirin but hitle capital, and paying a large profit. Address W. C. DOBG, 48% Sventh Street, Washington, D.C. 14 8*

A PATENT-LABOR SAVING MACHINE THAT Has No Equal.—One man can do work of three men—Cross-cut, ripping and scroll saw combined in one machine. Bend for circular to 143 222 I'carl street, New York.

GTEAM ENGINES FOR SALE. - ONE VERTICAL Inverted. 8-inch cylinder. 12-inch stroke. One that may be used vertical horizontal, or irclined. One Dimphel Blower 49:22 inches 8 12* F. W. BACON & CO. No. 84 John street, N.Y.

MACHINERY AND TOOLS OF ALL KINDS AT lowest prices. BARAGWANATH & VAN WISKER, European and American Tool Agents, 200 Broadway, N. Y. Branch offices-London, Paris, and Melbourne. 6 tf

FOR SALE-UPWARDS OF TWENTY VALUABLE Patenis. Particulars in our Illustrated Catalogue. BARAGWANATH & VAN WISKER. 200 Broadway, N. Y. Branch offices-London, Paris and Melbourne. 6 tr

A NDREWS' PATENT OSCILLATING ENGINES.— Double and Single Engines, from ½ to 125-horse power, fin-shed at short notice. These engines leave the shop ready tor use; require no special foundation; are compact, lisht and simple, and economical of power. For descriptive pamobilets and price list ad-dress the manufacturers, W. D. ANDREWS & BRO., 1 tf No. 414 Water street, N. Y.

FOR WOODWORTH PATENT PLANING AND MATCHING MACHINES, Patent Siding and Resawing Ma-chines address J. A. FAY & CO., Cincinnati, Ohio. 3 ly

SETS, VOLUMES AND NUMBERS. Statice sets, volumes and numbers of SCIENTIFIC AMERICAN (0)d and New Series) can be surplied by addressing A. B. C., Box No 73. care of WUNN & CO., New York.

JUST PUBLISHED-THE INVENTORS' AND ME; GHANICS' GUIDE.-A new book upon Mechanics Patents and New Inventions Containing the U. 8 Patent Laws, Rules and Di-rections for doing business at the Patent Office; 11 2 diagrams of the best mechanical movements, with descriptions; the Condensing Steam Engine, with engraving and descriptions; the Wondensit How to Obtain Patents; Hints upon the Value of Patents; How to Sell Patents; Forms for Assignments; Informatior upon the Rights of Inventors, Assignees and Joint Owners; Instructions as to Inter-terences. Reissues, Extensions, Caveats. together with a great vari-ety of useful information in resard to patents, mew inventions and scientific subjects, with scientific tables, ard many Illustrations. IB pasce. This is a most valuable work. Price only 25 cents. Ad-dress MUNN & CO., No. 37 Park Row N. Y.

PORTABLE STEAM ENGINES—COMBINING THE maximum of efficiency, durability. and economy with the mini-mum of weight and price. They are widely and favorably known, bescriptive checking in use. All warranted battefactory or no spir-Descriptive checking sent on application. Address J. C. HOATLEY 4 °CO., Lawrence, Mass. 1 tf

Ĵ A. FAY & CO.,

		CINCINNATI, OHIO.	
		es and Manufacturers of all kinds of	
		T WOOD WORKING MACHINERY	

of t	h۵	lutoet	and	most	6 N 7 TO 7	d.	description
		pa.	rticu	larly d	esign ed	for	-

ry desgried for Sash. Blind and Door, Wheel Felly and Spoks, Stave and Barrel, Shingle and Lsth, Ps, Planing and Resawing

 paradition

 Navy Yards
 Sash. Blind and Deer,

 Ship Yards,
 Wheel Felly and Spoke,

 Rallroad,
 Stave and Barrel,

 Car and
 Shingle and Leth,

 Agricultural Shops,
 Planing and Leth,

 Mills, Etc.,
 Warrantel superior to any in use.

 For further particulars address
 J. A. FAY & CO.,

 Corner John and Front street
 Cinclinnati. O.

 Corner John and France Steatent
 Yeatent 1
 Corner John and Fron's freets, Corner John and Fron's freets, Cincinnati, Ohio, Who are the only manufacturers of J. A. Fay & Co.'s Fatent Wood working Machinery in the United States. 3 19

BUERK'S WATCHMAN'S TIME DETECTOR.-IM-PORTANT for all large corporations and manufacturing con-cerns-capable of controlling with the utmost accuracy the motions of a watchman or patrolman, as the same reaches different stations of his beat. Send for a circular. J. E. BUERK,

J. E. BUERK, P. O. 1,057, Boston, Mags 1 22*

INDICATOR APPLIED TO STEAM ENGINES TO ascertain their condition and power, also to determine the amount of power used by tenants. F. W. BACON, 8 12* Consulting Engineer, No. 84 John street, N. Y.

STEAM ENGINES-WITH LINK MOTION, VARIA. BLE automatic cut-off, of the most approved construction; Mil Gearing, Shatting, Hanger, Etc. Address M. & T. SAULT, 7 28- New Haven, Conn. New Haven, Conn. Mill

C. STILES'S PATENT POWER FOOT AND DROP for a greater of the second secon

FOR DANIELLS'S PLANING MACHINES, CAR MOR-TISING, Boring Machines, Car-Tenoning Machines, Car Planing and Beading Machines, Etc., address J. A. FAY & CO., Cincumat Obio innati 3 ly

TRON PLANERS, ENGINE LATHES, DRILLS AND other machinists' tools, of superior quality, on hand and finisks ing, for sale low. For description and price address NEW HAVEN MANUFACTURING COMPANY New Haven. Conn. It

ANDREWS' PATENT CENTRIFUGAL PUMPS-CA-PACITY iron 90 to 40,000 gallons per minute. For draining and starch factories paper mills, tanneries, and all places where a large and constant supply of water is required, these pumps are un-equaled. They are compact, require little power, and are not liable to get out of order. For descriptive pamphiet address 1 tf W. D. ANDREWS & BRO.. No 414 Water street, N. Y.

WHEELER & WILSON, 625 BROADWAY, N. Y.-Lock-stitch Sewing Machine and Button-hole Machine. Itf

V DOCESSION Sewing machine and block-note machine. In VALUABLE ROLLING MILLS FOR SALE-SIT-UATED on the west side of feecond avenue, between Forty sixth and Forty-seventh sirvets, comprising two Trains of Rolls, three Steam Engines and Boliers, Heating Furnaces, and all the Machinery necessary for carrying on a large and profitable business in the manufacture of fron or sicel These works have lately been put in thorough working order, and are ready to start at once. Also, connected with the above, a Crucible Manufactory. For further information apply to SAML, MULLIKEN & CO., 26 27t Agents, No. 155 Front street, New York.

Agents. No. 155 Front street, New York. OLL! OIL! OIL For Railroads, Steamers, and for machinery and Burning, PEASE'S Improved Engine Signai, and Car Ola, indored and re-commended by the highest authority in the United States and Eu-rope. This Oi, porsesse qualities vially essential for lubricating and burning, and found in no other oil. It is offered to the public upon the most reliable, thorough, and protected less. Of an one skilling any editer, and the outdet of the states and more skilling gum. The' Scientific American' after several tests, pronounces it is superior to any other they have used for machinery." For sale only by the Inventor and Manufacturer, F. S. PLASE, No 61 and 63 Main Street, Bulled, N. N. H.-Reliable orders filed for any part of the world. Iti

THE BOSTON MACHINIST. - BEING'A COMPLETE School for the Apprentice as well as the advanced Macbinist, showing how to make and use every tool in every branch of the business; with a treatise on Serew and Gear Cuttinz. By WALTER FITZGER +0, Inventor and Mechanical Engineer. Illustrated with plates. 1 vol. 18n 10., cloth. 75 cents. Published and for sale by 152 JOHN WILEY & SON, 535 Broadway, New York.

A VERY USEFUL PATENT-COUNTY AND STATE Rights for sale for the use of hanging paper, oil blinds and maps. Apply to JACOB F. LANDIS, Harrisburg, or address Har-risburg. Post office, Pa. 145*

Improved Sorghum Evaporator.

This engraving represents a new evaporator for making sugar from the juice of the sorghum cane. It is conveniently arranged for the purpose, and is designed to improve the quality of the sugar by facilitating the removal of the scum and preventing the liability of scorching at the final boiling off.

In the engraving, A represents a flat pan divided into three parts. At first the juice is poured in at B, from whence it emerges into the larger partition where it is skimmed, and then allowed to pass successively into the two other compartments through the gates, C, as in all other evaporators. When it comes into the final compartment, there is a damper.

rung on board the ship to attract the attention of the sounder, and a ratchet is thrown into action, which arrests the unwinding of the line from the drum on which it is coiled so that no more can run out. This apparatus is applicable also when the lead is kept hanging down at a certain distance from the ship, of indicating the presence of rocks or reefs, or that the water has become shallow, so as to give timely notice of approaching danger.

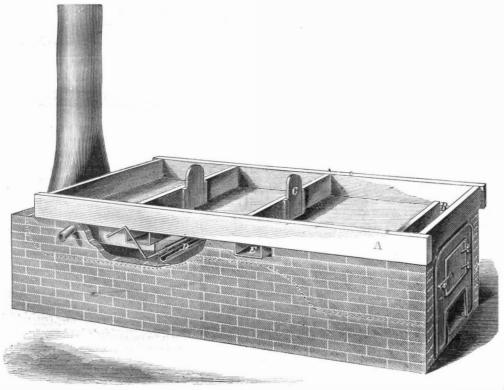
STILES'S FOOT PRESS.

the gates, C, as in all other evaporators. When it A great many manufacturers use small presses for comes into the final compartment, there is a damper, cutting out sheet-metal work, and are thus enabled to

water is not employed. Any kind of die can be inserted in the bed and slide, and great power is obtained by the mechanical agents employed. These are shown in Fig. 2.

The lever, A, which works the slide, B, in Fig. 1, has a toothed quadrant, C, jointed to it which is longer from one corner than from the other. That is to say, the teeth are not formed on a circle swept from the center it works on, but from a point independent of it.

The other quadrant, D, is similarly constructed. On each is a flange at the pitch lines of the teeth, so that the latter merely act as so many projections to compel the quadrants to roll together. The teeth are kept in gear by a clamp, E, jointed to the frame —which is free to accommodate itself to the motion



SKINNER'S SORGHUM EVAPORATOR.

D, provided, which shuts off the more intense heat from the pan and allows heated air only to come under it. employ cheap labor and produce goods themselves which they would otherwise be obliged to purchase. This applies particularly to hoop-skirt fastenings.

There are cold air ducts, E, beneath the pan which tend to check the ebullition at those points, and enable the scum to gather there so that it can be removed before the gates are opened.


This pan is perfectly smooth inside, and can be easily cleaned, in the common way, of all gummy matter, and it is also readily worked on a common arch, saving time and expense of setting many flues and having many dampers.

A patent was procured on it through the Scientific American Patent Agency on October 10, 1865, by E. W. Skinner. Address E. W. Skinner & Co., Mendota Agricultural Works, Madison, Wis., for further information.

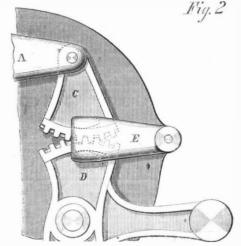
Electricity in Deep Sea Sounding.

In deep sea sounding the greatest difficulty is felt, even by experienced persons, in ascertaining the precise moment at which the lead of the sounding line touches the bottom-a matter on which the whole value of the sounding depends. An apparatus invented in France, at Lyons, removes, it is said, every difficulty on the point. The sounding line contains within it, along its whole length, two insulated conducting wires, the upper ends of which are connected respectively with the poles of a galvanic battery in the ship. The lead is in two parts, the lower one of which is partly inserted into the upper, and is capable of a limited vertical motion within that of the other, so that, when left to hang freely, a small empty space is left within the upper portion by the spontaneous descent for a short distance of the lower portion. To the upper end of the lower portion, and within the upper portion, is attached a commutator. which is contained in an insulating and water-proof sheath, and which, when the lower portion of the weight is raised by contact with the ground, comes in contact with the ends of the conducting wires, so

employ cheap labor and produce goods themselves which they would otherwise be obliged to purchase. This applies particularly to hoop-skirt fastenings, mountings for the new wooden pipes which have lately been introduced, pocketbook fittings, album ornaments, and a variety of other things not necessary to enumerate.



in contact with the ends of the conducting wires, so as to complete the circuit. Instantly, by means of the ordinary electro-magnetic apparatus, a bell is power, and can therefore be used where steam or



of the quadrants. The result of this arrangement will be a vertical movement of the upper quadrant equal to twice the difference in length of the sides of one of the quadrants. This, of course, is communicated to the slide, B, through the lever, A. The action is equivalent to that of the toggle joint which is capable of transmitting great power. The quadrants before mentioned are worked by the foot of the operator pressing on the treadle, below the table. The machine is strongly made and handsomely finished. For further information address N. C. Stiles & Co., press makers, West Meriden, Conn.



INVENTORS, MANUFACTURERS

The SCIENTIFIC AMERICAN is the largest and most widelycirculated journal or its class in this country. Each number(con tainssixteen pages, with numerous illustrations. The numbers or a year make two volumes of 416 pages each. It also contains a full account of all the principal inventions and discoveries of the day. Also, valuable illustrated articles upon Tools and Machinerv used in Workshops, Manufactories, Steam and Mechanical Engineering, Woolen, Cotton, Chemical, Petroleum, and all other manufacturing and producing interests. Also, Fire-arms, War Implements, Ord nance, War Vessels, Railway Machinery, Electric, Chemical, and Mathematical Apparatus, Wood and Lumber Machinery, Hydraulues, Oil and Water Pumps, Water Wheels, Etc.; Household, Horticultural, and Farm Implements—this latter department being very full and of great value to Farmers and Gardeners. Articles emoracing every department of Popular Science, which every body can under stand and which every body likes to read.

stand and which every body likes to read. Also, Reports of Scientific Societies, at hom and abroad, Pateaulaw Decisions and Discussions, Practical Reci es, Etc. It also contains an Official List of all the ratent Claims, a special feature of great value to Inventors and owners of Patents. Published Weekly, two volumes each year, commencing January and July

Uliy	TERMS.
Per annum	

Canada subscriptions, 25 cents extra. Specimen copies sent free Address

MUNN & CO., Publishers, No. 37 Park Row, New York City

Messrs. MUNN & CO. have had twenty years' experience in pro curing Patents for New Inventions. Inventors who may have such business to transact can receive, free, all needful advice how to proceed.

FROM THE STEAM PRESS OF JOHN A. GRAY AND GREET,