

# A WEEKLY JOURNAL OF PRACTICAL INFORMATION, ART, SCIENCE, MECHANICS, CHEMISTRY AND MANUFACTURE

Vol. XIV.---No.15.

# NEW YORK, APRIL 7, 1866.

\$3 PER ANNUM IN ADVANCE.

#### GRINDSTONES.

What should we do without grindstones in the manufacturing arts? The dependence on them is so great that if the supply were stopped a cry would go up from the workshops far and near. From the a block is as follows :-

cutlers' shops, from the grinders of axes, and the armories; from those who make scissors, and from the glass cutters' shops, where the crystal goblets gleam like jewels; from the mechanic who has only a chisel to sharpen, and the housewife whose knife is dull; from the farmer who is waiting in the field where the harvest is white for the sickle. These all would cry out if they were suddenly deprived of grindstones.

In view of their utility, their history from the rise and progress of the stone -from the deposit in the quarry to the finished state-will be interesting; and such an account is here presented.

Grindstones are procured in many places; they are imported from France, England, and Nova Scotia; they are also made on the shores of Lake Huron. But the largest and by far the most extensive quarries are in the State of Oh.o.


The principal illustration at the head of this article gives a view of the works of F. M. Stearns & Co., Berea, Cuyahoga County, Ohio, twelve miles from Cleveland, on the Cleve land, Columbus and Cin cinnati Railroad. It wil give the reader a good idea of the extent of the

carried on. As, for instance, in Figure 2, the holes iron wedges, one and a half inches square by workmen are in the act of quarrying. The huge six inches long, are placed and struck heavily with a slabs or layers may be cut of any length, either 20 or 200 feet long, and 6 inches or 6 feet thick, to suit circumstances. The method of quarrying such

sledge. The layers, in the natural state, are piled one upon the other, extending back we know not how far, and are seldom found joined together. The piece is then separated into small blocks of 50 or 5,000 pounds weight, ac-

cording to the size of the stone required.

Another workman is shown in Fig. 2 in the act of splitting these blocks with wedges, at the same time gazing at the reader-being attracted, probably, by the proceedings of the photographer at the moment these views were taken. Having shaped the stone partially it is then necessary to chip off the square corners so that it becomes octagonal: this having been done a workman proceeds to put an eye in by picking it out. This may seem paradoxical, but is strictly the case, as will be seen by referring to Fig. 3. Here another workman, also looking at the reader instead of his work, has the stone before him on a block, and with a sharp steel pick is making a square hole in the center. It is then taken away to be turned off true. This is done on a rade sort of lathe, but quite sufficient for the purpose. It consists of a revolving mandrel, square at the part to receive the stone, which is then tightly keyed to the mandrel through a hole in the end. Two men then apply rods of Swedish iron to the re\_



GRINDSTONE WORKS AT BEREA, OHIO.



#### QUARRYING THE STONE.

business. Like stacks of cheeses the stones are piled tier on tier; and in the distance may be seen workmen getting out others. The subordinate illustra-

channels are cut at each end of the piece to be quarried; after this, small holes 12 inches apart in a partoins show clearly how the several operations are allel line, 12 feet from the face, are made. In these hammered to a hooked point by the workmen. The

#### MAKING THE EYE.

The surface dirt having been removed, trenches or | volving stone. These rods are five feet long, one and a half inches wide, and five-eighths of an inch thick, tapered to a point by the blacksmith and afterward stone runs about 125 revolutions per minute. The men are able to turn about 100 to 200 in ten hours varying in size from 50 to 200 pounds in weight. Large and small sizes are turned in the same way.

Back of the stone is an exhaust fan, which sucks off all the dust as fast as it is made, so that the room is free from fine particles which are very injurious to the lungs. This dust is carried to the top of the building, and from thence scattered to the four winds of heaven to fall on the just and unjust.

And this is the way grindstones are made.

Besides grindstones, Messrs. Stearns & Co. prepare other articles, such as block stone for ornamental bnildings, flagging, well covers, saw grinders for gumming saws, ash houses, cisterns, currier blocks for tanners' use, also ax bitts, scythe-stones, shoemakers' and kitchen sandstones. The latter are made by breaking the stone into the proper size, and are subsequently ground to the required form.

and otherwise damaged. Such abuses should not be practiced. When not wanted they should be kept out of water and under cover.

The capacity of the works is about twenty tuns of grindstones and from ten to fifteen car loads of flagging, building, and other miscellaneous stone-when in full operation—per day. They are shipped by rail direct from the quarry of F. M. Stearns & Co., Berea, Ohio, without change of cars, to Cincinnati, St. Louis, Chicago, Pittsburg, Buffalo, New York, Boston, and ell intermediate places; and, by lake, to Canada, and foreign countries via the Welland canal.

#### SUSPENSION BRIDGES OF THE WORLD.

The Menai Bridge, constructed by Thomas Telford, Esq., was at the time of its erection regarded as one of the wonders of the world. Its complete success gave a great impulse to the erection of bridges on the

The Wheeling Suspension Bridge, across the Ohio, was erected in 1848 by the Hon. Charles Eilet. The span from center to center was 1,010 fest, and the actual platform 960 feet. The roadway was 26 feet wide, and was suspended from twelve wire cables about one-tenth of an inch in diameter.

This bridge "obtained considerable noteriety from the litigation it caused : strenuous and long-continued efforts having been made during its continuance to obtain its removal on account of the alleged injury to navigation." All disputes were, however, set at rest on May 17, 1854, when the structure was completely destroyed by a high wind.

The fall of this bridge is the greatest disaster of the kind on record, and had great influence in bringing wire bridges into disrepute. That it cannot, however, be attributed merely to the use of wire as a material, is proved by experience in other cases; and the real cause appears to have been the too great lightness of the structure altogether. The Wheeling Bridge only weighed 450 tuns in all; it had very little trussing, and no stays either under or over the floor. Eye witnesses of the catastrophe describe the vertical oscillation of the platform just before the final crash



TURNING THE STONES.

PACKING THE STONES.

The machine for grinding these stones into the desired shape, consists of an upright shaft on which a wooden head is fastened and filled with scraps of nail plate. Sand and water are used in the same manner as on cast-iron plates in marble manufactories. The advantage that such a rubber has over a cast-iron plate is, that it will cut more than three times as fast. For where the nails are driven in the wood being softer, wears away more rapidly and leaves a constant cutting edge, which may be felt by pressing the finger upon the rubber. The stone to be ground is held in the hands of the workman, and by skillful practice he is able to give it the desired form.

Those grindstones that are to be shipped to a great distance must be securely packed. This is accomplished by a peculiar invention, patented by F. M. Stearns, June 20, 1865, and shown in Fig. 5. A number of stones are placed in a row, and at each end is a wooden head, about the size of the stone, through which a wooden shaft and an iron rod is pushed through the eyes of the stones, and the whole are bound firmly together with a nut and screw. Slats are then fastened across the stone from one head to the other, and booped to prevent them from being knocked off; so that if their destination be California, or some foreign country, they will arrive in good condition.

Small stones for mechanics, farmers, and general purposes, are made and mounted. The eye is made to fit any desired size of shaft, and an adjustable rest for grinding mowing machine knives, cr any other tools that require special angles, is attached. This fixture was patented by F. M. Stearns, Dec. 27, 1864.

Besides these, a stone of 18 inches in diameter, in wooden troughs, for ship and store use, and stones from 6 to 12 inches for kitchen use, are made. These are fitted with iron troughs from castings made at their works.

The shoe stone are sold in cases of 75 pounds, scythe stones in quarter-gross boxes; and ax bitts, oil stones, and kitchen sand stones, in 10-pound boxes.

Grindstones are universally abused by persons who should know better. They are not only exposed to ever inferior to it, not only in hight above the water, all kinds of weather, but they are also left in water, but in general effect.

same principle, and though its dimensions have since heen far surpassed, if it be considered with reference to the then state of bridge engineering, the genius of its designer will still command deserved admiration.

The Fribourg Suspension Bridge is a wire bridge, and crosses the Sarire at a hight of 167 feet. The span from pier to pier is 870 feet, and the deflection of the cables 55 feet. These cables are four in in number, and are suspended in pairs at each side, the cables of each pair beingclose together, in order to support double hooks which rest upon and embrace both cables. To the center stems of these hooks are attached the suspenders, which thus hang down between the two cables of each pair.

The cables are formed of iron wire about onetwelfth of an inch in diameter. Each cable consists of 15 strands containing 80 wires each, which are not twisted as in a rope, but go straight from end to end, being retained in a cylindrical form by soft wire, which is wound round them at intervals of two or three feet.

La Roche Bernard, a town in the north west of France, possessed a few years since a fine wire suspension bridge. An elaborate description of it was published in 1841 by M. Leblanc, from which it ap. pears that the span was 650 feet, and the deflection of the cables 50 feet, and that it crossed the Vilaine 108 feet above high water. Further description is needless, the bridge having since fallen. This catastrophe appears to have occurred from the usual causes -too great lightness and flexibility.

The St. John's Bridge, New Brunswick, was also originally constructed by Colonel Serrel, but baving since fallen, has been replaced by a stronger structure erected under the superintendence of Mr Roebling. The span was 630 feet, and is about the same now

The St. John's Bridge is remarkable, and is more especially mentioned here, for the picturesque beauty of its situation, in which respect it has been compared with the Clifton Bridge in England. It is how-

as absolutely terrific: one spectator estimated it at twenty feet, an amount almost incredible, and which should, by proper precautions, have been rendered impossible. Without provision to secure stiffness as well as strength, no suspension bridge built with any material can be considered safe.

The Queenston Bridge was erected in 1852 by Lieut-colonel E. W. Serrel. It crossed the Niagara about six miles below the railway bridge, connecting Queension and Lewiston. The span from center to center was 1,040 feet and the width of the platform 22 feet. The cost was under \$50,000, or about £10,-000.

While this bridge remained it was much admired for its immense span—" the longest in the world." After suffering severe damage on a previous occasion, however, it finally tell during a severe storm in Jan., 1862, and has not been rebuilt, the traffic being in sufficient to defray the expense.

This disaster also is plainly attributable to the great lightness and want of stability of the bridge, which rendered it unable to withstand the heavy gales which blow up the river from the lower lake. The platform was only suspended from two wire cables about four inches diameter-quite insufficient for such an exposed situation. The immense span of course increased the danger, which ought to have been provided for by increased precautions to secure strength and rigidity.

The Niagara Railway Bridge, was crected under the superintendence of Mr. John A. Roebling. It was commenced in September, 1852, and opened for railway traffic on March 18, 1855. The lower floor, for common travel, was in use the previous year.

The span of the bridge is 821 feet 4 inches from center to center, and the length of suspended platform exactly 800 feet.

The bridge consists of two floors, one 19 feet above the other, leaving 15 feet clear between them. The lower floor is appropriated to ordinary traffic, while the upper is used for railway business, and "side-walks." The top floor measures 25 feet 4 inches across outside the railings; the bottom floor is a foot narrower. The railway track is 245 feet above the river.

Each floor is attached, by separate suspenders, to a separate pair of cables; though, of course, by means of trusses and other connections, any load is mutually borne by all the cables. The cables are, therefore four in number; each cable is 101 inches in diameter, and composed of 3,640 wires about onetenth of an inch in diameter. These wires are made up into seven strands of 520 wires each, which are bound round at intervals to keep them in their places. The strength of all the cables is calculated at 12,000 tuns, each wire being able to bear 1,648 lbs. without breaking. The tota length of the top cables is 1,261 teet and of the bottom cables 1,194 feet. The cables supporting the lower floor descend 10 feet lower than the top pair, the deflection from a straight line being 54 and 64 leet respectively.

The suspenders are 624 in number, placed 5 feet apart.

The structure is remarkably steady and free from vibration; to secure which desirable object various means have been employed.

The principal cause of the stiffness of the bridge is the system of trussing adopted. On each side of the bridge the upper and lower floors are connected by wooden posts, arranged in pairs side by side. just sufficiently apart to allow the diagonal truss rods crosing between them. These truss rods are of wrought iron an inch in diameter, and extend at an angle of 45 deg. from the bottom of one pair of posts to the top of the fourth pair from it. As the posts are 5 feet apart, like the suspenders, the pressure above any pair of posts is by these truss rods spread over a space of forty feet. The truss rods are screwed at the ends; and thus, if the timber should shrink at any time, all can be made right again by simply tightening the nuts on the truss rods, which braces all tight up together again. In short the two floors, connected by the system of posts and trusses here described, give much of the rigidity of a tubular bridge, with only perhaps a tenth of its weight.

There are also a number of diagonal wire stays, extending from the top of each tower. These stays are 64 in number, and though they do not bear much of the weight of the bridge, Mr. Roebling believes them to gnard it considerably against vertical oscillation. A number of smaller stays are also attached to the underside of the structure, and anchored to the rocks below.

The inclination of the upper cables also greatly guards the bridge against horizontal vibration. The centers of the towers are 39 feet apart; but instead of hanging straight from tower to tower, the top cables are brought in the middle to within 13 teet of each other. The suspenders are also inclined inward: and the whole arrangement, though it puts a very slight additional strain upon the cables, tends greatly to maintain the steadiness of the structure.

The construction of the masonry is one cause of the economy of the bridge. Instead of a massive tower on each pier, as in most European examples, there are two towers one for each pair of cables, so slender that they look like mere chimneys, yet abundantly sufficient for the purpose. The basement is a mass of masonry 60 feet by 20 feet, pierced by an arch 19 feet wide, which forms the entrance to the lower floor at each end. Above this are built two towers, each 60 feet above the arch, 15 feet square at the base, and 8 feet square at the top. By this light construction' without incurring any risk, much masonry and money is saved.-Lewis Wright.

#### The Cattle Plague.

Our last accounts of the cattle plague in England show that up to the 3d of March, during the six months in which the epidemic has so far prevailed, 187,059 cattle have been infected, of which 117,654 have died directly from the disease, and 26,135 have been killed by way of preventing its spread. But this statement is only the Inspector's report, and does not pretend to give the whole number of cattle which have perished since the beginning of the pest in the latter days of August.

It appears that the general epidemic had increased steadily up to the latest mail from England, every step of its march becoming more alarming. The number of deaths, which averaged a thousand or more per week in September, increased from 1,700 to 2,000 in October. Up to November, 17,673 animals had been attacked, of which only 848 could recover

or would be allowed to recover. By the middle of November, 20,000 (or as was stated), one in a thousand had perished; and up to December, 40,000 had caught the disease. By the 1st of January the number reached 73,549; 7,683 dying in one week; and in the last week of January, 9,243. By the middle of January, 107,098 had been attacked, only 15,527 re. maining under treatment. The February papers picture the plague as positively awful in the country, and by the middle of the month, 150,000 cattle had become infected, and all but 40,000 had died.-Tribune.

[The number of deaths in a week, 9,243, is equal to 1,320 a day, 55 an hour, and very nearly one a minute. As the cattle of England are generally of fine quality and great value, this is a rapid destruction of property.

#### MARKETS FOR THE MONTH.

The prominent event in business matters during the month of March is the fluctuation in the price of gold, which fell from  $140\frac{1}{2}$  to  $124\frac{7}{8}$ , and afteward rose to  $128\frac{1}{4}$ . Of course, it is not gold that fluctuates but our paper money; when gold is gnoted at 140, it is equivalent to saying that bank notes and Government legal tenders are worth 71 cents in the dollar; while gold at 128 means that the value of a paper dollar is 78 cents. These fluctuations in the legal measure of values create disturbances in business matters.

	Price Feb. 27.	Price Mar. 28.
Coal (Anth.) # 2,000 B.\$1		\$9 00 @10
Coffee (Java) # tb		
Copper (Am. Ingot) # 16.		
Cotton (middling) # 1b	44 3 46	40 @
Flour (State) # bbl\$	6 60 6 8 40	6 60 0 8
Wheat # bush	2 20 @ 2 80	1 75 @ 2
Нау ¥ 100 в	80 @ 85	65 @
Hemp (Am.drs'd) #tun3		325 00 335
Hides (city slaughter) #		101@
India-rubber # 15	$75^{\circ}$ (a) 1 00	60 @
Iron (American pig)4		43 00 @45
Iron (English and Amer	icon	10 00 (640
refined bar)10		117 50@122
Lead (Am.) # 100 b	0.00 @ 110 00	
Nails # 100 16		7 @ 7
Petroleum (crude) Pgal.		
Beef (mess) # bbl1		
Saltpeter # 15		15 00 <b>@24</b>
Spelter (plates)		9 @ 1
Steel (Am. cast) # B		
Sugar (brown) # 15		5 UJ .
Wool (American Saxony fl		50 Q
(# 15		
Gold		
Interest (loans on call)	7	5@6

#### Nitrous-oxide as an Anæsthetic,

The use of nitrous-oxide gas in the experience o J. M. Carnochan, M. D., of New York, as mentioned in his interesting article in the Reporter of Jan. 6th would seem to be preferable to the use of ether or chloroform.

It is preterable on account of its producing sound anæsthetic sleep in three-tourths of a minute, its administration being attended with no danger, whilst nausea and vomiting are never produced.

We have found it easy to prepare nitrous-oxide gas (NO) by heating nitrate of ammonia (NH4 O NO5). but the use of the present unwieldy bags, the heat, and nitrate of ammonia, will probably prevent the gas from coming into general use among practitioners.

If some apparatus can be devised, whereby nitrousoxide gas can be administered as expeditiously and economically as chloroform on a hankerchief, then it is probable nitrous-oxide gas would come into general use as an anæsthetic. W. H.WHITE, M. D.

Norfolk, Va., Jan. 1866.

[Medical and Surgical Reporter.

#### Statistics of Ohio.

The Toledo Blade publishes an abstract of the annual report of the State Commisioner of Statistics of Ohio, from which we extract the following summary:

"The amount of land cultivated in 1864 was 700,000 acres less than in 1862. Machinery did the work of 50,000 persons while the men were at war. The average production in 1865 of crops was up to that of a series of preceding years. The crop of oats was estimated at 18,000,000 of bushels: corn. 90,-000,000 of bushels, and hay 2,000,000 of tuns. From nine counties in the State was grown an aggregate of 13,144,779 pounds of tobacco.

"The destruction of almost the entire fruit crop of 1865 was traceable to the ice storms of winter, and \$150,000, and will employ one hundred operatives.

the extraordinary humidity of the atmosphere in April. May and June.

"There are 3,340 miles of railroad in the State, with a paid up capital of \$77,694,737, and an in. debtedpess of \$58,931,686.

"The production of maple sugar, sorghum sugar, maple molasses, and sorghum molasses was, in total, sugar, 5,239,729 lbs.,; molasses, 2,933,697 gallons.

#### NEW PUBLICATIONS.

GENERAL NOTIONS OF CHEMISRRY-By J. Pelouze and E. F. Fremy. Translated from the French by Edmund C. Evans, M. D., Philadelphia. Lippincott, Grambo & Co.

This is a small volume of 439 pages illustrated by 27 lithograph engravings, and from the high character of the authors, is, of course, trustworthy authority. It is intended for beginners, and the authors honed to make it more easy and acceptable by omitting symbols, and, of course, any explanation of the atomic theory and equivalent proportions. We have no doubt that this is a mistake; the shortest, as well as the easiest and most agreeable road, to a knowledge of chemistry, is the mastery of Dalton's atomic theory. This is the key that unlocks the mysteries of the science.

#### Experiment with Traction Engines.

Messrs. Aveling & Porter, a firm of steam engine builders in England, who are making a good many traction engines, recently tried an experiment to 00 28 31 42 25 90 70 00 ascertain the cost of transporting goods by steam engines on common roads-that is English common roads, which are macadamize turnpikes. The editor of the London Engineer was invited to take notes of the trial, and he gives the results on his own authority. The work performed consisted in 85 00 hauling three wagons, loaded with 15 tuns of lime, stone, and coal, 26 miles; tha whole weight of the 50 train being 21 tuns. The train started at 5:55 A. 55 25 25 M., and arrived at 6:30 P. M., occuping 12 hours and 30 minutes in the journey, including 33 minutes 00 20 spent in trying to stop "a leak between cylinder cover and valve box cover." This is a speed of 2:8 11 miles per hour. The coal consumed was 23 cwt. and 15 the expenses of the journey reduced to dollars and 80 cents were as follows:-Tolls, \$10 54; coel, 5 57; 3<del>]</del> 84 oil and waste, 84 cts. labor, \$3 12; wear and tear and interest, \$2 94; \$23 01.

This is equal to \$1 53 per tun for the 26 miles, and 6 cents per tun per mile; to which must be added the cost of loading and unloading. Our readers will not fail to observe that the tolls for this 26 miles of turnpike amounted to ten and a half dollars.

HUB, SPOKE, AND FELLY MACHINEBY .-- We have constant inquiries for this class of machinery, from readers in all parts of the country. As we always refer such inquirers to those who advertise in our columns, we think that manufacturers will do well to advertise constantly in the SCIENTIFIC AMERICAN. The profits from a single advertisement will sometimes pay the expense of advertising for an entire year.

PORTRAITS ON WATCHES.-A novel idea was recently carried out by an individual in Philadelphia. Desiring to have a picture of his father constantly before him, he took his watch to a jeweler had the dial removed, and the likeness photographed upon it. Porcelain pictures have been taken for some time. but this is a new phase of them.

TRUSSED CONNECTING RODS FOR LOCOMOTIVES .- On some of the New Jersey Transporation Company's locomotives, trussed parallel rods have been applied. These rods are much lighter and stiffer than straight solid ones or should be if properly proportioned, and are therefore preferable. Such rods have been used on steamboat engines for some time, but not on locomotives.

KNITTING MACHINES.—We are frequently written to from various parts of the country asking where the best of the above machines can be had. Makers will do well to keep an advertisement in the Scien TIFIC AMERICAN.

MANUFACTURE IN THE WEST.-A large woolen factory is going up at Warsaw, Illinois. It is to cost

#### Collection of Projectiles.

A correspondent residing in Washington sends us a slip that contains the following facts in regard to a collection :-

A collection embracing all the different varieties of projectiles used during the war of the Rebellion. which has been made at the United States arsenal in this city, and systematically arranged in an apartment in one of the arsenal buildings specially fitted up for the purpose. Shelves are ranged completely round the room, while the center is occupied by two stands, upon which the shells and other projectiles are placed in regular order. In adnition to all the projectiles used by the Union forces, the collection includes a great variety of shells, solid shot, etc., many of English manufacture, which have been captured from the Rebels. Among those used by the Union forces we observed the James projectile, which was used to great advantage in the reduction of Fort Pulaski, in the earlier days of the Rebellion. The inventor unfortunately lost his life while engaged in exhibiting his shells to several foreign officers and others. It appears that a workman at tempted to remove a cap from a shell with a pair of pliers, when it exploded instantly killing the workman and General James, who was assisting him, and severely injuring several of the bystanders.

Several ingeniously constructed torpedoes, designed to be used in destroying the vessels of a blockading squadron, are suspended from the ceiling. Three of the torpedoes, taken from the James River, are constructed of common casks with conical floats attached to each end. They were to be allowed to float down the stream with the current, until they arrived in close proximity to the Federal ship-of-war, and were then to be exploded by means of a cord at tached.

Upon one of the shelves we observed a number of singularly-shaped projectiles termed darts, invented by Floyd when Secretary of War, and by him forwarded to the arsenal for trial.

A collection of hand grenades of different patterns will engage the attention of visitors to the model room. One grenade is in the form of a hollow sphere designed to be filled with powder. From the outer surface a number of common gun nipples project, upon which percussion caps are placed. The great ades are to be used to repel an assault of an enemy upon a fortification, and as they explode with but slight concussion, they would undoubtedly prove exceedingly destructive to the assaulting party. The Adams grenade is made in a similer shape, only differing in the manner in which it is exploded. It is the invention of a private in the army, who had observed that the hand grenades in general use frequently failed to explode. The hollow globe contains the explosive matter and a common fuse, over which is placed a friction primer. To the primer a lanyard several yards in length is attached, one extremity of which is securely held in the hand of the person using the grenade. The projectile is thrown in any desired direction, and when it reaches the end of its lanyard, the friction-primer is suddenly jerked out igniting the fulminating powder in the fuse, and consequently exploding the grenade.


The collection contains a single specimen of a fire-ball, composed of highly combustible materials, which, when ignited, produce a powerful white light. It takes fire when discharged from the cannon, and is intended to be thrown in the direction of any point where the enemy are supposed to be engaged in throwing up intrenchments at night, in order that their correct position and the number oi troops engaged in building them may be ascertained. The collection also contains a number of Hale's war rockets, which were extensively used in McClellan's Army during the disastrous campaign on the Peninsula.

The model room has been fitted up, and the shells and other projectiles carefully arranged under the supervision of Thomas Taylor, Esq., of the rifleshell department. Every article in the collec-tion is numbered, and Mr. Taylor is at present engaged in compiling a descriptive book to contain the names, distinguishing features, history, etc., of each individual shell or other projectile in the collection. We are informed that similar collections are being made at the Ordnance Department and Navy Yard,

army officers and scientific men interested in the matter.

### LAKIN'S WATER-WHEEL REGULATOR.


Manufacturers who use water power know that it is as unsteady in action as any other.motor, and the quantity admitted to the wheel must be governed by



the duty to be performed at the moment, otherwise irregularities are manifest. This must be done by the wheel itself, automatically. It cannot be done by hand, for no human intelligence could foresee the precise moment when a machine was about to put on or off in the mill.

The apparatus here shown is to be attached to a central vent wheel, and controls the velocity of the same by obstructing or enlarging the issues. It also obviates in a measure, expessive weight and labor on the step, and instead of increasing the strain, dimin-ises it. This end is attained in the following manner:-

The upright shalt, A, of the wheel has a collar, B, on it, with two projecting arms, C. To these the upper end of the governor levers are jointed, and also



the end of a bell crank, D. The other end of the same connects with a coller on a cast-iron sleeve, E, fitting over the main shaft, and the governor levers also connect with it through the medium of a bolt, F. The sleeve, E, connects at the bottom of a regulator valve, G, Fig. 2.

It is easy to see that, as the main shaft revolves, the governor will also, and that an increase or de crease of velocity will act on the balls and cause them to rise or fall, thereby affecting the position of the valve and its openings, H, with reference to the wheel and its issues, I. Any given velocity may be which will undoubtedly prove of immense benefit to obtained for the main wheel by simply rasing the of their receipt.

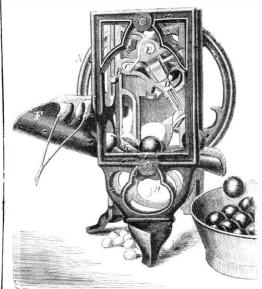
balls in the bell crank, D. The higher the point they are set at the greater velocity will be required in the wheel to raise them yet further.

Below the wheel is a water chamber, J, which has limited issues, as in the pipes, K. Upon this water, the result of leakage through the edges of the wheel and the scroll, the wheel and shaft rest in a measure, or in such a degree that great wear is obviated on the step.

A patent was issued on this governor to T. D. Lakin, on Oct. 13, 1863. This governor is manufac-tured by G. W. Davis & Co., Nashua, N. H., whom address for further information.

#### VAN KANEL'S CHERRY STONER.

This is a little machine designed to remove the pits from cherries that are to be preserved with sugar or dried. It is difficult to give a clear representation of this machine, owing to the nature of the traming, which is so open and light that the working parts become confused with it. In effect the work is done by turning a wheel, A. This has a pin in it which works a slide, B, inside the main frame. This slide rises and falls vertically by the action of the pin in the slot, C, and there is a tork, D, attached to it which receives the same motion; besides that, it ha



a movement on the center, E, very much like that given a paddle in moving a boat.

To stone the cherries they are taken by the stems and laid inside the trough, F, through notches in the edge. A little pull detaches them, and they roll down on to a table, G, which rises and falls alternately and throws one at a time under the tork, D; as it descends it pierces the cherry and pushes the stone out through the bottom, as at H, and by a dexterous flirt, throws the fruit out at one side into a vessel, completely pitted.

Rights for sale. For further information address Joseph Beare, Chester, Ill. Parties in Ohio and vicinity can address Babbitt, Harkness & Co., Nos. 18 and 19 Public Landing, Cincinnati, Ohio.

#### SPECIAL NOTICES.

Samuel Nye Miller, of West Roxbury, Mass., has petitioned for the extension of a patent granted to him on the 29th day of June, 1852, for an improvement in compound anchors.

Parties wishing to oppose the above extension must appear and show cause on the 11th day of June next, at 12 o'clock, M., when the petition will be heard.

Christopher C. Brand, formerly of New London, Conn., but now of Norwich, Conn., has petitioned for the extension of a patent granted to him on the 22d day of June, 1852, for an improvement in bomb lances for killing whales.

Parties wishing to oppose the above extension must appear and show cause on the 4th day of June next. at 12 o'clock, M., when the petition will be heard.

BACK NUMBERS.-New subscribers are informed that the back numbers of the present volume are out of print. Subscriptions are entered from the date

226



C. L. R., of Tenn.- Good dipping acid for cast brass, is sulphuric acid, 1qt.; niter, 1qt.; water, 1qt.; a little muriatic acid may be added or omitted. A lacquer is 95-100ths alcohol 2 gallons; seedlac, 11b.; gum copal, 1 oz.; Eng. saffron, 1 oz.; anatto, 1 oz.

W. Y. G., Ky.—We have read your communication in relation to the safety valve and its proper control or removal from liability of being tampered with by locking it up. In some parts of the country they are now used but that does not prevent explosions. If all the safety valves were taken off we sometimes think it would be a good idea, for then engineers would examine their boilers oftener and depend upon their own brains for safety, not on the mechanical action of a bras disk and a 90-pound ball on the end of a bar four feet long.
G. C., of N. Y.—We are much obliged to you for

- G. C., of N. Y.-We are much obliged to you for writing us such a long letter on gears, but we are sorry to sav it is almost undecipherable. Few compositors could make it out.
- D. A., of Mo.—It seems to be a general law that all metallic surfaces will weld or adhere together if brought in sufficiently close contact in a perfectly pure, bright state. Steel tubes have been welded together coid by drawing them through a die which reduced their size, and the plating of copper with silver by passing sheets of the two metals through rolls, has been extensively practiced. The interposition of any substance, whether fluid or solid, would prevent the welding.
  L. E. B., of N. Y.—A balloon filled with hydrogen gas
- L. E. B., of N. Y.-A balloon filled with hydrogen gas must have a capacity of about 14 cubic feet to lift one pound, and 2,000 feet to lift a man-equal to a tank 10 feet square and 20 fe.t deep.
- T. A. M., of N. Y.—To get the solid contents of a cylinder, multiply the area of its cross section by its length; the area is obtained by multiplying the square of the diameter by 07854. A United States gallon contains 231 cubic inches.
- J. T. E, of Mich.—Kerosene lamp wicks are made of the length which is supposed to be most convenient and acceptable to those who use them. If made longer they would fill the lamp too much.

W. W., of R. I.-To filter water in its passage from one cistern to another, let it pass through porous earthen ware-

- J. C. R., of N. Y.—In the case of two siphons of the same size and having the ends of their longer legs at the same level, the one rising 5 feet above the surface will draw off water faster than the one rising 20 ieet; in consequence of the greater friction of the fluid in its passage through the longer pipe. Im mersing the lower end of the longer leg in water will ust stop the flow.
- W. M. J, of Broom corn is bleached by spreading it ou the grass. It could doubtless be bleached, like other vegetable mustance, with sulphurous acid or chlorine. Hang it in a close cask or chamber and burn sulphur in the chamber, or treat it with bleaching powder.
- H. C R., of Ill. In the common cheap spiral spring scales, the indicator in fact travels over less space in the last pound than in the first, but so little that no compensating arrangement is necessary.
- T. W. P., of N. Y.—A large portion of the heat is carricd out the chimney—the proportion varying very widely in boilers of different construction. A plan for entirely preventing this loss, which has received much attention, is to work the products of combustion through the cylinder—as in Roper's alr enrine.
- S. H. W., of Del.—Many gases will extinguish fires provided the fires are in air-tight rooms where the gas may be kept in contact with them. The idea of using any gas practically for extinguishing fires in the open air is riciculous, as it is manifestly impossible to confine the gas so as to smother the fire Water is absolutely perfect as a material for putting out fires, as it can be easily thrown upon the fire, and by its great absorption of heat it cools the burning body below the temperature at which combustion takes place.
- J. U. R., of Ill.—Water will flow more rapidly through a half inch hole in the bottom of a tub than through a half inch pipe four feet long. The friction of pipes very materially obstructs the flow of water. We know of a man this winter laying down a half inch pipe quarter of a mile long, and he got so little water through it, that he took it up and laid an inch pipe in its place.
- Temperature, of N. Y.—A new work on vapors by Regnault is announced in France. H. M., of C. W.—We advise you to purchase a good
- H. M., of C. W.—We advise you to purchase a good filter already made. Perhaps a fine fiannel at the bottom of your filter would have prevented the passage of the charcoal. Porous earthenware makes an excellent filter.
- A. F., of C. W. and H.B. S., of Wis.—For comments on Danford's boiler, see page 357 of our last volume.

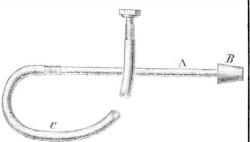
A. O. S., of N. Y.—Iron is coated with silver by the electroplating process. J. P., of Iowa.—Makin's Metallurgy treats of refining

- gold. Apply to Henry Carey Baird, of Philadelphia for it.
   A. P., of Ky.—The specimen is iron pyrites-sulphide
- of iron. A. O. B., of Vt.—The notion that water wheels run faster by night than by day is the result of careless observation; it has been ascertained by accurate measurement that they run no faster.
- J. P., of N. Y.—Certainly, you are right; "I done" is not grammatical; your friend should say, "I did." H. R., Ohio.—There is no current that will hold vul-
- H. R., Ohio.—There is no current that will hold we canized rubber to iron so that will not come off.



Cleaning Boiler Tubes.

MESSRS. EDITORS:--Upon seeing in your issue of the 17th inst., a description of a recently patented "device for cleaning tubes of boilers," I am induced to describe to you, and, by your permission, to your readers, one substantially equivalent—though more simple—which has to my personal knowledge been in regular use in one establishment in this city, for more than two years. In the engraving ,A, is a piece



of one-inch gas pipe some three and one-half feet long. It serves, when grasped with a stout pair of gloves or other protection for the hands, as a handle to direct the nozzle, B, which is simply a conical piece of wood driven on the pipe into the ends of the flues. To A is attached some six feet of heavy rubber hose, C, which terminates in a union coupling, whereby it is readily attached for use to a small branch steam pipe, which is controled by an ordinary globe valve. Further explanation is needless.

I may remark that the boiler to which this is attached has been in constant use, carries eighty pounds steam, has fifty-seven three-inch return tubes fifteen feet long, and burns almost entirely bituminous coal. With this fuel, the tubes of such a boiler, of course, require very frequent cleaning, yet no part of the above-mentioned apparatus has required the slightest repairs during the time named.

The question, "Is the true pitch of a gear an arc of a circle, or the chord of that arc?" may seem to you and your readers to have been worn threadbare. But I have not yet seen the subject approached from the point of view which seems to me the clearest and most conclusive. The original conception of a pair of spur gears is tangibly expressed by two cylinders, rolling in contact, without slipping. And if it were practicable to produce sufficient friction for ordinary purposes, the case would end there, the motion would be perfect, and no one would doubt that their respective diameters must be exactly in inverse proportion to their required velocities of revolution. But simple friction is not sufficient. It is necessary to place a regular series of projections upon the rolling surfaces, and of course to cut corresponding alternate indentations below them. The original surfaces are thus lost, but are represented by imaginary lines called pitch circles. These projections, with the material left between the indentations, become teeth: and when they are so formed as to transmit precisely such a motion as the original cylinders would have done (with the least lateral pressure, and the greatest attainable strength consistent with such a form), the conditions of the case are satisfied, and not otherwise. Now, if we imagine a pair of cylinders, say as 2:1, properly placed in contact, and suppose one-half their width (or face) to be left cylindrical, and teeth to be formed on the remaining half, it seems needless to require any demonstration beyond that of the trained common sense of any intelligent mechanic, that the wheel must have precisely twice as many teeth as the pinion, and that the true pitch is the arc of a circle measured on the original surface of contact (or pitch line), and will subtend precisely twice as great an angle in the pinion as in the wheel.

# CALLIPERS. Worcester, March 19, 1866.

# Large and Small Pulleys.

MESSES. EDITORS:—I notice in your paper a little controversy in regard to the power of different size pulleys. In getting up an improved hoisting machine lately, I made an experiment that may throw a little

light on the subject. I found that when two equal weights were suspended across a pulley, say, for instance, two 50lb weights across a one-foot pulley, it took a certain amount of weight on either side to make either preponderate. If the pulley was doubled in size—made two feet—it would take just one-half the amount that it did before to make one go down.

Now, suppose that you have two pulleys geared together on two parallel shafts; one pulley is ten times the diameter of the other; suppose that two weights are suspended from either pulley to make the balance—one would have to be ten times the weight of the other. Now suppose that one ounce laid on the light weight would cause it to go down, would it not take ten ounces on the heavy weight to make it do the same (supposing that the one ounce is taken off). This, I think, is the correct theory of the matter. But would it not, if the difference was much greater in the weights, take more weight or power on the light weight to make it go down from increased friction on the bearings of the pulley attached to the heavy weight?

GEO. BROWNLEE.

Princeton, Ind., March 15, 1866. [We should think not; as the light weight would be applied to the longer arm of a lever, and could thus overcome more triction.—EDS.

#### Dead Surface on Silver,

MESSES. EDITORS: —Will you please inform me how the very white surface, seen on the inside of silver mugs and goblets. is produced? Will it bear much rubbing, without becoming polished?

#### C. WASHBURN. Bridgewater, March 26, 1866.

[Even what is called pure silver ware is made from silver coin which contains a small proportion of copper. If the ware is heated red hot in contact with the atmosphere, the copper at the surface is oxoxydized, and the oxide may be dissolved in dilute sulphuric acid. The usual method of heating the ware is to place the vessel on a slowly-revolving turntable, and subject it to the action of a flame formed by two currents-one of illuminating gas, and the other of atmospheric air-caused to mingle as they issue from the jet. The current of air is driven through its pipe by a fan, and produces a flaring flame a foot or more in length. After the heating, the vessel is placed in a bath of warm diluted sulphuric acid, which dissolves the little particles of oxide of copper, and leaves the silver surface a pure and beautiful lusterless white. It is easily polished by being rubbed with a tool of steel or bloodstone .-EDS.

#### The Solubility of Salt,

MESSRS EDITORS:—Will you please answer, in your paper, two questions which puzzle me, but which may be very simple. The first is, "Why does salt not dissolve in hot water in larger quantities than in cold ?" All other soluble substances dissolve more readily in warm than in cold water, and the explanation is that in warm water the particles are further apart, owing to the expansion by heat, thus allowing more of the particles of the soluble substances in the interstices. Why does this not apply to salt?

#### F. T. E.

Boston, March 15, 1866.

[We must leave to our correspondent the task of reconciling his explanation with the facts. For our own part, the power of one substance to dissolve another is an unfathomable mystery, for which we have never seen any satisfactory explanation. According to Poggiale, 100 parts of water dissolve 35.52 of salt at 32°, 36.98 at 122°, and 39.61 at 212°; showing salt to be slightly more soluble in hot than in cold water. Sugar, however, is more soluble in cold than in hot alcohol.—EDS.

#### Formation of Anchor Ice.

MESSES. EDITORS:—In reading your valuable paper of 17th ult, lately, my attention was directed particularly to the article "Water freezing at a depth of twenty-five feet" at the water works of Chicago, and the explanation of the cause of the phenomenon and remedy proposed by Professor Douglass, of Michigan University. The Professor may be correct, but I have a case similar in some respects, that I think cannot be explained on the principle of radiation.

I procure the water for my steam mill through lead

mile is a dam, four hundred yards below my feed counter-weight, the plan of vibration was formed therod will invariably stop when it comes to this pipe is a riffle, and at low water my pipe is about to coincide with the line of the connection and retwo feet and a half under water. In January, 1856, the river was very low, and we had a remarkably cold snap that froze the river over nearly solid at the The mill above run by heads part of the time; the ice formed over my pipe twelve inches, and while running my pumps stopped. Upon cutting away the ice, I found the end of the pipe closed with ice in the form of wool or mush ice, and when removed from the end of the plpe, it seemed to be heavier than the water. Along the pipe, on the bottom, ice had formed notwithstanding the water was from twelve to eighteen inches deep. After clearing the ice away, I put on the pumps again but with the same result, and I was in consequence compelled to stop my mill until the weather moderated.

# DAVID MCCURRY.

Ottawa, Putnam Co., Ohio, March 18, 1866. [Water, like other substances, expands when heated, and contracts when cooled; but this law does not hold at all temperatures. The maximum density of water is at 39.2° Fah. (39.85° according to some authorities). It cooled below this temperaiure it expands down to the temperature 32°, when it crystallizes; and in crystallizing it expands about one-ninth of its volume; the specific gravity of ice being 0.923 to 0.950. If water continued to contract by being cooled down to the freezing point, lakes and ponds would be frozen solid to the bottom, but as the greatest density is at 39.2° when it has all been cooled to that temperature the vortical circulation ceases, that at the surface only is cooled to  $32^{\circ}$ , and is frozen, while the principal portion remains at a temperature of  $39.2^{\circ}$ .

In the case cited by our correspondent the whole mass was mingled together by the broken current, and wos thus all cooled down to the freezing point or probably below, as water, like other fluids, does not crystalize when in violent motion. It froze first on the bottom because the water was stiller there, and because crystals of ice, like other crystals, are apt to attach themselves to some solid substance. It would be more likely to freeze upon the lead pipe because lead is a good conductor of heat, and would convey away more rapidly the 140° of latent heat released in the act of crystalization. Anchor ice generally forms, as in this case, either in rapids or at the lower end of rapids, where the water by being tumbled and mingled is all brought to the surface, and, therefore, all cooled as low or lower than the freezing point.

In the case of the Detroit water works this condition does not obtain. It seems to us that that case requires further and more careful observation to unfold its true explanation .- Eps.

#### The Way to Make Magnets,

MESSRS. EDITORS :- Can you give me the process N. H. of making cast iron magnets?

Lowel, Mass., March 19, 1866.

[To make a cast iron magnet, take a smooth bar of cast iron, place the middle of it on the north pole of a magnet, and draw it to the end, repeating the stroke always from the middle to the end, that is rubbing the same way every time. Then place the middle of the bar on the south pole of the magnet and rub it to the opposite end of the bar, repeating as before. Instead of a straight bar you make it in the form of a horse shoe, or in the form of a star with six rays. You may make it of hard steel or cast iron. When made, lay it on the table, spread a smooth sheet of writing paper over it, and sprinkle clean iron flings on the paper. In the case of a star magnet the figures are very curious.-Ebs.

#### Counter-weighting Machinery,

MESSRS. EDITORS :-- I have read with interest an interesting article on counter-weighting machinery in your issue of the 27th inst., and as experiments upon the effects of counterbalancing are somewhat rare, and many erroneous ideas exist about this matter, I have thought best to communicate the result of some experiments in this line made in 1863 upon a scroll saw. The reciprocating parts of the machine weighing from 2 to 6 lbs. were connected by a rod some 15 inches in length to the crank wheel-speed of the machines was from 1,000 to 500 revolutions per minute, with a stroke of from positively downward—even half way round; nay overture could be performed on it.

ciprocating parts. The application of a counterweight equal to the weight of the connection, slides, etc., changed the vibration to a right angle with the line of the connection and slides, while weight equal to one-half the reciprocating parts applied to the crank wheel was found to neutralize one-half the vibration in the line of the connection and communicate it in the other direction, or, in other words, to remedy the matter one half, from which I make the following deductions: The reciprocating parts of steam engines, saw mills, scroll saws, etc., can only be balanced by bodies of equal weight having a coincident movement applied in or nearly in the same plane of movements; the application of an equal weight to the opposite side of the crank wheel, is worse than no counter weight, the "remedy being worse than the complaint," and as a general thing, the vibration is thrown in the direction in which the framing is least able to withstand it a half balance applied opposite the crank pin is the best compromise we can make as a general rule, while in many cases the difficulty may be almost entirely overcome in special machines where the conditions of their arrangement is known to the builder. For instance, a crank shaft with its hearings bolted down upon masonry, can withstand the want of balance in a vertical direction. The same conditions apply to the locomotive driver, the weight of the engine neutralizing the effect, while in floors their strength and capacity to resist the effects of vibration and jar is in a horizontal direction.

By carefully observing these conditions, reciprocating machinery may be driven at a high speed without injary to buildings and inconvenience from jar and vibration communicated to floors.

J. RICHARDS. Columbus, Ohio, March 23, 1866.

The Truth in Regard to Witch Hazel. MESSRS. EDITORS :- It is strange to see with what tenacity mankind are prone to hold on to old superstitions. The most absurd ideas find defenders sometimes in those who profess to be learned. The witch hazel is a case at hand. Your correspondent, "C. M. S." undestakes to enlighten you upon the subject in a kind of a two-fold manner, partly scientific, partly something else. He tells you of the infallible certainty of the rod to turn at the right spot when in the hands of properly constituted operators, which operators are qualified either "electrically magnetically or otherwise," thus insinuating that a common person would not succeed. There is considerable policy in this; for if at any time an operator should fail, the plea could be set up that he was not properly constituted—or in plain English, that he was not a "Water Witch."

But he tries to explain the scientific part of the operation upon the strength of fluid attraction, yet he says that the rod after bending to the earth, [why does it not stop there?] resumes its upright position. A strange attraction indeed, that will attract a thing to the earth and then attracts it away again.

Certainly any one who has ever tried the operation without prejudice, will come to the conclusion at once that it is the position in which the rod is held that causes it to turn. There is a certain point at which not only the rod, but also the muscle of the arms are subjected to the least strain, and this is the point where the rol invariably stops. This point may be found by keeping the elbows close to the sides and holding the rod in such a position that it points directly toward the eyes of the operator. Water witches hold the rod in a perpendicular position, from whence it revolves until it reaches the point; but let them put the rod in this position at first and they may stand till doomsday before it will turn.

This is the point at which your correspondent says the rod has expended its electrical or other force in the vibrations-vibrations caused by the straining of the rod and the twitching of the nerves in an unnatural position.

But let him (perhaps he is not qualified) try it with the rod a few inches below this position-or

pipes, from a large stream. Above my mill one-half 3 to 5 inches. When the mills were run without a let him lie down on his back, and he will find that point—the point where there is naturally the least strain. Nor is hazel the only wood that will do. You may take a hazel or any other kind of a twig, prepared in a certain way or not prepared at allhold it over the Atlantic ocean, the result will ever be the same. Ii you hold it in the proper manner it will turn, if you don't it will not. PROGRESS. Fairfield, Iowa, March 15, 1866.

#### Probable Existence of a Great Cavern Under Lancaster, Pa.

MESSRS. EDITORS .- It is a well settled belief among many of our most intelligent residents, that under neath the city of Lancaster and vicinity their exists a vast cavern. Many facts are recited giving extreme plausibility to this theory, the most important of which may be briefly stated, as follows:---

The city is located within the great limestone belt extending across the south-eastern part of the State, and of all the geological formations limestone the most abounds in caverns, many of which are known to be of vast extent. In sinking wells in certain parts of the city, the bottom crust breaks through before reaching water, and the pump is suspended from above by chains.

There have been several well authenticated cases in the vicinity of the city, of the crust of the earth breaking and engulfing farm animals. In two instances men engaged in plowing, saw their teams disappear beneath the surface and only a funnel-shaped cavity remained to mark the spot.

The carthquake of Sept. 29, as well as several lighter shocks, may be very reasonably accounted for by this theory. Huge masses of rock breaking from the roof of the cavern and falling into the depths beneath may cause such a quaking of the upper crust and dull rumbling noise as that which astonished the inhabitants on that day.

One of the most convincing proofs of the existence of this subterranean cavity is the discovery of an eyeless catfish in the waters of the Conestoga, a stream flowing past the city and supposed to connect with the hidden waters beneath. This fish is entirely destitute of organs of sight, having only small spots in place thereof.

In a celebrated grotto of Italy eyeless fish have been found, and it is interred that the eyeless catfish of the Conestoga must originate in a similar underground locality and escape through the fissures of the rocks. I have endeavored to present as concisely as possible the principal facts bearing on the theory, and leave it for others to elaborate. WALTER SCOTT.

Columbia, Pa. March, 20, 1866.

#### Where the Day Changes,

MESSRS. EDITORS :- Where does a day begin? For instance, to day, March 12th, 12 M., at New York, it is 12 midnight at the point on the other side of the world; and at one o'clock, P. M., at New York, is it one o'clock March 13th or March 12th A. M. there? That is, are they a half a day ahead or behind New York. F. T. E.

Boston, March 15, 1866.

[The reckoning of time has been carried from the civilized nations of Europe in both directions-eastward across the continent of Asia, and westward nearly across the Pacific ocean. At all points east of Greenwich, it is later in the same day, and at all points west it is earlier in the same day. The place of meeting is in the Pacific ocean just off the eastern coast of Asia. It is Sunday on one island at the same time that it is Saturday on another island a short distance to the eastward.-EDS.

THE ORCHESTRION.-This is the name of an automatic instrument brought to this city from Germany and intended to imitate a band of music. The general construction is similar to the organ, with cylinders and tangents to supply the place of the manuals. Trumpets, drums and cymbals predominate, however, in many of the pieces. It was exhibited at the gfeat London exhibition of 1862, and has been till recently the property of the Grand Duke of Baden. It is a most ingenious piece of mechanism, but it is stated would be much improved with larger cylinders, whereby something more than the mere skeleton of an

#### IMPROVEMENTS IN GOLD AND SILVER AMALGA MATING

BY THOMAS BETTY

One of the difficulties met with in the extraction of gold and silver from their matrices by amalgamation is what is known among miners as the sicken ing and flouring of the mercury used for that purpose. In this state the mercury is tarnished on the surface, its amalgamating action is greatly reduced, and when triturated in the amalgamating machines it breaks up into minute particles, which will not again unite, and are carried off with the slimes, so that with many ores the loss of mercury forms a considerable item in the cost of extracting the precious metals. Mr. Crookes, F. R. S., the editor of the Chemical News, has, however, recently made a discovery which promises to obviate this difficulty, and prevent this great loss, and which will make his name as well known among the mining public as it has long been in the scientific world for his chemical researches, and especially for his discovery of thallium. It is, that by the simple addition of a small quantity of the metal sodium, the sickening of mercury is entirely prevented. floured mercury immediately brought together again, and the amalgamating action of ordinary mercury vastly increased. It is tound that a surprisingly small amount or sodium is sufficient to effect the clearing of fouled mercury. It will require a longer series of experiments than there has yet been time to carry out, to determine the smallest effectual proportion, but it has already been proved that one twenty-thousandth part of sodium, added to the mercury, is amply sufficient, so that this discovery has the great advantage of cheapness to recommend it. Sodium may even now be obtained in large quantities for five shillings per pound, and if a demand were to spring up for it, its price would be greatly reduced; but, calculating at the present price of the metal, and using the quantity that experiments have proved to be amply sufficient for any description of ore, the cost is a mere trifle, in comparison with the advantages gained. With the ordinary amalgamating troughs in gold mining, one hundred and twenty pounds of mercury are used to each set of four stamps, reducing four tuns of quartz in twelve hours; and supposing the supply of sodium to be renewed every twelve hours, the cost would be less than one penny per tun of quartz treated, which would certainly be more than covered by the less of mercury prevented, without reference to the greater quantity of gold obtained, in consequence of the improved condition of the mercury.

Mr. Readwin, in a series of experiments at Gwynfyndd and Castell Caru Dochan Gold Mines, in North Wales, has found that when sodium is added in excess, its effect is injurious instead of beneficial. Some sodium having been placed in my hands for trial, by the discoverer of its new use, I have been able to ascertain its effect upon mercury, and also upon the different minerals usually associated with gold in lodes, and the results obtained throw considerable light upon its action, and seem to account both for its beneficial effect in small, and its prejudicial effect in large, quantities. They can, however, only be considered approximate, and more suggestive than decisive, but they are sufficient to show the great value of the use of sodium in the amalgamation of the precious metals, and indicate its probable action. The experiments were made with mercury containing one per cent of sodium.

1. When a little of the sodium amalgam was added to ordinary mercury, the affinity of the latter for gold was greatly increased, so that when pieces of gold were dipped into it they were instantly covered with mercury, although when dipped into mercury to which no sodium had been added, amalgamation was very slow and difficult to obtain.

2. Floured mercury immediately ran together into a single globule on the addition of a little sodium amalgam.

3. When the iron pyrites (bisulphuret of iron), magnetic iron pyrites (sulphuret of iron), or copper pyrites (sulphuret of copper and iron), were triturated with sodium amalgam, the pyrites were decomposed, and on the addition of water, a black precipitate of sulphuret of iron was obtained.

4. Triturated with sodium amalgam: a. Arsenical

formed: b. Galena (sulphuret of lead) was decomposed, and lead amalgam formed; c. Blende (sulphuret of zinc) was decomposed, and zinc amalgam formed; d. Litharge (oxide of lead) and white lead (carbonate of lead) were decomposed, and lead amalgam formed.

From these experiments it appears that sodium amalgam has an energetic action upon both the oxides and sulphurets, reducing both; and as the sickening and flouring of mercury is supposed to be due to the formation of the protoxide and the sulphuret of mercury, its beneficial effect appears to lie in the reduction of these; but if added in excess, it will, after effecting this operation, attack the ores of the baser metals, and with many of them form amalgams. The mercury then becomes loaded with the baser metals, and its action upon silver and gold is greatly reduced. When arsenical pyrites are contained in the ore treated, the arsenic amalgam formed by the action of the excess of sodium floats on the surface of the mercury, and prevents the gold from coming in contact with it. It is thus seen that only sufficient sodium should be added to reduce any mineralized mercury, and to keep it in an efficient state. The quantity added, and the duration of its effect, will vary with different kinds of ore treated, as it is well known that some minerals sicken and flour the mercury much more quickly than others. The whole question of the fouling of mercury when used for amalgamation requires a much more careful chemical examination than it has yet received, and it is a matter of great importance to miners that the altention of so able a chemist as Mr. Crookes has been directed to the subject. Already a discovery of unquestionably great value has been made, which will soon be taken advantage of wherever gold is extracted from its matrix, and we can only hope that the discoverer will participate largely in the profits which will be realized by the use of his discovery.-London Mining Journal.

#### The Earth as Seen from the Moon.

The inhabitants of the moon perceive in their sky gigantic star, constantly immovable at the same hight. To their eyes this globe is twelve times as large as the sun, but it differs from all the stars in being always suspended in the same place over their heads. It presents phases to them as the moon does to us, passing through all the gradations of new and full earth. This star, as we have just said, is the earth we inhabit.

Those who dwell in the center of the lunar disk behold our globe suspended from their zenith, hovering eternally in the midst of the starry skies. Others see it at 70 deg. of elevation, others at 45 deg., as they inhabit spots more or less removed from the center of the visible hemisphere. Those who live near the border of this hemisphere, see our globe on their horizon resting on the mountains. A little further on only half the earth is discernible, and in passing to another hemisphere the view vanishes for ever.

If we except the determination of longitudes, the earth is more beautiful and useful to the moon than the moon is to the earth: and if the Selinites, or inhabitants of the moon, rolling underneath us, interpret the law of final causes with as much partiality as we do, they will have a right apparently superior to our own for regarding creation, the earth included, as especially made for the Selinian race.

The earth is a gigantic globe, sending them thirteen times more light than the full moon transmits to us. It revolves on its axis in twenty-four hours, and during this period exhibits all portions of its surface, being thus more generous than the moon, which always conceals one hemisphere from our view. In consequence of this motion, the Selinite finds himself in an observatory magnificently situated for viewing the terrestrial disk, and his position is preferable to that of the inhabitants of the first four moons of Saturn, who can never see the whole of that planet: and they can see the earth better than we see any planet.

The earth generally presents to them a greenish hue, in consequence of the immense quantity of water by which its surface is covered. of the forests of the new world, and of its plains, and also on account of the tint of its atmosphere. From time to pyrites were decomposed and arsenic amalgam time, however, large gray or yellow spots divide the and kept at a red heat some hours.

sphere. To the east of the terrestrial disk appear the lotty Cordilleras, marked by a long indented line just as we see in the lunar Carpathians, to the west of the Sea of Storms. Opposite this ridge, a shady green spot of great extent unfolds itself for many hours; this is the great ocean. Next comes two gray patches, which look like one elongated; these are the two isles of New Zealand. Then appears the fine continent of Australia, tinted with a thousand colors, and accompanied by New Guinea, Borneo, Java, and the Philippines. At the same time the gray country of Asia is unrolled, and extends to the white steppes of the pole. Africa then comes in view, divided by its milky way of sand. To the north of the great Sahara, appears a little green spot torn in all directions and full of ramifications; this is the Mediterranean; above which those who have good eyesight will discern little, and almost invisible, France (!) Then the dry land will disappear, and the great dark spot of the Atlantic will follow the same revolving course. The Selinites who carlessly contemplate in tranquil nights the green and gray divisions of the earth, will have no idea of the contests in which the distant nationalities are involved.

The earth is a permanent clock to the inhabitants of the moon, and this is not its least utility. By reason of its invariable movements, the fixed points which mark the different longitudes will be the hours on the meridian of the moon. Each country of the globe has its peculiar aspect, and may serve for point of departure.

The phases the earth presents to the moon will, in the same manner, serve as an almanac, and we may believe they form its chief foundation. These phases are complementary to those which the moon presents to us: when it is full moon to us, it is new earth for the Selinites: and when they give us a new moon. we offer them a full earth. No reciprocity can be more perfect and constant.

But the phases of the earth differ essentially from those of the moon, inasmuch as their intensity, not their magnitude, changes perpetually. Thi sphenomenon is very terrestrial, and we may be sure the Selinites have judged us by it long ago. While with them all is calm, identical, constant; with us everything changes. Besides the different luster of different parts of the terrestrial spheres-green continents, blue seas, yellow deserts, white poles, and gray lands-our atmosphere is in perpetual commotion. One day it is covered with clouds, and transmits to the moon a uniform white light; the day after it is of limpid transparency, and allows the solar light to fall upon absorbent green surfaces. All of a sudden it will be varied with flocculent mountains and varied mosaics. Thus the light the Selinites receive from the earth-the light which we call " ashy," and which we only perceive in the moon's early days—varies continually in intensity.

This mobility, this perpetual variation in the aspect of the earth, will have made the Selinites believe that the earth is uninhabited. But on what grounds would they form opinions unfavorable to its habitability? They live on a solid and staple sphere, and can see nothing like it on earth, Can any rational creature live upon that permanent atmospheric layer which covers all the earth? A Selinite who fell into it would be drowned. Can it be on that sheet of green that washes the greater portion of the earth ? Can it be on those clouds that appear and disappear a hundred times a day? And then the earth turns with such velocity, it is subject to so much elemental instability! Moreover, can we belive that its inhabitants are people without weight, preserving, no one knows how, a mean position between the fixed and mobile elements? How can such existences be believed ?-Cosmos.

THE hospital records show the enormous aggregate of 253,000 Union soldiers to have died on battlefields and in hospitals during the war, to suppress the Rebellion. This does not include those who died at their homes of lingering disease contracted in the service.

It has been ascertained that sheet iron may be protected from oxidation by coating it with a thin fused layer of magnetic oxide. For this purpose it is embedded in native oxide of iron in a state of powder,

#### Improved Scroll Saw.

Very many ingenious contrivances for operating scroll saws have been invented, and the work is done by them accurately and speedily.

We illustrate herewith a device for changing the rotary motion of the treadle into a reciprocating movement, applicable to a jig saw, and that by a few parts which work with little friction.

By referring to the engraving it will be seen that the treadle. A. connects to a crank wheel, B. On the haft which carries this wheel there is an arm, C, with rollers fitted to the ends. This arm revolves within a strap or endless belt, D, one end of which is fastened to the frame below and the other attached to the sash, E, of the saw. These are the principal details.

The operation is as follows:-The saw is attached to a lever, F, which works between the upright timbers. G. At the other end of the lever, or part projecting from the fulcrum, there is a piece of wood formed into a spring, or so connected to the bottom of the frame by a cord that the elasticity of the wood answers the purpose mentioned. This always keeps the saw strained tight and brings both parts of the strap, D, together. Now, as the arm, C, revolves, it pushes this belt apart and thereby brings the saw down, the spring before mentioned immediately returning it, or keeping such a strain upon it that the belt is drawn straight again in readiness for another stroke. The action of this machine is very easy and without jerks, which tend to bend and break saws of this kind, especially when working in short curves. It is very easily got at to clean or oil, and is without intricate parts to clog with sawdust or get out of order. Saws of different lengths are easily and quickly strained between the upper lever, F, and the lower bar. H. Between these two there is a vertical brace, I, which fits into shallow notches in each; at the upright timbers there is a rod, J, with holes in it. This rod is let out or taken up to accommodate saws of any length.

The stroke of the saw is also quickly adjusted to suit different kinds of work by altering the length of the belt through the agency of the buckle, and a quick motion can be given by altering the throw of the crank in the wheel, several holes being provided at different distances from the center, to screw the pin in, this causes the treadle to raise more or less, which, in turn, affects the velocity of the whee!.

Patented through the Scientific American Patent Agency on Dec, 26, 1865, by Jos. A. Talpey; for further information address Wm. H.

No. 222 Pearl street New York, where the machine can be seen in operation.

#### Aeronautical Society of Great Britain.

This is a new Society recently formed in England, by the exertions principally of Mr. F. W. Brearey. On the 28th of February a meeting of the council was held at the residence of the Duke of Sutherland. when Mr. Brear read a paper in which he gives this account of the formation of the Society:-

tirely by the direction of the wind, and the well-known

tirely by the direction of the wind, and the well-known fact that different currents are met with at uncertain elevations, and even to the extent of opposite points of the compass. To make our floating machine more useful, it is necessary to invent some plan by which it may ascend and descend without loss of gas or ballast, and so move into those currents which are favorable to the desired course. Those currents may possibly be found more regular than is imagined, and it is only by repeated ascents with that object in view that the truth can be as-certained. No elaborate or expensive machinery will be required for the object advocated, and its success-full achievement will economize the consumption of gas, and save the great weight of ballast otherwise necessary to take up. To aid this object there will naturally follow im-provements in the varnish for balloons, so as to render them impervious to the gas, as also a mode of fasten-ing down the balloon to the ground in a manner least

Pittsburg suburbs, among which are 50 glass factories, 58 oil refineries, 31 rolling mills, 48 iron founderies, 33 machine shops, 12 boiler works, 6 large steel works, 10 brass founderies, 16 potteries, 5 cotton mills, 9 plow works, 10 establishments for heavy forging; also a number of extensive white-lead factories, chemical works, saw, ax, copper and other manufactories of only the great staples of trade, turning out nearly \$100,000,000 in value of her own manufactures-making it the largest manufacturing city of the West.

#### The Foulness of Court Houses.

At a recent meeting of the Manchester Literary

and Philosophical Society, a paper was read by the President, R. Angus Smith, Ph. D., F.R.S., etc., "On Air from off the Atlantic, and from some London Law Courts." The specimens of air collected by Mr. Fryer, when on his way to the West Indies, and those collected in Antigua, are worth remarking, as the first agrees with the figures obtained previously when examining air on the shore and open heaths of Scotland, where the highest average was obtained, and the second agrees with the numbers obtained in more inhabited but not closely inhabited places. Those from a law court are interesting; they are the most deficient in oxygen of any specimens found by me during the day in inhabited places above ground. The first is almost exactly the same as the average found in the currents of galleries in metalliferous mines; that from the lantern is nearly the same as the specimens found close to the shafts of the same mines, meaning of course the average of many specimens. I have not known any mills or workshops so deficient in air. I consider a room bad when it loses 1,000, and workshops very bad when they lose 2,000 of oxygen out of a million parts; here the loss is actually 5,000 less than the parks of London. The circumstance is strange, and I hope unusual. A scientific friend happened to ^all my attention to it and wished me to examine the air. The moisture from the window was collected and there were several ounces obtained, and more might have been easily found. It was perspiration in great part, the smell of it was distinct. It it putrefying, and decolorizes more permananganate now than it did it first.

Mere change of air will not purify a room like this—a current mnst pass through it for a long time until complete oxidation takes place.

#### European Pocket Timekceper, A correspondent sends us a sam-

to ancho to anchor. In the French war balloons a cover was thrown over all and strongly fastened to the ground, so that, in fact, an inclined surface was presented to the force of the wind in every direction. The present plan for lowering a balloon in the air,

TALPEY'S SCROLL SAW.

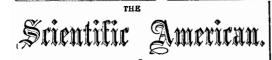
is to open a valve in the top and let out a portion of the gas; while the balloon is made to ascend by throwing overboard some ballast. Mr. Brearey proposes to carry a quantity of liquified gas to supply the place of that which is allowed to escape; he account of the formation of the Society:— Impressed greatly with the belief that, holding moderate views, an aeronautical society would be sup-ported even by those who made all preceding attempts a subject of ridicule, I went down to Birmingham, by the advice of Mr. Glaisher to make certain simple sug-gestions, and at that meeting the nucleus of that Mr. Fairbairn, when asked to join the council, ex-pressed an opinion that the objects of the society were to act. Those suggestions made at Birmingham, he consented to act. Those suggestions were founded simply upon the accomplished results of a machine capable of float-ing in the atmosphere, whose course was guided enalso proposes to raise and lower the balloon by

Hoag & Brother, sole manufacturers, and agents resistant to the wind when it should become necessary | ple of article bearing the above extended title, which is now being extensively advertised and sold for the very low price of \$1. The manufacturers state that the patent was applied for June 29, 1865. No patent has been obtained-nor can a patent be obtainedfor this device, which consists of a piece of pasteboard, upon which is printed a few figures representing a sun dial, to which is also attached a string pendulum. The whole affair could not cost to exceed two cents; and, so far as its utility is concerved, it would be dear at that price. It appears to us to be a small swindle under a high-sounding title.

> According to a return just issued by the Minister of Public Works the total length of railways at work throughout France on the 31st December last was 8,473 miles, against 8,158 miles at the close of 1864.

THE thickness of the film of a soap bubble has INDUSTBIAL ACTIVITY AT PITTSBURG. - There are been ascertained to vary from 1-19,000th to 1-35,000th

# JenEyck. M.



#### MUNN & COMPANY, Editors & Proprietors

PUBLISHED WEEKLY AT NO. 37 PARK ROW (PARK BUILDING), NEW YORK.

O. D. MUNN, S. H. WALES, A. E. BEACH.

**B3**<sup>-</sup> Messrs. Trübner & Co., 60 Paternoster Row. London, are gents for the SCIENTIFIC AMERICAN.

Garsen to the baseline for a baseline of the second secon New York.

OL. XIV., No. 15., [New Series.]. Twenty-first Year

NEW YORK, SATURDAY, APRIL 7, 1866.

#### Contents:

(Illustrations are indicated by an asterisk.

#### SOLID FLOATING ON MOLTEN IRON.

The facts and principles in regard to this matter are few and simple. Iron, like water, in changing from the liquid to the solid state expands. Solid iron floats on molten iron for the simple reason that a cubic foot of solid iron is lighter than a cubic foot of molten iron. The reason why a pattern must be made larger than the desired casting is, that the iron hardens while it is very hot, and then in cooling it shrinks. Careful experiments have shown that ice also contracts by reduction of temperature.

means of cog wheels, of 8,000 turns per secondequal to 480,000 turns per minute.

That spindle, therefore, turned 80 times while an ordinary cotton spindle is turning once ! This is the highest rotary velocity of which we have any account.

#### BOILER EXPLOSIONS ON WESTERN WATERS.

The boiler explosions on the Western waters seem to occur as frequently as ever, but public indignation is aroused only where tubular boilers are the cause.

The inspectors in New Orleans have given public notice that after certain dates they will condemn all boats having tubular boilers, and a recent paragraph in one of our exchanges, stated that a number of engineers in Louisville, Ky., had left the boats because the proprietors persisted in retaining tubular boilers; as if boilers could be taken out and set ashore like trunks.

If such foolish prejudices are allowed to rule, a new generation would seem to be required: not wise after its own conceit, but skilled in the management of modern steam engines and boilers.

Very little attention seems to have been directed to remedying the evils complained of except by the summary action alluded to, but a great deal of useless denunciation is indulged in. Occasionally, how ever, we find men with sensible ideas who think, not unreasonably, there are remedies for all diseases, and that tubular boilers can be as well run on Western rivers as in other parts of the world.

Mr. John Schaffer writes a long letter to a St. Louis paper, setting forth the fact that the boilers on Westera steamboats are very badly designed. He says the steam room is so small and the point at which the steam pipe leaves the boiler so little above the water, that constant priming takes place, and that he has seen the water pass out of the exhaust pipe in a perfect flood.

#### We give his own words:-

We give his own words:-From my own observation, corroborated by the ex-perience ot other engineers of opportunities, the re-cent explosions were caused by a want of water in the boilers, and that the water was in every instance drawn from the boilers without the knowledge of the engi-neer on watch at the time of the explosion. I have seen the water in boilers escape through the cylinder of the engine with such velocity as to have emptied the boilers in two or three minutes, if not checked, and this occurs frequently on our high pressure boats, and in my judgment the failure to detect the escape of water in that way, from the boilers through the engine and out at the escape pipe, has caused the late as well as disasters in former years. The boilers than the

and the symmetric is very not, and then in cooling
 and in my judgment its fully for the estimated it shrinks. Careful experiments have shown that
 it and the age of the engine. The stamptice leading from a dust it he escape pipe, has caused the late as well as dust at the escape pipe, has caused the late as well as dust at the escape pipe, has caused the late as well as dust at the escape pipe, has caused the late as well as dust at the escape pipe, has caused the late as well as dust at the escape pipe, has caused the late as well as dust at the escape pipe, has caused the late as well as dust at the escape pipe, has caused the late as well as dust at the escape pipe, has caused the late as well as dust at the escape pipe, has caused the late as well as dust at the escape pipe. This generally happens when the water is furning to flow out of the boller through the cylinder of the subtances, namely, lead, zinc, thr, resin as dust at proceed that of others; the expands so very little that unless the temperature of the solid will sink in the moltem mass. This condition may be obtained by filing an in or susel with molten lead, and at the temperature of the central lump will be at the same time raised of an hour atter the lead has hardened, placing the ressel over a fire; the lead will, sat the dust are doring in the solicion as well as those the water is at most of the resplain, who was on the upper deci, discovered they had started from the state of subter of a boller through the splane they had started from the state of the stat

as indicated a few minutes before. The escapement was in the chimneys, and could not, of course, be de-tected by the escape pipe. Numerous other instances are cited by Mr. Schaffer, but we have no room for them. Of the gun boats built at St. Louis in 1861, seven of them had to be altered after they got to Cairo. It was found that owing to the construction of the steam drum and pipes, the water went out through the engines and escape pipes.

It seems incredible to us that such things could be and pass unnoticed, but Mr. Schaffer speaks from experience, and therefore knows.

The remedies are plain, and some very good common-sense alterations are recommended. It is not uncommon for boilers to prime. Even our marine boilers do it, especially those in ships which run in both salt and fresh water; but when we find that such a state of things exists we take means to stop it. We open the doors and close the throttle partially, and if we have a variable cut-off, run it down so as to follow short. We put on all the feed so as to lower the temperature in the boiler, but our engineers do not find it necessary to run away from the boat or

the inspectors, to denounce the boilers as dangerous. "Eternal vigilance is the price of liberty." and it is also the price of safety and economy in the use ot steam power.

#### THE PROPER TEMPERATURE FOR CHURNING BUTTER.

For a few weeks past the Farmers' Club has devoted considerable time to the discussion of butter making, and much difference of opinion was elicited in regard to the proper temperature for churning butter.

It has long been known that the churning of butter is simply a mechanical operation, working no chemical change in the constituents of the cream. The butter exists in the milk, forming  $4\frac{1}{2}$  to  $5\frac{1}{2}$  per cent of its weight, but each little globule is inclosed in an exceedingly delicate membrane, which prevents the several globules from adhering together. By the process of churning these membranes are worn or broken, thus allowing the several globules to come together in a single mass. At a temperature below about 60° this union will not take place, while at a few degrees higher temperature the casein of the milk will mingle with the butter, giving the butter a white color and the flavor of cheese. The best butter is obtained at the lowest temperature at which the butter will come, and this is variously stated at from  $55^{\circ}$  to  $66^{\circ}$ . This difference of opinion may result from difference in the samples of milk tried by different observers, or it may be due to the fact that in some cases the temperature was observed before the churning commenced, and then the temperature was raised several degrees by the churning. It was stated in a recent number of the Mechanics' Magazine, that Mr. Rennie raised the temperature of water, by simply churning it, to the boiling point. While engaged in experimenting on the evolution of heat by the agitation of water, he put ten pounds of water into a churn which revolved at the rate of 232 revolutions per minute; the temperature of the water rose to the boiling point, and an egg was boiled hard in it in six minutes.

If the farmers throughout the country would buy thermometers for the purpose, and would always have their cream at  $60^{\circ}$  to  $66^{\circ}$  temperature when they churn it, the average quality of our butter would be very greatly improved, and an immense amount of labor in churning would be saved. Thermometers without cases are most suitable for measuring the temperature of liquids, as they may be easily cleaned after immersion.

#### Great Plan for a Steam Railroad Around New York.

At the last meeting of the Polytechnic Association, Mrs. Wilson read a paper prepared by her husband, Mr. H. B. Wilson, in which elaborate details were given of a plan for a railroad around Manhattan Island, to be sunk in a dry canal 40 feet wide, and deep enough to run the cars beneath bridges at the surface. It was proposed to build the road along the edge of the water, and to have a double track for freight, and another double track for passengers. Mr. Wilson's idea was to have this road in addition to a subterranean road beneath Broadway.

CARELESSNESS is half way between accident and intention.

# The Scientific American.



232

#### ISSUED FROM THE U.S. PATENT OFFICE FOR THE WEEK ENDING MARCH 27, 1866. rted Officially for the Scientific American

for Pamphlets containing the Patent Laws and full particulars of the mode of applying for Letters Patent, specifying size of model required and much other information useful to inventors, may be had gratis by addressing MUNN & CO., Publishers of the SCIENTIFIC AMERICAN, New York.

52,389. — Hinge. — John W. Allen, Newark, N. J.: I claim the construction and arrangement of the notched hinge butt, I, i.tch lever, r, with its knob or handle, u, and the guide or class, t, of the swings leaf when combined and operating as and bot the purpose specified.

107 the purpose specified.
 53,390,—Stopper for Ink Bottles.—Martin Ames, New Ipswich, N. H.:
 I claim the fixed catch, B, connected with the collar, a, in combination with the hd of cap, C, provided with an internal flange, c, having a hole. di nit, or any other equivalent means for the catch, B, to emage with, and also provided with a pressurestopper, C, catch do creap being connected with the collar, a, by a hing<sup>2</sup>, b, arranged with a spring, j, to admit of a lateral movement or adjustment of the lid or cap, substantially as and for the purpose set forth.

53,391.-Door Spring.-B. F. Barker, San Francisco

g slotted so us to torin a barner herein set forth.
 edges, substantially in the manner herein set forth.
 53,393.—Head Block for Saw Mills.—D. C. Baughman, Fort Seneca, Ohio:
 I claim the application to the shaft, D. of a ratchet gage wheel, K. having upon its circumference two sets of teeth varying in number, in combination with the lever, G. and reversible pawl, j, substantially as described.

substantiating as deserved. 53,394.—Fence Gate.—Julius S. Benedict, Bedford, Ohio: I claim the strip, B<sup>3</sup>, hinge or center pin, E, and roller, b, in com-bination with the gate when arranged in the manner and for the purposes set forth.

53,395.—Filter.—Benjamin Best, Dayton, Ohio: I claim the combination of the sand box, D, and filtering box, C, provided with sponge tubes, a and c, with the vessels, A and B, substantially as described.

substantially as described. 53.305.—Valve for Pumps.—Henry P. M. Birkinbine, Philadelphia, Pa.: First, I claim the valves and valve seats of a pump so constructed as to form a water cushion, substantially in the manner and for the purpose set forth. Second The combination of the double-faced valve, F P, with the raive, G, havin, cups for forming a water cushion, the whole being constructed and arranged substantially as and for the purposes set forth.

valve, 0, introduced and arranged substantially as and for the purposes set forth.
Third, The arrangement of the valve, G, seats, F, stoms, H H, IP, and 50sc, I, all constructed and combined, substantially as and for the purpose set torth.
53,397...-Protracting Bevel...W. W. Branch Jr., Madison, Ohio:
I claim t e combination of the purpose herein specified.
53,393...-Hand Loom...-James L. Branson, Cincinnati, Ohio

53,393.—Hand Loom.—James L. Branson, Cincinnati, Ohio. First, I claim the combination of sleeve, H. provided with the inclines or errors on its end, ratchet wheel, i, pinion, G, and wheel, C, provided with the pawl, h, arranged to operate as and for the purpore set forth. Second. The sleeve, H, provided with the cams on its end as de-scribed, in combination with the sliding rod, K, and cam, I, arranged to operate substantially as here is shown and described. Tanged to move layerally on the shatt, C, in combination with the readles, k, whereby one cam is made to operate all the treadles, and for the cam, as and for the purpose set forth. Fourth I claim the combination and arrangement of slaft, n, Proutil with the grank, C, and wheel, b, with a shatt, d, provided with the wheels b' and e, when arranged to operate in connection with wheel, f, on the shaft, C, as shown and described for the pur-pose of enabling the attendant to stand facing ber work. 53,390.—Stean Generator.—Geo. B. Brayton, Boston,

53.399.-Steam Generator.-Geo. B. Bravton, Boston

 $M_{385}$ : Mass: I chim a steam generating apparatus composed of compartments constructed and arranged substantially as described. And f also claim the use of a vessel for the generation of steam made with openings, a a, and partitions surrounding the same, substantially as described for the purpose specified.

substantially as described for the purpose specified.
 substantially as described for the purpose specified.
 substantially as described for the purpose specified.
 substantially as described for the purpose specified.
 substantially as described for the purpose specified.
 substantially as described for the purpose specified.
 substantially as described for the purpose specified.
 substantially as described for the purpose specified.
 substantially as described for the purpose specified.
 substantially as described for the purpose specified.
 substantially as described for the purpose specified.
 substantially as herein specified.
 substantially as herein and arrangement of the specified for the specified for

53,401.—Machine for Ironing Hats.--William Best Newark, N. J.:

3.401.—Machine for froming frame, D, carrying the Newark, N. J.: I claim, First, The vertically sliding frame, D, carrying the moothing irons, EFG, the said smoothing froms having a sliding novement with regard to the said frame and being arranged with reference to a rotary hat block, substantially as herein set forth or the purpose specified. Second The many sleed smoothing irons arranged in relation with a rotaring hat block, substantially as set forth or the purpose modified

with

With a rotating has block, aussumers, as set of the specified Third. The inverted conical or taper blocks, H, acting upon the bars, n', and siding blocks, n, to spread apart the smoothnue roat sub-function as set forth. Fourch, The siding blocks, n, and the bars, n', arranged with reference to the partitions, m', with ther oblong vertical holes in such u way as to allow the smoothing irons a limited rocking omint substantially as herein set forth for the purpose specifie

Fifth, The arrangement of the staples, v', and slide, v, for securing the hat block upon the table, substantially as herein set forth. Sixth, The catch, b, belt slipper, d'', and table. B, arranged with reference to each other and to the hat block and smoothing irons, substantially as set forth for the purpose specified. Seventh, The claume compose of two halves, q, slidir in the base, t, and operated by a screw, U, when provided with a fange, m3, and used in connection with a rotating table and suitable smoothing irons, substantially as herein set forth for the purpose specified.

smoothing from, substantially as herein set forth for the purpose specified. Eighth, The annular plate, m4, placed upon the flange, m3 of the clamp underneath the hat brim, when used in connection with sultable smoothing irons, substantially as herein set forth for the purpose specified Ninth, The clliptical plate or guide. S3, secured upon the hat block and utiding the iron, F, when smoothing the underside of the brim, substantially as herein set 'orth. Tenth, The horizontal bars, m, adjustable in the lower ends of vertical bars, m', arranged in relation to smoothing irons, sub-stantially as herein set forth for the purpose specified. Eleventh, The arrangement of the luting cloth on the end of an elastic bar or spring attached to the same shaft as one of the smoothing irons, substantially as set forth for the purpose specified.

smoothing irons, substantially as set forth for the purpose specified.
53,402.—Wooden Pin Machine,—Nelson W. Brewer, Williamsport, Pa.:
I clam, First, in combination with the stationary cutters, the vertically reciprocating block carrier for cutting off the pins from the wood and holding them ready for being pointed, substantially as herein described.
I else claim in combination with the stationary cutters and re-ciprocating pointing tools, the traveling followers, for forcing the purpose described.
I also claim in combination with the stationary cutters, and re-ciprocating pointing tools, the traveling followers, for forcing the described.
I also claim in combination with the stationary cutters, and re-ciprocating block carrier and followers, the vibraing guide board, which is moved aside by the followers are withdrawn to receive the finished pins and carry them out of the machine, substantially as described.

53,403.-Wick Trimmer.-William B. Brooks, Boston

Mass.:

Mass.: I claim the combination of the frame, a b, lever, c g, spring, o, and snife, h, when said knife is attached directly to the lever and all arranged to operate as and for the purposes herein specified.

all arranged to operate as and for the purposes herein specified. 53,404.—Burner for Gas Stoves.—T. H. Brymer, New York City.: I claim the box. B, perforated at its sides as 'shown at b, and pro-vided with the vertical tubes, C. in combination with the button or deflector, D, air opening, a\* in the top of the box. B, and the tube, A, with cr without the perforated disk. G, all arranged substan-tally as and for the purpose herein set forth. 53.405.-Lathe Chuck.-James A. Bunce, East Berlin.

COND.: • I claim the combination of the sliding bars, C. with the jaws, B heath, D. and stock, A, substantially in the manner as and for he purpose described.

53,400

the purpose described. 53,406.—Ventilator for Hats.—Benajah J. Burnett, Mount Vernon, N. Y.: I claim, First. A hat provided with a ventilator consisting of the series of air deflecting and conducting passages, a'g, arranged with efference to each other, and projecting outwardly from and havard-purpose specified. Second, The ventilator consisting of plates, a m h, and flanges d' o', united by a screw c, whereby they are secured in the hat, sub-tantially as herein specified.

stantially as herein specified. 53,407.—Method of Treating Cholera.—Alexander Col-lins Campbell, Mount Morris, N. Y.: I claim, First, The preventive medicine composed of the several ingredients, and in substantially the proportions as described, un-der the head of the first part of my method of treatment. Second, I claim the same compound with the addition of lauda-num, tincture of cavenne pepper, and peppeine, in substantially the proportions described, as a remedy fin the duartheeal stages of cholera, asset forth. Third, I also claim the external application, composed of un-nal remedies above named, in the diarrhoeal stage of cholera, as described., John in iterations compared in the timer for the stages of cholera.

guentum hydratgyrum and iodine, in computation what the inter-nal remedies above named, in the diarrhoal stage of cholera, as described. Fourth, I claim injecting oxygen gas into the tissues of the body, through perforations made in the skin, for the purpose of vitalizing the sub-oxydized blood in the capillary vessels and small argeries and veing and producing warmth of the surface, **Brith**, I claim mjecting oxygen gas info the tissues of the body in combination with the injection of artificial serum into the veins, for restoring the fluidity to the blood, and a iteralizing it in the small or set of the purposes set forth. Sixth, I claim as a whole, the within described method of treating cholera, substantially as set forth.

53,408.—-Cultivator.—-James Canfield, Wa Icwa, and Charles Hess, Lyons, Iowa.: Washington

Icwa, and Charles Hess, Lyons, Iowa.: First, We claim the combination and arrangement of the inner beams, Fr the slotted hangers, H H, plyoted to the cross bar, C, and the reglating bar, I operating as and for the purposes specified. Second, We claim the combination and arrangement of the plow beams, E F, the hangers, G H, the levers, L L, cross bar, C, chains, a b, arranged and operating as and for the purposes described 53,409.—Harvester.—J. M. Canfielu, A. T. Still and E. P. Wheeler, Lawrence, Kansas. We claim the arrangement of the grain receptacle, D, the handle, E, and standard, F, when constructed and operated substantially as and for the purposes specified and shown.

as and for the purposes specified and shown. 53,410.—Balance Valve for Steam Engines.—John W. Carhart, Troy, N. Y.: I claim, First, The recess, i, in their end of the plug valve, A, con-structed and operating substantially as and for the purpose de-scribed. Second, The arrangement of the screw, m, yoke, n, set screw, r, and cross bar, q, with the plug valve, A, and shell, B, constructed and operating substantially as and for the purpose set forth.

and operating substantially as and for the purpose set form. 53,411.—Water Drawer.—H. P. Castle, Ashtabula, Ohio: I claim the clamp, E, provided with an arm, H, and lug, I, in combination with the shaft, B, and forked crank, constructed and arranged as and for the purpose set forth.

53,412,—Window Blind.—L. W. Chase, Galion, Ohio: I claim the arrangement of the handle, 1 single strip, G, and crank arms, h, in combination with the slats, b, and tenons, c operating in the manner and for the purpose herein specified. I also claim the combination of the larCh, in, and strip, g, in the manner and for the purpose herein specified.

Salation of the purpose herein specified.
Salation - Apparatus for Crimping Hair.—H. Christian, New York City:
I claim a crimping apparatus adapted for use in connection with not water as a medium of supplying heat to the surface or surface brought into contact with the hair, substantially as hereinbefore set forth. -Skate.—Hiram Clark, Jordan, N. Y.: 53.414.

53,414.—DRAUG.—III all CharA, Ortan, A. I. I claim the post, p. having a stud, d, at the top to enter the foo plate, B, and an opening at the bottom in combination with diagona brace bars, b, which are secured to the foot plate by screw or other wise, substantially as and for the purpose set forth.

wise, substantially as and not the purpose set forth. 53,415.—Floor Attachment for Furniture.—Harrison Cole, Cincinnati, Ohio: I claim the furniture floor fastening, consisting of the dove-tailed t-nons, CC, and rockets, EE, having one or more binding or locking tongues, P, substantially as herein set forth.

53,416.—Straw Cutter.—Munson Cole, Colebrook, Conn. I claim the V, or concave bottom of the receiving box and my method of arranging the operating parts of the straw cutting machine, as herein set forth.

machine, as herein set forth.
53,417.—Apparatus for Receiving and Delivering Mail Bags.—John J. Cooper, Olmsted Ohio.:
First, I claum the arms, A', pivoted to the frame, A, in combination with the catch. B', and spring, c'', in the manner and for the purpose substantially as set forth.
second, The arms, A', and hanger, C, in combination with the spring, c and b, substantially as and for the purpose described. within specification. 53,438.—Evaporator.—L. R. Gleason.—Dundee, N. Y.: First, I claim the channeling of tables, which allows of using broad tables. Second, The use of faucets to feed the brine upon the first table, and to reg late the feeding according to the condition of the tmosphere. Third, The depending points in combination with projecting

© 1866 SCIENTIFIC AMERICAN, INC.

53,418.—Fence.—Elias Cozad, East Cleveland, Ohio: I claim the arrangement of wires or rods. C, with the spiral turns. B', in combination with the pots,  $\Lambda$ , slots, a, and keys, c, in the manner and for the purpose set forth. 53.419.

3,410.—Carriage Curtain Fastener.—Elmer Crawford and James H. Birch, Burlington, N: J.: We claim the binding of the eyelets of cariage window curtain-y means of metallic plates river to together. held fast to the traine by hooking on revolving knob screws applied to and in combination with carriage window curtains, in the manner and for the purpose above set forth, using, to obtain the said effect. any metal, as brass, ilver, galvanized iron, or any vuitable material substantially equiv-ulent or which will produce the intended effect.

3,420.—Instrument for Measuring Distances.—John J. Daly, New Orleans, La.: I claim the arrangement of the scale, A, index, B, thumb screw, , and clamp screw, E, in combination with the rod, F, and eye 53,420.-

e. G.

piece, G. 53,421.—Boiler for Culinary Purposes.—F. W. Dembois, East Saginaw. Mich.: I claim the combination with any vessel suitable for containing liquid to be boiled, of a cover, B, consisting of the parts substan-tially as herein described.

53,422.—Adjuster for Evaporators.—J. A. DeTar, Lanes-field, Kansas: I claim the frame, or its equivalent, with an adjusting screw de-pending therefrom and attached to the end of the rocker pan, sub-stantially as and for the purpose described.

stantinity as and for the purpose described.
53,423.—Roller Temple for Looms.—Warren W. Dutcher, Milford, Mass.:
I claim my improved application or arrangement of the headed spindle and its fastening screw, with reference to the cap extension and the s andards E, for supporting the cap. C. the spindle under such application being screw ed into one, and being free to move lengthwise in the other of such april to the cap and such as the cap. The spindle on the text and spindle to and such as the cap and screw is in the act of being set up, the whole being so that there may be no such force exerted by the spindle on the extension of the cap and log.
53, 424. Cape Place

with the trough. 53,424.—Gang Plow.—John H. Eckert, Lebanon, Ill.: First. I claim the arrangement of the plow beams, B E, lever, M, adjustable bars, G<sup>\*</sup>, adjustable guide, 1f, rod, F, screw rods, G (; in combunation with the s andards, J, rods, K, sockets, f, plows, J, avd braces, L, constructed and operating in the manner and for the purpose herein specified. Second. The combination of the lever, N, cross bar, o, notched plate, p. and frame, C, constructed and arranged to operate in the manner and for the purpose herein specified.

T. Baker, Huntington, Ohio: I claim the arrangement of the braces, C C', and D' D', in combi-nation with the adjustic pivoted legs, A B, straps, c, and elastic holder, D, constructed in the manner and for the purpose substan-tially as set forth.

53,426.-Telegraph Insulator.-Alfred B. Ely, Newton,

53,426.—Telegraph Insuration. Mass.: I claim the rubber belt and disk, attached to the shank, in com-bination with the pin hook, when constructed and arranged sub-stantially as described. I also claim as articles of manufacture the rubber belt chambered pin hooks as described. Technology.—A. B. Ely, Newton,

53,427.-Telegraph Insulators.-A. B. Ely, Newton,

I claim as an article of manufacture, the rubber screw covered on hook with rubber disk attached, as described,

pln hook with rubber disk attached, as described, 53,428.—Cravat.—Otto Ernst, New York City. Anto-dated March 23, 1866: First. I claim a sheet metal frame for a cravat, formed with an opening or openings for attaching the bow at the front portion and retaining it in place, as specified. Second, I claim a loop or fastening on the inside of the sheet metal iname of the cravat at the front part thereof, to connect the same to the shift collar, as specified. Third, I chaim forming the sheet metal for the cravat frame with a curved edge at the part which comes below the chin, as and for the purpose specified.

for the purpose specified. Fourth, I claim a cravat frame enameled, or coated with a color to imitate a woren fabric on those portions of the frame that are visible when in use, as set forth.

are visible when in use, as set forth. 53,429.—Egg Beater.—Henry D. Felthouse and John H. Felthouse, Philadelphia, Pa.: I claim constructing a series of beaters, c. substantially as de-scribed, and combining them with a closed vessel, A. so that the eggs shall be curup, shaking the vessel back and forth, the apparatus being constructed and operating substantially in the manner here-inbefore described and for the purposes specified.

53,430.-Telegraph Cable.-Samuel T. Field, St. Louis,

Mo.: First, Iclaim an elastic cable cord, A, conducting medium or wirst, C, substantially as described and for the purposes set forth. Second, The elastic cable composed of parts, A and B, combined with the non-conducting and yielding cover, D.

with the non-conducting and yielding cover, D. 53,431.—Artificial Fuel.—Randall Fish, Washington, D. C: I claim a composition of matter for use as a fuel, compounded and prepared substruitally in the manner set forth, from the in-gredients named or their equivalents.

streaments named of their equivalents. 53,432.—Churn.—D. A. Fiske, Delavan, Wis.: I claum a churn dash crovided with hinged or jointed flaps when the same are hung as shown, so as to have an inclined position when closed against the frame of the dash, and one flap having a reverse inclined position to that of the other, substantially as and for the purpose set forth. I also claim the chamber, H, applied to the under side of the lid or cover of the churn, substantially as and for the purpose set forth.

53,433.—Scraper and Knife and Fork Cleaner.—Nathan-iel W. Foye, Cambridge, Mass.: I claim the with a pribed implement, consisting a spec-having one or more flexible edges, combined with a knife and fork cleaner, operating substantially as described.

53,431.—Balance Beam for Boring Oil Wells.—John Bodine Frazier and Homer Wickes, Conneantville, Pa.:

Pa.: We claim the weight box, E F, with the straps. G, key, H. and rollers, I and 2, in combination with the beam, B C, constructed as described, and for the purposes set forth. 53,435.—Amalgamator.—Henry A. Gaston, Austin, Ne-rode.

described, and for the purposes set total 53,435.—Amalgamator.—Henry A. Gaston, Austin, Ne-vada: First, I claim the rotating scraw, C. operating within a cylinder or case. D. situated within the amalgamating pan, B, substantially as berein described for the purpose specified. Second, The inclined partitions n, arranged between the case, D, and the amalgamating pan, B, and with reference to the openings, S, substantiall; as berein set forth for the purpose specified. Scalad. Whistlinea. A wing the filthson Riverfalls, and

S, substantiall, as herein set forth for the purpose specified. 53,436.—Whifiltree.—Arrington Gibson, Riverfalls, and William M. Newcomb, Cliitton, Wis.: We claim the bands, P, with the lips, C, bent lever, D, in combi-nation with the pin. H, spring, f, or its equivalent rod, K, and strap. N, constructed substantially as and for the purpose specified

strap. N, constructed substantially as and for the purpose specified 53,437.—Crate for Carrying Fruit.—William Gilbert, Catskill, N. Y.: I claim the combination of front, rear, end, and bottom frames, formed and arranged as described with a solid or frame work top or lid, to form crates, jor the holding and carrying of fruits or vecetables or similar articles, in the manner as set forth in the within specification.

ends of tables for directing the drip from one table to another rrectly. Fourth, The movable pins or their equivalent for the purpos erfied.

53,433.—Garden Roller for Destroying Insects.—Har-man Gray, Sugar Creek, Wis.: I claum the guide wheel. A', scraper, B, and ridged roller, C, all constructed and arranged to operate substantially as described.

Spirated and arranged to operate substantially as described. 53,410.—Furnace for Treating Auriferous Ores.—Amos E. Griffiths, Philadelphia, Pa. First, Iclaim the arrangement of a cupola immediately over a water cistern for the treatment of metal bearing minerals, substan-tially as set forth. Second, In combination with a cupola, C, and chimney, F, I claim the reversed pipe, D2 and suction fan. E, substantially as set forth.

forth. Ihrd, I claim passing the fumes from heated metallic ores or mineral bearing metals, over wet blankets or other oorous substan-ces, for the purpose of condensing such fumes and depositing the metals such and them. Fourth, I claim the a rangement of the chimney, F, pipe, G branch pipes, G1G2 G3 G4, with the sluice boxes, L and H, substan-tially as set forth.

53, 441.—Rack and Stove Shelf.—John Gulliford, Gir-ard, Pa.:

and the rack frame, II, brackets, B F, in combination with the es, H F, and pipe,  $\Lambda$ , arranged as and for the purpose substan as set forth.

53,442.—Valve Gear for Steam Hammers.—Hugh Ham-ilton, Newburgh, N. Y.: I claim the arrangement of levers, L and N, in combination with luck, K, and ram, a, for one, and with rod, u, lever, W, and the slide valve for the other lever, which enables the blacksmith to work single acting and double acting steam hammers in the easies possible manner, as described.

53,443.—Gang Plow.—A. Hammond, Jacksonville, III.: I chim, First, Providing for adjusting the two supporting wheels, A and T, simultaneously, by means of a rack and screw, or their required to the support of the second screw, and the second of the scool, Connecting the landside wheel, F, to a spring or  $\mathbf{y}_{ic,it}$ , ing rever, dissustantially addescribed. Think, Core thus support appointing wheel, J, to a spring or court, Froviding for adjusting the spring, v, of the lever, H, substantially as described.

In the five of a side of the set of the rear supporting wheels, F. J. to oscillating segments, substantially as described.

53,444.—Process of Reducing Refractory Gold, Silver, and Copper Ores.—Charles W. Harvey, Bufialo, N. Y.: I chan the reduction of refractory gold, silver, and copper ores, in common blast furnaces to the degree of obtaining pages or hare of white metil therefrom, by combining and smelting therewith either the carboxate of lime, soda, murate of soda, or other alkall or skig, substantially as described. Delatt With the second state of the second state of the second state of the second state of soda.

53,415.—Cultivator.—Paul Hildreth, Beloit, Wis.: I claim the adjustable cultivator bars. F F, the bed pieces, H H, the adjustable brackets, w w, the morable gages, e e, and the scra-pers, q q when constructed substantially as herein set forth and described, for the purposes specified.

53,446.—Cultivator.—Charles Holman, Cameron, Ill.: I.laim the buttons, H' IP, secured to the upper ends of the rods, G G, in combination with the bar, J, provided with the recesses, h h and the sprinzs, g, on the rods, G, all arranged substantially as and for the purpose specified.

53,447.—Cotton Picker.—George A. Howe, Brooklyn, N. Y.:

I claim the arrangement of stripper fans in respect to the shaft ou which they revolve, as tangents thereto, substantially as de scribed.

53,448.-Centrifugal Machine.-Harvey Hunt, Oska

loosa, lowa: I claim the construction of a centrifugal sugar separating screen with a conical floor or deflector, substantially as and for the pur pose set forth.

pose set forth. 53,449.— Flyer for Spinning Machinery.—Charles Hyde, North Chelmsford, Mass.: I claim as my invention the combination of the projection, B, socketed at the ends, with the flyer, A, and the wire or guard. C, applied so as to extend either above or below, or both above and below the projection, as specified. I also claim the socke ed projection as made with a groove, f, going either wholly or partially around it, substantially as and for the purpose hereinbefore set forth.

53,450.-Harvester Rake.-J. Herva Jones, Rockford 111.

III.: I claim, First, The combination of the turning and oscillating rate post, with the cam groove located upon the grain side of the main frame, when constructed, arranged and operating substanti-sity in the manner described for the purposes set forth. Eccond, The combination of the platform, the divider, and the wing board with the rake, substantially as and for the purpose described. wing

described. Third, The arrangement of the platform, the driving shaft, and the rake, substantially for the purpose set forth. Fourth, The combination of the driving shaft, the swiveling socket, the can groove, and the rake, when arranged for joint operation, substantially as describ d. Fith, The combination of a rake-post with a swiveling socket and a sliding fulcrum, substantially as and for the purpose de-scribed.

soc⊾ operat Fifth 1 a The combination of the driving shaft, the swiveling and the hemispherical cam groove, arranged and operating

sourcer, sup the nemispherical cam groove, arranged and operating as described. Seventh, The combination of the rake nost, fulcrum pin, and guide socket, as and for the purpose described. Eighth, Uniting the rake rost and arm when located as described at an acute angle, substantially as described for the purpose set forth.

-Portable Tank for Oil, Etc.-Joel F. Keeler, 53,451

53,401.—Fortable famile for one become of the factors, Pittsburg, Pa.: I claim, First, The hatchway, h. in combination with the steam pipe, d. or their equivalents, in the construction and use of por-talle tanks. Second, The hollow cover, f, constructed ard used substantially in the manner and for the purpose described.

In the manner and for the parper under the manner and for the parper of the manner and for the parper of the manner and for the parper of the manner and for the manner and the main set of the manner and the main substantially as described. Second, The fance plates, H h h, and I i i, or their equivalents, in combination with the clampe, D E, as set forth. 53,453.-Sawing Machine.-Joseph Kunz, Bay City,

Mich.: MICH.: claim the arrangement of the saw, c, adjustable pivoted to the regiog weighted frame, g, which vibrates upon pivots in the sup-ong frame, m n, substantially as described and represented. I cla

53, 154, — Match Compound.—Louis Lanszweert, San Francisco, Cal: I claim the within-described match compound made of the ingre-dients above set forth, free from phosphorus and sulphur, substan-tially as specified.

uany as specified.
53,455.—Paper Shirt Bosom.—Charles M. Lee, Spring-field, Mass.
I claim the button hole strip or loop, e, when attached to the upper edge of the bosom by the continuous ornamental stitching upon the outer edges of the imitation plaits, substantially as and for the purpose set forth.

purpose set forth.
53,456.—Heating Shade for Gas Burners and Lamps.— Augustus H. Lochman, York, Pa.: I elaim the combination of a fixed or adjustable heater, B, with a gas or lamp dhyde, A, substantially as described.
I also claim the construction of the both heater, B B a C, sub fantially as and for the p rpose set forth.

53,457.-Sulkey Plow.-Samuel M. Lockwood, Chicago, ۱ii •

Ill.: I claim the arrangement substantially as described of the part, P, or is equivalent in construction with the pole, A, and the clamp, D, or its equivalent, substantially as above described, by means of which a change of direction is obtained, substantially as set forth. Second, The srangement of the braces, R and R, in manner sub-stantially as set forth with the corn plows or their equivalent, so that the same can be pointed as one may desire, in order to plow leeper or otherwise, as one may wish. Third, The method of raising and 1.wering the plows by the ar-rangement of the levers, J sud J', in c-nnection with the scat, R, and G, running from cross bar to cross bar, as above described, the cross bar, C, with the arke, L, substantially as described, the closs with the shaks m and M. substantially as described, the cross bar, C, with the arke, L, substantially as set forth, and the cross place. H, or its equivalent, thothat in the arman the substantialy as set forth, in connection plows in any and all of the ways substantially as set forth, in combination with a frame work with wheels, and constructed substantially as set orth.

53,458,—Wind Mill,—Philipp Loffler, Milwaukee, Wis.: I claim the guide rod. a, having the stop pins, o.o. and operated by the lever arm, i. constructed and operated as described and ar-ranged in relation to the arms and paddles.substantially asset forth ranged in relation to the arms and paddles.substantially as set forth 53,459.—Corn Planter.—David and D. F. Luse, Spring Mill, Pa.: First, We claim the bail, L. provided with the attaching and ad-justing flanch, t, and angle adjusting rod, M, for mounting the drill tooth upon, substantially as and for the purposes herein speci-fiel. Second, We also claim the double share and double mold board furrow clearing plow, N, in combination with the drill tooth, I, sub-stantially as and for the purposes herein set forth.

stantiany as and forthe purposes herein set forth. 53,460.—Composition for Core Powder.—William B. Lupton, Pittsburg, Pa.: I ciaim a compound made of the ingredients herein specified, to be used in combination with sand in the process of forming sand cores, as set forth.

53,461.—Collapsible Fleat for Boats.—J. MacDonough, New York City: I claim the combination and arrangement of the collapsible cover-ing, F. hoops, A.A. guard rope. C, and valve, D G, constructed and operating in the manner as hereindescribed. Second, I claim the combination of the adjustable reversible brackets, m, studs, a, and floats, F, arranged anu operating as herein described. Third, I claim the combination of the collapsible floats. F, hoops, a, guard rope, C, vaive box, D G, adjustable mackets, m, studs, as string pieces, B B, constructed and arranged relatively to each other and the boat, p, in the manner and for the purpose herein specified.

other and the boat, p, in the manufacture of the species. Fourth, f claim the string piece, B B, in combination with the hoops, A A, and flexible covering, F F, substantially in the manner and for the purpose specified.

and for the purpose specified. 53,462.—Men's Collars.—D. Mackay, U. S. Army: I claim a cemented covering adapted for application to the frame of a collar or analogous article of wearing apparel, substantially as set forth. 53,463.—Centrifugal Machine.—Alexander Mackey, New York City, and Eberhardt Miller, Williams-burg, N. Y.: First, We claim the inner cylinder, m, applied to the main cylin-der of a centrifugal machine, substantially as set forth for the pur-pose specified. Second. The drawler platform of a collar of the context of the drawler of a centrifugal machine.

Second, The circular platform, S, and lld, R, arranged with refer nee to the partition, m, substantially as set forth for the purpos

specified. 53,664.- Machine for Raking and Loading Hay.-W. L. Mayfield, Ashley, Ill.: I claim the manner of giving the up and down motion to the teeth of the rake, II, to wit: by means of the pendent rod, 1. notched piv-oted plates, K', the projection, o, and pin, p, all arranged sub-stantially as set forth.

53,465.-Manufacture of Dressing Rolls.-Charles Mc-

Burney, Roxbury, Mass.: I-olaim the covering of metal rolls with a senti-elastic vulcanized rabber compound for dresser rolls and for similar purposes, as set

forth. Talso claim as a new article of manufacture, rolls for dressing varn and other like purposes, composed of a metal shaft (r roll sovered with a semi-classic vulcanized compound having the prop-rities requisite to operate as hereinbefore set forth. 53,466. -Planing Machine.-Wm. B. McIver, Worcester,

mass.: First, I claim the combination with the feed rolls of a planing ma-chine or machine for working lumber of the bevel gearing. F V H U, and sliding shaft, G, substantially as and for the purposes de-scribed. , and the string set of the string and lowering the top leed roll, substantially as herein de

scribed. Third, Surporting the gear end of the feed roll, and the upper end of the vertical shaft, in the same stand or braring piece, substan-tially in the manner and for the purposes stated. Fourth, Supporting the upper end of the vertical shaft as de-scribed, in combination with giving its lower end play, as and for the purposesset forth.

The purposesset torun. 53,467.—Pump.—Jacob Michel, Rochester, N. Y.: I claim the combination and a rangement of the valve seat, D, made to adjust lower or higher to give greater or less play to the valve, the valve, E, provided with the flanger. I and water-packing grooves, m m, and the piston rim. C, made in a single piece, the whole operating substantially as and for the purposes here in set forth. 53,468.—Table Napkin.—Albert L. Munson, New Haven

Conn.: st. I claim a paper and cloth napkin, substantially as de First,

Second, A paper and cloth napkin when embossed or printed or erforated, substantially as described.

periorated, substituting as described. 53,469.—Steam Water Elevator.—David Myers and L. H. Noble, Chicago, Ill.: First, We claim the combination of the reservoir, A, the induction and eduction pipes, C and D, and steam pipe, E, provided with the valves, c b a, respectively arranged and operating substantially as and for the purpose specified. Second, We claim in combination with said reservoir, A, and pipes, C D E, thesh ft, G and J, and lever, I, for the purposes described.

453,470.—Hay Loader.—Oliver F. Nanny, Mamarkaten, N, X.: Iclaim the tubular post, B, with its rings, E E, in combination with the crane, D, the hay fork, G, and bifurcated spring catch, P, for the purposes described.

-Button.-Frederick I. Palmer, Springfield, 53,471.— Mass

Mass.: claim the combination of the stud, B, notched as described, with e spring, C, and the other parts of the button, substantially as rein set forth, I cla

53,472.—Fastening for Garments.—Frederick Ingersoll

Palmer, Springfield, Mass.: I claim the attachment of fasetning composed of the springs and the pin or studs, substantially as herein shown and described. 53,473.—Combined Pistol and Pocket Knife.—A. J. Pca-

vey, South Montville, Maine.: First, I claim so harging the barrel of a pistol within the casing rhandle of a pocket knife that its breech end can swing out of it r into the same, substantially as described and for the purpose speci-

ed. Second, The combination of the hook end or a m, G, of the pistol arrel with the spring catch, F, of the breech piece, O, of the knife andle arranged, together and operating as and for the purpose de-

scribed 53,474 ed. 74.—Seat Desk for Schools.—Isaac Newton Pierce, Philadelphia, Pa.: aim the application of a crane movement by which a chair

© 1866 SCIENTIFIC AMERICAN, INC

I cl

may be attached to its own desk and yet have a free movement, as substantially set forth.

53,475.—Beehive.—T. W. Pierce, Minneapolis, Minn.: I claim a beehive constructed of corn cobs, substantially as shown

233

53,476.—Manufacture of Sheet Iron.—Charles H. Per-kins, Providence, R. I.: I clam preparing plates of sheet iron, whether for receiving a coating of zuc or other metal preparatory for pollshing and color-ing in mitation of Russia iron, by the application of the decarbon-izing process, substantially as described.

53,477.—Box for Propagating Plants and Vines.—F. L. Perry, Canandaigua, N. Y.: I claim a box for the propagation of plants or cuttings, construct-ed with movable or detachable sides and partitions, substantially in the manner herein set forth.

53,478.—Pole and Thill for Carriages, Etc.—John G. Perry, Kingston, R. I.: First, I claim the convertible pole and thills, k k, in combination with the adjustable cross plates, a b, constructed as herein described and or the purpose set forth. Second I claim in combination with the foregoing the use of the projections, i, i, to connect the pole and thills to the machines and carriages, substantially as herein described.

53,479,—Railroad Rail.—D. C. Pierce, Clayton, N. Y.: I claim the combination of the upper or cap rail with lateral fances, thein erposed elastic material and the lower continuous bearing rail supported upon the road bed either immediately or by intervening chairs or sleepers.

53,480,—Hub or Speel for Curtain Rollers.—Frederick Pilling, Washington, D. C.: I claim a cup or hub for the rollers of window shades, cur: ains, or other similar purposes cast in one piece, and comprising within it-self a fannes, pui ey, journal and screwfor securing it to the roller, substantially as described.

substantially as described.
Substantially as described.
S3.481.—Apparatus for Carbureting Air.—E. A. Pond and M. S. Richardson, Rutland, Vt.:
First, We claim the improved gas machine substantially as herein described, the same consisting of one or more colls of iples so com-bined with a fluid vessel and air-forcing apparatus that the said coll or collsshall be constantly supplied with fluid by the action of the blast and hydrostatic pressure, and acontinuous circuation o. fluid maintained therein as set forth.
Second, The arrangement of the coll in relation to the fluid reser-vor so that the airshall be discharged from the col above the level of the fluid in the reservor, substantially as herein shown and de-scribed.

f the fluid in the reservoir, substantially as herein shown and de-cribed. Thir, The arrangement of the air supply pipes relatively to the oil and the fluid reservoir, substantially as herein shown and de-cribed, so that the current of air shall be impelled upwardly and long the tubular coil, as set forth. Fourth, The method herein described of combining tho air supply ipe with Yaporizing coil by inserting the contract ed end of the for-ner into the larger tube of the latter for operation as an injector, ubstantially as set forth. Fifth, The employment in connection with a communicating pipe r coil createsion under the hottom of the fluid, of a stoper of bam-oo or other rorous material, as and for the purposes set iorth. Sixch, The use in combination with a fluid vessel and a coil of a erforated diaphragm or dome for returning the fluid ejected from be coil in gray-like form to the reservoir, and thus fill the gas coi-ceting chamber with hydrocarbon vapor, as set forth.

lecting chamber with hydrocarbon vapor, as set forth.
53,482.—Gas Apparatus.—E. A. Pond and M. S. Richardson, Rutland, Vt.:
First, We claim in combination with an apparatus for charging atmospheric air with the vapor of hydro-carbon fluid, the method of utilizin steam from available sources, substantially as is herein described for forcing tue air through hydro-carbon liquid or vapor. Sucond, The construction of the air pipe with branches, and providing the same with stop cocks so as to supply the vaporizer with hot or cold air at pleasure substantially as set forth. Third, Generating illuminating gas by means of an apparatus consisting of the combination with a vaporizer of an air pump drive same subcances, substantially as herein described.

53,483.—-Gaiter Shoe.—-Amaziah M. Preble, Lynn

Mass.: T claim the fly as made with the clastic gore swranged in it, as described. I also claim the combination and arrangement of the ply and its buttons with the instep opening, or the same and its lacing and lacing holes, the whole being substantially as hereinbefore de-scribed. 53.484.—Churn Attachment.—William M. Pyle, Greensburgh, Ind.: I claim the combination with the gearing, J K. crank. p. crank vheel, L. frame, g. h, and dasher shaft, for the detachable supple-near ary lid or cover, C. hooks, D, and pins, e, substantially as and or the purpose specified.

33,485.—Boring Machine.—Emmett Quinn, Washing-ton, D. C.:

toin D. C... I claim the employment in a machine for boring wooden tubes of the or more pipes conveying water to the catters, whereby the chips add by the cutters are discharged from the machine by the force the water when constructed and operating substantially as de-ribed.

S3,486.—Tool for Turning Wood.—Emmett Quinn, Washington, D. C.: I ciaim a hollow cutter stock and its cutter, when constructed as described, in combination with a hollow tube supporting said cut-ter stock, and a discharge pipe, arranged to operate substantially as described and for the purposes set forth.

escribed and for the purposes set forth. 3,487.—Churn.—L. B. Randall, West Glover, Vt.: I claim hinging or pivoting the frame or upright, D, which sup-orts the greating for operating the churn in such a manner that it abso claim the rack, L. in combination with the bar, K, and loged upright, D, substantially as specified.

33,488, — Urinal. — Andrew Rankin, New York City: I claim a urinal in which a deodorizing agent is applied around an eduction tube arranged in relation to the vessel, as herein shown and described.

53,489.-Mop Wringer.-Foster Rhines, Watertown,

53,489.—Mop Wringer.—Foster Rhines, Watertown, N. Y.:
I claim the combination of the roller, C. with fixed bearings, the roller, D. applied to the arms, b b, of the treadle, C. the spring or springs, E. and the pail, A, substantially as described.
53,400.—Metallic Cartridge for Loose Ammunition.— W. H. Risley, Berlin, Conn.:
I claim the cylinder, A. male substantially as described, with a fixed partition to divide it into a shot or ball and a powder cham ber, being of a diameter about equal to the bore of the gun with which it is to be used so that the wad can be used to shut the cham. bers, and with means for removing t e wad at pleasure, substan-tially as described.
53,401. Elow Point Currer W. Soledon and Theorem.

tially as described. 53,491.—Plow Point.—Cyrus W. Saladee and Thomas Simpson, Newark, Ohlo: First. We claim imbedding the point, Al, in the top surface of the share, B, in the manner and for the purpose substantially as shown and described. Second, We claim the stud. Cl. figure 3, or its equivalent, in com-bination with the point, A Al, indentation, F, and slot, H, as and for the purpose substantially as set forth. Third, We claim the beveld lips, E, of the point, A, figure 3, in combination with the corresponding lies, E, figure 2, substantially as and for the purpose shown and described. Fourth, We claim the short wedge, D, figure 3, in combination with the short wedge, D, figure 3, in combination with the short wedge, D, Scott Aurora III.

States and the states of the s

53,487.-

53.488.

-Steam, Generator.-Henry C. Sergeant, New 53493.—Steam, Generator.—Henry C. Sergeant, New York City: I claim, firs', A tube with a partition in it, when so arranged that the fire will operate with the greatest intensity on one side of the tube, so as to cause a circulation of the water in opposite directions in the tube.

234

In the tube. Second I claim the combination and arrangement of the above described tubes with the inclined water leg and plate for holding the outer ends of tubes in position, substantially as shown and de-scribed.

scribed.
53,494.—Soda-water Apparatus.—Charles C. Sheldrake and Joseph Bready, Philadelphia, Pa.: We claim the cup or concave-shaped bottom, B, as constructed and applied in combination with the fountain, A, substantially in the manner and for the purpose as merein set forth.
The application of the cup or bottom plate, B, in its connection with the fountain by means of the screw threads, a, substantially in the manner and for the purpose as herein set forth.

53,495.-Slate Frame.-Francis Shenton, Statington

PA.: I claim a slate frame when constructed with a miterjoint, tong nd groove and secret dowel pin, substantially as described. -Milling Tool.-John T. Smith, Middletown 53,496.

Conn: I claim a cutter or milling tool made in two parts of irreg lat shape, substantially such as herein described, so that by interpos ing disks of paper or other suitable material the cutting face o the tool can be adjusted for slots or grooves of different width.

53,497.—Cooking Stove.—James Spear, Philadelphia, Pa Antedated Jan. 10, 1866 : First, I claim the application of an inclined sieve when applied within the limits of a stove or range, as shown and described. Second, I claim the sieve, B, the doors, D, the hearth plate, A, the partition plate, G, and frame, L, arranged and combined substan-tially as described. tition plate, G

bination with the partition parts of the second sec 53.498.—Condenser.—James F. Spence, Williamsburgh

N. Y: I claim the pipe or pipes, D, which connect with the exhaust pipe a steamboat engine, in combination with the paddle wheel or heels, B, substantially as and for the purpose described. I claim

wheels, B, substantially as and for the purpose described. 53,499.—Foot Press.—N. C. Stiles, West Meriden, Conn.: First, I claim the segmental cams, G H, in combination with the working lever, F, punch, E, and foot lever, I, constructed and oper-ating substantially as and for the purpose set forth. Second, Providing the segmental cams with cogs on the sides of their working faces, substantially as and for the purpose described, Third, The arrangement of clutches, K, or other equivalent de-vices, In combination with the cams, G H, lever, F, and punch, E, constructed and operating substantially as and for the purpose set forth.

forth, 53,500.—Milk Shelf.—D. B. Sturdevant, W. C. Parsons, and Freeland Wheeler, Clifton Springs, N. Y.: We claim the combined construction and arrangement of the se-ries of independently revolving skeleton shelves, D f, fiction roll-ers, K K, and portable frame, A B, the whole admitting a free cir-culation of alr and operating substantially as and for the purpose herein set forth.

Inerein set forth.
53,501.—Priming Cartridge.—Thomas L. Sturtevant Boston, Mass.:
I claim a percussion cap plunger or discharger as made with a cap entrance stopper, b, and with a cap carrier, a, arranged and de-signed to operate the trewith, as and for the purposes set forth.
T also claim the combination of the shoulder, n, arranged at the charger, for the purpose set forth.
25,509. Machine for Charlen and the shoulder of the stopper with the said stopper, b, applied to the cap dis-charger, for the purpose set forth.

53,502.—Machine for Cleaning Grain, Etc.—E. Sweet-land, South Bend, Ind.: I claim the arrangement of the radial and inclined wings, D and J; case, A, in combination with the shaft, B', crank, C, and screw, D', in the manner and for the purpose set forth.

53,503.—Attachment for Cooking Stoves.—Joseph A. Talpey, Somerville, Mass.:
 I claim the cooking stove attachment herein described, arranged in the place of the pipe elbow, as and for the purpose set forth.
 53,504.—Apparatus for Carbureting Air.—Wm. Thomp-son, Cleveland, Ohio :

Soly - Applatations for Carlottering inter- their interpretations for Carlottering intervention of the cylinder, D, pipes, c. and cylinder, D, in combination with the cylinder, C, pipe, S, chamber, p, and pipe, u, arranged in the manner and for the purpose described. Second, The foat, P', crank, J, rod. k, and lever, r, in combination with the rod. V, valve, I, and pipe, I, arranged in the manner and for the purpose set forth. Third, The radiating petiorated pipes, I, and avalander, f, and opening, o, in combination with the pipe, I, and cylinder, A. arranged and for the purpose set forth. Fourth, The arrangement of the perforated cylindrical chambers, E F, and spaces or straining chambers, z, in combination with the pipe, Fars, a s, shaft, e, and cylinder, A, operating in the manner and for the purpose set forth. The arrangement of the purpose set forth. Fifth, The purplying box, N, in combination with the cylinder, A, and its internat devices, and to the purpose set forth.

53,505.—Water Elevator.—John Tilley, West Troy, N. Y.: I claim, first, The arrangement of the slide or slides, b b, guide or guides, d d, linkor links, c, combined door and spout or doors and spouts, B C a, and valved bucket or buckets, E E, all constructed and operating substantially in the manner and for the purpose de-ametry.

scribed. Second, The arrangement of the valved buckets, combined door and spoul, and the slide, b. substantially as described. Third, The construction of the windless, G, ot two sections, m n, in combination with provision for keying the section to its shart, substantially as described.

53,506.—Lamp.—Charles N. Tyler, Buffalo, N. Y.: 1 claim, first, The wick, W X, as shown in figures 2 and 3, substant stantially as and for the purposes set forth. Second, The divided wick, substantially as and for the purpose

set fort Third The wick supporter, c, substantially as and for the pu

hird, ine wick supporter, c, in combination with a wick tub ourth, The wick supporter, c, in combination with a wick tub ger than the wick, substantially as, and for the purpose se

Forth. The wick tube, C, as shown in fig. 4, substantially as and for the purpose set forth. Sixth, The wick tube, G, as shown in figure 5, substantially as and for the purposes set forth. Seventh, The grooved wick tube, as shown in figure 7, or its equiv-alent, substantially as and for the purposes set forth. Eight, The wick tube used with the loose wick, when providefi with opening, o, as in figure 9, substantially as and for the purposes set forth.

with opening, o, as in figure 9, substantially as and for the purposes set forth. Floth, The closed vapor chamber, G, in combination with the wick, W X, substantially as and for the purposes set forth. Tenth, The cap, D, in combination with wick, W X, substantially as and for the purposes set forth. Eleventh, The cap, D, as shown in figure 6, substantially as and for the purposes set forth. Tweifth, The cap, D, as shown in figure 6, substantially as and for the purposes set forth. Thirt enth, The cap, D, as shown in figure 13, substantially as and for the purposes set forth. Fourteenth, The vap, D, with openings, o, as shown in figure 13, substantially as and for the purposes set forth.

53,507.—Iron Railway Sleeper.—Franz Vester, Newark, N. J.: I clam the herein described iron railroad tie, constructed in the manner substantially as set forth, as a new article of manufacture.

53,508.-Crimping Boots.-O: J. Warren, New York

3,508.—Offinipping 20002. City: First, I claim the lining of the bar, o, with india-rubber, Q, when he same is made to serve the office of a holder, and is used in con-he same is made to serve the office of a holder, and is used in con-hection with a form, P, applied to the rubber through the medium

of a yoke, N, or its equivalent, substantially as [and for the purpose herein set forth. Second, The nut, K, on the screen, k, of shaft, B, connected with the yoke, N, through the medium of the collar, N, for the purpose of allowing the yoke to be turned independently of the nut, for the purpose specified. Third, The sleeve, F, on shaft, B, provided with a projection, i, in combination with the notched hub, G, collar, H, and spring, I, sub-stantially as and for the purpose set forth. Fourth, The coupling by which the shaft, B, is attached to the bench, the same being composed of a plate, C, secured to the bench by a screw. D, and provided with a socket, a, to receive a punile, b, of a fork, G, which is secured to the sleeve, F, by pivots, e, when exid coupling thus constructed, is used in connection with the boot crimping apparatus attached to shaft, B, and for the purpose speci-fied.

09.—Water Meter.—Charles Weed, Boston, Mass. assignor to himself and J. S. Shailer, of Roxbury, Mass.: 53.509.-Water Meter.-

Mass.: I claim the arrangement of the primary and auxiliary cylinders and valves by which the main piston driven by the pressure of the water opera tes the valve of the auxiliary cylinders, and brings it into position to cause the pressure of water to operate, alternarely, the pistons of the auxiliary cylinders which, in turn, operate the valve of the main cylinder, substantially as described.

53,510.—Last.—William Wells, South Danvers, Mass.: I claim the two-part last herein described, divided horizontally near its lower surface and otherwise adapted for use in the manner and for the purposes specified.

53,511.-Dish-washing Machine.-Jonathan Wheeler

53,512.—Churn.—James White, Cleveland, Ohio : I claim the tubes, h h, dasher, F, and case, A, in combination with the pendulum, C, gearing, D e, and layers, d, substantially as and for the purpose set forth 53.513

3,513.—Truss.— Lewis B. White, Moscow, N. Y. Ante-dated Sept. 27, 1865 : I claim the two pivot bearings. o o, arranged at an angle to the and of the bow, in relation to the bow and pad lever, substantially as and for the purposes herein specified.

and for the purposes herein specified. 53,514.—Feeding Device for Sewing Machines.—John Williams, Troy, N. Y.: First. I claim attaching to the feed-point or part of a serving ma-chine which carries the feeding surface, an adjustable removable steel plate, or its equivalent, to receive the wear from the action of the part of the machine which raises it, substantially as above set

10 th Second, I also claim attaching to the feed bar of a sewing machine an adjustable removable steel plate, or its equivalent, to receive the wear from the parts of a sewing machine which acts against it, sub-stantially as described.

stantially as described. 53,515.—Machine for Swaging Sheet Metal Spouts.—S. F. Woodworth, Iowa Falls, Iowa: First, I claimthe arrangement of said dies, B C, in a standard, A, so constructed as to at the square holes usually formed in a tin-smith's work bench. Second, The dies, B C, in connection with the lever, D, provided with the arm, f, and eccentric projection, e, isubstantially as set forth.

forth. Third. The gages, b, in connection with the dies, B C, and lever, D, for the purpose specified. Fourth, Having the upper surface of the die, B, in an inclined po-sition to facilitate the adjustment of the blanks thereon, as set forth.

53,516.-Dairy House.-Silas D. Yerkes, Downington.

53,510.—Dairy House.—States 2. Locate presence of the second presence of the s

Seco others forih.

forth.
53,518.—Machine for Ironing Hats.—William Best and Mahlon S. Drake (assignor to William Best), New-ark, N. J.:
First, We claim controlling the movements of the smoothing iron, in the manner described. by means of guides, ss, and latches, vv, arranged substantially as berein set forth.
Second, The pulley, f, with its crank wheel, r, the pitman, i, vi-brating arm. u, and pawl, z, arranged with reference to each other and with the ratchet wheel, x, spur wheels, g and d, and table, A, substantially as herein set forth, for the purpose specified.
53,519.—Bed Bottom—Colvin M Brown (casignore to

substantially as herein set forth, for the purpose specified. 53,519-Bed Bottom.-Calvin M. Brown (assignor to David B. Turnbull), Aurora, Ill.: First, I claim the combination of the wedge shaped block, D, the elastic strap, E, and the slats, G, arranged and operating substan-tially as and for the purpose; specified. Second, I claim securing the elastic strap, E, to the wedge shaped block, D, by passing the elastic strap, E, to the wedge shaped block, D, by passing the strap through the mortise in said block, in the manner shown and described.

53,520.—Clasp for Pocket-books.—J. Warren Brown and Eliakim Rice (assignors to J. Warren Brown), New York Comp.

New York City: claim the lid, and nicks, c, in combination with the swivel ton, b, and slotted plats, c, constructed and operating, substan-ly as and for the purpose set forth.

Junity as all 1 or the purpose set forth. 53,521.—Churn.—James E Casey (assignor to himself and Richard Lambert), Courtland Village, N. Y.: I claim a device for communicating a reciprocating rotary mo-tion to a supplementary dasher of a churn, substantially in the manner and for the purpose set forth. 53.521

53,522.—-Breech-loading Fire-arms.—-Francis Clark, Auburn, Mass., assignor to himself and Thomas H. Dodge, Worcester, Mass.: First, Iclaim making block D, in two parts, substantially as set forth.

forth. Second, Making the circular part, D', open as at h, as and for the purpose set forth. Third, The combination of the parts, E and F, substantially as set forth, whereby end, c, projects past the end of F, and prevents any joint in the block where it comes in contact with the rear of the cartridge

any joint cartridge 53.523.

artriage. 3,523.—Water-proof Soles.—John W. Coburn (assignor to Oliver F. Case), New Haven, Conn.: I claim coating the inside of the sole for boots and shoes with ubber or any of its allied gums, when prepared and united substan-ially in the manner and for the purpose herein set forth.

53,524.—Trammel for Ellipses.—Charles Crow (assignor to himself and James Hollingsworth), Onargo, Ill.: I claim the making of five or more holes in the elliptical trammel sweep and graduating the same as above described, for the purpose of striking ellipses of different relative diameters, as set for h.

of striking ellipses of different relative diameters, as set forth. 35,525.—Cultivator and Seeding Machine.—Charles Denton, Pekin III., assignor to himself, Samuel E. Barber, Samuel F.Hawley, Decatur, III.: First, I claim the plow frame consisting of the two objue bars, cc. connected together as shown and co-nected to the bars, D. D. of the main frame by means of the joints, b, for the purpose of raising the plows out of the ground when desired. Second, The pivoted draft pole, O, in combination with the plupose specified.

urpose specified. Third, The main frame consisting of the bar, C, with slide ba

© 1866 SCIENTIFIC AMERICAN, INC.

**D** D, attached when used in combination with the plow frame com posed of the oblique bars, c c, and all arranged substantially as de

process of the conque pars, c c, and all arranged substantially as de sorlbed.
53,526.—Knob Latch.—Henry H. Elwell (assignor to the Norwalk Lock Company), Norwalk, Conn.: First, I claum the connecting of the slide latch. D, with the arm, a', of the lever, B, by means of the recess, c, and rocket, d, of said arm and the curcular end, e, of the slide latch and the notches or the precesses, g a, in the top and bottom edges of the same, substantially as above and decribed.
Second, In combination with the connection above specified, the pins, i, on the slide latch and the slide, E, substantially as and for mith the pins, i, and the slide, E, substantially as and for the purpose specified. Third, The cylindrical collar, k, on the side latch in combination with the pins, i, and the slide, E, substantially as and for the purpose set forth.
53, 527. Thread Tonston for the slide is the slide.

53,527.—Thread Tension for Sewing Machines.—Pltt Evens, Jr., Cincinnati, Ohio, assignor to to the Florence Sewing Machine Company, Florence,

Маяя

MASS.: I claim making and regulating tension in sewing machines by giving the thread a sigzag direction in its turns around the tension wheel, substantially as and for the purpose described.

wheel, substantially as and for the purpose described.
53,528.—Condenser.—J. H. Fairchild, Highgate, Vermont, assignor to himself and Andrew Parker, Cleveland, Ohio:
First, I claim the basin, A, and perforated condensing pipe, F, in combination with the water pipe, H, and vapor pipe, E, as and for the purpose set forth.
Second, I claim the receiver. B, pipe, H, and pipe or spout, G, in combination with the pipe, F, and basin. A, as described.
Third, I claim the employment of a current of cold water, introduced through the pipe, C, as as to condense the vapor passing through the pipe, F, into oil in the receiver, B, as specified.
Second.—Monuferation of Table Outlary..., I W Correl.

53,529.—Manufactue of Table Cutlery.—J. W. Gar(l- for (assignor to the Lampson Goodnow Manufac- turing Company), Shelburne Falls, Mass.:
 I claim the combination of the pronged bolster and blade, forged a one piece, with a solid handle, all constructed in the manner erein represented and described.

berein represented and described.
53,530.—Knitting Machine.—Joseph Goodman (assignor to himself and Richard W. Reynolds), Pawtucket, R. I.:
First, I claim the combination of a set of stationary needles, n, having a triple motion, a rising and falling, an oscillating and a transversely-sliding motion, substantially as and for the purpose set forth.

'ansversely-shalling motion, substantially as and for the purpose is forth. Second, The transversely sliding carriage, K, in combination with le guide bar, t, adjustable rod, d', lever, f', and ratchet wheel, k, onstructed and operating substantially as and for the purpose de-without

but constructed and operating substantially as and for the purpose set soribed. Third, The carriage, K. and guide bar, t, in combination with the oscillating lever, I, and adjustable standard, q. substantially as and for the purpose set forth. Fourth, The carriage, K. and guide bar, t, in combination with the slotted levers, v, and cams, a' a', constructed and operating substantially as and for the purpose described. Fifth, the double fanged cams, o', worm wheel, n', and serrated wheel, k', on combination with the pawl, J, levers, f', and carriage, set forth.

wheel, k', in communator with the stantiality as and for the pury set forth. Sixth, The rock shaft, i, with levers, 1 h, in combination with standard, q. and carriage, K, and with the spring pawl, g, ra wheel, f, and feed rollers, F, constructed and operating substant as and for the purpose described. Bolts — Chas. Hall

wheel, f, and feed rollers, F, constructed and operating substantially as and for the purpose described,
53,531.—Machine for , Making Bolts.—Chas. Hall and Emil Hubner, New York City, assignors by mesne assignments of Chas. Hall and J. D. Van Voorhis:
First, We claim the combination of the preparing dies and finishing die with the tubular die and carriage, substantially as set forth. Second, The combination of the subject matter of the first part of the invention with the carriage substantially as set forth. Third, The combination of the subject matter of the first part of dies are occrated substantially as set forth. Third, The combination of the subject matter of the first part of the invention, with the carriage of the machine, and with the carriage stantially as set forth.
Third, The combination of the subject matter of the first part of the invention, and the carriage at rest while the bolt blank is suc cessured to have be acted upon by the several dies, substantially as set forth.
Fourth, The combination of the subject matter of the first part of the invention, and the carriage at rest while the bolt blank is suc cessured to hold the carriage at rest while the bolt blank is suc cessure to noid the carriage the the tor my invention with the movable gage of the tubular die and with a cam by whose action the subject as a substantially as set forth.
Fifth, The combination of the subject matter of the first part of the invention, and the carriage at rest while the bolt blank is suc cessure at the substantial of the subject matter of the subject as a substantially as set forth.
Fifth, The combination of the subject matter of the subject as the substantial the substantial die as a substantial was set forth.
Fifth, The combination of the subject matter of the first part of the invention, and the carriage at rest while the bolt blank is success.
substantially as set forth.
Fifth, The combination of the first part of my invont

gage is caused to expert the bott bank, substantially as described.
53,532.—Pump Valve.—A. M. Hansen (assignor to William Higby), Stockton, Cal.:
I claim a pump valve constructed in such a manner and so arranged relatively to its seat that the liquid shall be allowed to discharge both at the center and around the periphery of the valve, substantially as and for the purpose set for h.
Second, I claim the plate. Gromed with the channels, 7 89 101: and 2, adapted to communicate respectively with the chambers, 1 23 4, 5 and 6, and so arranged that all may be Cosed or opened to the external air by the adjustment of the valve, K, or an equivalent clossing device.

The first of the adjustment of the value chamber, A, I claim the de-ing device. Third, In combination with the value chamber, A, I claim the de-achable place, B, formed with the channels, B'B', as and for the urpose specified.

purpose specinea.
53,533.—Invalid' Bedstead.—Warren S. Hill (assignor to C. S. Baker, Manchester), N. H.:
I claim the combination of the rack, c. segment, D, cog-wheel. E, shaft, G, wheels, H, jointedarm, K, and fee; A', constructed and ar ranged relatively to each other, and operating in the manner and for the purpose herein specified.

ranged relatively to each other, and operating in the manner and for the purpose herein aspecified.
53,534.—Cleansing Animal Charcoal.—Gustavus A. Jasper (assignor to The Union Sugar Refinery), Charlestown, Mass.:
I claim the new or improved process substantially as hereinbefore described, for treating charcoal, either after or before use in a filter for the dense of a saccharine or other liquid, the same consisting in boiling the charcoal in an acid solution and washing it, the while being essentially as specified.
53,535.—Tweer.—Robert D. Kincaid (assignor to himself and Hall & Speer), Pittsburgh, Pa.:
First, I claim in combination with a water box or reservoir, and a blastor airpipe passing through it, the sleeve jacket or pipe surrounding sold air pipe and open to and communicating with the water how for the water, and for allowing for a receitation of the water, sub-stantially as a propose described.
Second, I also claim in combination with an air passing through the sub-stantially as and for the purpose described.
Second, I also claim in combination with an air passing through the water box for the burged with a fan blower, both or either to be used, substantially as described.
Sa,536.—Drill-feed for Artesian Wells.—Thomas J. Love-

either to be used, substantially as described.
53,536.—Drill-feed for Artesian Wells.—Thomas J. Lovc-groove (assignor to himself and Henry Baldwin, Jr.), Philadelphia, Pa.:
First, Iclaim feeding the drill-rope from the bull-wheel over the end of the walking beam through a series or system of pulleys, sub-stantially in the manner described.
Second, I also claim the combination with the bull-wheel and the pulley, H, on top of the derrick of the pulleys, IJK, or their equiv-alet substantially as and for the purposes set forth.

aler substantially as and for the purposesset forth.
53,537.—Spring Punch,—John Lyle (assignor to himself and C. H. Allen), Newark, N. J.:
I claim the combination of the double spring. D, with the arms, A and B, of the punch, and with the thumb catch, E, substantially as described and f. r the purpose set forth.
Second, The combination of the thumb catch, E, with the spring, D, the arm, A, and the revolving cylinder, F, substantially as described and for the purpose set forth.
Third, The combination of the revolving cylinder, F, with the arm, A, and the revolving cylinder, F, substantially as described and for the purpose set forth.
Fourth, The construction of the arm, a, and its combination with the arm, B, substantially as described, and for the purpose set forth.

53,538

follower, and the molds, when a tranged to operate biokater in a second is a second in the molds, when a tranged to operate biomode and the follower and double set of mold boxes, substantially as shown and described. Third, Also the earnangement or combination of mechanism for actualing the follower and clearers, substantially as shown. Fourth, Also the mechanism for imparing the reciprocating lateral movements to the mold box, substantially as set forth. 53,539. -Revolving Fire-arm.-William Mason (assignor to E. Remington & Sons), Ilion, N. Y.: First, I claim in combination with a revolving cylinderfare-arm apivoted and hooked cartridge case extractor, arranged to operate in connection therewith, substantially in the manner here In described.

described, Second, I also claim in combination with a hook upon the ex-tractor, the bevelng of the rear end of the cylinder so as to insure the entrance of the hook between the flange of the cartridge and the cylinder, substantially as described. Third, I also claim the recess, f, in the face of the extractor for allowing the cartridge case to turn or move while its drawn out in a cur wed line from a straight chamber, substantially as described.

in a cur vea line from a straight chamber, substantially as described.
 53,540.—Frame for Securing Liquor and Other Bottles. The security of the secu

Bornes de la contra de la contra la c

53,513.—Breech Loading Fire-arms.—Joseph Rider, Newark, Ohio, assignor to Self and E. Remington & Sons, Ilion, N. Y.: I claim in combination with an under hung hammer, such as described, a combined half and full cock, trigger, de, pivoted to the irane and to each other, and acting in connection with the tail, b, so that the hammer may be securely held at half cock, and operate in the usual well-known manner at full cock, thus making the arm perfectly sale to carry when loaded, substantially as described.

described.
53,544.—Car Brake.—Daniel T. Robinson, Boston, Mass., assignor to Self and Lorin L. Fuller, Malden, Mass. Antedated March 21, 1866:
I claim the application and arrangement of the lever, D, or its equivalent device, substantially in manner and to operate as above described, and in combination with said lever, I claim the employ-ment of the auxiliary rope or chain, b' essentially in manner and to operate as herinbefore set forth.

-John H. Trowbridge, (as-New Haven, 53,545.-Soldering Iron .-John H. Trowbrid signor to Self and Daniel Fuller), New Signor to Self and Daniel Fuller), New Haven, Conn.: laim a soldering iron constructed in the manner substantially as in described, as a new article of manufacture.

nerem orscrived, as a new article of manufacture.
53,546.—Metallic Handle for Cutlery.—Leroy S. White (assignor to Self, Rogers & Brother, and Green Hendrick), Waterbury, Conn.:
First, The method of effecting the soldering of the tang of table and other cutlery, in tubu ar metallic handles by inserting the solder at or through the rear open end of the latter, substantially as described.
Second, Constructing and applying the cap, D, as described.

Second, Constructing and applying the cap, b, as described.
53,547.—Apparatus for Preparing Peat.—Henry Youle Hind, Fredericton, N. B:
First, I claim the method herein described of drying peat, and preparing it for immediate use as fuel, by exhausting the moisture and compressing the peat substantially as and for the purpose set forth.
Second, I claim the conical or funnel-shaped perforated bottom, B, with tha interposed layer or filling of canvas, or its equivalent, as and for the purpose.
Third, I claim the combination of the cylinder, A, perforated bottom, B, and chamber, C, as and for the purpose to forth.
Fourth, I claim the combination of the cylinder, A, perforated bottom, B, chamber, C, and the air-chausting apparatus, as and for the purpose electiont.

5, chamber, C, and the air exnausing appearance, \_\_\_\_\_\_ et forth. Fifth, I also claim the combination of the cylinder, A, provided with he false bottom, B, and air space, C, with the heating apparatus, S, and is connecting pipe, T, substantially as and for the purpose described. the

53.548. -Revolving Fire-arm.-Prosper Polain, Brussels

53,545.— Revolving Fife-arm.— Prosper Polain, Brussels, Belgium: First, I claim the combination of the following elements: I claim a re-volving cylinder, whose chambers are provided with lateral openings and countersunk grooves, as set forth. Second, A cluster of charge tubes capable of revolution with the re-volving cylinder, and of sliding on its axis, as here in described, the whole operating so that the fire-arm may be loaded or the charges withdrawn without disengaging the sliding charge tubes from their respective cylin-der chambers.

63,549.—Substitute for Leather.—Philipp Wenzel, May-ence, in the Grand Duchy of Hesse Darmstadt (as-signor to Simpson K. Urbino), Boston Mass.:
 I claim the composition made substantially as described.

I claim the composition made substantially as described. 53,550.—Apparatus for Disengaging Boats from Davits. —Edward Olyger & George Myers, Rotherham, England. Pattented in England September 9, 1863: First, We claim the tube, A, inclosing the rod, B, formed with right-handed aud leit-handed screws, a and b, with their screwed, threaded nut, recessed to receive the pointed ends of the hooks, E E, and handle or hand-wheel, C, the braces, D, with their weighted hooks, E E, and handle or hand-wheel, C, the braces, D, with their weighted hooks, E E, and handle or hand-wheel, C, the braces, D, with their weighted hooks, E E, and handle or hand-wheel, C, the braces, D, with their weighted lever brake, scribed and set forth. Szcond, He double-barreled windlass, with its weighted lever brake, K, substantially in the manner and for the purposes hersinbefore de-scribed and set forth. Third, The two rods, a a, with their curved inner ends, b b, and fur-mished with a rack, the teeth of the said rack gearing into the pinion, c, wheel, d, the whole bing operated substantially in the manner and for the purpose hereinbefore described and set forth. And, Lasdy. Forming the iower ends of the brace pieces, D D, with the jaw pieces, e, e, for inserting the rung or hooks by which the boat is suspended, And passing the rods, a a, through the hooks or the eye of the rings by which the boat is suspended, the same being operated sub-stantially in the manner and for the purpose hereinbefore set forth. 53,551.—Dropper for Harvesters.—Jacob Miller, Canton,

stantanty in the manner and for the purpose hereinbefore set forth. 53,551.—Dropper for Harvesters.—Jacob Miller, Canton, Ohio: I claim a flexible dropper for catching, holding and delivering grain as it comes from the cutters, constructed and operating in the manner and for the purpose substantially as described.

#### REISSUES.

2,209.—Lamp Trimmers and Shears.—William B. Bar-nard, Waterbury, Conn. Patented December 27 1864:

I claim the construction of shears or lamp-trimmers substantially in the manner herein set forth.

3,538.—Machine for Preparing Peat for Fuel.—Samuel Marden (assignor to himself and Wm, H. Allen, A. P. Trott, and Cyrus Cobb Jr.), Newton, Mass.: First, I claim the combination of the trituratug mechanism, the ollower, and the molds, when arranged to operate substantially us secribed. Second, I claim also the employment of the cleavers, in combina-for with the follower and double set of mold boxes, substantially as hown and described. Also the arrangement or combination of mechanism for Third. Also the enclanism for imparting the reciprocating lat-rourth, Also the mechanism for imparting the reciprocating lat-rand craits to the mold box, substantially as set forth. Fourth, Also the mechanism for imparting the reciprocating lat-rand real bases to the mold box, substantially as set forth. Fifth, The preser foot, e, cam, x, shown in fuer 7, and sliding and rocking rod, t, when combined and operasing substantially as described.

2,211.—Revolving Fire-arm.—John Webster Cochran, New York City. Patented November 10, 1863: First, I claim the unloading and cartridge shell expelling piston or plunger, d', attached to the frame of the fire-arm so as to work through the recoil shield, substantially as and for the purpose hereins specified. Second, The unloading piston or plunger, d', and loading rammer, d, connected by a bar or yoke, e, to operate substantially as and for the purpose herein specified,

2.212

2,212.—Insulating Telegraph Wires.—Alfred B, Ely, Newton, Mass. Patented January 9, 1866: First, I clatm insulating telegraph wires and conductors, or their sup-forts, with the material described substantially as set forth. Second, The uew article of manufacture described, constituting an in-ulated wire, made substantially as set forth.

ports, with the material described substantially as set forth. Second, The uew article of manufacture described, constituting an in-sulated wire, made substantially as set fortb. 2,213.—Machine for Oiling Wool.—George S. Harwood and George H. Quincy, Boston, Mass. Patented October 7, 1862. Reissued September 13, 1864: First, We claim the oiling or lubricating of wool or other fibrous ma-terial, by means of a pressure roller imprinting and diffusing the oil or lubricating mixture which shall have been supplied in requisite quantity to the roller in the manner substantially as set forth. Second, A machine or apparatus for oiling wool, consisting of the fol-lowing elements combined: lttre. 24, A disper or dippers and a brush or brushes, the former to convey and the latter to receive the determinate and requisite quantity to of oil or oleaginous mixture. 3(A, distributors, receiv-ing oil or oleaginous mixture? from the brush or brushes and transferring it to the wool. substantially as set forth. Third, In automatic wool-oiling machinery, we claim the combination of a tank or seserefor with a dipper or equivalent mechanism for per-forming the double function of stirring or agitating the oil or lubricating matter in the tank, and oil fitting therefrom at each action a quantity of oil or lubricating matter requisite for one oiling operation, and this is set forth. Fourth, In automatic wool-oiling machinery we further claim, com-bining with an oil tank, a dipper, constructed substantially as described, for the more perfect agitation of the liquid, substantially as described. First, in automatic wool-oiling machinery we also claim the combina-tion of an oil tank, with a dipper constructed substantially as described, for the more perfect agitation of the liquid, substantially as described, so that the requisite quantity of ior each operation shall be lifted and conveyed from the tank by adhesion of the oil or lubricating matter to bing with a noil tank, with a dipper constructed substantially as described, so that

set torth. Ninth, In combination with a distributing pressure roller, we claibrush traveling diagonally over the said roller—that is to say, at an give with the axis of, but in a plane tangent to, the roller, substantiall and for the purposes set forth.

4.—Improved Blasting Compound.—Louis Ludo-vice and Louis Ludovice, Jr., New York, City, assignees of Moriz Nowark, of Williamsburgh, N.Y. Patented May 24, 1864. Antedated March

assignees of Moriz Nowark, of Williamsourgg, N. Y. Patented May 24, 1864. Antedated March 18, 1863 : First, I claim the combination of chlorate of potash, nitrate of potash and ferrocyanate of potash with each other, and with a substance capa-ble of evolving gases, such as carbon or equivalent materials, substan-tially as and for the purpose described, Second, The combination of chlorate of potash, nitrate of potash and ferrocyanate of potash with binoxide of marganese, substantially as and for the purpose set forth. Third, The use of bieromate of potash, in combination with chlorate of potash and for the purpose described. Fourth. The application of a solution of chlorate of potash, nitrate of potash and ferrocyanate of potash to paper or other vegetable mate-rials capable of being formed into cartridges and protected by some water-tight compound, such, for instance, as those above specified, for the purpose set forth.

-Improved Cement for Slate Roofing.-Charles Vanzer, of New York City. Patented June 24, 2.215

1862: claim a compound to be used as a cement, composed of grease, ar, and quick lime, hydrate of lime, chloride of lime or blea der, or any equivalent thereof, either with or without linse er oil, and venetian red or other ochre, substantially as describe

other oil, and venetian red or other ochre, substantially as described. 2,216.—Improved Method of Starting Street Railway Cars.—Thomas R. Sinclaire, of New York City. Patented December 19, 1865 : First, I claim, in the application of car starters and brakes to railroad cars, the supending of the frame, C, in which a portion of the operating machenism is placed directly on the axles, D D, of the car, the axles passing loosely through said frame, substantially as shown and de-scribed.

ing ed.

passing loosely through said trame, substantiarly as shown and de-scribed. Second, The arrangement, a spring or a series of springs, working conjointly or in unison, and constituting the motor of a car starter and brake, with the operating mechanism in such a manner that the motor may be applied to either axle of a car, and the spring or springs wound up from either axle, substantially as shown and described. Third, The sidding clutch, F, in connection with the gears, E I, when arranged with a spring or springs, J, substantially as and for the pur-pose herein set forth. Fourth, The levers, G G, connected with the clutch, F, and applies to the truck substantially as described, when used in connection with the gearing and spring or springs, as and for the purpose set forth.

## DESIGNS.

2,284.—Coffin Handle.—P. Bradford (assignor to Sar-gent & Company), New Haven Conn.

2,285-Floor Oil Cloth.-Charles T. Meyer Bergen, N. J.

2,286.—Tobacco Pipe.—Louis Laarback, Philadelphia, Pa.

87.—Plate of a Cook Stove.—Garretson Smith & Henry Brown,(assignors to Abbot & Noble), Phila-delphia, Pa.

#### TO OUR READERS.

PATENT CLAIMS .- Persons desiring the claim of any invention which has been patented within thirty years, can obtain a copy by addressing a note to this office, stating the name of the pat-entee and date of patent, when known, and inclosing \$1 as fee for copying. We can also furnish a sketch of any patented machine MUNN & CO., Patent Solicitors, No. 37 Park Row, New York.

## NEW RATES OF ADVERTISING.

235

FORTY CENTS per line for each and every insertion able in advance. To enable all to understand how to calculate the amount they must send when they wish advertisements published ble in advance. To enable all to understand h we will explain that eight words average one line. Engravings wil we will explain that eight words average one fills. Englavings will not be admitted into our advertising columns, except on payment of one dollar a line each insertion, and, as heretofore, the publishers reserve to themselves the right to reject any advertisement they may deem objectionable

STATE RIGHTS OF A VALUABLE PATENT FOR sale Apply to S. HARTSHORN, No. 62 Centre street 1\*

N EXPERIENCED ENGINEER, WHO FOR YEARS has been engaged as mechanical draughtsman and su dent of a machine shop, wishes a similar position in some ment, would go South or West. Good references given. ss H. H. D., P. Box 3,197, New York.

\$5,000 A YEAR CAN BE MADE BY AGENTS selling EDWARDS PERFETUAL LAMP WICK, for the use of Coal Oil Lamps, the most useful invention of the age, NEEDS NO TRIMMING, consumes less oil, and gives more light than the common wicks. Samples sent for 15 cents of two for 25 cents. Agents wanted everywhere. Address J, H. ED WARDS, Box 773, New York.

A NASSIGNOR WANTED FOR HALF INTEREST IN Address W. F., Holel, Nos. 37 and 39 Bowery, on or before April4th At home, 3 to 5 P. M.

ARD'S PATENT BRICK MACHINE.—IN REPLY to the numerous inquiries concerning this Machine, herein set forth some of the prominent features of its construction, ration, etc.: The weight of the Machine is about two tuns. Two horses work it with ease. Any number of Machines can be run on one line of shafting by application of steam power. The capacity of each Machine is from 15,000 to 20,000 brick per y.

Any number of Machine's can be run on one line of shafting by the application of steam power.
 The capacity of each Machine is from 15,000 to 20,000 brick per day.
 It is so simple in its construction that any parson can adjust it and direct its operations without previous experience.
 It is not liable to get out of repair.
 It uses clay directly from the bank, water being used if the clay be not sufficiently moist.
 The Machine tempersits own clay, presses it into molds, strikes the brick. It is them from the molds, and turns them on edge ready for removal.
 The clay is used so stiff, and under pressure so great, that the brick can be hacked ten high directly from the Machine, all risk of destruction by rain being entirely obviated.
 All the labor required in making brick by this Machine is to showel in the clay, and to remove the brick for hacking as they issue from the molds.
 It makes a fine pressed brick, worth in the market one third more than common brick, and costing much less.
 No sanding of molds is required.
 The rick are molded in molds made of either steel or brais, permanently set in a revolving wheel.
 The rick are molded to take the First Premium at all the State Fairs wherever exhibited.
 The kase street failed to take the First Premium at all the State Fairs wherever exhibited.
 The Ans rever failed to take the First Premium at all the State Fairs wherever exhibited.
 The Chicago Tribune of Dec. 12, 1865, savg: "Guard's Brick Ma

TESTIMONIALS. TESTIMONIALS. The Chicago Tribune of Dec. 12, 1865, says: "Guard's Brick Ma The Chicago Tribune of Dec. 12, 1865, says: "Guard's Brick Ma hine, of which previous notices have appeared in the Tribune, con-tinues to meet with favor at the hands of all practical men. Mr. Gard to-dayships one of them to New York City, where he has sold territory to a gentleman who came expressly to this city to winness the action of the machine. We referour readers to the following testimonial of the worth of Gard's Brick Machine, from Mr. G W, Dunlap, one of the largest brickmakers in Chicago, and one who has fully tested the capabilities of the machine." "I take great pleasure in stating that 1 have med brick on the Brick Machine, the patent of which is owned by E. R. Gard, of Chi-Cago.

Brick Machine, the patent of which is owned by E. R. Gard, of Chi-cago, T ave never yet seen a machine manufacture as fine brick as it does, They are perfect as the finest pressed, and in burning come out of the kiln as perfect as an up in ave pressed, and in burning come out of the kiln as perfect as any I have pressed, and in burning come out of the kiln as perfect as any I have pressed, and in burning come out that those made on the Gards. Machine superior to all others. Of the six different machines I have are superior to all others. Of the six different machines I have are superior to all others. Of the six different machines I have are superior to all others. Of the six different machines I have are superior to all others, of the six different machines I have are superior to all others, which so entirely satisfies me as this doed, I never met with one which so entirely satisfies me as this doed, I never met with one thoroughly tempers it, presses it into the molds, strikes the brick, and turns them on edge ready to pick off, all by simple machinery, without any handling or sanding the molds, " One desideratum Gard's Machine possesses over competitors, is that the clay is moiss enough to allow the particles to be well kem-pered, so as to thoroughly unite and cement together, while on tho other hand it is sufficiently stiff, and is pressed so well that the brick can be hacked eight or ten high directly from the machine. It is all brick-makers G. W. DUNLAP."

uly a great labor saver, and I cheerfull rick-makers Many other testimonials could be given. commend it to a G. W. DUNLAP."

LARGE ENGINES FOR SALE.—ONE NEW HORI-zontal 32x72 inch cylinder; one do. 20x24 inch cylinder; one do. 16x43 inch cylinder; two do. 14x22 inch cylinder. All first class and ready for immediate delivery. Also. 12, 14, 15, 16 and 18x36 inch Woodruff & Beach Engines, with or without boliers, by 154 J. B. FULL'ER, No. 8 Dey street, New York.

GROVER & BAKER'S HIGHEST PREMIUM ELAS TIC Stitch Sewing Machines, 495 Broadway, New York. 1 tf

10 MACHINISTS.—PROPOSALS ARE INVITED for furnishing an improved apparatus for the use of the Ameri-an Iron and steel Association, to test the strength of Iron and teel. The machine will be required to test the compressive, to the torsional, transverse and shearing straining, and must be capa-le of exerting and registering with accuracy a force of 100 tuns. ddress drawing and specifications to HENRY MCALLISTER, Jr., ecretary, 522 Walnut street, Philadelphia. 154

OLMSTEAD'S PATENT FRICTION CLUTCH PUL-OLMSTEAD'S FATEAT FRICTION CLOTON FOL-LET saves the wear of the belt, and the necessity of having an extra loose pulley. It drives any machine whether light or heavy without noise or jar in stopping or starting, and is warranted to give the most complete satisfaction. Orders for any size promptly filled, and shop rights to manufacture the same soid by The Stam-ford Machine and Tooi Works, Stamford, Con. 15 4\* WM. M. BETTS, Proprietor.

DUNHAM'S PATENT NUT MACHINE MAKES SU-perior forged nuts by a new and economical process. For fur-ther particulars inquire of GEO. DUNHAM, Unionville, Conu. 15 8\*

MOLESWORTH'S POCKET BOOK OF USEFUL GINERES. By Guilford L. Molesworth. Ninth edition. \$200. For sale by D. VAN NOSTRAND, 151

CAN I OBTAIN A PATENT ?-FOR ADVICE AND instructions address MUNN & CO., No. 37 Park Row, New York for TWENTY YEARS Attorneys for American and Foreign Patents Careats and Patents quickly prepared. The SOLENTIFIC AMERICAN 96 a year. 80,000 Patent Cases have been prepared by M. & Co,

THE MARINE STEAM ENGINE: Dy THOMAS J. MAIN and THOMAS BROWN. 1 vol. 8vo. cloth, illustrated \$500. For sale by D. VAN NOSTRAND, No. 192 Broadway.	CARD. ROF. H. DUSSAUCE, CHEMIST, TAKES OCCA- ion to give notice to his numerous friends that on the First of Maynext, he will leave for Europe, where he shall reside several months. Any one who desires to transact any business there-pur-	LUMBER CAN BE SEASONED IN TWO TO FOUR days, by Bulkley's Patent, at an average cost of \$1 per M. from the green. For circular or inform ation address 13 5* C. H. BULKLEY, No. 124 Superior st., Cleveland, Ohio
*** Copies sent free by mail on receipt of price. 151	chasing or selling in the chemical line-can get information by addressing New Lebanon, N. Y.	FOR SALE AT A BARGAIN20 MILLING MA- CHINES; 7 Edving Machines, large size-ai, ==sue by Snow & Brooks, but little used and good as new HAYDEN & SON, 13 3* Nos. 216 and 218 Market street, Newark, N. J.
WINTER'S IMPROVED PORTABLE CIRCULAR SAW-MILL, with ENGINE and BOILERS complete. Combining LANE'S PATENT'EF and FED WORKS. THE GREATEST INFROTEMENT EXTANT. The entire .org on nv length instantly and unerringly set at both ends, at one and the same moment of time, by the man attending	WHITLOCK'S PATENT SIEAM OVEN-JUST THE thing for hospitals, large matitutions. hotels, etc., wherever steam is used. To be seen at St. Luke's Hospital, Frifty-fourth st. Rights for sale by I3 4* No. 951 Sixth avenue, New York.	RON CASTINGS AND STEAM BOILERS THE HINKLEY AND WILLIAMS WORKS, No. 416 Harrison avenue, Reston, are prepared to manufacture competence as under the prepared
the saw. Laborsaying and Timesaving. The capacity of the Mill being thereby doubled. Pamphlets turnished. 15 4* WINTER & CO., No. 49 Broadway, N. Y.	SMOKE BURNINGTHE SOLARTYPE. This invention, founded on philosophical principles, is designed to effect a meterial change in the ordinary method of combustion, and cause a great saving of fuel. It may be applied in the construc-	ings, of from ten pounds to thirty tuns weight mide in green sand drysand or loam, as desired; also Floc and Tibular Bolers, and "Hinkley's Patent Boller," for locomotive or statonary engines, warrated to save a large percentage of fuel over any boller nov. 13:6
SEEDS ! RARITIES ! EVERLASTING FLOWERS. 15 choice sorts mixed. Ornamental Grass. 5 % rts. mixed Each package 25 cents. Direct orders, EMIL KELLERMANN Grand Rapids, Mich., P. O. Drawer No. 189. 153*	and cause a great saving of fuel. It may be applied in the construc- tion of any kind of furnace, stove, or grate, for burning hard or soft coal or wood. It effectually burns the smoke, even of bituminous coal, and all kinds of combustible gases. Plain stoves constructed to illustrate the principle will be intro-	Gould Machine Company, Newark, N. J. IRON AND WOOD-WORKING MACHINERY, STEAM FIRE E-SCIPES.
RANK M. STEARNS & CO., MANUFACTUREERS of Grindstones. Community Soythe Stones, Pokonoket AX Bitts Oil Stones, Sips, Shoe Stones, Currier Bick's. Mounted Grind- stones, Kitchen Sand Stone, Saw Grinders, Ship Stone and Family Grindstones in every style, Flagging, Block Stone, &c. . 54	duced into the chief cities of the United State's immediately, and to which the attention of manufacturers, rairoad directors, and men of selence is invited. Persons desiring the exclusive right for Counties and States may address the patentee, 14 2 <sup>2</sup> J. C. COCHRANE, Rochester, New York.	SEND FOR A CATALOGUE. 13:f AMERICAN PEAT COMPANY.—THIS COMPANY, having the right to operate under five patents, are now selling Machinery and Territorial Rights to the same, to manufacture fuel of the best description for steam or domestic use. 12 26* ALBERT BETTELEY, Agent, 42½ Kilby st., Boston.
FOR SALE.—AN ATMOSPHERIC HAMMER, Hughes' Parent. Has been used but two months, and is in first rate order. Wil be sold low, the owners having no further use for it. Apply to WHEELER, MELICK & CO., Albany, N. Y.	FOR SALE.—TWO 10-FEET 36x36 IN. AND ONE 12- Feet 36x36 in. New Iron Planers ready for immediate shipment, for sale low by J. B. FULLER, No. 8 Dey street, New York. 14 4	<b>FOR THE CELEBRATED LAW'S PATENT SHINGLE</b> and Heading Machine, and the best Shingle, Heading, and Stave Machinery, address TREVOR & CO., Lockport, N. Y. 11 8*
WANTED-AN IRON OR OTHER METALLIC WA- TER WHEEL to run one set of Wool Cards (30 inch) under 20 feet head of water, the chapest and best to use the smallest quanty of water about 3 or 6 horse-power. Also, a set of Wool Cards 30 inches long to card worl rolls; would prefer ast of ceond- hand cards if good and not injured, and the price suitable one ma-	PUMPS ! PUMPS ! PUMPS OF EVERY DESCRIP- TION, with Lead. Iron, and Improved Wood Pipes, Garden and Fire Engines, Hydraulic Rams, Amalgam Bells in store, for sale low by J. B. FULLER, No. 8. Day street. 14 4	STEAM BOILER—A NEW, SPLENDID TUBULAR— Of about 40 horse-power, with grate, bars, safety valve, and other necessary fixtures complete. Made to order by Thomas Gan- nin, No. 25 Old Slip. For sale by 11 8* ISAAC LOHMANN, No. 159 Front street.
hand cards if good and not injured, and the price suitable, one ma- chine to make both bats and rolls. F. E. HARRISON, 151 Andersonville, S. C.	\$250 A MONTH MADE WITH THE BEST STEN- PAYN, Payn's Block, cor. Church and Cherry sts., Burlington, Vt. 144	PATENT SOLID EMERY WHEELS, SILICATE OR Vulcanite. N. Y. EMERY WHEEL CO., 94 Beekman st., N.Y.
V manufactured and sold for cash, on commission Consign- ments respectfully solicited. Address KENYON & CO., No. 151 Broadway, New York. Referances—Jacob Miller. Director Citizens' Bank, New York, H. M. Wells, Director Eroadway Bank, New York 15 14	ROBERT L. HARRIS, CIVIL ENGINEER, 72 MONT GOMERY BLOCK, San Francisco. Will also attend to the in- troduction into the Pacific States and Territories, of Improved and Pa enred Machinery of merit. Until April15, address care HARRIS & CHAPMAN, Boston, Mass. 14 2*	G ODDARD'S BURRING MACHINE WORKS, Office, No. 3 Bowling Green, New York, manufacture the Patent Steel Ring and S-lid Packing BURRING MACHINES, Patent Mestizo Wool-burring Pickers, Shake Willows, Wuoi and Waste Dusters, Gessner's Patent Gigs, htc.
BOILERS FOR SALE CYLINDER. FLUE, TUBU- ready for delivery. By J. B. FULLER, No. 8 Dey street, New York. 154	FOR SALE.—ONE ENGINE 14 INCHES DIAMETER of cylinder and rated at 60 H. P. in perfect running order. One Boiler containing forty 3 inch flues and 12 feet long nearly new. Three Boilers 22½ feet long having two flues each of 14 inches diam- ter. Four Builers 32 iget long having two flues each 16 inches diam	Orders respectfully solicited, and prompt attention given, ty ar- dressing C. L. GODARD, 11 13 No. 3 Bowing Green, N. Y.
\$10,000THE UNDERSIGNED HAVE THE offered to the public. Agents can make ten thousand dollars per annum selling county rights Address 15 1* KENYON & CO., No. 151 Broadway, N Y.	eter. Two Isolers 20 feet long having two nues, each 12 luches diameter. Two Hydraulic Presses together with l'umps rated at 600 tuns pressure each. For particulars address WAHL BROS. & LIGHTHALL.	RIBBON, SUSPENDER, AND TAPE LOOMS; ALSO JACGTARD MACHINES manufactured and applied to l'ower and Hand Looms. FINDING for Figured Weaving in Silk, Wool, and Cotton, SPODLING and WARPING MACHINES for Silk and Cotton, and MACHINERY for the manufacture of DRESS TRIMINOS.
FOR THE CELEBRATED QUAKER MOWER, PORT- able Engines, and Circular Saw Mills, address TABERS & CO., Salem, Ohio.	14 3* P Ö. drwer 6,305, Chicago, 11 FOR MACHINIST TOOLS OF EVERY DESCRIP- TION, Saroll and Screw Chucks, Drill Chucks, Improved Twist	Manufactured and for sale by W. P. UHL NGER, Machinist, 11 8* No. 1,621 North Second street, Philadelphia, Pa.
CRTRAIT AND LANDSCAPE PAINTERS, ARCHI- tects, Engravers, Lithographers, Draughtsmen and Workmen who require copying done by hand with the utmost mathemalical exactnessare requested to send for saile. Send any photograph or cut you wish enlarged as a sample. Enclose a stamp. N. T. HARTSHORN, Portrait Painter.	Drills, Beitings, &c, go to J. B. FULLER, No. 8 Deystreet, New York, 144 THE MOST VALUABLE MACHINE FOR BUILDERS and Carpenters, Furniture, Carriage, Agricultural Implement.	S200 A MONTH MADE WITH STENCIL TOOLS. Don't fall to send for a free catalogue, containing Address S. M. SPENCER, Battleboro, Vt. 1) 8* MPORTANT TO MINERS, MILL MEN, AND PAINT
15 1* Nashua, N. H.	Sash and Door, Waived and Straight Moulding, and Piano Manufac- turers, complete for all kinds of uregular and straight work in wood, hard or soft, superior to all others, having the capacity of 20 good me- chanics, called the Variety Moulding and Planing Machine, We own unsteus cover ner the Saluable inventions for machines with unright	MANUEACTURERS, Reacting and Deculphrateing of Gold Ore
THE BOSTON MACHINIST.—BEING A COMPLETE School for the Apprenticeas well as the advanced Machinist, showing how 10 make and use every tool in every branchof the busines; with a treatise on Screw and Gear Cutting. Briwer the Pirzograv, Inventor and Mechanical Engineer. Interface with plates. 1 vol. 18mo., cloth. 75 cents. Pollished mart for sals by 152	manorels. We hear there are parties manufax aring machines in frinning on some one or more of cur patents. We caution the public from purchasing such infringements Our patents secure to us the machine with fither iron or woode, table through which are two upright mandrels, having cutters in each head held by a screw nut; also, combination collars, saving 75 per cent in cutters, feed table to plane and cut, irons outside the cutters, preventing wood from laking	I also have machinery and furnaces for working Silver Ores, and machinery for grinding Paint Ore. Jewelers' sweeps worked at one balf the price of smelting. Machinery in operation daily from 1 to 4 P. M., at 57 Lewis street. 9 tf M. B. DODGE, No. 21 Broad street.
<b>EXPLOSIONS-MAINLY DUE TO INCRUSTATIONS</b> cracking off from the over-heated plates, by the excess of heat (20 to 7s per cent) necessary to generate steam. The Winans's Anti- incrustation Powder removes and pr-vents scale and corrosion. Cost • bout 10 cents daily-better, surer and cheaper than mechani- cal appliances or other preparations. 142 <sup>o</sup> H. N. WINANS, 11 Wall treet, New York.	undue hold. Also guards acting as plane stocks, making it safe for a boy to run. These machines are manufactured for America and Europe, only at the Hamilton Machine Works. No. 211 East Twenty-second street, New York. All communications addressed there will receive prompt attention. Agents solicited. Send for circular giving full description 14; 3	TO MACHINISTS AND MACHINE MANUPACTUR ERSChas. B. Long's Patent Improved Gear of Cog Wheel Calculating Rules, 24 inches long, ortrectly graduated, giving the number of cogs in fgures directly opposite their diameters, for over 2,000 different gears. Agents wanted to the discussioner, who will be assigned any part of the country they say. A start of the instruc- tions sent free to agents or others, upon receivar and the instruc- tions sent free to agents or others, upon receivar and the instruc- tions sent free to agents or others, upon receivar and the instruc- tions sent free to agents or others, upon receivar and the instruc- tions sent free to agents or others, upon receivar and the instruc- tions sent free to agents or others, upon receivar and the instruc- tions sent free to agents or others, upon receivar and the instruc- tions sent free to agents or others, upon receivar and the instruc- tions sent free to agent a sent or others. Upon agents and the instruc- tions sent free to agent or others. Upon agents and the instruc- tions agent free to agent and the other agents and the instruc- tions agent free to agent agents or others. Upon agents and the instruc- tions agent free to agent agents or others. Upon agents and the instruc- tions agent free to agent agents or others. Instruc- tions agent agents agents agents agent agents agent agent agents agents agents agents agent agent agents agent ag
A VERY USEFUL PATENT-COUNTY AND STATE Rights for sale for the use of hanging paper, oil blinds and maps. Apply to JACOB F. LANDIS, Harrisburg, or address Har risburg Post office, Pa. 143*	no rights; they are universally approved, and used In alm-st every state in the Union. Took 1st $\Pr_{\ell}$ mium, a silver medal, at New York State Fair, 1860: also, 1st premium, a medal at the World's	RICSSON CALORIC ENGINES OF GREATLY IM-
CIRCULAR SAW MILLS OF THE MOST APPROVED construction, with engines, boilers and every thing requisite for running the same in store, ready (or immediate shipment, at the lowest rates, by J. B. FULLER, No. 8 Deyst., New York. 14 4	at Hamburs h, dermany, in 1863. The whole Patent Right must be sold to close an estate; or Rights for States will be sold separately. FREDEKICK A. SANDS, Administrator, Unadilla, Gtsego Co., N.Y 14 4*	the thousands of these engines in use, have demonstrated beyond cavil their superiority where less than ten horse-power is required Portable and Stationary Steam Engine, Grist and Saw Mills, Cot- ton Gins, Air Pumps, Shaffing, Pulleys, Gearing, Pumps, and General Jobbing, Orders promptly filled for any kind of Machinery. JAMES A. ROBINSON, 164 Duane street, cor. Hudson, New York. 10 ly
A NEW WORK ON MODERN MARINE ENGINEER- ING, applied to Paddle and Screw Propulsion. <i>by N.P. BURGH</i> , Engineer. To be completed in 15 parts, demy quarto, comprising 300 pages, of letter press matter, hlustrated by 30 highly-finished Colored	WE GUARANTEE THAT CHISM PATENT SHIN- gle Machine will cut 30.000 shingles in ten hours with one horse-power. Weight of machine 1000 lbs. Send for circular to WM. H. HOAG & BRO. 222 Pearl street, New York. 14 3	RingLISH MACHINERY AND TOOLS OF ALL KINDS ELDER, No. 31 Kilbwisteet, Boston, Mass. 10 H
Plates of Engines, erc., and numerous illustrative Wood Cuts. Price \$1 50 per part. Part I. ready shortly. D. VAN NOSTRAND, Publisher, 192 Broadway. T)HOTOGRAPHIC ALBUM MANUFACTURERS should	POR WOOD-WORKING MACHINERY OF EVERY description go to J. B. FULLER, No. 8 Dey street, New York.	MERCHANTS SHOULD HAVE PUILINGTON'S Patent Alarm Drawer. It has thirty (30) changes, and can be altered every day in the month. Frice §7. All orders must be ad- dressed to A. S. TURNER, Willimantic, Conn. 9 13
L have Otis T. Bedell's Patent Carte de Visite Frame Beveling Machine. The entire Patent or State Rights for sale. Address the inventor No. 45 Center street, New York, where a machine can be seen in operation. 14 2*	STATES RIGHTS FOR SALE. Markiand's Patent Coal Scuttle. Half the labor and iron saved in making and a more durable article Illustrated in SCIENTIFIC AVERTICAN Sept. 23d, 1865. Diploma awarded State Fair of Mary- land 1865. Fennsylvania and Massachuschts sold. Address	WANTED-ACTIVE MEN, TO SELL PURINGTON'S Patent Alarm Drawer. Great inducements to good business men. Address A. S. TURNER, Willimantic, Conn. 9 13*
FOR SALE.—FOUR 10-HORSE FIRST-CLASS Port- able Steam Engines in store. Will be sold very low by 14 4 J. B. FULLER, No. 8 Dey street, New York.	14 No. 1006 South Eighth street, Philadelphia, Pa,	A GENTS WANTED-TO SELL BIRD'S DIFFEREN- TIAL Chain Fulley Blocks. No. 167 East 26th st., N. Y. 13 44 FAN BLOWERS, OF DIFFERENT KINDS AND
MACHINERYWE ARE MANUFACTURING AND have constantly on hand Portable and Stationary Steam En- gines, Mechinists' Tools of all kinds, also Saw-mills and Wood- working Machinery, etc., at Paterson, N.J. Office and warehousy No. 4 Dey st., New York. [144] TODD & RAFFERTY.	STATE RIGHTS FOR SALE OF MARKLAND'S PA- TENT WATER COOLER, just granted. The ice is not in the water; no matter how dirky the ice is, it does not effect the water, and the ice will last much longer. Address THOMAS T. MARKLAND, Jr., No. 1006 South Eighth Street, Philadelphia, Pa. 14 4t	Files, in store for sale by       LEACH BROTHERS, No. 86 Liberty street, N. Y.         FIRST-CLASS MACHINISTS' TOOLS 36 AND 25- for inch Lathes, 32-inch Planers, 48-inch Radial Drill and Bol Cutter for inchediate delivery; 10-inch Shapers and 24-inch Planer making.
THE CELEBRATED "SCHENCK" WOODWORTH'S Playing, Tongueing, and Grooving Machines and Surfacers, with new and important Improvements, are manufactured by the Schenck Machine Co., Mattewan, N. J. Stationary and Portable Steam-Engines, Saw and Orist Mills, Shafting, Wood and Iron working machinery, Belting, Castings,	PAINTER'S PATENT FOR RIVITING BLACKING Boxes, Spice Cans, Bucket Hoops, Store Pipes, &c., &c. By our process, Sheet Metal can be securely, neatly and expeditionally fastened together with no other cost than the labor required to work the Machine, the rivet being formed out of the metal when joined together.	TURNING TOOLSMY SUBSTITUTE FOR THE slide rest meets with approval from practical men. It is in-
14tf	Age At least 50 percent. can be saved by the use of our device, over any other known process. See illustration in No. 14 SCIENTIFIC AMERICAN. A working Machine can be seen by calling on S. A. QUIMLAN, at the office of O. W. COPELAND, 172, Broadway, N. Y. Samples sent on abolication, and full marticulars given by sal	tended for small lathes and light work; will bore out any hole six inches in diameter and two and a half inches deep; will face flanges, turn a piece in the chuck, or round out a curve. Price \$10, EGBERT P. WATSON, BOX 773, New York.
WANTEDTO ARRANGE WITH PARTIES IN New York and other citles to manufacture and introduce a very useful and popular article for household use requiring but little capital, and paying a large profit. Address W. C. DODGE, 483% Seventh street, Washington, D. C. 148	14 45 45 Holliday Street, Baltimore, BRASS, ZINC, OR TIN. The Subscribers are prepared to manufacture articles of Sheet Brass. Zinc or Tin. Stamp work or Spinning done at short notice.	by HOLSKE & KNEELAND, Nos. 528, 530, and 512 Water street, near Jefferson. Relet to SCIENTIFIC AMERICAN Office. 11 tf MIRCULAR SAWS,
A PATENT-LABOR SAVING MACHINE THAT Has No Equal.—One man can do work of three men—Cross-cut, send for circular to www.H. HOAG & BRO.	Orders solicited. NEW YORK LAMP COMPANY, 259, Pearl Street. TOR SALE-8 SETT OF 32-IN. DANFORTH CONTON Cards. new. for sale by J & FULLER. No. 8 Dor street. Now	Require less power, less skill, less files—saw smoother and better, cut less kerf—the saw always retains its original size. Send for de- scrit tive onampliet, containing information of value to all parties nterested in lumber and sawing of any description.
	a via, 14 4	N. Y., or Factory, Trenton, N. J

#### PRESSURE BLOWERS.

PRESSURE BLOWERS. PRESSURE BLOWERS.—FOR CUPÓLA FURNACES, Forges and all kinds of Iron Works. The blast from this blower is foor times as strong as that of ordinary fan blowers and fully equal in strength to piston blowers when applied to furneces for melting iron. They make no noise and possess very great durabil-ty, and are made to run more economically than any other blowing machine. Every blower warranted to give entire satisfaction. Ten sizes, the largest being sufficient to melt sixteen tunns of pig iron 1m two hours. Price varying from \$40 to \$345. FAN BLOWERS, from No. 1 to No. 45, tor S ea mabips. Iron Mils, Ventilation, Etc., manufactured by E. F. STURTEVANT. 151 No. 72 Sudbury street, Boston, Mass. 5

Venu 15 1 TO PARTIES WISHING TO INVEST IN A GOOD MANUFACTURING BUSINESS.-We now offer for sale a com-plete set of Wheel Machinery and Fixtures, consisting of five Spoke Lathes, Blanchard's patent; two Polishing Machines, one for coar e and one for fine polishing; Throating, Facing and Sizing Machines; one Dennistown Rim Rounder; one Hub Mortiker, Fay's patent; manufactured by C.B. Rovers & Co., of Nowich, 'Oun; one Turn-ing Lathe, ten feet long; a set of Jacobs's I'stent Wheel Machinery, complete; also Circular 'Saws and Tables, one-belt Koroll Saws, one Scroll Saw and one Spoke Tenoning Machine, both manufactured by J.A. Fay & Co., of Cincinnati; Sulating, Pulleys, Belting, Hangers, etc., and all the machinery and fixtures requisite for a wheel manu-factory. The above machines have been in use about one yea;, and can be seen, in perfect running order, at our factory. Any parties wishing to continue the business can make arrangements to do so without being at the additional expense of fitting up a factory else-where, as the rooms now occupied by usere to rent from May I, with power. This is a good investment for a party acquainted with he business. For further particulars call at our office and manu-factory. JacOBS WHEEL COMPANY, [3] Nos. 165 and 157 Bank street, New York City.

MANUFACTURE OF VINEGAR.--PROFESSOR H-facure Vinegar by the slow and quick methods, and by distillation of wood; preparation of the wash, with and without alcohol; pre-paration of the graine; purification of vinegar; fabrication of ace tic acid; processes to try vinegars. For jurther information address 1\* New Lebanon. New York

#### New Lebanon, New York

TIMOTHY ROSE, OF CORTLANDVILLE, N. Y., patented, Nov. 7, 1865, an improvement on Pumps for Clearing Oil Wells of paraffine, and forbored wells; fresh water wells made in from one to three hours. For particulars send for circular, or terri-torial rights.

IMPORTANT TO MANUFACTURERS AND INVENT-ORS-SMITH & GARVIN, No 3 Hague street, New York, Ma chin ists and Model Makers, are now ready to make proposils for build nr 211 kinds of light Machinery, Manufacturers' Tools. Models, etc. Satisfactory reference given. 13 4\* chinists and M buildin rall kind etc. Satistation

"Powerk-LOOM WIRE CLOTHS" AND NETTINGS, of all widths, grades, and meshes, and of the most supe of all widths, grades, and meshes, and of the most supe-rior quality, made by the CLINTON WIRE CLOTH CUMPANY, Clinton, Mass.

2000.000 ACRES OF OIL, COAL, TIMBER other improvements, for sale in lots to suit purchasers, as from 31 of \$100 per acre-Oak, Ritchle Co West Va.

THOMAS BARRACLOUGH & CO., MANCHESTER, ENGLAND, Makers and Paten ees of HEOKLING, SPINNING, LAYING, And other Machines, for the Manufasture of ROPE, LINES, COLD, TWINE. 9 26 FISHING LINES, SPUN YARN, NETS, ETC.

MPROVED STATIONARY AND PORTABLE STEAM Engines and Bollers, also Saw Mills, Cotton and Hay Presses, Corn and Flour Mills, on hand and in process of construction. Marine Engines, Iron Steamers, Light-draft River Boats, Barges, Iron Bridges, Tanks, and general iron work constructed to order. Address 9 25\* Continental Works, Greenpoint, Brooklyn, N. Y.

W OOD-WORKING MACHINERY.-WE ARE BUILD-ING Woodworth Planing, Tonguing, and Grooving Machines, from new patterns of the most approved styles and best workman-ship; also furnish all kinds of Wood working Machinery at manu-facturers' prices. WITHER BY RUGG & RICHARDSON, 7 9 Corner Union and Central sts., Worcester, Mass.

THE SAFETY BRIDLE AND LINES PREVENT ALL accidents by horses. Cost no more than the old style, and pay larger profit than any other business to sell rights. See en "raving, No. 6, present volume. State and County Rights for sale. Sch for a circular to 6 12° Box 47, Millersville, Lancaster Co., Pa.

WANTED-AGENTS-\$150 to \$200 PER MONTH, TO sell the celebrated COM MON SENSE FAMILY SEWING MACHINE. Frice \$18 The cheapest Family Sewing Machinein the United States. Every machine warranted for three years, send for descriptive circulars. Address SECOMB & Co., Chicago, ill., or Cleveland, Ohio. 612\*

CONNECTICUT IRON WORKS, Manufacturers of Fortable and Stationary Steam Engines, Boilers, Steam Pumps, Etc Also, Evans & Burges' Patent Water Front Forge. No. 157 Temple street, New Haven, Conn

SAW GUMMERS, UPSETS, SWEDGES AND OTHER Saw Tools. Send for a Circular. G. A. PRESCOTT, Sandy Hill, N. Y.

The second secon Address th Ga., or M New York

PATTERN LETTERS AND FIGURES (METALLIC) —For Foundervmen, Machinists, Pattern Makers, and Invent-ors, all sizes, at wholesale and retail, by 7.9 KNIGHT BROS., Seneca Fails, N. Y.

STEAM-BOILER EXPLOSIONS. - NO BOILED should be without one of Ashcroft's Low Water Detectors. Ca on or address [412\*] JOIIN ASHCROFT, 50 John st., N.Y. BOILER

MILL-STONE DRESSING DIAMONDS SET IN Patente protector and Guide.—Sold by JOH & DICKINSON. Patentes al Role Manufacturer, and Importer of Diamonds for all mechanical purposes; also Manufacturer of 'Hariers' Diamonds. No. 64 Nassau street: New York City. Old diamonds reset. N. B.-Send postage stamp for descriptive circular of the Dresser. 5 12\*

THE FIRST AMERICAN-EUROPEAN PATENT CO. (chartered), of Louisville, Ky., purchases, sells, negotiates, in troduces Patents and Inventions throughout both the United States and Europe. Send for circulars or call at the MAIN BRANCH OFFICE, 4 12\* No. 49 Nassau street, New York.

STEAM AND WATER GAGES, BRASS AND IRON Cooks, Valves, Etc. : Wrought-fron, Brass and Galvanized Steam, (ias, and Water Pipe; Boiler Flues, Pipe-fitters' Tools, Ashcrott's and Packer's Ratchet Drills. 4 12\* No. 50 John street, N, Y

STEAM GAGES-BATES'S PATENT-GOVERNMENT and tity Standards-The cheapest and best steam rages ever offered in this market. Also Water Gazes, Marine Clocks, Regis-ters, Etc. Call and Examine, or send for circular before purchas-ing elsewhere. KEEN BROTHERS, No. 218 Fulton st. REFERENCES-Messrs. Hopper and Douglas. U.S. Inspectors; Capt. Lord, M. P. Inspector; Messrs. T. dd & Rafferty, No. 4 Dey street; New York S.E. Works, Twenty-third street, E. R.; Wash. I. Works, Newburgh.

MACHINISTS' TOOLS FOR SALE.—ONE FIRST-class fron Planor, planet 4 feet by 24 inches, right in every respect; one very heavy Screw Planer, planet 3 feet by 20 inches-is valuable for die or other heavy work. 13 tr BULLARD & PARSONS, Hartford, Conn.

WATER-WHEELS-MANUFACTURED BY AMERI-(AN WATER-WHEEL CO., NO. 31 Exchange street Boston, Mass. This is admitted to be the most powerful wheel in the world. They are simple, and in a compact, portable form, rendering them the most - witable ior the Southern and Western States. For par-ticulars address as above. 10 13\*

BOILER FELTING. - STEAM BOILERS, STEAM of your coal noise. Joint AshCROFT. No. 50 John street, is pre-pared to furnish and put on felting at once. 4 12\*

SUPERIOR PATENT DRAW LIME KILN-WILL burn Finishing Lime with any coal or wood-50 per cent saving over all other klins. Apply to C. D. PAGE. Rochester, N. Y.

7 9\* Rochester, N. Y. **DOLT, SPIKE. AND RIVET MACHINES. - 2,000** made from inch round or square iron, or under that size, are made per day of ten hours, by one man and boy, on Hardaway's Improved Patent Bolt Machine. Our Spike Machine. Our Spike Machine is simple, durable, and dors good work. Shop and Territorial Rights for sale by Assignces of Hardaway & Sons. P. O. Exox No. 292. Baltimore Mid., Office No. 292. Baltimore Mid., No. 951 BEAOH ST., PO. Exox No. 201. P66. "We have this day sold our entire right and title to, and interest in, our improved patent Bolt Machine to Messrs. White & Butter-worth, Baltimore, Md., to whom all letters of inquiry or orders should be addressed. They are also authorized to manufacture and sell our improved Spike and Rivet Machines. All orders to them will be promptly attended to. [2 ti] HARDAWAY & NOS.''

MANUFACTURERS OF PLAIN AND ENGRAVED Bardened Cast-steel Rolls and Chilled Iron Rolls, of any form and size, for rolling Silver, Brass, Copper, Britannia Metal, Etc., with any thing desired in the way of engraving for figured or fancy work. 22 20°

THE WASHINGTON IRON WORKS HAVE ON HAND for sale their Improved Portable Steam Engines, Portable Cir-cular Saw-mills, Gang Saw-mills, Flour and Corn Mills, and manu-facture to order all kinds of Steam Engines, Marine Stationary, and Propeller, Railroad Cars and Turn Tables, Iron Steam Vessels and Barges; also, General Machinery, Iron and Brass Castings, Large and Smail Forgings, Etc. Address GE:: M. CLAPP, Treasurer, Newburgh, N. Y., Or L, C. WARD, Agent, Statistic Room 8, New York, 1195

Or L. C. WARD. Agent, No. 55 Liberty street, Room 8, New York.

WANTED-AGENTS.-\$150 PER MONTH TO SELL the Improved New England Family Sewing Machine. Price \$18 The simplest and best machine for family use in the world Address DANE & CO. P. O. Box 52, Chicago, Ill., or call at Room No. 8, Post-office Block. 412

A TMOSPHERIC TRIP HAMMERS. Parsons intending to ercot, or these using hammers, are in-field to call and examine Hotchkirs's Partent Hammers, ande by CHARLES MERRILL & SONS, No. 566 Grand street, New York. They are very simple in construction require less power and re-pairs than any other hammer. The hammer moves in vertical sildes; each blow is square and in the same place. For drawing or swaging they are unequaled, and many kinds of die work can be tone outker than with a crop. They are run with a belt, make but little noise, and can be used in any building without injuring the square iron, occupy 22x56 inches floor room. Send for circular giv-ing fall particulars.

REYNOLDS' TURBINE WATER WHEELS.-GREAT most reliable, and awarded the Gold medal for superiority. Circu-lars sent free. GEO. TALLCOT, 170 Broadway. N. Y., 7 13\* Late Tallcot & Underhill.

CIRCULAR SAW-MILLS-SINGLE AND DOUBLE-with heavy iron and wood frames, friction feed, and improved head blocks, with Steam Engines idapted to the Mill. Drawing given to set upby. Address, for full description. ALBERTSON & DOUGLASS MACHINE CO., 3 18\*

TAYLOR, BROTHERS & CO.'S BEST YORKSHIRE Iron.-This iron is of a superior quality for locomotive and gon parts, cotton and other machinery, and is canable of receiving the highest finish. A good assort ment of bars and boiler plates in stock and for sale by 40HN B. TAFT, sole agent for the U.S. and Canadas, No. 18 Batterymarch street, Boston. 123\*

PORTABLE ENGINES, SUITABLE FOR THE OIL Regions, from 8 to 20-horse power, with large fre place. Inde-rendent steam feed oump, steam gaze, and improved water heate. The most complete and best engines in the market. For particular address WM. D. ANDREWS & BRO. 1 ti No. 414 Water street. N. Y.

M. BAILEY & CO., PROVISION BROKERS, NO. 40 West Fourth street, Cincinnati. Orders for Provisions, Lard, Tallow, Gresse, Oils, etc., carefully and promptly filled. XIII 16 44

GAR SALE—A LARGE FLY WHEEL, 20 FEET IN diameter, weighing about 10 tuns, good as new. Inquire of OSBORN & SPRAGUE, No. 87 Dey street, or address 11 8\*

PLATINA-WHOLESALE AND RETAIL-IN ALL forms, for all purposes. II. M. RAYNNR, Importer. No. 746 Broadway, New York. Platinum Scrap and Ore purchased. II 5<sup>e</sup>eow

**FINE POWERFUL DOUBLE-LENS MICROSCOPES**, of which Prof. Hosford, of Harvard 'Iniversity, says.--'If works well, and you have got it ub very neatly.' Free by mail for 65c. "The Square Lehs Microsc pe," 50c.: "Little Wonder," 40c. One of each lot \$1. J. EDWIN KING, Box 2,552, Boston, Mass. 10 9\*.eow

 Implementation
 Implementation

 Implementation
 Implementa

MACHINERY.-S. C. HILLS, NO.12 PLATT STREET New York, desler in Steam Engines, Boilers, Planers, Lathes (hucks, Drills, Pumps ; Mortising, Tenoning and Sash Machines ; Woodworth's and Daniels's Planers, Dick's Punches, Presses and Shears ; Cob and Corn Mills ; Harrison's Grist Mills ; Johnson's Shingle Mills ; Beltung Oil, &c. c

**FOR WHEEL, FELLY AND SPOKE MACHINERY,** Spoke Lathes, Hub Mortising and Boring Machinery, Etc., address J. A. FAY & CO., Cincinnati, Ohio.

STEAM ENGINES FOR SALE. — ONE VERTICAL Inverted, 8-inch cylinder, 12-inch stroke. One that may be used vertical borizontal, or inclined. One Dimphel Blower. 49x22 inches 8 12\* F. W. BACON & CO, No. 84 John street, N. Y.

BOLTS, NUTS, WASHERS. COACH SCREWS, SET Screws, Etc, on hand, for sale by 12<sup>4</sup> LEACH BROTHERS, No. 86 Liberty Etreet, N. Y.

MACHINERY AND TOOLS OF ALL KINDS AT lowest prices. BARAGWANATH & VAN WISKER, European and American Tool Agents, 200 Broadway, N. Y. Branch offices-London, Paris, and Melbourne. 6 tf

FOR SALE-UPWARDS OF TWENTY VALUABLE Patents. Particulars in our Hustrated Catalogue. BARAGWANATH & VAN WISKER, 200 Broadway, N. Y. Branch offices-London, Paris and Melbourne. 6 tf

A DOREWS' PATENT OSCILLATING ENGINES.— Double and Single Engines, from ½ to 125-borse power, fin-ished at short notice. These engines leave the shop ready for use; require no special foundation; are compact, light and simple, and economical of power. For descriptive ramphlets and price list ad-dress the manufacturers, W. D. ANDREWS & BRO., 1 tf No. 414 Water street, N. Y.

OR WOODWORTH PATENT PLANING AND MATCHING MACHINES, Patent Siding and Resawing Ma-ines ad dress J. A. FAY & CO., Cincinnati, Chio. 3 19 FOR

SETS, VOLUMES AND NUMBERS. Entire sets, volumes and numbers of SCIENTIFIC AMERICAN Old and New Reries; can be supplied by addressing A. B. C., Box No. 773, care of MUNN & CO., New York. 5 tf

JUST PUBLISHED—THE INVENTORS' AND ME: UST PUBLISHED—THE INVENTORS' AND ME: CHANICS' GUIDE—A new book upon Mechanics Pa'ents and New Inventions. Containing the U.S. Patent Laws, Rules and Di-rections for doing busness at the Patent Office; 11 2 diagrams of the best mechanical movements, with descriptions; the Condensing S'eam Engine, with engraving and descriptions; the Condensing S'eam Engine, with engraving and descriptions; the Condensing S'eam Engine, with engraving and descriptions; the Condensing of Inventors; Assignees and Joint Owners; Instructions are on Inter-ferences, Reissues, Extensions, Caveats, togetheu with a great vari-ety of useful information in recard to patents, new inventions and scientific subjects, with scientific tables, axd many illustrations. Ad-18 pages. This is a most valuable work. Price only 26 cents. Adscientific subjects, with scientific tables, and many illustrations 108 pages, this is a most valuable work. Price only 25 cents. A dress MUNN & C., No. 37 Park Row N. Y. 14 tf

PORTABLE STEAM ENGINES—COMBINING THE maximum of efficiency, durability, and economy with the mini-mum of weight and price. They ar widely and favorably known, more than 300 being in use. All warranted satisfactory or no sale. Descriptive circulars sent on application. Address J. C. HOATLEY & CO., Lawrence, Mass. 

Navy Yards Navy Yards Ship Yards, Ship Yards, Car and Agricultural Shops, Martanted superior to any in use. For further particulars address Corner John and Front street Corner John and Front street

Who are the only manufacturers of J. A. Fay & Co.'s Fatent working Machinery in the United States. **BUERK'S WATCHMAN'S TIME DETECTOR.**-IM-EPORTANT for all large corporations and manufacturing con-cerns-canable of controlling with the utmost accuracy the motions of a watchman or patrolman, as the same reacters different statuss of his beat. Send for a circular. **J.E.** BUERK,

J. E. BUERK, P. O. 1,057, BOSIOL, Mass 23 96\*

NDICATOR APPLIED TO STEAM ENGINES TO ascertain their condition and power, also to determine the amount of power used by tenants. F. W. BACON, 8 12\* Consulting Engineer, No. 84 John street, N. Y.

STEAM ENGINES-WITH LINK MOTION, VARIA-BLB automatic cut-off, of the most approved construction; Mill Gearing, Shatting, Hanger, Etc. Address M. & T. SAULT, 7250 New Haven, Conn.

C. STILES'S PATENT POWER FOOT AND DROP PRESSES.-Dies of every description made to order. Sead for a circular 1 Vol.XIII.52\* West Meriden, Conn.

FOR DANIELLS'S PLANING MACHINES, CAR MOR-TISING, Boring Machines, Car-Tenoning Machines, Car Planing and Beading Machines, Etc., address J. A. FAY & CO., Cincinnation

TRON PLANERS, ENGINE LATHES, DRILLS AND other machinists' tools, of superior quality, on hand and finisl-ing, for sale low. For description and price address NEW HAVEN MANUFACTJRING COMPANY New Haven, Conn. It

ANDREWS' PATENT CENTRIFUGAL PUMPS.-CA-PACITY from 90 to 40,000 gallons per minute. For draining and irrigating lands, wrecking, coffer dams, condensers, cotton, woo and starch factories, paper mills, tanneries, and all places where a large and constant supply of water is require, these pumps are un-equaled. They are compact, require little power, and are not liable to get out of order. For descriptive pamphilet address 1 tf W. D. ANDREWS & BRO., No. 414 Water street, N. Y.

WHEELER & WILSON, 625 BROADWAY, N. Y.-Lock-stitch Sewing Machine and Button-hole Machine, 1tt

**VALUABLE ROLLING MILLS FOR SALE-SIT-UATED on the west side of Second arenue, hetween Forty sixth and Forty-seventh streets, comprising two Trains of Rolls, three Steam Engines and Bollers, licening Furnaces, and all the Machinery necessary for carrying on a large and profitable business in the manufacture of iron or sizel. These works have lately been put in thorough working order, and are ready to start at once. Also, connected with the above, a Crucible Manufactory. For further information apply. o SAML. MULLIKEN & CO., 37 ti** 

For further information apply o SAML MULLIKEN & CO., 26 ti Agents, No. 159 Front street, New York

25 tl OLL! OIL! OIL For Rallroads, Steamers, and for machinery and Surning, PEASD'S Improved Engine Signal, and Car Olla, indicated and le commended by the bignest authority in the United System and Eu-rope, This Oll possesses qualities vitally essential for indicating and the most reliable, thorough, and practical test. Our most skillful engineers and machinists promounce & superior to and cheaper than any other, and the only oil that is in all cases reliable and will not gum. The "Scientific American" after several tests, probounces is superior to any other they have used for machinery." For sale only by the Inventor and Manufacturer, F. S. PEASE, No 61 and 63 Main street, Buffalo, N. Y. N. B.--Reliable orders filled for any part of the world. 111

TO ENGINEERS.-INCRUSTATION REMOVED AND PREVENTED.-Baird's ratent incrustation Preventor and Remover, for Steam Rollers, in either Salt or Fresh Water. No in-ention connected with steam power combinesson many advantages as this. The economy in fuel alone, from its use, reprise the cost of the preventive. A USEN Section 2010 and 100 and 100

JAS. F. LEVIN, No. 23 Central Wharf, Boston. HAMPSON & COPELAND, No. 95 Maiden Lane, N. Y. 4 12

# The Scientific American.

#### Improved Brick Machine.

These engravings represent a new brick machine which has some points of novelty. It is of that class where bricks are molded direct from the pug mill or chamber where the clay is tempered, without passing through other processes. It is extremely compact in form, and has but few details and those not of a complicated character.

Fig. 1 is a perspective view; Fig. 2 is a section through the machine, and Fig. 3 is a view of the aperture through which the clay passes into the mold.

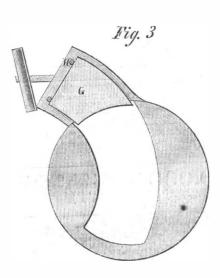
Fig. 1.

1.

formed and in the boxes; it remains to get them out. This is done in a novel manner. The reader will see two inclined planes-one at I, in Fig. 2, and another at J, Fig. 2. The former raises the box by the aid of a roller, K, and the latter throws the brick out. This is done by having a false top, L, exactly like a box cover with hinges. There is a short shaft, M, Fig. 2, which projects through the mold box and rests at bottom on the inclined plane, J, as clearly shown in Figs. 1 and 2. As the table runs round them, these planes push up the box, and one acting a little after The clay is placed in the chamber, A, and the mill the other, tip the brick out on the table, from whence

The lint lay upon a beam which was within four inches of a belt some fifteen inches wide and moving two hundred and twenty revolutions a minute. In the beam was an iron bolt, the head of which was toward the belt. From the belt to the bolt was passing a stream of electric sparks, which had set the cotton lint on fire. After attending to this case Mr. Motley, the agent, opened the casing of a similar belt in another mill. The beam in this case was fourteen inches from the belt, but the stream of electric sparks was at once seen jumping across the beam although it had not set fire to anything. Per-haps some of the cases of fire from supposed 'spontaneous combustion ' are due to electricity from machinery. The subject is an interesting one for investigation, and probably a profitable one."

VALENTINE found that the whole quantity lost by exhalation from the cutaneous and respiratory surfaces of a healthy man, who consumed daily 40,000 grains of food and drink, to be 19,000 grains, or three and one half pounds.



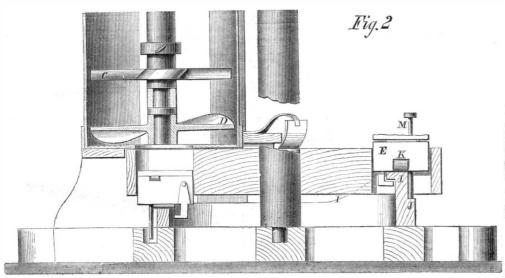
set in motion by the action of a sweep in the head, | it is afterward removed. These are the details, and | B. This pulverizes and intimately mixes the clay by beaters, C, on the main shaft. These have a the twist in them which causes the clay to be forced down to the bottom of the chamber. Here there is a spiral blade, D, whose office is to force the clay into the mold boxes, which are shown at E. These are ranged in rows about the circumference of a circular table. F, which revolves through the action of gearing, in a direction contrary to the blade, D, so that as the

GARD'S BRICK MACHINE.

in the model they work well.

Patents were issued Nov. 25 and Dec. 5, 1865. A patent is also pending on the machine through the Scientific American Patent Agency. For further information address E. R. Gard, No. 102 Lake street, Chicago, Ill. [See advertisement on another page.]

Electricity in a Cotton Mill. The Lowell (Mass.) Courier of March 23, says:



clay enters the mold the blade moves against it and i crowds it down compactly in the corners. As the table, F, continues its motion, the brick is carried with it, and the superfirous clay cut off by a slide, G, Fig. 3. This is retained in place by two stout wooden plugs, H which are strong enough for ordinary purposes; should any stone accidentally get in the clay and come in contact w'th the slide and the edge of the mold, the plugs will reak and thus allow it to yield, thereby saving more important parts of the machinery from injury. The bricks are now

"It is a general truth that friction developes electricity, and most workmen know that a macine belt at high speed by its friction with the air is highly electrified. It has for years been a common experiment for a workman to light gas burners by holding one hand to a fast-going belt and the other to the open burner. This matter was curiously demonstrated in the Appleton Mills of this city on Wednesday. A strong smell of fire being noticed, the premises were carefully searched, and a small quantity of cotton lint inside a belt casing, was found on fire.

It has been ascertained by means of the Sirene that the wings of the mosquito vibrate at the rate of 15,000 times a second.



## INVENTORS, MANUFACTURERS

The SCIENTIFIC AMERICAN is the largest and most wide y circulated journal or its class in this country. Each number con tains sixteen pages, with numerous illustrations. The numbers for a year make two volumes of 416 pages each. It also contains a full count of all the principal inventions and discoveries of the day. Also, valuable illustrated articles upon Tools and Machinery used In Workshops, Manufactories, Steam and Mechanical Engineering, Woolen, Cotton, Chemioal, Petroleum, and all other manufacturing and producing interests. Also, Fire-arms, War Implements, Ordnance, War Vessels, Railway Machinery, Electric, Chemical, and Mathematical Apparatus, Wood and Lumber Machinery, Hydraul-ics, Oil and Water Pumps, Water Wheels, Etc.; Household, Horticul tural, and Farm Implements—this latter department being very full and of great value to Farmers and Gardeners. Articles embracing every department of Popular Science, which every body can under-stand and which every body likes to read.

Also, Reports of Scientific Societies, at hom and abroad, Patenttaw Decisions and Discussions, Fractical Rec. es, Etc. It also con-tains an Official List of all the Fatent Claims, a special feature of great value to Inventors and owners of Patents.

I ubhancu	weeking, two volumes each year, comm	cheing sanuar
and July	TERMS.	
-		<b>Aa aa</b>

Per annum	\$3 00
Six months	1 50
Ten Copies for One Year	
Canada subscriptions, 25 cents extra.	Specimen copies sent free
Address	

MUNN & CO., Publishers,

No. 37 Park Row, New York City

Messrs. MUNN & CO, have had twenty years' experience in pro-uring Patents for New Inventions. Inventors who may have such business to transact can receive, free, all needful advice how to neeed

FROM THE STEAM PRESS OF JOHN & GRAY AND GREFT,