

A WEEKLY JOURNAL OF PRACTICAL INFORMATION, ART, SCIENCE, MECHANICS, CHEMISTRY AND MANUFACTURES.

Vol. XIII---No. 24. (NEW SERIES.)

NEW YORK, DECEMBER 9, 1865.

Improved Air Purifier.

The object of this apparatus is to filter and purify the impure air for respiration, to dry it when too damp, and, in summer, to cool it-somewhat as we would filter, purify, and cool foul water if obliged to use it for quenching thirst.


Practically it is found that when the charcoal, lime, and ice or water are properly provided, and the valve fully open, an apparatus occupying a space of only 15 by 23 inches on the floor, and 6 feet 6 inches high, supplies from 30 to 80 cubic feet per minute, in one constant current of perfectly pure air, dried and cooled to any desirable extent. It does this in any position in which it may be needed, without the necessity of specially receiving air from outside the apartment to form the current, and without any machinery of any kind to become disordered.

The materials used for purifying and cooling the air cause, at the same time, the circulation; and, when properly provided with these, it must continue to blow as long as the law of gravity continues to act. With it we can always sleep in pure air; and persons can even remain in the warmest and most filthy hospitals in the South, and, at the same time, be enveloped in, and breathe, an atmosphere as pure and as exhilarating as was ever breathed upon the hights of Oregon.

The expense of materials-that is, ice, lime, and charcoal-for providing a steady current of 50 cubic feet per minute, perfectly purified, and, in the hottest weather, cooled 20° and properly dried, has been less than two cents per hour in this city. Much of the season it is not necessary to cool it over 4° or 5° , merely enough to keep up the circulation through the disinfecting material.

placed lumps of unslacked lime. The air in contact with the lime gives off its moisture and its carbonic acid. This warms, rarefies, and causes it to rise. The air to supply its place enters through the valve door, E, and flows in the direction of the arrows. D is a deep drawer, with wire-gauze bottom, filled with | rent under all circumstances. charcoal. The air next flows up through this charcontact with the metallic roof, G through which it drawn at will by the stop cock, I.

gives off a part of its extra heat. It next passes over and through the fragments of ice in the chamber, A, where it is still further cooled and condensed, and falls down through the grate and the descending cold air flue, C, and is delivered through the opening, B, between the pillow and head board of the of animal and vegetable matter. These gases are



LYMAN'S AIR PURIFIER.

gauze bottoms of the drawers, L L, (Fig. 2), are alone, without the aid of lime, causes quite a brisk circulation. In any weather the lime alone will produce quite a steady current. Half a bushel of unslacked lime has blown night and day for ten days. apparently without a moment's intermission. Both materials acting together produce quite a brisk cur-

The spout, H, leads off the water, resulting from coal filter and the ascending flue, F, and comes in the melting of the ice, into a pan, from which it is

In the lower part of the apparatus, upon the wire-bed, as shown in Fig. 1. In hot weather the ice phureted hydrogen and compounds of ammonia. The first is always present where bilious and intermittent fevers, agues, etc., are generated, and, hence, is supposed by some chemists, to be a principal cause of these diseases; while, for the same reason, the sulphuret of ammonia is supposed by some chemists to be the prime cause of typus and typhoid fevers, etc. The charcoal seizes the ammonia, takes it into its little cells and causes oxygen from the atmosphere to unite with it, and thus forms dilute nitric acid and holds it there simple sour water, a harmless sur

carbonic acid and the compounds of ammonia and of hydrogen. The air first passes

It is well known that there are immense amounts

of minute particles of decomposing animal and veg-

etable matter floating in the air of cities, and more

or less in all inhabited districts. There are also the

deleterious gases, the products of the decomposition

through the lime. One hundred pounds of lime will absorb twenty-four pounds of carbonic acid gas even when slacked or saturated with moisture. Its power for absorbing other impurities is also well known, as it has long been in use for destroying offensive smells.

After leaving the lime, the air next passes in a zig-zag direction through the charcoal filter.

Experiments have repeatedly shown that each cubic inch of charcoal will absorb about 90 cubic inches of ammoniacal gas, about 80 of sulphureted hydrogen, and considerable quantities of other gases.

But this cubic inch of fresh-burned charcoal is not a mere sponge for holding impurities. Each one of its many thousand little cells is really a beautiful chemical laboratory, perfectly fitted up for decomposing impurities and storing away their products where they can do no harm. The most filthy exhalations, consisting of the minute particles of decomposing animal and vegetable matter, are collected by this charcoal, apparently as a filter of magnets would collect the minute particles of iron floating through it in the air. Here, in these little cells, these impurities are decomposed, and here their elements are stored away.

The most disgusting gases-the products of putrescence-are sul-

^{\$3} PER ANNUM IN ADVANCE

stance. In the same way each cubic inch of charcoal will absorb enough of sulphureted hydrogen to instantly kill a dozen men, it Dupuytren and Thenard's experiments are reliable; and combining oxygen with it forms a few drops of dilute sulphuric acid, which may all be taken with impunity by a single child. These dilute acids remain in the charcoal until it is reburned.

According to Dupuytren and Thenard the 1-1500th of this gas in air is instantly fatal to a small bird; 1-1000th killed a middle-sized dog; and a horse died in an atmosphere which contained 1 250th of its volume. It does the mischief by decomposing the blood in their lungs when inhaled by them.

Finally, the air passes through the fragments of water on the surface of this ice is also a powerful absorbent of these

impurities. It absorbs sulphureted hydrogen, and also deprives the air of any compounds of ammonia.

"Ammoniacal gas has a powerful affinity for water. Owing to this attraction, a piece of ice, when placed in a jar of ammonia, is instantly liquified, and the gas disappears in the course of a few seconds. Davy, in his 'Elements,' stated that water at 50°, when the thermometer stands at 29.8 inches, absorbs 670 times its volume of ammonia. According to Thompson, water at the common temperature and pressure, takes up 780 times its bulk."--- Turner's Chemistry, article "Ammoniacal Gas."

The air is also dried by coming in contact with the ice. By being cooled its capacity for moisture is lessened, and the moisture is deposited on the cold surfaces of ice even more abundantly than upon the pitcher of ice water.

The following table shows the amount of moisture contained in one cubic foot of air when saturated, at different temperatures: --

	Grains.
At Zero	0.18
32°	2.35
40°	
50°	
60°	
70°	
80°	
90°	
100°	
100	

An inspection of the above table will show that if the air is 80° temperature and saturated, it would be possible to reduce its moisture from 10.73 grains to 2.35 grains per cubic foot by simply passing it through fragments of ice broken sufficiently

before putting it in this apparatus, with the lime and charcoal left out, and received from it over $21\frac{1}{2}$ pounds of water. The $2\frac{1}{2}$ pounds of water were rendered exceedingly disgusting to the taste by the filth that had been collected from the atmosphere in their passage through the ice.

Here, then, we have in this apparatus three of the most powerful absorbents of impurity known, and when they are properly supplied, the air passing alternately through each, is rendered absolutely pure.


In order that the person shall always be immersed in pure air, the bedstead is made with its sides raised near the head and foot, as shown, and strong curtains are hung inside on the buttons, S S, Fig. 1. This forms a sort of reservoir, or bath. The pure air, which even in cold weather is 3° or 4° cooler than the other air of the room, is flowing in near its bottom, between the pillow and purifier, or head board, as shown by the arrows. The current is generally broken up by a sort of screen before the pipe, and it moves slowly over the pillow. This cool air may be felt flowing over the top of the reservoir where the side is lowest. If the curtain is let down the cool air may be felt pouring out toward the floor. While the bed is occupied, the curtain should always be kept tightly closed.

The apparatus is also combined with desks, and made in various other forms. Rooms are easily and cheaply cooled in warm weather, and ventilated with it. In such cases, even when the temperature, as shown by the thermometer, is not lowered, the air, on account of its purity and dryness in hot damp wea her, seems 10° lower.

Patents for this invention have been procured in this country and Europe through the Scientific American Patent Agency, and further information may be obtained by addressing the inventor, A. S. Lyman, at No. 212 Second avenue, New York.

Steel Pens.

Swedish iron is said to be the best material for ice. Here it is washed as by a hail storm. The pens. It is converted into steel on the old plan in a



LYMAN'S AIR PURIFYER.

subsequently hardened by tilting, casting into ingots, and rolling it into thin sheets. The consumption of steel in this way is enormous. As much as four-andtwenty years ago it amounted to 120 tuns annually, and was equivalent to about 2,000,000,000 of pens. This quantity is now greatly increased in consequence of the penny postage and the improvements in steel-pen manufacture. Some idea of it may be gathered from the fact that pens may now be bought by the trade at 4d. per gross, the box included, and that there are houses which produce 20,000, 30,000, and even 50,000 pens daily throughout the year. The art of steel-pen making has never been brought to greater perfection than in the manufacture of lithographic "crow-quill" steel pens. They are very small, as the term indicates, and are adapted to the finest shading. Their chief use is in tracing in crimson lake, and also in lithographic ink on transfer paper," which has the remarkable property of discharging all its inked line on the stone, so as to make a complete transfer of the writing or drawing.

GLYCERIN OINTMENT.-Melt together spermaceti, oz., and white wax, 1 drachm; put them into a stone mortar, add glycerin, 1 fluid ounce, oil of almonds, 2 fluid ounces, and rub them together until cold. Used for chapped hands, etc.

© 1865 SCIENTIFIC AMERICAN, INC

Independence vs. Impudence.

There is no trait in a workingman's character which commands more ready respect than'a manly independence. This is true of employer as well as apprentice boy. A man of known independence is treated with respect and consideration by those holding superior positions; and why? Simply because that any treatment short of proper, will not be endured. The independent man knows his rights and dare maintain them.

Independence is always founded upon ability; the workman feels his capability to sustain his position without cringing to the frowns of elevated incapacity, or bowing submissively to unmerited censure from purse-proud, ignorant employers.

Independence, while demanding proper treatment for its possessor, dare, at the same time, give the same to all others, irrespective of position. An independent man, while demanding an apology where one is required, has the manliness, if in error, to make one himself to either superior or inferior.

> Independence, like all genuine, meritorious traits, is liable to be counterfeited, and its counterfeit presentment is impudence, which is al. ways founded upon just the reverse of principle, from which springs true independence.

> Impudence is always the signboard of ignorance; the impudent workman knows not what treatment he should receive from his employer, or how, in return, he should behave toward him, but thinks that a saucy tongue is always in order, and that, upon all occasions, it is proper for him to show the little respect he has for his employer or his fellow workman. This is to be regretted, from the effect it has upon those just entering upon life as mechanics; they invariably consider the least restrictions upon their actions as meriting insubordination; the impudent, incompetent, is made their beau ideal of what an independent man ought to be, while the unostentatious worth of the really independent man is looked upon as a truckling fellow, one who will suffer in preference to assuming a selfdefense. A greater mistake is never made than when impudence is considered a mark of moral courage, for the two are never found in the one person, while true, unostentatious independence is always allied to and accompanied by true courage.

Impudence is ever trying to hide fine. We have carefully weighed 20 pounds of ice | furnace, or by the new process of Mr. Bessemer, and | its defects by bluster and assumed worth, knowing well that if it could be turned inside out that it would be found to be utter worthlessness; while independence is satisfied to let time and circumstances define the true bearings of all minor questions.

Men, as well as apprentices, should bear in mind that impudence is not independence; also, that while an impudent man is never independent, an independent man is never impudent.-Fincher's Trade Review.

PATENTS ISSUED THIS YEAR .- The number of patents issued since Jan. 1, 1865, is 6,220. The estimated number to be issued during the coming month is 450, making a total of 6,670 for the year 1865. The number issued in 1864 was 5,220.

THE American Academy of Arts and Sciences has given the Rumford gold medal to Prof. Treadwell , of Cambridge, "for improvements in the management of heat, made and put in practice by him in constructing cannon of a series of coiled rings, in the vear 1842."

THE Indiana Legislature lately passed a resolution inquiring into the expediency of licensing locomotive engineers, making them all pass examipation as to qualifications, moral character, etc.

LATEST FOREIGN INTELLIGENCE.

SERPENTINE .- Among the ornamental building stones introduced during the past fow years in the buildings of London, and other large cities, granite and serpentine have advantages which no other stones yet tested can claim-great durability combined with extreme beauty. The fracture of the common serpentine is harsh and brittle, but that of the commercial serpentine is concoidal, breaking in flakes like slate. It is adapted for taking the finest carving, and wears even better than granite, inasmuch as lichens (which, of course, harbor insects and retain damps) will cling to granite, but not to serpentine. Several church towers in the neighborhood of the Lizard illustrate this fact. Serpentine also retains its polish out of doors. In the Geological Museum at Oxford there were recently a number of columns representing the various limestone marbles and ornamental stones. The roof of the museum was removed, and continued to be so, the columns being meanwhile wrapped round with hay bands. When this covering was removed on the serpentine and granite the polish remained perfect, and upon those stones only. It will no doubt be interesting to numhers to knew the comparitive degrees of strength of serpentine, Portland stone, and Devonshire marble, and, therefore, the statistics of the test made before the committee of the Institute of British Architects, on Aug. 7, last year, is subjoined. The shafts of each material were 1 foot in length and 3 inches in diameter. The trial resulted as follows :-

First fracture.	Broken.
Tuns.	Tuns.
Portland stone, No. 1 7.3	10.25.
Portland stone, No. 2 8.7	8.7
Devonshire marble	10.7
Serpentine, No. 1	16.25
Serpentine, No. 216.92	17.62

The figures relating to the fractures represent the hydraulic pressure applied, and indicate the superior weight-bearing qualities of serpen ine. Thus it is shown that in regard to polish, hardness, strength, durability, and beauty, serpentine is a stone that is very desirable for the ornamentation of buildings, and in an age when the adornment of private dwellings and public edifices is held to have an effect in increasing the refinement and taste as well as the wealth of the country, the extension of this useful branch of manufacture may be regarded with satis faction, not only in the interests of a company whose management has been characterized by energy and enterprise, but also in the interests of the public, and of Cornwall especially.

[In Middlefield, Mass., says Feuchtwanger's "Trea tise on Gems," there is a bed of serpentine onefourth of a mile wide and six miles long; enough to supply the whole world .- EDs.

The Mechanics' Magazine says:-"It has been decided to adopt throughout the naval service a new pattern of quill friction tubes, fitted with loops and studs, on the gun, the detonating hammers and tubes, as well as the friction tubes now in use, being accordingly withdrawn, and the new tubes universally adopted. All guns now in store at the home stations, whether in ships, in commission, or in the steam reserve, are to be fitted with the stud, and the vents enlarged at the top, as recommended. Ships now on foreign stations will retain the present proportion of detonating tubes until put out of commission.

MANUFACTURE OF WELDED IRON TUBES .- In the ordinary manner of constructing heating furnaces used in the manufacture of these tubes the furnace is made in two compartments, each compartment being provided with a fire-grate. One of the said compartments is called the back hole or warming furnace, and the other is called the welding furnace. The skelp, or partially formed tube to be welded, is first heated in the back hole or warming furnace, and afterward transferred to the welding furnace where it is raised to a welding heat. The invention of Mr. James Fisher, of West Bromwich, consists in dispensing with the fire-grate at the back hole or warming furnace, and in so constructing and arranging the said back hole or warming furnace and the welding furnace, that the warming furnace shall be heated by the waste heat from the welding furnace. He builds the warming furnace and welding furnace side by side in the ordinary manner, but builds the of their tents, it renders them impermeable, and pro.

the welding furnace in the ordinary way, excepting that he closes the end of the said furnace, instead of making it communicate directly with the stack. He perforates the wall separating the two furnaces with a series of holes, through which holes the flame and heated air from the welding furnace pass into the warming furnace, and from thence to the stack. By this arrangement the two furnaces are heated by the fire from one grate-namely, by the fire of the welding furnace grate. It is claimed, that by constructing the heating furnaces according to this invention great economy is effected in the fuel employed.

THE Bellerophon is ordered to be fitted with a light iron head in order to lessen the force of the large wave now thrown up by the frigate when going through the sea at full speed, and, at the same time, to give her head a handsomer appearance than it at present possesses. During the time the improvements are being effected alterations will be made in the screw propeller, the recent trials having shown that the principal cause for the comparatively low rate of speed realized was the character of the screw fitted to her, which was much too ponderous.

THE extreme heat, which prevailed on the continent during the vintage, produced a curious result. The grapes being in general very ripe fermented in the vats with extraordinary rapidity. A great portion of the saccharine matter had not time to be converted into alcohol, and the wine, on account of the saccharine matter remaining in it, will ferment for a long time in the cask.

THE fish in the river Thames are bearing testimony to the beneficial effects of the main drainage scheme. The chairman of the Metropolitan Board of Works at the last meeting stated that Mr. Webster had sent him a fine roach that was caught in front of the Parliament Houses. He kept it for three days, but could not keep it longer. Since then other specimens of roach and dace have been caught there.

The Best Substance for Making Cloth and Leather Water.proof.

Dr. F. Grace Calvert, F.R.S., F.C.S., in one of his recent lectures on chemistry applied tothe arts, introduced the interesting and valuable invention of one of the most learned and eminent chemists of England -Dr. J. Stenhouse, F. R. S.-who has devised quite a new method of water proofing vegetable and animal tissues and fabrics. Previously to his discovery, the modes of water-proofing consisted in using bees-wax and various kinds of drying oils, such as linseed, the siccation of which is enhanced by boiling them with peroxides of lead or manganese. Further, you are all aware of the extensive use which has been made of caoutchouc and gutta-percha for water-proofing purposes. Dr. Stenhouse's water-proofing material is a white solid substance, having no odor, undergoing no change through the action of the atmosphere, and which has acquired of late great popularity, by the application which has been made of it as an illuminating and lubricating agent-I mean paraffin, the discovery of which, in a commercial point of view. and its introduction into public notice, are due to Mr. Young, of Bathgate, near Glasgow, who has established one of the largest manufactories in the world for the production of this article, notwithstanding is was considered a commercial novelty in 1852. Dr. Stenhouse found that if he employed pure parafin for water-proofing, owing to its tendency to crystallize. it would not adhere sufficiently to fabrics. He therefore conceived the happy idea of adding to it a few per cent of linseed oil, which overcame the defects presented when paraffin was employed alone, effecting a better adhesion between the water-proofing material and the textile fabrics, and rendering leathers more flexible. Dr. Stenhouse melts together paraffin oil with a few per cent of linseed, as above stated. He runs the whole into cakes, and, in order to apply this water-proofing agent, he heats the cake and rubs the materials over with it, or spreads the melted mixture over the fabric by means of a brush. His process is applied with great advantage by Messis. Silver & Co. to the water-proofing of soldiers' tents and other materials of that class, to the great com fort of the soldiers, for, without increasing the weight warming furnace without any fire-grate. He builds teets the men from rain and its attendant discom. that of cast iron is 25,000 lbs.

fort and danger. Another most useful application of Dr. Stenhouse's water-proofing material is the rendering of leather impermeable. By examining the specimens you will immediately see the immense advantage that cavalry will derive from having their saddles rubbed over with this preparation, as it renders the leather incapable of absorbing moisture, and enables the soldier to mount his horse after heavy rain with as much comfort as if it had remained under shelter. It also renders the soles of shoes quite impermeable, and at the same time communicates to them great flexibility, so that the boots of navvies and other similar articles are rendered far more useful and durable, as we all know that the constant wetting and drying of leather expedites in a marked manner its decay. There is one more application of Dr. Stenhouse's water-proofing to which I should wish to call your special attention, as it is of interest to the manufacturers of Manchester and of Lancashire generally. In those districts large quantities of what are called water-proofing materials are used in packing the goods, and preserving them from external wet or injury. Many of these materials are made by covering a coarse calico fabric with a coating of boiled linseed oil, but this class of packing is very imperfect, and loses its strength rapidly, especially in hot climates, owing to the fact that boiled oil absorbs oxygen and carries it on to the fiber, oxidizing it, and, thereby, soon destroying its tenacity. By applying Dr. Stenhouse's process to the fabric previously to the drying oil, not only is great impermeability attained, but the fiber, being saturatad with paraffin, is preserved from the subsequent oxidation which it would undergo under the influence of the atmosphere in the presence of the boiled oil alone.

New Silver Salt.

It is stated that M. Meynier, of Marseilles, is manufacturing a salt which he calls an ammoniacal nitrate of silver, or nitrate of silver and ammonia analogous to the ammoniacal sulphate of iron introduced by him for developing.

The advantages M. Meynier claims for his new salt are the following:--It is much more sensitive to light than nitrate of silver, and, therefore, the time of exposure with this salt is much shorter. The image obtained is sharper, and the sensitive plate can be kept in good condition for a longer time before exposure. Paper sensilized with this salt is also more sensitive, and its use does not necessitate so much care in the selection of a paper, as a paper which will not give passable pictures with the ordinary silver bath will yield good pictures with the new preparation. Another advantage claimed for this salt is that it dispenses with all necessity for ammoniacal fumigation of albumenized paper, giving regults equal in all respects to those obtained on fumigated paper. It is used in the same proportions as nitrate of silver for forming the baths. For negatives on collodion or albumen, the bath should be slightly acidulated with glacial acetic acid, in the proportion of two or three drops of acid to four ounces of solution. The solution for paper pictures, on the contrary, should be renlered alkaline by adding thirty or forty minims of iquid ammonia to a quart of solution. The salt should always be dry and quite neutral before being used; if it be acid, a little more ammonia must be used in the bath for paper. Last, and not least, the price is such that a saving of thirty per cent of the nitrate of silver now used is expected.

M. Niepce de St. Victor promises in his next memoire to describe a new mode of preparing a silver plate, by which he obtains not only the natural colors, black and white, but the luster of metals and the sparkling of precious stones. The labors of this savant are extraordinary, and among all workers in our science none engage in more delicate and refined researches, or in the pursuit of experiments for results so marvelous, as the eminent philosopher of the Louvre.

THE cohesive force of the best red sealing wax has been proved to be equal to 1,500 lbg, per square inch, and that of the black sealing wax rather more than 1,000 lbs. to the square inch; the deficiency in the latter is attributed to the diminished quantity of lac used in the composition. The cohesive force of solid glue was found to be 4,000 lbs. per square inch;

The Scientific American.

WATER-PROOF GOODS.

On page 17, of the present volume of the SCIEN-TIFIC AMERICAN, we noticed the rapid progress of manufacturing in Bridgeport, Conn., and spoke of the American Water-Proof Company as being about to start a large concern at that place. Since our notice the works of that company have been started, and a somewhat extended account of its operations appeared in a late number of the Bridgeport Standard-an enterprising and well-edited journal published in that city. The President of the company is Hon. Thomas A. Jenckes, Member of Congress from Rhode Island.

The goods are manufactured under patents granted to Thomas Crossley, agent of the works. The articles manufactured consist of carpets, piano covers, window hangings, water-proof cloth, etc., and an article composed of wool, silk, fur, cotton, flax or other animal or vegetable fiber, in combination with a water-proof compound, which renders the article, when complete, water, dust, wind and moth proof, and, at the same time, imparts to the fabric a firmness of structure and brilliancy and permanency of color. The wool is received at the factory in the fleece, and is passed through the various processes necessary till it comes out ready for the market.

For many years Mr. Crossley has been giving his attention to the manufacture of an article of carpat by the stamping process, which should excel all others in durability, beauty, and price. In prosecuting this work he has met, like all inventors, with many serious obstacles. He invented the first power press ever used for the printing of carpets, a huge mammoth machine, which stands on the first floor of the factory. Before this, however, he tried cylinders, printing after the method of calicoes, delaines, etc., but this would not work. He then invented the mammoth press, and had the designs cut into wooden blocks, but the dye and steam caused the blocks to swell and crack so that they too had to be laid aside. He then formed an idea of electrotyping his pat terns, but here again he met with difficulties which electrotypists assured him they could not overcome. Ascertaining the nature of these difficulties he applied himself personally to the task, and was rewarded with success. The next step was to get the designs from which to take the wax impressions, and he originated a very simple, novel, and effectual way of doing it. The room in which this is done, looks like the composition department in a printing office. There are the fonts of types, only instead of having letters on their face, they are perfectly smooth and flat. The patterns are placed before the workmen, the same as the copy before the compositor, and he proceeds to set it up, each color by itself, and, when complete, the form is locked up, and the impression on the wax made, after which the usual mode of electrotyping is gone through, and a metal plate produced, which works under the press.

The materials used in the manufacture of carpets by this process are so firmly and compactly put together by the water-proof compound as to insure them durability. The colors are fastened by steam-Colors made upon any animal fiber, such as ing. wool, silk or fur, are rendered vastly more durable by this process than simple dyeing. The principal reason is, that steam is hotter and more searching than warm water. Steam expands the fiber which is, when in a healthy condition, hollow or tubular, and forces the color inside the fiber, which, exposed to cold water, as in washing or rinsing, becomes collapsed or flattened, and is made thus to retain the color forever afterward. In the ordinary proc ess of dyeing, the deposit is made on the outside of the fiber, and, consequently, soon wears off or is destroyed by the rays of the sun. This is the chief reason why steam colors are fast, and dyed colors fugitive; not as is generally supposed on account of the peculiar nature of the drug used. The brilliancy and permanency of the color, scarlet, is not the result of the powerful nature of the cochineal used in dyeing, but because the effect of the drug cannot be obtained except the yarn or cloth is boiled in the liquor. It is the boiling that fastens the color, and not the drug-the latter simply gives the shade required. Steaming colors, as it is done by the Company, makes them all alike fast, for all pecially one recommended by Mr. Sutton, as follows: are exposed to the same degree of heat.

THE PROGRESS MACHINE WORKS.

It is always pleasant to put on record instances where energy and ingenuity have been rewardedwhere men, firm in the faith that success in life was certain it they did but set to work manfully, determinedly, with a conviction that brighter days were beyond. There are many men in this country that fare sumptuously every day, whose early lives were continual scenes of want, and whose opportunities for education were extremely limited. They have attained what all men seek-riches-by steady adherence to one point, to one line of business, and have suffered nothing to turn them aside.

We lately visited a machine shop in this city, that of Messrs. A.& F. Brown & Co., at Nos. 57,59 and 61 Lewis street, that led us to the reflections above. These men began business in a verysmall way. They had no capital to speak of, and willingly took such jobs as they could find, and did them well. That was the great point-they did the work well-so that those who hired them once did again. In this way they created a reputation for good workmanship, which was the best capital they could have had.

Tney went to merchants and solicited jobs of repairing, no matter how small or trifling, and, having done them, received their pay. From such small things greater ones sprung, and they now occupy three large three-story buildings in Lewis street, this city, Nos. 57, 59, and 61, which they call the Progress Machine Works. Here they build oscillating steam enginesof a novel pattern, quartz crushers, grain elevators, steam pumps, and a varie y of general machinery They also cut gears, or cog wheels, for a number of different machine shops, some of them the largest in the city.

The oscillating engines built by the Messrs. Brown can be found illustrated on page 255 of the current volume, and they have recently designed a very novel and efficient pump, which seems to bevaluable. They manufacture a safety governor, which, by a very simple arrangement, stops the engine immediately if the belt runs off, so that no damage is caused by the engine attaining a high speed. This governor should be on all steam engines.

We can commend these machinists to public favor, for we believe them to be imbued with the right spirit—with a desire to make none but the best machines with the best workmanship.

New Photographic Processes

Cosmos states that M. Julius Schnauss has discovered that an aqueous solution of the soluble constituents of dried raisins, deprived of the tartrate of potash therein contained, is a photographic agent of considerable value in the dry collodion process. It does not matter what sort of raisins are used, the different descriptions only causing variations in the process according to the greater or the less quantity of sugar they contain. The solution is prepared by boiling for several minutes 100 grains of dried raisins in 500 grammes of distilled water; the liquid should be filtered when cold, and crystals of tartrate will soon be deposited. All the other con stituents of the juice of the raisins will be found in the remaining liquid. If the water in which the raisins had been boiled had been filtered while warm, some of the tartrate of potash would have remained in solution, and had a pernicious effect on the collodion film. The sugar contained in the solution is the glucose, into which the grape sugar is changed during the dessicating process. The following are the different manipulations which constitute the new process of M. Schnauss :-

The glass plate is first covered with gelatin or india-rubber, as in Major Russell's process, to support the collodion film. Any collodion of commerce may be used, as its composition does not make much difference in the resulting picture. The coated plate is next immersed in the silver bath, and afterward scrupulously washed in water till it contains no free nitrate, the raisin [solution being then flowed over it two or three times. The plate is then washed once more and allowed to dry in the dark. The time of exposure with these plates varies from thirty to sixty seconds, according to the quality of the lens, subject, and light; so the process is rather a rapid one. M. Schnauss prefers an alkaline developer, es-One part of carbonate of soda is dissolved in 500 weighs only 32 tuns.

parts of water; this is allowed to act on the plate, after which it is poured off into the developing glass, and twenty drops of a two-per-cent solution of pyrogallic acid in alcohol added. This' is next poured over the plate, and rapidly develops a phantom image; but before the intensification is proceeded with it is necessary to apply a weak solution of acetic acid to the plate to remove all traces of the alkali, and so prevent fogging. The picture is then intensified with pyrogallic acid and nitrate of silver in the usual man-The process is both simple and rapid in its rener. sults, but the plates so prepared will not remain in good condition more than forty-eight hours. Their keeping qualities are not good.

The same number of Cosmos contains a method of intensification by means of a double cyanide of iron and uranium. One solution of ferrocyanide of potassium is prepared, and another of sulphate of uranium, and at the moment they are required for use the two solutions are mixed in equal proportions. When the two are mixed decomposition takes place, sulphate of potash and a double cyanide of iron and uranium remaining in solution. When this is poured over a negative already fixed, the double cyanide turns all the reduced silver on the image to a deep brown color. By means of this intensifier, says M. Hermann Selle, the tone of the • negative may be deepened as much as is judged necessary, but if the solution be very concentrated the action is instantaneous. The negative blackens very much in drying, but after varnishing it recovers its former degree of intensity. This method of intensification is considered a very good one for the reproduction of engravings, since the deposit is both vigorous and regular.-British Journal of Photography.

New Photographic Developer..

M. B. de Montfort has discovered a new developer, with which he is so pleased that he says that, when photographers have once tried it, they will thenceforth use no other. "I do not," he says, " say that the idea of mixing sulphate of copper with protosulphate of iron is new, but I make the mixture in a different manner and in entirely different proportions to those hitherto tried by any other photographers.

"I first dissolve five grammes of sulphate of copper in 100 grammes of common water. When the solution is complete I add to it 200 grammes of a saturated solution of protosulphate of iron. I next add five grammes of nitric acid, as well as 1,500 cubic centimeters of water, and filter the whole.

"This developer brings out the image very rapidly, yet it is not necessary to pass it over the plate so very quickly, to avoid stains and spots, as is the case in a very strong iron developer. I never have stains or spots. But that which is a most decided advantage is, that the intensification can be proceeded with with the same solution, without taking the trouble to employ new. It suffices to pour it back into the developing glass, and to add five or six drops of a threeper-cent solution of nitrate of silver. The intensification may be commenced immediately without even washing the plate, and will proceed without stains and much more rapidly than with the pyrogallic acid used by most photographers, after the development with iron. However, if the time of exposure has been right, there will be no necessity to intensify at all, as the developer will at once give a vigorous and transparent image. The process is evidently an economical one, both as regards materials and time. The collodion I commonly use contains nothing but iodide of ammonium and bromide of cadmium.'

Should other photographers obtain the same results, it is evident that this developer must come into common use, and we recommend a trial of this new process by our English readers .- British Journal of Photography.

IRON CARS .- A correspondent suggests that if cars were made of iron there would be an immense saving ot life and limb. He instances that, in the summer of 1862, he accompanied an excursion train from Cambridge to Portsmouth, when there was a collision which killed and wounded many passengers. One car in the train was made of iron, and not one person suffered injury.

A GENTLEMAN named Frye has invented a traction engine for hauling carriages on common roads which

RECENT AMERICAN PATENTS.

The following are some of the most important improvements for which Letters Patent were issued from the United States Patent Office last week; the claims may be found in the official list:--

Sewing Machine.-This invention relates to a cloth guide for a sewing machine, which is composed of a fork with three or more prongs, so that the strain on the material to be sewed, as the same is drawn through the guide, produces the requisite friction, and no basting is required. By giving to the prongs of the forked guide an oblique position, the material to be sewed is carried up against the gage, and by using two or more guides placed side by side, or one above the other, two or more pieces of material can be sewed together, and a straight seam can be produced without basting. An adjustable gage, applied to the prongs of the guides, serves to regulate the position of the different pieces of material in relation to each other. The guide or guides are used in combination with the ordinary gage, which is adjustable, on an angular guide bar, in such a manner that when the guides and gage are not needed they can be pushed back and turned up on the side of the standard supporting the needle slide and mechanism for operating the same, and when said guides and gage are required, they can be readily adjusted in the desired position. Albin Warth, of Stapleton, N. Y., is the inventor.

Fan.—This invention consists in forming the body of a fan of one or more thin sheets or veneers of any desired kind of wood, fastened together by glue, cement, or by any other proper means, and attached to a suitable handle or stick, and also in imparting stiffness and strength to any and all kinds of fans, whether made of paper, card, silk, wood, etc., by forming and placing upon and entirely around their outer edges or rims a proper shaped metallic band or bands, which are securely fastened thereto in any suitable manner. Benj. M. Smith, of New York City, is the inventor.

Attachment for Locks and Latches.—The object of this invention is to obtain a simple, economical, and burglar-proof attachment, which may be applied to all kinds of locks and latches without injury to the door, and which will render any ordinary lock or door to which said lock may be applied secure against burglary—the device being capable of being used as a night latch, or as an auxiliary attachment, or so as to form the only means for operating the bolt. Alonzo E. Dietz, Brooklyn, N. Y., is the inventor.

Turn-table for Railroads.—This invention relates to a new and improved manner of pivoted turntables for railroads, whereby the former are allowed to turn with but little friction, and the pivot kept in a proper lubricated state at all times. The pivot consists of a ball and socket, the latter being composed of two parts, and the lower portion made in the upper end of a fixed standard, the upper part of the socket being in a metal plate connected by rods to the standard, and all arranged and covered by γ a cap. J. I. Kinsey, of South Easton, Pa., 13 the inventor.

Well.—This invention relates to wells which are made by sinking or driving a tube into the ground without first digging or boring a hole for it. One mode of making such a well is to drive into the earth a tube whose lower end is brought to a point, and which end is perforated, so that after the tube has been driven down to the place where water is found, such water can enter the tube through its perforations, and can then be pumped up by a piston in the ordinary way. This invention is meant as an improvement on that mode, and it consists in driving down a soil pipe of sufficient length to reach a vein of water, and which pipe is lessened in diameter at a certain point near its lower end within it by a tapering swell. The cylinder or pump barrel is made conical or tapering at its lower end, and is, moreover, perforated in that part. On letting the barrel down into the soil or driving pipe, which pipe constitutes the well tube, its conical perforated end passes the said contracted part, but the part of the barrel which is of full size is stopped at the throat of the contraction and becomes wedged fast. The piston works in that part of the pump barrel which is

barrel is contracted within, or has an internal flange against which the piston strikes when it is pulled up higher than its working stroke, and thereby loosens the barrel from the well tube, so that it can be drawn to the top of the well. James H. Bump, of Unadilla, N. Y., is the inventor.

Tobacco Cartridges.—This invention consists, essentially, in stiffening their bottoms so that they can be screwed down upon a tube leading to a smoking pipe or tube, and be sustained thereon without a bowl. The bottoms of the cartridges may be made of stiff thick paper, or other material, having a perforation through their centers, to enable them to be connected to a smoking apparatus. The perforation may be covered by a perforated diaphragm which will allow air and gases to pass, but will arrest fine particles of tobacco and ashes. A. C. Breckenridge is the inventor, and has assigned his patent to H. J. Hale, of No. 16 Beekman street, New York.

Hat.—The object of this invention is to improve gentlemen's hats, especially that class of hats whose bodies and brims are flexible, or made of flexible material, although it is applicable to all kinds of men's hats. It consists in placing around and attaching to the body of a hat at the place of its junction with the brim, or of incorporating in or with the body of a hat at that place, a wire spring, whose ends are united to form an unbroken ring. When the spring is placed on the outside of the hat, it is securely tacked to the body in or along the joint, where it will be concealed by the hat band, which is next placed over it. D. W. Gitchell, of No. 63 Broadway, New York, is the inventor.

Self-acting Brake.—This invention relates to an improved self-acting wagon brake, and it consists in having the brake shaft connected, in a novel way, with the front bolster of the vehicle, the bolster applied to the vehicle, the front end of the perch or reach slotted, and all arranged in such a manner that the front bolster will, under the gravity of the load, in Jescending an eminence, be made to serve as a lever to actuate the brake shaft and apply the shoes to the wheels. The invention further consists in applying and arranging the shoes in such a manner that they will not interfere with the backing of the vehicle. C. A. Smyth, of Charleston, Ill., is the inventor.

Process for Treating and Cooking Food.—This invention consists in a new process of treating and cooking food, wherein the substances to be cooked are inclosed within tight cans or vessels and treated in a steam-tight vessel or boiler under a heat exceeding that which marks the boiling of water in the open air, and in such a way as to shut off the access of atmospheric air, and the escape of vapor or volatile matter and aroma from such substances; or such substances may be treated in the boiler without first placing them in cans. Samuel S. Fitch, M. D., of New York, is the inventor.

Liquid Cooler.-This invention relates to a cooler for beer and other liquids, composed of series of chutes placed in an inclined position, and communicating with each other by means of suitable curved aprons in combination with chambers secured to the under sides of the chutes, and communicating with each other by means of similar pipes, in such a manner that the beer or other liquid to be cooled can be made to run down successively over the several chutes, while, at the same time, water or other cooling liquid is caused to run in an opposite direction through the chambers under said chutes, and the beer or other liquid to be cooled, while running over the chutes, is exposed on one side to the cooling influence of the atmosphere, and on the opposite side to that of the water or cooling liquid, and the operation of cooling is effected rapidly, and with little labor or expense. Chas. P. Zimmerman, of Newark, N. J., is the inventor.

a certain point near its lower end within it by a tapering swell. The cylinder or pump barrel is made conical or tapering at its lower end, and is, moreover, perforated in that part. On letting the barrel down into the soil or driving pipe, which pipe constitutes the well tube, its conical perforated end passes the said contracted part, but the part of the barrel which is of full size is stopped at the throat of the contraction and becomes wedged fast. The piston works in that part of the pump barrel which is above the contraction. The upper end of the pump

© 1865 SCIENTIFIC AMERICAN, INC

two parts, and the upper part of the valve is free to work steam-tight against the 'cover of the valve chest, whereas the bottom of the valve, at the same time, works steam-tight against the seat or bottom of the valve chest, and the valve is perfectly balanced. This patent was issued Nov. 21, 1865, to Stephen D. White, of Centralia, Ill.

Curious Obstacles to the Establishment of the Telegraph in India,

From an article in the *Atlantic Monthly*, for Dec., we extract the following passages:---

"The establishment of the electric telegraph in India presented some curious as well as difficult problems. In the first place, it was discovered that the air of India is in a state of constant electrical perturbation of the strongest kiud, so that the instruments there mounted went into a high fever and refused to work. Along the north and south lines a current of electricity was constantly passing, which threw the needles out of gear and baffled the signalers. Moreover, the tremendous thunder storms ran up and down the wires, and melted the conductors; The Monsoon winds tore the teak posts out of the sodden ground; the elephants and buffaloes trampled the fallen lines into kinks and tangles; the Delta aborigines carried off the timber supports for fuel, and the wire or iron rods upon them to make bracelets and supply the Hindoo smitheries; and the cotton and ice boats, kedging up and down the river, dragged the subaqueous wires to the surface.

"In addition to these graver difficulties were many of an amusing character. Wild pigs and tigers, scratched their skins against the posts in the jungle and porcupines and bandicoots burrowed them out of the ground. Kites, fishing eagles, and hooded crows came in hundreds and perched upon the line to see what on earth it could mean, and, some times after a thunder storm, when the wires were wet, were found dead by dozens, the victims of their curiosity. Monkeys climed the posts, and ran along the lines, chattering and dropping an interfering tail from one wire to another, which tended to confound conversations with Calcutta."

Condensed Correspondence,

Messrs. Quarterman & Son write us, saying that a convenient way to keep cisterns clean is to insert a wire-cloth funnel in the top of the leader pipe, so as to prevent leaves from getting down.

Mr. W. McCracken, of Princeton, Ill., writes us a long letter on cotton cultivation, which we cannot publish entire. He says, however, that a great deal of the cotton grown at the South is upon hilly and stumpy ground, and in other situations which render the operation of a machine, as well as for picking the machine itself, an impossibility.

Mr. J. Henry Potter, of Bridgewater, Mass., writes concerning a small steem engine which he has built for driving a watchmaker's lathe; he being in the watch-repairing business. This steam engine is seven-eighths bore, and one three-eighths stroke, and has a horizontal cylinder. It has an oval boiler, thirteen inches greatest diameter, by eight inches high, which is worked by two kerosene burners. The engine makes about 300 revolutions per minute, works with great ease, and is a desirable and practical thing for small purposes. It carries ten pounds of steam.

Objection to Iron Cars---Immense Coal Traffic,

The practical objection to the use of wrought-iron cars, in transporting coal, is not the extra cost over wood, for that is more than compensated for in their increased durability; but it is the difficulty in repairing them. When the frames get bent it is next to an impossibility to get them straightened into shape again.

Some idea may be formed of the extent of the wear and tear of the rolling stock on coal-transporting railroads when we state that, on an average, one car out of every ten in use is daily put aside for repairs; of course some of them require only slight attention. The Reading Railroad has about eighteen thousand coal cars, and between two and three hundred locomotives employed in their coal traffic alone, which, the past year, has amounted to over three millions of tuns.



J. G. L., of N. Y., asks:-"Where a person has been manufacturing a patented article, and the patent expires, is it lawful still to continue to stamp the article 'Patent,' with date, etc. If so, can other parties beside the original manufacturer so stamp them?" Ans .- You can continue to use the stamp; other can use it also.

- A. N., of C. W .- In the article on small boilers we said the materials would cost \$20; the labor would cost \$75 more; the profit would be \$20 more, which would make the boiler cost \$115. Plenty of persons in this city will make one. You have only to send the order and the funds and it will be made.
- Decimal, of Va .-- Your engine is of 120 horse-power provided 60 lbs, is the mean pressure throughout the stroke; but if the initial pressure is 50 lbs, and the steam is cut off before the pletion of the stroke, the engine is of less than 120 horse power. You must multiply by the average, or mean, prethroughout the stroke. The rule is correct.
- T. B. R., of Pa .- "Silliman's Philosophy" has an excellent treatise on electricity; there is also a good one in "Miller" Chemistry," republished by John Wiley, of this city. You can ge
- a work on mathematical instruments of Henry Carey Baird, o Philadelphia W. W. H., of Conn .- You will save coal by running the
- engine slower and carrying higher pressure. But you must in crease the size of your driving pulley to keep the same velocity or the main shaft-mot decrease it, as you propose. We canno give a more definite answer without a calculation of some length You can readily try the experiment without much expense.
- J. M., of C. W .- The only objection to petroleum as fuel for generaling steam is its cost. One pound of petroleum will make jus; about as much steam as one and a hall pounds of coal -petroleum, therefore, must be bought at about nine cents pe gallon to be as cheap as coal at ten dollars per tun. Magnesium wire is made by the American Magnesium Co., Boston; price \$6 50 per ounce. By sifting the powdered glass from out a quantity of gunpowder the explosive properties of the gunpowder are restored

MARKET FOR THE MONTH.

The prominent features in trade during the month of November are, a considerable decline in the price of cotton cloths, and a steady progress in the extension of the credit system. The changes in the prices of the leading staples are shown in the follow ing table:-

	Price Oct. 2	5. F	rice Nov.	29.
Coal (Anth.) # 2,000 1.\$13	00.@13 5	0 \$13	00 @13	
Coffee (Java) 28 th	.32 (0) 3	4	28 @	29
Conner (Am. Ingot) 2 15	311@ 3		42 @	45
Cotton (middling) # 10	.01 (02) 0		52 @	54
Flour (State) \oplus 001 \oplus	80 (38 1		90 @ 9	
Wheat # bush	40 (23 8		25 @ 2	
Hav #100 b	.60 @ 6		60 @	65
Remp (Am. drs'd) #tun 31	000@3250		00@350	00
Hides (city slaughter) # D	$11\frac{1}{2}$ (0)			13
India-rubber # b	.35 @ 7	5	$37\frac{1}{2}$	90
Iron (American pig) 49	00 @50 0	0 50 ($00^{-}@51$	00
Tron (English and Amer)	lcan			
refined bar)125	00@130 0	0 125	00@130	00
Lead (Am.) # 100 1	10 0	0	1 0	50
Noile 100 th	8.0		0 @ 8	50
Petroleum (crude) #gal	37 @ 3	7호	40 @	41
Beef (mess) # bbl11	00 @17 0		00 @17	00
Saltpeter # b				22
Spelter (plates)	$10\frac{1}{2}$	0.	1	101
Steel (Am. cast) # 15	13 @ 2		13 @	22
Sugar (brown) # 15				172
Wool (American Saxony fle			<u> </u>	
¥b		7	ĩõ @	77
Zinc # 15		5		16
Gold.		6	14	18 <u>1</u>
Interest (loans on call)		7		7
				•

The Way to Prevent Boiler Incrustations.

The last number of Newion's London Journal has a long article by Lewis Thompson, M. R. C. S., which concludes as follows:

"A few careful alalyses had convinced us that this incrustation is not due to carbonate of lime, but to sulphate of lime, by which the particles of carbonate of lime are comented together and converted into a crust. To prevent the formation of this crust, it is necessary only to destroy the sulphate of lime, which is easily done by adding 1 lb. of common carbonate of soda (washerwoman's soda) to every 300 gallons of water supplied to the hoiler. This converts the whole of the lime into carbonate, which has no tendency to agglutinate, but remains as a semi-crystalline powder, that may either be collected by placing an empty vessel in the boiler, or it may be blown out at intervals in the form of milky fluid. In both cases the conducting power of the iron boiler is preserved, which not only facilitates the development of steam, but prevents the burning or oxidizement of the boiler. That it must also prevent or diminish the number of explosions is more than probable."



The Malgonquin " and " Winooski " Trial.

MESSRS. EDITORS :--- It struck me this morning, on eading your editorial remarks on this trial, page 243 of your last issue, that you could not have reflected on the fact that the Chief of the Bureau of Steam Enginery had pronounced the use of steam expansively as used by the following firms to be a delusion, viz: Maudslay & Sons, John Penn & Sons, Randolph & Elder, R. Napier & Son, Rowan & Co., and other celebrated European engineers, also the Allaire Works, Novelty Works, Morgan Works, Etna Works, Delamater Works, Messrs. Merrick & Sons on the Atlantic Board, and, in fact, all other prominent engineers in this country, except when building screw engines for our navy from Mr. Isherwood's designs.

Now, Mr. Editor, I think when you remember that the cylinders of our screw vessels, planned by Isherwood (which in reality comprised nearly the whole of the non-plated navy), are proportioned in accordance with this gentleman's belief on the expansion question, viz: of such a small size that the steam must follow the piston seven-tenths of its stroke, so that the steam the boilers will make can be worked off, you will agree with me, that it is a great point that the truth of Mr. Isherwood's theory has been tested by these trials.

No one will deny but that in the late trial the Algonguin, as long as she worked, made as many turns with the same wheel as the Winooski, with the same consumption of coal; this being assumed, (although I know the Algonquin did much better), as the Algonquin cuts off at .11 and the Winooski at .47, according to the previous report of the Board, and the cut-off has not been changed since-in fact, according to her diagrams it is .4-and, as Mr. Isherwood has stated in the summation of his Erie trials, "that it the point of cut-off be lessened to four fortyfifths of the stroke, the loss of the economy in fuel alone reaches the enormous amount of 44 per cent of the cost of the power when cutting off at seven-tenths," (see his report); it is quite clear that these trials, justly incomplete as you stated them to be, have completely overturned the theory on which he has planned the screw navy.

The more so,' as the Algonquin worked against several drawbacks which did not exist in the muchbetter constructed engine of the Winooski; for it has been calculated that twenty per cent of the water evaporated in the Algonquin's boiler passed through her independent circulating engine, and that she lost 50 horse-power by a back pressure of above 3 pounds per square inch more than in the Winooski's cylinder; beside, her boilers are not near so efficient in point of economic evaporation as those of her rival, as operated on the late trial. All these losses -losses due to ignorant engineering-the Algonquin made up by Nature's law, from which there is no appeal, of the gain by expansion.

NAVAL ENGINEER.

[It is astonishing to how small an extent the first principles of investigation are understood. writer of the above communication is a young engineer of considerable intelligence and capacity, but, in common with the mass of the public who profess no knowledge of steam engines, he swallows these ridiculous experiments of the Winooski and Algonquin as settling the question of expansion. These experiments are exactly parallel to a series-an account of which was recently forwarded to the Farmer's Clubfor testing the value of salt as a fertilizer. They were conducted by a cultivator of more than ordinary intelligence, in a very elaborate manner, and a record was carefully made of the result; but, in every case in which the man applied his salt, he mixed it with guano. This is manifestly absurd, but is no more absurd than trying to settle the value of expansion by working steam in two engines, with the pre-sure in one at 70 lbs., and in the other at 19,

One of the fundamental principles in making an experiment to test any mooted fact or property is to have the conditions precisely alike in the two trials, except in the point to be tested. It was the perception of this principle that made the investigations of Louis in you put corned beef in cold water it lies an hour in

therapeutics so immeasurably superior to those of all previous observers; that has given their value to the experiments of Fairbairn; and that has stamped with the character of established truth the investigations of Faraday, Henry, Agassiz and all the eminent masters of science. Were it not for the abundant evidence to the contrary, it would seem that this principle ought to be apparent to the common sense of all mankind .- EDS.

Effects of Pure Air.

MESSRS. EDITORS :-- When the air is pure we breathe more of it than when impure.

It is often remarked by chemists, that when an attempt is made to breathe carbonic acid gas, undiluted with air, the lungs refuse to receive it. In spite of every effort, the air passages close against it. and if enveloped in it, the person is strangled to death as suddenly as if choked with a halter. When there is as much as ten per cent of this gas in the air the person inhaling it breathes less and less, grows cold, and soon the lamp of lite goes gradually out. The more impure the air, the less the person inhales, the more clothing is required, or the more the person suffers from cold. On the contrary, the purer the air the more the person inhales. This fact may also at any time be strikingly shown with my air purifyer. The moment a person who has been for some time confined to the air of the city or village, or been breathing damp, warm air, commences breathing the air that has been properly filtered and purified in this apparatus, he perceives an involuntary heaving of the chest. He inhales almost twice as much air for a few breaths as he did before. So beautifully and wisely have our bodies been constructed and arranged, and so perfectly have the laws of nature been adapted for our good, that when even a little child while asleep begins to inhale the air that has left its impurities in this apparatus, it at once takes several deep, long-drawn breaths. It has been suffering more or less for the want of pure air, it has found it now, and though, asleep, by instinct, greedily devours it and is rapidly purified, stimulated, and strengthened, and its lungs are expanded by it. As it breathed much less when in very impure air, so now it breathes much more. The little chest, that was formerly collapsing gradually, many of the cells in its lungs perhaps closing up, as if for the last time, is now rapidly expanding; those closed cells again opening and enlarging. I have seen not only little ones very low with summer complaint and dysentery placed under its influence and restored in a single night as if by magic, but I have seen the little child with weak, narrow chest, after sleeping under it only three or four months. exhibiting a remarkably large, full, and healthy chest. Its general effects are the same on old or young-it simply purifies, stimulates, and strengthens the whole system and expands the chest, increases the appetite, and improves the health. The best authorities substantiate the truth of the assertion, and no. intelligent, person who has slept a few nights under this air purifying apparatus, properly supplied, will doubt it that by simply breathing pure air during the hours of repose, families in cities who are now so generally growing weaker and rapidly running would rather grow stronger, and not only out, would there be an immense saving of life, as well as increase in numbers, but the race would be greatly improved physically, mentally, and, other circumstances being the same, even morally, with each succeeding generation. A. S. LYMAN.

No. 212 Second avenue, New York.

A Woman's Question.

MESSRS. EDITORS:-As you seem to know a little of everything, will you excuse me if I ask what may seem to you a foolish question?

My husband is not a grumbler, but he says our corned beef is as dry as a chip when it is cold, and I should like to know the reason of it. I put it in cold water as the cook book says, and let it boil slowly and take it out when it is done, but, for all that, I have no luck. Do help me and receive a CHARLOTTE S. woman's thanks.

Hartford, Conn., Nov. 20, 1865.

[Who could withstand such a pathetic appeal as this. The trouble lies with the cook book. It is a false light. The directions are quite wrong. If tepid brine, which is the best possible way to extract all the animal juices, and thus render it insipid. Have your water boiling hot, then, as the beef is cold when put in, it will bring the temperature down, but the outside of the beef will be suddenly shrunk and thus inclose all that is worth retaining. Moreover, you must not take the beef out of the pot when done, but leave it till cold, for in taking it out when hot the moisture evaporates and leaves the beef literally as dry as a chip. Try this plan, and your husband will rise up and call you blessed.-EDs.

Smoke-consuming Stoves.

MESSRS. EDITORS :--- A better plan than that suggested by W. H. B., in the SCIENTIFIC AMERICAN, would be to have the top of the grate or stove closed as at the bottom, by bars-both top and bottom to be alike-a grated frame on hinges, self-closing, or capable of being securely buckled; the ends of the grate, and sides of the stove to be furnished with something like trunnions, and mounted so as to turn. We have, then, an ordinary grate with back bars and an upper covering, the latter raised, and fastened against the back jam, or, if made detachable, taken off. The fire requires poking and replenishing; this is done in the usual manner by a stratum of tresh coal on the top. The upper part is then closed, and the whole turned bottom upward. By this process, the hottest part of the fire is in immediate contact with the fresh bitumen, from which a dense smoke must pass through and be consumed by the glowing embers, now made the upper portion, with the previous bottom raised, and the surface aglow with an intense flame.

It must be evident to any one accustomed to bituminous coal fires, that combustion would soon pervade the mass below, and when the fire again required renewing, the same process of filling at the top, fastening down the upper grating, turning the whole over on the axial pivots or trunnions, and raising the now upturned bottom could be again repeated, with the result of greatly increased heat and perfect consumption of smoke. The details of adapting this rotary grate or stove it is not necessary to advert to in a communication like this. J. J. W. Philadelphia, 11th mo., 23d, 1865.

Challenge Accepted.

MESSRS. EDITORS :- In the columns of your valua ble paper I find a proposition from H. Van De Water, of Buffalo, N. Y., offering to match his turbine water wheel for the sum of \$500 against any patent turbine wheel in the United States.

Now, as I am engaged in the manufacture of a wheel of that class, which I am confident has no equal, I most readily and cheerfully accept the challenge; but, instead of \$500, I desire the consideration to be from \$1,000 to \$5,000, at the option of Mr. Van De Water.

The trial or test of the wheels I desire to be made at Fairmount Water Works, Philadelphia, where there are ample facilities for a most accurate and reliable test. I most cordially accede to the gentleman's request to place the money in your hands or with any responsible party. I would respectfully solicit through your columns an immediate reply. JAMES LEFFEL.

Springfield, Ohio, Nov. 20, 1865.

Brass in a Petroleum Lamp Flame.

MESSRS. EDITORS:-Having for a long time sub scribed for your valuable sheet, and observed the 'clear and satisfactory manner in which you have solved many interesting and practical problems, I take the liberty of addressing you for the object of procuring a solution of the mystery involving the principle of the common kerosene lamp. I cannot understand why a thin and peculiar-shaped piece of sheet brass thrust into and over the fiery vein should be so instrumental in producing this mild and beautiful light so universally adopted in our country homes, and of which our city friends are not entirely oblivious. A scientific explanation of this will confer a great favor. D. G.

North Andover Depot, Mass., Nov. 16, 1865. [Gases, however highly heated, emit very little

light, but all solids, when heated to a temperature of about 977°, begin to glow with red light, and, as the

and vellow to white, and rapidly increases in amount. Petroleum is composed of hydrogen and carbon chemically combined. When burned in a lamp, the liquid is first evaporated, then the hydrogen is burned, and, lastly, the carbon. The carbon, on being separated from the hydrogen, takes the solid form, and is intensely heated by the heat generated in the burning of the hydrogen. Nearly all the light comes from this solid carbon in the brief interval after it is highly heated, and before it is burned.

If our correspondent means by "a strip of brass" the cap of the burner, we suppose its office is to confine air near the blaze till it is highly heated, and then to direct this heated air against the ascending petroleum vapor in order to effect complete combustion.-EDS.

To Weld Cast Steel.

MESSRS. EDITORS :--- I am a machinist, and have worked for the last twelve years at the business, in this and several other States, and in a number of shops, and have often heard the question of welding two pieces of cast steel together without injury to the steel, or using iron in the process-I refer to large pieces, say from one inch upward-but as yet I have never seen it done, or known it to have been done. My shopmates and myself are very durious to know, and I write to you as the best authority that I know of for information. E. S. JACKSON Jamestown, N. Y., Nov. 23, 1865.

[Cast steel may be welded as easily as iron by using the following flux: sixteen parts of borax and one of sal ammoniac, melted and kept boiling over a slow fire for one hour, and, when cold, pulverized. The steel must then be heated as hot as you dare without burning, the powder strewed over the scarf, and proceed as with any other weld.-EDS.

Preventive for Boiler Incrustation.

MESSRS. EDITORS :- Reading that useful little French journal, Le Technologiste, I noticed an account of experiments on the value of chloride of barium for the prevention and removal of scale from boilers, where it consists principally of the salts of lime. For fine boilers the use of the scaling hammer will be found most economical, but in tubular boilers this substance will often be found of great value, and, for the benefit of your many engine-driving readers, I have deduced the following from the article referred to:--

To escertain the amount of the chloride of barium required in any boiler, note, when an opportunity offers, the amount to which scale has collected and the time during which the deposit had been gathering; multiply its thickness in sixteenths of an inch by three-sixteenths of the heating surface of the boiler; and this product, multiplied by 1.65, will give the weight in pounds required to be used during a period equal to that during which the scale was collecting, and will be sufficient to prevent further deposit, and gradually to remove that already formed.

As an example, suppose sufficient impurities in the water used in any boiler to deposit one-sixteenth of an inch of scale in six months, the heating surface t o amount to 1,000 square feet-

1×1,000×3-16×1.65=309,375.

Or, supposing one hundred and fifty running days during the six months-about two pounds per day. As this material has been used very little in the United States, if at all, it is to be hoped that any engineers who may try it will state the result in the columns of your valuable paper.

The druggists inform me that the chloride of barium may be bought now at about thirty cents per pound in quantities of a hundred pounds or more. R. H. T.

Providence, R. 1., Nov. 24, 1865.

[The value of this substance for the purpose indicated, was pointed out many months ago in these columns, but we are obliged for the attention of our correspondent.-EDS.

Faults in Wood-working Tools,

MESSRS. EDITORS :-- I have been very much interested in the articles in the SCIENTIFIC AMER-ICAN on tools for the machine shop. I wish some capable person would correct some of the faults in the old wood-working hand tools which are not temperature rises, the light passes through orange yet done away with. One fault is in making a basil current, was beaten into foam .- EDs.

on the face of chisels and plane irons: for the reason. I suppose, that a kind of an edge can be set a little more quickly. When "Basil Face" uses a chisel he raises it ten degrees or more above the line: and as soon as it begins to cut down goes the handle, then up and down, with the varying direction of the grain. while a true face, moved steadily in the direction of the line to be trimmed, takes a thin, neat shaving, even when cutting in cross-grainel places.

I should like to know if any one has a better way for tuning handsaws than to joint straight, set the least that will work freely, and have the teeth all of a size and form-made so by working the file at an angle of about 50° or 60°, for pine, and 30° or 40° for hard wood, down toward the back, and also toward the handle, from a line square across the edge of the saw.

I should like to ask, it thin boilers transmit heat most readily, why do the riveted joints in sheet-iron sugar pans boil first; ebullition can be traced their whole length before the sap boils elsewhere.

E. ALGER.

Coos, N. H., Nov. 20, 1865.

Quartz Crusher and Pulverizer,

MESSRS. EDITORS :-- In referring to your paper of October 21, 1865, I find a notice of the centrifugal pulverizer of the Boston Milling and Manufacturing Company, clients of mine, who have requested me to call your attention to some errors in your article.

In the first place, please understand that the Milling and Manufacturing Co. make two classes of machines-one of them a crusher and the other a pulverizer. The first acts by percussion-the acquired momentum of their vast fly-wheel, the whirling table, striking the quartz, shivers it into atoms by vibrations set up in the quartz itself, the sides of the case acting simply as a sieve to separate what is fine enough to pulverize from that which needs crushing.

This machine I presume you have seen, and will remember it as very different from the pulverizer. The other class of machine is the pulverizer. This does its work not by percussion or concussion, but by creating vortices of air by the rapid revolution of the paddles, in which the materials, previously crushed by the whirling table to about the size of fine gravel, are set in motion, and, by attrition among the particles, like the stones on the sea shore or the sands of the desert, are reduced to fine dust. Every particle of material pulverized by this machine is rounded, not angular, like crushed work, and by having a central exhaust and current of air blowing through the machine, the light particles of dust are blown out, while the larger gravelly and sandy material remains under the action of the whirls of air generated by the beaters or fans, and continues to grind itself to powder. Experience shows us that the finer the material fed, the better yield of flour we have, and the lighter can be the machinery. The only reason at present for making the paddles so heavy and strong is to avoid danger from extraneous substances getting into the machine. An ordinary fan blower will do the work, if by no accident broken by substances too large getting into the cylinder in which it revolves. It is the improvement in principle that has rendered this successful, not merely the use of Franklinite, although that is very valuable in crushers and for any wearing parts.

By making the correction indicated you will much oblige THOS. WM. CLARKE,

Boston, Mass., Nov. 24, 1865.

Spiral Blower.

MESSRS. EDITORS :- Allow me to ask, through your paper, if a turbine water wheel would be suitable to force air when driven at the necessary speed?


J. S., an English subscriber. London, 9 Shauran Place, Maida Vale, W., Nov. 11, 1865.

[Spiral blowers will force a current of air against a moderate pressure; but, for any considerable pressure, no substitute has yet been found for the piston air pump. Several years ago a man in this country conceived the idea of making a pump for water by hanging a screw in a pipe, but, when the screw was made to revolve with high velocity, the water, instead of being forced along in a continuous

EMERSON'S SAW TOOTH.

This engraving represents a plan for securing false teeth in circular saws-called false teeth in distinction to those worked solid on the saw, in the usual manner. It is not claimed that the idea of so fastening teeth in saws is novel, but that the plan itself is a valuable improvement.

It will be seen, on examining the engraving, that the tooth, A, is curved in form, and that it is grooved on the back, as at B. In this shape it is fitted to its seat in the saw, which is adapted to receive it, as will be perceived on inspection. When once placed it is fastened by a rivet, C, one half of which is in the tooth, and the other half in the saw, where it is firmly held. It is claimed that this method of construction prevents the teeth from ever becoming



loose, for the reason that the action of them on the wood being sawed tends to bind them firmly in place, and that the greater the resistance the stiffer they become. The beveled edge of the seat on the saw prevents the tooth from slipping sidewise, as may be seen.

It is also claimed that the teeth are easier to fit in place than by some other methods, and do not injure the saw itself by buckling or expanding it, as is done when the teeth are driven in forcibly. The concave side of the teeth are made thicker than the opposite, or convex side, forming, as the inventor says, a dust chamber, so that no saw dust is allowed to pass the tooth and clog or pack against the timber and heat the saw when in use, but is all carried through the timber and discharged below.

The inventor claims for his improvement the following advantages :- The teeth are forged from the best cast steel, and, therefore, are better material than the saw plates; they can be removed and new ones inserted very readily; they increase the size of the saw; they require no setting, and run with less power than common teeth, and can be more easily kept in flected thirty degrees, finally resting at a deviation lining walls for paper hangings.

order; the liability of breaking and springing or straining the saw by gumming is avoided, as these teeth are not so treated; only one half the number of teeth are required, and these cut smoother and are not so liable to heat when in use as the ordinary one.

Parties can be furnished with these teeth by Emerson & Silver, of Trenton, N. J., where they can be seen in use. Descriptive circulars will be sent to any address.

The patent for this invention was obtained through the Scientific American Patent Agency, on September 12, 1865, by J. E. Emerson; for further information address as above.

RAISING OF A WRECK.

We published last week a description of the steamer Saxon and her submarine apparatus. Since that was written, the steamer has had an opportunity to try her powers practically, in saving a wreck, and with the most brilliant success. We are informed by Mr. Macdonough, the President of the Company, that the Saxon sailed from this port in the afternoon of Tuesday, the 14th inst., for the great harvest ground of wrecks, Key West, Fla.; and the next day, Wednesday, while on her way down the coast, she discovered the rail of a vessel just above the surface of the water. Proceeding to the wreck, Capt. Holbrook perceived that it was a schooner, capsized and nearly sunk. As the weather was threatening he made fast to the wreck and towed her into the Lewes, inside the Delaware breakwater, where he could conduct the operation of raising her in still water.

Two of the india-rubber bags were lashed together and passed under the keel near the bow, and two others near the stern; these bags being connected by hose with the reservoir of compressed air on the steamer. When all was ready the stop cocks were opened, allowing the compressed air to flow into, and inflate the bags. In five minutes the schooner's deck was above the surface, and she was on an even keel. She proved to be the schooner Damon. of Waldoboro, Me., loaded with live oak plank, an A2 vessei of 200 tuns burden. She was taken to Phila-delphia, and drawn up on the ways; on examination, her hull proved to be very little injured.

By the old process of raising wrecks, two canal boats would have been placed, one on each side of the schooner; they would have been sunk to the water's edge, and lashed together by chains passing under the schooner's keel; and then the water would have been pumped out of them-a process occupying three or four days. The salvage from the Damon will probably pay the expenses of the Saxon for two months or more.

IMPROVED CURRENT WATER WHEEL.

Le Pays, of Paris, says that crowds of Parisians are gazing with curiosity upon a strange-looking craft that is anchored in the Seine; and our cotemporary devotes four columns to a description of the novelty. It is an apparatus for utilizing the power of the current for driving machinery. A vessel is anchored in the stream, and a long, endless chain, passing over a drum, carries a series of floats, which pass down stream submerged, and return above water. The floats are made about 16 feet long and 2 feet wide, and they are attached to the chain at intervals of about 6 feet. The writer estimates that with 70 of these floats and a current of 2 miles per hour, 10 or 12 horse-power may be obtained. The plan was conceived in 1821 by M. Roman, a mechanic of Beaucaire; he has recently obtained patents for it, and a wealthy company has been organized to carry it into practical use.

Magnesium.

M. Bultinck, of Ostend, proposes the substitution of magneseum for zinc in voltaic circles.

Take a piece of copper and a piece of zinc wire of the same size, fix them in a cork at a little distance from each other, attach fine copper wire to the upper end of each piece of metal, and connect the little battery with a delicate galvanometer. Float the cork containing the metal wires in a glass of distilled water, and the needle of the galvanometer will be de-

of ten degrees in five minutes. Substitute wires of silver and magnesium of precisely the same size for those of copper and zinc, and connect them with the galvanometer as before. The needle is now deflected ninety degrees, and rests at twenty-eight degrees. These comparative experiments show a difference of nearly sixty degrees in favor of magnesium and silver over zinc and copper.

M. Bultinck made a chain similar to Pulvermacher's, of twenty elements of magnesium and silver wire, and this, plunged in pure water only, gave chemical, physical, and physiological effects equal to those made of zinc and copper, excited by salt or acidulated water.-British Journal of Photography.

REYNOLDS'S BAG HOLDER.

Not to "know beans when the bag was open," used to be a term of reproach applied to youths with thick skulls and somnolent propensities. In some cases this was unjust, for, of old, bags were not held open, and it would take a good prophet to tell what was in them without previous knowledge.

The bag holders in use at the present time have




proved very handy, and that here shown seems to be a capital one. It consists of a single wire, A, bent so as to form a spring, and provided at the ends with metallic arms, B, which distend the bag, as shown; indeed, the artist has left us but little to do by way of description, so clearly are all parts, and the uses of them, shown.

This holder is to be suspended from any convenient point, and is quickly taken out and put in another bag. It is only necessary to grasp the two wires with the hand, when the arms are drawn together, and the bag is released.

A patent was issued through the Scientific American Patent Agency, on Nov. 28, 1865, to E. Reynolds, of Corunna, Mich.; address him at that place for further information.

GLUE IMPERVIOUS TO WATER .--- If a coating of glue or size be brushed over with a decoction of 1 part of powdered nutgalls in 12 of water, reduced to 8 parts, and strained, it becomes hard and solid. It makes a good coat for ceilings to whitewash on, and for



THE DIFFERENCE BETWEEN NEW AND OLD ALE

Ale may be strong in two ways-in hops and in alcohol. Ale is simply water, with the addition of a very small proportion of alcohol and a still smaller proportion of the extract of hops. The bitterness is imparted by the hops-the stimulating and intoxicating properties by the alcohol.

When ale grows sour with age, the sourness results from the change of alcohol into vinegar; the beverage is, therefore, weakened in proportion as it becomes sour-the alcohol being destroyed in the production of vinegar. If the process is completed, the liquid becomes water, vinegar, and the extract of hops.

Ale may be kept, however, for a long time, without becoming sour; and when not made sour by keeping, its strength is not impaired. Both vinegar and alcohol are composed of carbon, hydrogen, and oxygen, but vinegar contains a larger proportion of oxygen than alcohol. Alcohol, therefore, cannot be converted into vinegar without a supply of oxygen. Water, which is the principal ingredient in ale, is nearly all oxygen, but alcohol has not the power of decomposing water, and appropriating its oxygen, a supply, therefore, in order for the conversion to take place, must come from some other source. This source is usually the atmosphere, one-fifth part of which, by volume, is pure oxygen. Besides the oxygen which water contains as its largest constituent element, it absorbs other oxygen from the atmosphere, and holds it, in a free or uncombined state, in solution. It is this free oxygen which enters into chemical combination with alcohol when that liquid is converted into vinegar. As the quantity thus absorbed is small, the conversion soon ceases, unless the ale can absorb further quantities from the atmosphere. The simple plan, therefore, for preventing ale from becoming sour and weak is to inclose it in air tight vessels. A large proportion of alcohol also checks the ascetic fermentation, consequently strong ales keep better than those that are weak.

When bottled in the proper stage of fermentation, ale is not only preserved in strength and flavor, but its effervescence is increased. The foam of ale is formed of innumerable globules of carbonic acid gas, each inclosed in a minute film of the slightly viscid liquid. In the fermentation of barley or other grain, the starch, which is the largest constituent of the grain, is changed first into sugar, and then the sugar Though the production of wealth is a hundred-fold

is changed into alcohol and carbonic acid. To make ale very foaming it is bottled before the vinous fermentation is quite completed, and then it becomes saturated with a large quantity of carbonic acid.

Hops are put into ale to give it a bitter taste, and they are also supposed to possess narcotic and anodyne properties; but there is a difference of opinion on this point. Wagner and Bibra made a series of experiments on the lower animals with the oil of hops, and came to the conclusion that it had no narcotic properties.

ACQUIRING INFORMATION.

Many persons, whose opportunities for information have been few, appreciate late in life the advantages of education, and endeavor to acquire information of a useful character by a course of study.

Mechanics who have felt the need of $more_{\ell}^{\nabla}$ precise and thorough knowledge of arithmetic or other branch of mathematics; manufacturers, who wish to be grounded in the rudiments, at least, of chemistry; shopmen who wish to become bookkeepers; men of these and other callings often conceive and carry out the laudable object of learning something in the long winter evenings, that shall be of lasting benefit.

Too often, however, all their efforts are wasted by beginning in properly. In order to render time spent in study useful, some system must be pursued, so that instead of receiving a mere general impression of any process, or science, the student will have a clear and thorough knowledge of it, and so be able to suggest improvement or perceive defects.

It often happens that valuable inventions are made in this way by men who are not members of the profession or line of business to which their discovery belongs. Instead, therefore, of having a mere smattering of many subjects, it is far better to be able to talk rationally on one. Ignorance of all things, in these days of printing presses, is justly held in contempt: but if a man knows something thoroughly. no one can accuse him of ignorance. The grand mistake most persons make, in taking up any branch of study, is in trying to learn too much at once.

Instead of setting down soberly to work, and reading one chapter or one page, even, it is common for many to rush through a work, reading at random. The consequence is that they have no knowledge of the matter, and feel that they have not; for when, afterward, they attempt to recall some of it, they realize the effects of desultory reading.

It is, moreover, very discouraging to find memory so treacherous, for the student imagines that he bas some mental defects which prevents him from acquiring knowledge as other men, when the fault is not of this nature, but one of method.

Men who work at trades experience difficulty in settling their minds to habits of study at first, just as those whose fingers are stiffened by clasping a hammer find their joints are not so fiexible as a writing master's. But by practice and discipline mental dexterity comes as surely as manual skill.

Let no one feel disheartened if, at the outset, he finds his mind a blank after an evening's study. Stick to the task, and read the chapter over again until it is mastered, but do not expect to plunge at a bound into the mysteries of mathematics, or chemistry, or other laws governing the action of the imponderable agents-such as light, heat, electricity, and others. Be content with moderate but sure gains, and there will be no disappointing, but certain reward.

INVENTOR'S ASSOCIATIONS AND THE PATENT LAWS.

All life is a battle. Malthus pointed out the truth that the human race is constantly pressing on the means of subsistence so vigorously that only a favored tew live out half their days; Darwin has shown that the same struggle for existence is going on throughout the whole animal creation; and Carlyle, in his shadowy and extravagant style, failed to express the truth that he perceived, by the remark, "The very hyssop on the wall grows there because the whole universe can not prevent it." Even with all the appliances of modern mechanism, more than three quarters of mankind are obliged to pass through life with a large portion of their wants unsatisfied.

greater than in any previous age of the world; it is still far short of the desire for wealth. In this state of affairs, it is not strange that every one is struggling to get as large a share as possible of the limited product.

All men place an exaggerated estimate upon their wn abilities and services. Punch, with correct knowledge of human nature, asks, ''Did you ever know a man who was satisfied with his position, or dissatisfied with his talents?" If the wealth that is produced in the world should be distributed arbitrarily by any human tribunal-however exalted in intelligence and virtue, and however highly respected-every one would feel that he had received less than his rightful proportion, and all would complain of the injustice of the distribution. On the other hand, when every man is left free to get all the property that he can by the employment of his own faculties, though he may feel that he has less than his due share, there is no human tribunal responsible for the distribution that he can reproach with injustice. He submits to the evil as an irresistible decree of Providence; or, if his judgment be enlightened and just, as the natural consequence of his own conduct. The smallness of his share he may regard as a grief, but not as a grievance.

The most admirable feature of the patent laws is, that in their rewards for inventions they conform to the laws of nature. They give the inventor the exclusive right to his invention for a limited period, and then they leave him to get out of it all he can. If the invention is valuable, and he knows how to manage it, he makes a fortune out of it. If it is equally valuable, and he does not know how to manage it, he makes nothing out of it. In this case, however, he has no one to blame but himself.

If a number of inventors should put all their inventions into a joint-stock association, with the understanding that the gross proceeds should be distributed fairly among them, it requires no profound knowledge of human nature to perceive that the distribution would be unsatisfactory to all the members. Each one would consider himself the greatest genius in the company, and his invention the most valuable invention of any. As a general rule, the more stupid the inventor, and the more worthless his plans, the more lofty would be his estimate of both. Associations are admirable things when organized in accordance with common sense, but an association of inventors like this would be doomed to a squabbling and brief career. Inventors, being usually sensible men, rarely ever get entangled in such associations.

AN EXCURSION TO THE COAL FIELDS.

A very pleasant excursion over the Reading and Lehigh Valley Railroads was enjoyed by a party of about thirty gentlemen during the past week. It continued four days, and was an occasion which all the participants must ever remember with pleasure.

The entertainment provided throughout the excursion was a continual feast. The exhaustless coal fields and iron beds of the Schuylkill and Lehigh Valleys, through which the party traversed, afforded a fine opportunity to witness the wonderful mining operations carried on in those regions of Pennsylvania. To C. E. Smith, Esq., President of the Reading Railroad, and Mr. Langstreth, of the Lehigh Valley Railroad, the excursionists were under special obligations for courteous attentions.

Among the most prominent guests were Hon. John Sherman, of Obio, chairman of the Senate Finance Committee; David A. Wells, of New York City, and Stephen Caldwell, of Philadelphia, members of the Revenue Commission; General Simon Cameron, ex-Secretary of War; and John Tucker, late Assistant Secretary of War; T. W. Olcott, of Albany; Morton McMichael, proprietor of the North American and Mayor-elect of Philadelphia; Moses Taylor, of New York; Judge Strong, of Reading; Dawson Coleman, of Lebanon, and about twenty other prominent business and literary men from New York and Philadelphia, many of whom have large pecuniary interests in the coal and iron mining districts through which they passed.

On some future occasion we hope to have time and space to tell our readers some things we saw at the coal fields, in the turnaces, rolling mills, machine shops, and zinc works which we visited during this excursion.



376

IS SUED FROM THE UNITED STATES PATENT-OFFICE FOR THE WEEK ENDING NOVEMBER 28, 1865. Reported Officially for the Scientific America

* Pamphlets containing the PatentLaws and full particulars of the mode of applying for Letters Patent, specifying size of model required and much other in formation useful to inventors, may be had gratis by addressing MUNN & CO., Publishers of the SCIENTIFIC AMERICAN, New York.

--Saw-mill.--Emanuel Andrews, Williamsport

51.126. --Saw-Mill. --Emanuer anators, Pa.: I claim the construction and use of the plates, E E', adapted to be readily connected and disconnected with the saw, substantially in the manner and for the purposes herein set forth. Second, I claim the dovetailed ends, a' a2, on the saw, a, adapted for use in combination with detachable plates, E, or their equiva-lents, and the buttons, D, or equivalent stops, arranged substantially in the manner and for the purposes herein set forth. Third, I claim the projecting ends, F F, projecting beyond the cleats at he top or bottom of saws, or their attachments, so arranged as to allow any suitable gage rods to be applied on the ends, sub-stantially as herein described and for the purposes set forth. 51,127.-Broom.-Jerome and Gilbert Bacon, Medina, Wis.:

Wis.: I claim the broom, constructed as described, as a new article of nanufacture; that is to say, with the splints or broom corn secured a the conical sheath or cap by glue around their buts, among which the pointed end of the handle is driven, securing by the aid f the glue and the fastening, a, all the portions in their relative options

51,128.—Apparatus for Carbureting 'Air.—Dana Bickford, Boston, Mass.:
 1. claim my improved air forcing apparatus, as composed not only of the close vessel, A, provided with a cover, G, and a stuffing-box, d, but of the bell-shaped vessel or cup, c', list tube, D, and valves, E and F, arranged in manner and so as to operate as specified.

51.129.-Hydraulic Elevator.-Dana Bickford, Boston

Mass: I claim the eviluders, A, the frame, b, the rods, a, the platform, E, the valve chest, E', and guides, c, or their equivalents, all ar-ranged and operated as and for the purposes described, and set forth in the foregoing descriptions.

1 anth in the lotegoing descriptions. 51,130.— Apparatus for Cooling Soda Water, Etc.—Ed-mund Bigelow, Springfield, Mass.: I claim the vertical cooling vessels, A A A, connected by pipes, G C, neartheirupper ends, and by air pipes, D D, at top, in the described combination with the supply cock, B, escape cock, G, and the draught rube, E, excending nearly to the bottom of one of the cooling vessels, the whole being arranged substantially as herein described, so as to operate in the manner set forth. 51,121 Venetion Blind for Windows—Charles D.

aescribed, so as to operate in the manner set forth. 51,131.—Venetian Blind for Windows.—Charles D. Blinn, Port Huron, Wis.: I claim, First, Connecting the slats to each other by means of cords, L, rove through them, and fastened below each slat by means of knotting said cords, substantially as above shown and described. Second, I also claim, in combination, the cords, L, rove through the blinds and connected to them as shown, and the cords, D D J I, applied substantially as shown.

This invention in venetian blinds consists in the manner of row ing the cord that supports and connects the several slats to each other; and, also, in the manner of operating the blind both in raising it and in opening and closing the slats.]

51,132.—Chair Bottom and Back.—William Bramhill, New York City: I claim the employment of perforated, elastic, vulcanized india-rubber or india-rubber cloth, substantially as herein described, in the bottoms and backsof chairs and other articles of furniture for sitting and recumbent purposes.

storng and recumpent purposes. 51,133,--Tool for Squaring the Ends of Shafting.--Levi Bronson, Buffalo, N. Y.: I claim, in combination with the tool stock described, the dog, C, cutter, F, and drill, B, all for the purposes substantially as herein set forth.

51,134.-Friction Clutch.-Wm. H. Brown, Worcester.

Mass.: When the combination of the detached, elastic segments with the wedge blocks, substantially as and for the purpose described.

Second, I claim making the wedges which force the segments against the rim of the pulley the medium of coupling it with the tore. Third, I claim the combination of the sleeve, E, the lmks and tog-gle joints with their terminal wedges, and the expanding segments or ring, substantially as described. Fourth, I claim the combination of the links, I I, with the toggles, J, Substantially as and for the purpose described.

J J, substantially as and for the purpose described. 51,135.—Locomotive Head Lamp.—Peter Budenback, New York City: I claim, First, The described arrangement of the double, conical, foraminous cage or gnard, f, surrounding the mouth of the supply tube, e, in the described relation to the reservoir and burner, for the purposes specified. Second, The pluraity of supporting rings, k k, attached by arms to the button rod, j, and disconnected from the draught tube when combined and arranged in relation to the various parts of the lamp burner, in the manner and for the purposes set forth. 51 136 — Tube and Pirmn for Wells Lamos H. Purpo

-Tube and Pump for Wells .-- James H. Bump, 51,136.

51,136.—Tribe and runp for works, where a summary of the second secon 51,137.--Suspenders.--Edwin Burgess, Racine, Wis.: Iclaim suspenders having a yoke, and varited and inclined parts united by a single buckle, all substantially as described.

united by a single buckle, all substantially as described. 51,138, --Drill and Reamer for Oil or other Wells, --James Burnes, Titusvi.le, Pa.: I claim, First, In drills for boring oil and other wells, placing one cutting edge across the drill, but on one side of its diameter, and another cutting edge on a radail line at a right angle or other angle to the other cutter, substantially as shown, the last-mentioned cutter being equal in length to the radius of the bore. Second, I also claim in combination with cutting surfaces arranged as stated in the first clause of the claim, the reamer, D, constructed and arranged on the drill, substantially as described,

[The object of this invention is to produce a drill which shall re a round hole as well by reason of the position of its cutting edges in relation to each other as by reason of the reamer which constitutes a part of the tool.]

51,139.-Coal Scuttle.--Marcus L. Byrn, New York City: I claim as a new article of manufacture the scuttle for coal, etc., formed in the manner specified.

51,140.—Cotton Bale Raft.—Thomas Byrne, New York

51,140,--COLUM Date international and a second of the seco

Ispresented. 51,141.—Bottle.—Charles W. Cahoon, Portland, Maine. Iclaim a bottle consisting of a hollow block of wood, and fitted with a stopper rendered im permeable to liquids with either of the substances specified or ther equiva.ents.

51,142.—Bottle.—Charles W. Cahoon, Portland, Maine: I claim an impermeable wooden bottle, having a plug, substan-tlaliy as described. I also claim the said bottle, having a channel substantially as de-scribed

I also claim an impermeable wooden bottle, having covers, sub-stantially as described.

51,143.—Coal Stove.—Luther W. Campbell, Aurora, Ill. I claim the fire box for a stove containing the flues, u, cap, W parts, M, as set forth

51,144.—Connector for Carbon Batteries.—Charles T. F. Chester, Hackensack Township, N. J. First, I claim attaching the platina on the plate, button or connecting surface by spinning the platina on and over the edge of the plate or button as set forth. Second, I claim the application of a centering hole on the op-posite side of the plate or button, that the binding screw may ajways find the center and bring the platina surface firmly in con-tact with the carbon plate, or its equivalent.

51,145.—Pump Filter.—John Christman, Syracuse, N. Y.: I claim a pump filter composed of the parts, A B and C, sub-stantially as and for the purposes/described.

51,146.—Suspender Pocket.—John F. Clark, Balti-more, Md.: I claim the addition to the common suspenders of a guard or sover for the front straps thereof, in the manner and for the pur-poses substantially asset for th. I also claim attaching a guard to suspenders having a pocket for a watch or money, substantially as set forth.

a waten or money, substantially as set form. 51,147.—Neck Yoke.—Ambrose B. Coleman, Lyndon-ville, N. Y.: I claim the whole of the draught neck yoke, as herein described in this specification and description, in the manner substantially as and for the purposes set forth.

and for the purposes set forth. 51,148.—Deep-well Pump.—John J. G. Collins, Phila-delphia, Pa.: Iclaim, in combination with a hollow pump rod, for operating valves or plungers for raising oil as herein represented, the open-ing from the exterior of the pump tabe to said hollow pump rod and through it to the exterior of the pump for the purpose of also, by the same operation, pumping out the gas from the well, sub-stantially, as described.

antially as described. 1,149.—Clothes Rack.—Cyrus B. Crosby, Cortland-ville, N. X.: I claim the arrangement of the staff, a, the sockets and balls, h, ith projections, c, the arms, d, and bars, f, operating substantially s and for the purpose specified. 51.149.

as and for the purpose specified. 51,150.—Machine for Making Needles.—C. O. Crosby, New Haven, Conn.: First, I claim the combination of the feeding device, D, with the carrier, H, constructed to receive the wires, substantially as de-scribed, and having an intermittent progressive movement, as and for the purpose specified. Second, The carrier, H, having an intermittent progressive move-ment in combination with flattening dies, A, substantially as and for the purpose specified. Third, The carrier, H, having an intermittent progressive move-ment, in combination with growing dies, A2, substantially as and for the purpose specified.

ment in combination with nattening offes, A, substantially as and for the purpose specified. Third, The carrier, H, having an intermittent progressive move-ment, in combination with growing dies, A2, substantially as and for the purpose specified. Fourth, The carrier, H, having an intermittent progressive movement in combination with counter-sinking dies, A3, substan-stantially as and for the purpose specified. Fifth, The carrier, H, having an intermittent progressive move-ment, in combination with growing dies, A4, substantially as and for the purpose specified. Sixth, The carrier, H, having an intermittent progressive move-ment, in combination with the trimming dies, A5, substantially as and for the purpose specified. Sixth, The carrier, H, having an intermittent progressive move-ment, in combination with the fintening and growing dies, A1 and A2, substantially as and for the purpose specified. Eighth, The carrier, H, having an intermittent progressive move-ment, in combination with flattening, grooving, and counter-sink-ing dies, A1 & 2 A3, substantially as and for the purpose specified. Ninth, The carrier, H, having an intermittent progressive move-ment, in combination with flattening, grooving, and counter-sinking, and eve-punching dies, A1 & 2 A3 A4, substantially as and for the purpose specified. Tenth, The carrier, H, having an intermittent progressive move-ment, in combination in flattening, grooving, counter-sinking, eye-punching, and trimming dies, A1 A2 A3 A4 A5, substantially as and for the purpose specified. Eleventh, The carrier, H having an intermittent progressive move-ment, in combination in flattening, grooving, counter-sinking, eye-punching, and trimming dies, A1 A2 A3 A4 A5, substantially as and for the purpose specified. The carrier, H, having an intermittent progressive, and for the purpose specified. The carrier, H, having an intermittent progressive movement, in combination with approximg, counter-sinking, eye-punching, and trimming dies, A2 A3 A4 A5, substantially as and fo

and trimming dies, A3 A4 A5, substantially as and for the purpose greefiled. Thirteenth, The carrier, H, having an intermittent progressive morement, in combination with eye-punching and trimming dies, A5, substantially as and for the purpose specified. Fourteenth, The carrier, H, having an intermittent progressive movement, in combination with one or more finishing mills, m m n, buffs or burnishing mills or their equivalents, as and for the purpose specified. Fitteen R, The carrier, H, inaving an intermittent progressive movement, in combination, with a carrier, H? provided with re-volving spindles, D, as dhaving an intermittent progressive move-ment, substantially as and for the purpose specified. Sisteenth, The combination of the cone, P3, or its equivalents, with the spindles, T. substantially as and for the purpose specified. Seventeenth, The combination of the cone, P3, with the carrier, H, provided with revolving spindles, and having an intermittent progressive movement, substantially as and for the purpose specified.

progressive more intermetry statution, as and for the purpose spect-index. The provided of the provided of the purpose spectral matrix of the purpose specified. Nineteenth, The improved organized automatic or self-acting ma-chine, constructed substantially as berein described, so as to feed and present the wire to the several instruments for their action, and scharge the needles completely formed. 51,151,-Bridle Bit.-Edmund Day, West Springfield,

Mass.: I claim as a new article of manufacture a bridle bit composed of metal covered with hard vulcanized gum, substantially as herein described.

51,152.—Lock.—Alonzo E. Deitz, Brooklyn, N. Y.: First, I claim the combination of the separate tubes C E and G, the separate sets of pios, or tumblers, D D and F F, and the eccen tric pins, i i, all arranged and operating substantially as and for the purpose set forth. purposes set forth. Second, The plates, g g, at the inner ends of the tubes, C E, in connection with the grooves, h, made circumferentially in the pins, D F, substantially as and for the purpose specified.

© 1865 SCIENTIFIC AMERICAN, INC

Third, Having the outer part of the pins. F. diminished or re-uced in diameter and eccentric with the main portions, substan-ally as and for the purpose set forth.

51,153.-Splint Plane.-James Dempsey, Richmond, Ind

Ind.: First, I claim constructing bt, (', of a splint plan:. b the slot and spring, substantially as described. Second, The arrangement of the spring, D, clamps, E, w c, M, stock, A B, with the bit, (C, all of them constructed and c) ned substantially as and for the purpose described.

51.154.—Ointment.—William Dony, Honesdale, Pa.: I claim the within-described composition for ointment, made of the ingredients above specified, and mixel is about the proportion and substantially in the manner set forth.

51,155.—Skate.—Francis E. Drake, Chicopee, Mass.: I claim inserting a web in a groove in the runner of a skate and fastening them firmly together, substantially in t : manner and for the purpose described.

the purpose described. 51,156.—Process for Distilling Petroleum...-Aristide Dubreull, Baltimore, Md.: I claim the use of heavy petroleum, tar of petroleum, mineral of vegetable oils, grease, metals easily fusible, or an other substance within the boiler, inside the retort or still, to vaporize the material known as petroleum or rock oil, substantially in the manner and for the purposes herein-before shown and described.

10 the purposes herein-before shown and described.
51,157.—Sewing Machine.—Henry Dunham, Jr., Ab-ington, Mass.:
1 claim the combination of the awl, needle, feeder, and a presser, letaim the combination of the awl, needle, feeder, and a presser, having its foot so constructed and applied as to be capable of oper-ating with forward and backward motions, in the direction of the movement of the leather or material while in the act of being sewed, the whole being substantially as described and represented.

51,158.--Air Brake for Cars.--Lucius H. Dwelley, Dor-chester, Mass.: I claim saving the power employed in stopping or checking the motion of a car or other vehicle, and em ploying the same in start-ing it.

notion of a car or other vehicle, and em pløying the same in start-ing if. I also claim forcing air into a receiver by a suitable pump or air engine, operated by the wheels or axle of a car or other vehicle, the compreased air acting through suitable mechanism as a brake on the wheels. I also claim compressing air in a suitable receiver during the op-eration of stopping or checking the motion of a car or other vehi-cle, and utilizing the expansive power of the air for the purpose of starting or driving it. I also claim as an improvement in atmospheric brakes for railway cars and other vehicles, an air engine or pump operated by the wheels or axle of a car or other. 51,159.—Manufacture of Vinegar.—Huldah Eckert,

51,159.--Manufacture of Vinegar.-Huldah Eckert,

Lodi, Wis.: Lodi, Wis.: I claim converting water in which potatoes have been boiled into vinegar, substantially as described

vinegar, substantially as described 51,160.—Ice-cream Freezer.—Albert W. Edwards, Men-dota, III.: 1 clain the combination of a cream holder rotating in one direc-tion with two sets of beaters rotating therein in the opposite direc-tion, when the beaters are so disposed that one set creates a central upward current, and the other outer downward currents, substan-tially as set forth. I also claim, in combination with a rotating ensem holder.

tially as set forth, I also claim, in combination with a rotating cream holder, a ro tating scraper having a movement in the same direction with the cream holder, but at a different speed.

crean noncer, but at a different speed. 51,161.--Mode. of Making Binding for India-rubber Fabrics.--Charles A. Ensign, Nangatuck, Cona.: I claim the employment of the groove plate, b, substantially as described and for the purpose set forth. I also claim the employment of the roller, f, or its equivalent, in combination with the plate, b, substantially as and for the purpose described.

(ascribed.
 (a) Cars while in Motion.—Chas. D. Everett, Rallroad Cars while in Motion.—Chas. D. Everett, Cleveland, Ohio:
 First, I claim delivering mail bags, packages, etc., from railroad cars when in motion, automatically, substantially as set forth.
 Second, I claim the adjustable lever hook, D D, hanger, C, and arm, A, or their equivalents, when arranget and operating substan-tially as and for the purpose specified.
 Less Honrocton, C. Q. Everythere

51,163.-Harvester.-G. C. Fanckboner, Schoolcraft, Mich

Mich.: I claim the herein-described combination and arrangement of the bar, C_1 arms, $D D^2$ bar, F_2 and standard, G_2 tor joint operation, as and for the purpose herein described.

51,164.—Apparatus for Cooking, Washing, Etc., -Samuel S. Fitch, New York City:
 I claim the combination with the steam-tight boiler, B, of the can or cans, 0; therein, for containing the tood or other matter under treatment, substantially as and for the purpose described.
 16.6 - Detorum: Steam - Detorum - D

treatment, substantially as and for the purpose described. 51,165.—Rotary Steam Engine.—Matthew Fietcher, Louisville, Ky.: First, I claim the double cylinders described. Second, The international cylinders arranged with reference to the flyers or pistons also have a rotary motion, nearly corresponding with those, and so as have a rotary motion, nearly corresponding with those, and so as or chambers placed within the cylinder Pastons substantially as shown and described. Thind, The hollow rings or chambers placed within the cylinder pastons substantially as hown and described. Fourth, The devices for keeping the flyers or pistons against the sides of cylinder, atthough the distance of the ontside of flyers one flow the other differ in their revolution as descaled, and that whole arranged substantially in the manner and for the purpose bet lorth.

-Revolving cylinder Engine -- Joseph S. Foster, 51,166.—Revolving cylindler Engine.—osceph 5, roster, Virginia, Nevada: I claim the fly wheel, A, with two rigidly attached cylinders. D D', placed opposite each other in a radial direction, having a com-mon piston rod, P, attached at the center to a crank pin, a, in such a manner that every revolution of the fly wheel caused by the ac-tion of steam in the cylinders produces two revolutions of the crank, substantially in the manner as herein set forth. I further claim the stationary disk valve, I, with ports, d d', and grooves, f', in combination with the revolving fly wheel, A, carry-ing the cylinders, D D', and pipes or channels, c c', in the manner and for the purpose substantially as herein described.

[An engraving and full description of this invention will be found on page 35, Vol. XIII., SCIENTIFIC AMERICAN.]

51,167.—Packing Deep Wells.—A. H. Fowler and E. J. Morgan, Ithaca, N. Y.: We claim packing the tube of a well by means of a compressible packing, D, applied between the wall and the tube, said packing being compressible by the adjustment of the nut and washer, or their equivalents, on the threaded tube, substantially as described.

their equivalents, on the threaded tube, substantially as described. 51,168.—Mode of Sharpening Saws.—Chas. P. Frazer, Allowaystown, N. J.: I claim, First, The combination of the concentric clamps, B and C, with the bed plate, A, for holding a saw in position to be filed, substantially as herein described. Second, The combination of the sliding bar, D, with the file, E, her eversible switel, G, and fingers, H and H², the whole being con-structed and arranged in relation to each other, and for the purpose set forth.

set forth. 51,169.—Malt Kiln.—Joseph Gecmen, Chicago, Ili.: First, I claim the combination and arrangement of the inner forated cylinder, a, the adjustable diaphragm, m, and the p rated cylinder, b, arranged substantially as specified and shown second, I claim providing the inner cylinder, a, with the adjust bie comical diaphragm, m, arranged and operating as specified

ble contrat unspingers, in, an analysis of the perforated annular slide, o, Third, I claim the arrangement of the perforated annular slide, o, with the cylluder, b, substantially as and for the purposes specified. Fourth, I claim the combination of the inverted close chamber, c, with the perforated cylinder, a, arranged and operating substan-tially as and for the purposes specified and shown. Fifth, In combination with a mailt kiln constructed substantially

51.169.

c, when tially as an Fifth, In

as described, I claim the employment of the hotalr tubes. I h, provided with valves, i), arranged as shown and specified and for the purposes described.

purposes a section. 51,170.—Gas Burner for Cooking Purposes.—Adolph Geiss, Buffalo, N. Y.: I claim the draught and mixing chamber, A, in combination and arrangement with the perforated dome, D, perforated shell, S', me-tallic base, A2, including gas pipe, F, for the purposes as described.

taine base, AZ, including gas pipe, F, for the purposes as described.
51,171.—Machine for Winding Yarn for Weaving Tape. —J. Gibbs, Warren, Mass.:
I claim, First, Rewinding the sized yarn from beam, C, upon a series of narrow and independent yarn beams, I, by a series of irleton wheels, F, as and for the purposes stated.
Second, The combination of the self-adjusting arms, d d, and friction wheels or drums, F, with the beams, I, substantially as and for the purposes set forth.

the purposes set forth. 51,172.—Hat.—D. W. Gitchell, New York City: I claim applying a metallic or other spring, formed in the shape of a ring around the body of a hat along its joint, substantially as and for the purpose described. 51,173.—Bit Stock.—D. W. Goodell, Northampton,

Mass.: I claim the combination of one or more pieces, A B, etc., with ne or more pieces, E F, etc., spring, L, cap, K, and stock, P, when rranged substantially in the manner and for the purpose herein set

51,174.—Capstan.—William Dakin Grimshaw, New York

01,114.—Capstan.—William Dakin Grimshaw, New York City: I claim the socket, k, and spring pawls, l, in combination with the gear wheels, g and h, and capstan, c, substantially as specified, whereby a separate pawl bed and pawls are dispensed with, as set forth. -Pneumatic Pump.-Wm. H. Guild, Williams 51,175

1,175.—Phelimatic Primp.— win. H. Guiu, winnams burgh, N. X.: First, I claim the arrangement of the main air-induction cham er, d, induction-valve chamber, b, induction valves, e, and ports and 1, substantially as herein described, whereby provision i hade for covering the said valves with water as the piston ap roaches or a rives at their respective end of the cylinder. Second, The arrangement of the air-eduction chambers, r, pas ages, S, and openings, t and n, in relation to the eduction valve a the cylinder heads, substantially as and for the purpose herein pecified. sages, in the

specified. Third, The water pipes, f, and check valves, h h, applied in com-bination with the eduction-valve chambers of a vacuum pump, tc induct water from a suitable reservoir at each stroke of the pump piston, substantially as herein specified.

51,176.-Sky Rocket.-John W. Hadfield, Newtown,

51,176.—SKY ROCKEL. JOHN W. HARDERIG, NeWTOWN, N. Y.: First, I claim making the wings of a rocket reversible, substan-tially as and for the purposes desoribed. Second, The sleeve, C, in combination with the rocket, A, and re-versible wings, B, constructed and operating substantially as and for the purpose set forth. Third, The sleeve, C, in combination with the guide pin, d, con-structed and operating substantially as and for the purpose de-scribed. stru

[This-invention consists, first, in the application to a rocket of re versible wings, arranged so that the same can be turned in when the rocket is to be packed, and turned out when the rocket is to be fired : second, in the arrangement of a sleeve provided with notche and with a loop or eye, in combination with the reversible wings, is such a manner that, by the action of the notches in the sleeve, the wings, when turned out, are firmly held in position, and, at the same by the loop an opportunity is afforded to attach the rocket to the rod; third, in the use of a short piece of wire for the guide rod in place of the ordinary stick, said place of wire being fastened to a plece of wood, which, when the rocket is to be fired, is nailed fast to a fence or yost, and which, together with the wire, does not exceed in length the rocket, and can be readily packed with the same in a bux not larger than the rockets.]

51,177.—Steam Cock.—Albert Hallowell and H. R. Barker, Lowell, Mass.: Weclaim the arrangement of the ground joint, e f, at the lower parts of the cap, F, and the key, E, applied to such cap, F, as described.

We also claim the arrangement of the hand wheel, I, or the same and the tube, H, the screw, h, nut, i, the key shank, B, the ground joint, e f, and the cap screw, F, applied to the case, G, and shank, X, of the valve, A, substantially as hereinbefore specified. We also claim the arrangement of the annular groove, K, with the gro nd joint, e f, the key, E, and cap, F, connected with the valve and its case, substantially as explained.

51,178.-Seeding Machine.-W. H. Hartman, Fostoria. Ohio

First, I claim the hinged valve, E, arranged and operated as and or the purpose described. Second, I claim the valve, H, constructed, arranged, and operat

10. the bulk point of the valve, H, Constructed, arranged, and operating as specified.
Third, I claim the combination of the valve, G, seed hopper, D, valves, E and H, arranged and operating as set forth.
Fourth, I claim the distributing apron. I, in combination with the valves, E and H, when arranged as specified.
51,179,--Machine for Threading Screws.--H. A. Harvey, New York City:
I claim the combination of a cam, a wedge, and a mold or former, constructed and operating to control a chaser or threading tool in the manner hereinbefore described.
Substantially in the manner hereinbefore described.

substantially in the manner nereinbeitore described.
51,180.—Burnishing Machine.—Charles H. Helmes, Poughkeepsie, N. 7:
First, I claim combining two rotary burnishers, with a frame op-erating substantially in the manner and for the purposes hereinbe fore set forth.
Second, I also claim, in combination with two rotating burnish-rers an adjustable plainisher, for the purpose hereinbefore set forth.
Third, I also claim, in combination with two rotating burnishers, jets of gas flame for heating the same, substantially as hereinbefore iore set forth. 51,181. -Manufacture of Albumen and Prussiate of Pot-

51,181.—Manufacture of Albumen and Frussiake of rot-ash from Blood.—Adolf Henry Hirsh, Chicago, Ill.: First, I claim the diution of the blood with water, in the manner and for the purpose set forth. Second, The use of the carbon, in the manner and for the purpose set forth. Third, The use of the iron, in the manner and for the purpose set

fort

forth. Fourth. The mode of drying the albumen, as set forth. Fourth. The use of the different chemicals, in the manner set forth. Sixth, The process of manufacturing albumen and prussiate of potash from blood, as developed and set forth in the different de-grees of the process. Seventh, The use of blood for the purposes mentioned, in the manner set forth.

manner set forth.
 51,182.—Clamp for Covering Rollers with Cloth or Canvas.—H. W. Holly, Norwich, Conn. Antedated Nov. 18, 1865:
 I claim the covering of rollers with cloth, canvas, or other material, by doubling the latter over the former in a clamp, in the manner substantially as set forth.

ner sucstantially as see forth. 51,183.—Pump.—J. G. Hovey, Waverley, Iowa: First, Iclam the central discharging penstock, A, furnished with a valve, a', and working in a chamber, B', which is adapted for re-ceiving its water at the upper end when the penstock is elevated, substantially as described. Second, The combination of the movable chambered portion, B, movable penstock A, with the connecting rods, F G, lever, E, and vertical guide, D, substantially as described.

51,184.-Marine Clock.-Laporte Hubbell, Bristol.

51,154.— Junited Control of the upper part or bridge of the rear COND.: First, I claim constructing the upper part or bridge of the rear plate, B', independent of the lower part, B, substantially in the manner and for the purpose set forth.

econd, The lever, N, provided with the slot, a, and concave ends, ad f, when constructed and arranged to operate in the manner for the purpose substantially as herein set forth. 51,185.—Washing Machine.—F.A. Hunt, New York City: I claim the perforated trough, D D, in combination with the fluted rollers, C C, as and for the purpose specified.

nuted rollers, C C, as and for the purpose specified.
51,186.—Latch for Blinds of Shutters.—B. S. Huntington, New York City:
First, I claim the lever, B, provided with catches, a a, and operating substantially as shown and described.
Second, In combination with the avove, I further claim the dog, e, employed to lock the lever, B, as specified.
Third, I claim the hook, g, and eye, F, or equivalents thereof, in combination with the lever, B, substantially as and for the purpose herein specified.

mbina. erein sp 51,187.-Horse Rake.-David G. Hussey, Nantucket,

Mass: I claim the toothed segment, F, provided with the concentric fanges, 4 d, and having the treadles, H, attached by straps, G G, In connection with the rack bar, D, and toothed segment, C, on the rake head, A, all arranged substantially as and for the purpose herein set forth.

-Children's Sled.-David G. Hussey, Nantucket, 51,188

51,188,—Children's Sied.—David G. Hussey, Nantucket, Mass.: First, I claim the combination of runners, H H, and pivoted frame, h, with the rods, ii, bell levers, jj, constructed and operat-ing substantially as herein described second, The jointed levers, 11, constructed and applied in combi-nation with the sied and scienting apparatus, and operating in the manner and for the purpose set forth. Third, The combination of silding foot-piece, L, lever, K**, shaft, K - lovers K K spurs on long. J* 2. and Spring. K*, the whole cou-

Third, The combination of sliding foot-piece, L. lever, K**, shaft, K*, levers, K K, spurs or pipes, J* J*, and spring, K*, the whole con-structed, arrang-d and operating as described and for the purpose

to torb, Fo th, The latch or lock, I o*, for holding the sled when ex-ended to any desired length, operated by the wedge, n, applied and per sting substantially as herein described.

51,189,—Drilling Machine.—A. P. Jackson and Lean-der Thompson, Memphis, Ind.: We claim the cam, B, and lever, C, in combination with the wind lass, D, all being arranged in connection with the ropes, I.L, and drill, K, to operate in the manner substantially as and for the pur-pose set forth.

pose set forth. We also claim connecting and disconnecting the windlass with the shaft of the cam, by means of a clutch, so as to admit of the wind-lass being turned to raise the drill through the medium of the cam shaft. [This invention relates to a new and improved drilling machine

designed for general use, but more especially for boring deep wells The invention consists in a new and improved means employed fo operating the drill, and for raising the same out of the well when required.]

51,190.-Hay Elevator.-John H. Junkins, Upper San-

51,190,—Hay Elevator.—John H.-Junkins, Upper Sandusky, Ohio: First, I ciaim so constructing a machine adapted for elevating hay or other material that it will automatically convey its load to the point of delivery, at the pleasure of the attendant, sub-tantially as described. Second, A swinging crane or jib of an elevating machine, in com-bination with a side turpod frame, the rods, F.E., and cap. D, all ar-ranged substantially as described.

51,191.-Chronometer Escapement.-Jacob Karr, Wash-

51,191.—Chronometer Escorpointen. ington, D. C.: First, i claim providing the detent, b, in both its lever and cylin-der form with the additional pallet, y, for the purposes substantially as above described. Second, I claim in combination with the lever, with its lance, c, spring, e, and detent, b, the pallet, 3, and pallet, n, small of the bal-ance, and the back spring, g, operating in the manuer as above de-conthat.

-Railroad Turn-table.-J. I. Kinsey, South 51,192.

1,192,--tkill out Easton, Pa.: I claum, First, A turn-table for railroads, provided with a ball ind socket pivot, substantially as set forth. Second, The combination of the plate; D, standard, B, and cross-lede, G, with the ball, C, substantially as had for the purpose speci-

ned. Third, The cap, E, when used in connection with and applied to the ball and socket pivot of a turn table, substantially as and for the purpose specified.

51,193 .- Magnetic Telegraph .- Charles Kirchof, New

The purpose speaked. 51,193.—Magnetic Telegraph.—Charles Kirchof, New-ark, N. J.: I claim, First, An independent mechanical operator having a to and fromotion, in contradistinction to a continuous motion in one direction, when be passing in one direction only, and this I claim whether the design line be stationary, and thecontact maker movable, or the reverse, or both a e made movable, substantially as descrift claim so arranging the design line or a series of them, in combination with a contact maker, that by their combined ac-tion as herein described, additions, combinations or variations of the single signals may be produced at pleasure, by the use of a mechanical operator as set forth. Thirby means of the sides, stops, and pointers, whereby I am endout, In combination with the mechanical operator, I claim through the adjustible contact brea er, e, for the purpose of signals may be desired the various series of signals sent, whereby one series may be distinguished from another. Thit, I claim two or more independent mechanical operator, I claim througe classing the distinguished from another. Sith, I claim so arranging two or more mechanical operator, sith, I claim so arranging two or more mechanical operators. Sith, I claim so arranging two or more mechanical operators, where adjusted and illustrated in Fig. 6. Sith, I claim so arranging two or more mechanical operators, another, whereby a compound telegram may be produced, sub-stantially as described and illustrated in Fig. 6. Sit, Sith, I claim so arranging two or more mechanical operators. another, whereby a compound telegram may be produced, sub-stantially as described and illustrated in Fig. 6. Sit, Sith, I claim so arranging two or more mechanical operators. another, whereby an element of a signals contact on operators. Sith as described and illustrated in Fig. 6. Sith, I claim the order of a signals contact of the sith and sith as described and illustrated in Fig. 6. Sith as one ceasest on operators are sith as th

1,194.—Method of Applying Colors to Wood.—E. Knabeschuch, New York City: I claim applying colors to wood, substantially in the manner de-cribed and for the purposes specified. 51,194.-

scribed and for the purposes specined. 51,195, -Boot and Shoe.-Oliver 'Lafreniere, New York City: First, I claim the combination of a wooden sole, a wooden heel and a shank, flexible from sole to heel, as an improvement in the manufacture of boots or shoes. Second, In combination with the above, I further claim the metallic band, C, encircling and protecting the wooden sole, B, and securing the upper to the edge thereof, in the manner specified.

[This invention relates to the manner in which the sole 18 fastened to the upper. The sole consists of a piece of wood or other suitable material cut out to the proper shape and size, and the upper is drawn over its edges and held in place by a band of sheet metal, which is secured to the sole by nails driven in the edge of the same. No inner sole is used, and the sole itself is not perforated with holes, so that it is perfectly water tight. The instep is pro tected by a piece of leather or other flexible material, the of which is secured under the heel, and its front end is held be tween the metal band and the edge of the sole in the same mann as the upper.]

Carriage, Wagon, Etc.-Edward Lane, Phila 51,196.

51,196.—Carriage, Wagon, Etc.—Edward Lane, Phila-delphia, Pa.: Iclaim the body, A, its four springs, the levers, D'D', connected litectly to the cross plece. E, and levers, D'D', connected to the rear axle through the medium of lmks, F', when the whole is arranged and operated as set forth, and is applied to a carriage in which the said cross piece. E, is connected by a perch. G, to the roar axle the as specified.

51.197.

car axie, as specimed. 51,197.—Washing Machine.—G. W. Large, Yellow Springs, Ohlo: 1 claim the combination of the swinging and removable open lotted segmental rack or rocker, D. with the open slotted roller, a journaled in the hinged and gravitating open frame, H.

© 1865 SCIENTIFIC AMERICAN, INC

61,198.--Coffee Pot.-James H. Lee, Charlestown, Mass I claim the combination as well as the arrangement of the boiler. A, the plug, a, and its seat, b, the pipe, B, the coffee holder, F, and the pot. D.

377

by D^{rest}_{A} , where the table is the probability of the table, is the table, it is clear the table is the table is the table, it is the table, it is the table, it is table table,

51,199.—Washing Machine.—Dominicus R. and James T. Leighton, Cambridge, Mass: We claim a washing machine, the several parts of which are combined arranged/and operated substantially in the manner and for the purpose above set forth.

51,200.—Stump Extractor.—Lorenzo D. Livermore, Beaver Dam, Wis: First, I claim the use of the sway line or chain, D, operating in the manner substantially as described to produce an increasing radio of motion. Second, The described combination of the wheel and axlet E B.

Takin of motion. Second, The described combination of the wheel and axle, E B, sway line or chain, D, and draught chain, C, all arranged and operating in the manner and for the purpose set torth. 51,201.—Machine for Removing Seeds from Raisins.— Harvey Locke, South Boston, Mass.: I claim the combination as well as the arrangement of the grate, C, the compressing jaw. E, and the said explicit, the same being provided with mechanism to operate them, substantially as sneetified.

provided with mechanism to operate them, substantially as I also claim the combination as well as the arrangement of the retainer or board G, and its→perative mechanism with the grate, G, the com pressing jaw, E, and the argale the arrangement of each of the clearers, H I, with the grate, G, the compressing jaw, E, and the seed expeller, F, the whole being provided with mechanism to operate them, substantially as specified. I also claim the combination of the spring blade, L, or its equiva-lent, with the seed clearer, H, the grate, C, the compressing jaw, E', and the seed expeller, F.

and the seed expeller, F. 51,202.—Automatic Fan for Sewing Machines.—T. R. Lovett, Mount Airy, Pa.: I claim the combination of the standard, C, fan, D, rock shait, d, spring, P, nook, J, and cord or wire, h e, all arranged to operate in the manner and for the purpose set forth.

[This invention consists in the arrangement on the table of a

ewing machine of a fan, in such relation to the treadle of the nachine that the necessary motion will be imparted to it directly from the treadle, as the machine is operated for sewing purposes.]

from the treadle, as the machine is operated for sewing purposes.] 51,203.—Harvester.—Abraham J. Manny, Freeport, Ill.: Iclaim in folding, a hinged-cutting apparatus, so arranged as to have rotation on a longitudinal axis to vary the angle of presenta-tion of the fingers to the ground, hinging the finger bar to the frame by a rod, which at one point forms the axis of rotation of the cutter bar, in a plane parallel to the line of motion of the knives, and at another point forms the puble or axis of vibration for the vertical vibration of the outer end of the cutter bar. In combination with the above, I claim making the said rod by an enlargement or hook, which it retains on the curred slot to form the traversing point of attachment and support for the pintle, by which the finge bar is hinged to the frame of the machine. 51,204.—Car Brake.—Samuel McCambridge, Phila-delphia, Pa.:

51,204.—Car Brake.—Samuel McCambridge, Philadelphia, Pa.:
Iclam, First, The combination and arrangement of the counter shaft, E, and lever, J, with the shaft, C, by means of the bett, D³⁰, and pulleys, D, D', substantially in the manner described and for the purpose specified.
Second, The combination and arrangement of the lever, J, shaft, G, belt, D¹⁰, shaft, C', and cams, F F, with the counter shaft, E, substantially as described, and for the purpose set forth.
51,205.—Fru t Ladder.—David McMaster, Bath, N. Y.: Iclaim a ladder consisting of the shaft, A, the rungs, B, legs, C, and projecting spike, D, combined and constructed substantially as a standard construct of the shaft, S, the constant standard construct substantially as a standard construct substantially as standard construct substantially substantially as standard construct subst

and for the purpose set forth. 51,206.—Evaporator.—Jacob E. Moeller, Terre Haute, Ind.: I claim the hinsed and perforated tray, so attached to the cool side of the pan and hinging within it, as to collect the feculent matters which by the rotation of the tray are drained and sub-sequently discharged, substantially as described and represented.

51,207.—Apparatus for Molding Rubber.—J. Moffitt, Chelsea, Mass.: I claim in a molding press, the combination of a rotary series of molds, a rotary steam cylinder and a pressure mechanism, ar-ranged and operating together for the purpose substantially as set forth.

Tanged and operating together for the purpose substantially as set forth. I also claim the method of effecting the pressure in the molds by the rotary platens, operated upon by the friction rolls, substantially as set forth. Also the method of adjusting the degree of pressure upon the playens, by hinging the two parts of the press together and reg-ulating the distance between the same by the screw rods and nuts; substantially as described. Also the mechanism for lifting the platens and plungers, operating substantially as set forth. Also the eccentric construction of the surface of the press where the platens enter the same, by which each platen isgradually closed upon its molds substantially as described.

51,208.—Steam Cooking Apparatus.—A. F. W. Neyna-ber, Philadelphia, Pa.:

Der, Fillmauerpuna, ra.. I claim the combination and arrangement in a steam cooking paratus of the feeder, G D, and alarm device, a F, as and for the urposes set forth. [The object of this invention is to produce a steam cooking ap

paratus of simple construction, but with great results in economy of time and labor and completeness of operation. It consists in

general terms of an outer and inner boiler, the supply of water to the outer boiler being maintained automatically, and its exhaustion below a certain level being indicated by an alarm apparatus. 51,209.—Car Coupling.—Albert G. Page, Augusta, Me.: I claim the combination and arrangement of the spring, D. the carrier, C. the pins, g h i, cams, e e f i, abutment, m, and fever, E, and stop catch, d, as applied to the booked Jaw levers and the draw har as and to operate as specified.

51.210.-Buckle.-Jefferson Peabody, Dixmont Center.

51,210.—Buckle.—Jefferson Peabody, Dixmont Center, Maine: I claim the above specified buckle as made with one or more in-clined planes, a, arranged in its frame and with a wedge, B, to rest and move on such plane or planes and with respect to the upper part of the buckle substantially as described, the said wedge being provided with one or more spurs or ridges to project from its upper surface as explained.

51,211. Harvester.—Josiah W. Prentiss, Pulteney, N. Y.:

I claim the stationary cutters, E, when made and used as pecified in connection with clasp, bar, D, that holds them applied is set forth.

as set forth. 51,212.—Crushing and Baling Machine.—Jacob Price, Jr. Petaluma, Cal.: I claim, First, Giving the baling chamber, a, reciprocating mo-tion for the purpose of holding and pressing the sheets of material, it being crushed by the rollers as it comes from the same by means of the racks and pinions connected therewith and operated by the bereled wheels, V and V, lever, L, male and female clutches, dh and h, in combination with the catch, K, and rubber band X, sub-stantially as shown. Second, I claim the loose rollers, B B, etc., working as described, for folding and compressing the material after it has passed into the baling chamber, together with grooves, a etc., in the peripheries of said rollers through which the strings, wires, bands or hoops may scribed. Third, I claim combining the compliant solution and expension.

scribed. Third, I claim combining the crushing rollers and compressing rollers with a paing chamber having a reciprocating motion ob-taned as shown.

Fourth, I claim the means for discharging the bale by placing the races against it and withdrawing the chamber in the manner pecified.

378

specified. 51,213.—Breech-loading Fire-arm.—Franklin B. Prin-dle, New Haven, Conn.: I claim the combination of the vibrating breech piece, D, with the jointed levers, F and G, when operated by the guard lever, H, or any other suitable lever acting on the knuckle joint, so as to communicate both a vibratory and a longitudinal motion to the breech piece, and the whole is constructed, arranged and fitted to produce the result, substantially as herein described.

51,214.—Hoop Lock for Baling Cotton.—Frank Quant, Painesville, Ohio: I claim a hoop lock, constructed with a longitudinal narrow aperture, A, and an enlarged transverse aperture. B, substantially as herein shown, in combination with the pin or nail, D, operating as explained for the purpose set forth.

51,215.-Nursery Chair.-Samuel Rainey, New Orleans,

La.: I claim a folding nursery chair, made and operated substantially as above described.

[The object of this invention is to provide a nursery chair which shall be portable. It consists of a chair in whose seat is fixed a chamber of convenience, and whose back folds down upon the seat so as to cover it when not in use. The center, or panel of the back revolves within the frame of the back so as to be capable of presenting an upholstered side to the occupant of the chair when the ck is raised. }

51,216.-Deodorizing Composition.-Andrew Rankin

New York City: I claim the compound consisting of the ingreduents herein speci-fied, and either with or without the use of chloride of soda and mixed in about the proportions named, substantially as and for the purpose described.

[This invention relates to a new and useful compound or com-position, to be used as a deodorizer to relieve the obnoxious and disagreeable effluvia and odors arising from urinals, water-closets and other places, the compound being of such nature that while no smell or odor of any consequence is emitted by it, and if any se slight as hardly to be perceptible, it will entirely neutralize all the obnoxious effluvia, and not as in all compounds, substances on materials heretofore used for such purpose, simply overcome one odor with another of a stronger but somewhat pleasanter nature? yet nevertheless not agreeable or desirable.]

Join a drill Jar.-Charles A. Read, Lockport, N. Y. I claim a dril jar for artesian well boring, consisting of the full cylinder, E, including the slots, H, piston, G, including the guide pins, H', piston rod, G', screw plug and socket f', and screw head, 12, substantially as set forth.

51,218.-Securing Pulleys.-J. Wyatt Reid, New York City: I claim the combination of a key with a set screw or screws, ap-plied substantially as herein described, as a means for securing pulleys, gear wheels, arms and similar articles of shafts.

-Machine for Dressing Tiles .- John Reilly, Bal-51,219.

51,219.—Machine for Dressing Tiles.—John Kelliy, Bal-timore, Md.: I clam, First, The holding swinging and adjustable clamp, A, constructed and operating substantially as described for the pur-pose set forth. Second, The combination of arm, D, with the face plate of A. Third, The combination of adjustable strip, e, with the face plate of A. Fourth, The combination of removable angular strip, d, with the same plate.

51,220.—Bag Holder.—E. Reynolds, Corunna, Mich.: I claim a hag holder constructed substantially as herein show

[An engraving and description of thus invention appears in this number of the SCIENTIFIC AMERICAN.]

51,221.—Steam or Water Valve.—Charles E. Ricker, Lowell, Mass.: I claim the combination and arrangement of the stand, B, with with the valve, E, spindle, D, packing nut, C, and wheel F, whereby the steam or water may be shut off from the spindle, and its packing renewed, without interrupting the passage of steam or water, through the pipe, substantially upon the principal and in the manner herein set forth.

51,222.—Sash Lock.—Archibald Ridell, Chicago, Ill.: I claim the combination of the weighted lever with the sector, D and wheel, F, constructed and arranged substantially as described.

51,223.—Railway Car Coupling. - Albert Roll, South Am-

51,223.—Railway Car Coupling.—Albert Roll, South Amboy, N. J.:
I claim First, Providing each one of the coupling boxes of a car coupling with a permanently attached coupling link in combination with the fixed self-acting calches, c. substantially as described.
Second, Attaching the links, a a, to their coupling boxes by means of vertical rods, b b, in combination with the catches, c. c, and fixed study, e. substantially as described.
Third, The stirrups, g. g, in combination with the catches, c. c, and fixed study, e. substantially as described.
Fourth, Loading the rear ends of the permanently attached coupling links, in such a manner that when these links are moyed in a position to form a connection, they will remain in said position until the connection is made, substantially as described.
\$1,224.—Cook Stove. J. J. Savage, Troy, N. Y.:

until the connection is made, substantially as described. 51,224.—Cook Stove.—J. J. Savage, Troy, N. Y.: I claim a divided fire chamber for stoves and heaters, substan-tially the same as herein described, and for the purposes as set forth. Talso claim the partition plate, B. or its equivalent device, con-structed and arranged, in the fire chamber, withit its bottom side in proper position to the grate thereof, in the manner substantially as herein fully described and the purposes as set forth. I also claim, in combination with the partition plate, B, the air-heating chamber, C, constructed and arranged substantially in the manner as herein shown and set forth, and for the purposes as spe-cified.

manner as herein shown and set forth, and for the purposes as spe-cified. I also claim arranging the air-heating chamber, D, the combus-tion chamber, Y, and air heating chamber, C, with reference to each other in such a manner that the products of combustion shall pass between said chambers in the manner substantially as herein shown, and for the purposes as set forth. I also claim the method of constructing the under or fire side of stove center pieces or division plate and boiler hole covers, in the manner substantially as herein shown and described, and for the purposes as set forth.

51,225.-Breech-loading Fire-arm.-Francis Schopp New New York City: aim a pin. S, acted upon by a spring and operating the bree G. in the manner and for the purpose substantially as and specified. Icl

51,226.—Balances.—Reuben Shaler, Madison, Conn.: I claim the combination of the supports, E and F, the parallel bars. G G, and a spring. S, or its equivalent, arranged substantially in the manner and for the purpose specified. 51,227.-Grinding Mill.-Nicholas Shoemaker, Mont

I claim the horizontal bar, A, applied to the spindle of mil stones, in connection with the driver, B, provided with a recess to receive the bar, A, substantially in the manner as and for the pur-pose set forth.

51,228.—Fan.—Ben jamin M. Smith, New York City: I claim, as a new article of manufacture, a fan constructed of ye-neer, strengthened with a rim of metal or other suitable material, substantially as herein described.

51,229.—Steam Gun for Driving Stock from Railroad Tracks.—Franklin G. Smith, Columbia, Tenn.: I claim theself-loading railroad steam gun, with its arrangements of stop cock for the explosive jet, spring catch for holding the ball

in the chamber of the piece so that it cannot roll out, and tubes for containing the clay balls, substantially as shown and described.

51,230.—Rock Drill.—George W. Smith, Covington, Ky., and Charles F. Henis, Cincinnati, Ohio: We claim the method herein described of freeing rock drills by a jet or jets of water under pressure which shall also remove by over-flow the boring metal and debris produced by the drill and jet or jets of water, substantially as set forth in the foregoing specifica-tors. tions. We also claim the combination and arrangement of the tube or hose, and the chambered drill, substantially as hereinbefore de scribed.

51.231-Treating Peat.-John H. Smith, New York

City: City: I claim, First, Treating peat with wet steam, substantially as and or the purpose described. Second. The application to peat of wet and superheated steam somblined, substantially as and for the purpose set forth.

51,232.-Self-acting Brake.-C. A. Smyth, Charleston,

Ill.: I claim the shaft, K, provided with the cranks, eff. and shoes, L, placed on the bar, J, in relation with the wheels, C, as shown in connection with the slotted reach, D, and the front bolster, H, connected by a pivot bolt, as, to the wagon bed or body near one end, fitted on the king bolt, G, as a fulcrum, and connected to the shaft, K, by the rod, g, all arranged to operate in the manner sub-stantially as and for the purpose set forth. I further claim the slotted shoes, L L, placed on the cranks f f. of the shaft, K, for the purpose of admitting the shoes to rise under the reverse motion of the wheels, C, in backing, substantially as set forth.

51.233

1,233.—Paper Collar Machine.—George K. Snow, Watertown, Mass.:
 I claim the above described arrangement and combination of end and button-hole dies irrespective of the middle button-hole dies.
 And I also claim the above described arrangement and combina-ion of end and button-hole dies, inclusive of the middle button-ole dies.

ole dies. And, in combination with the end dies, and the middle button-ole dies arranged as specified. I claim a mechanism for adjusting he distance of the said middle button-hole dies from the end-form-

In g dies. And, in combination with the end-cutting dies and the middle button-hole dies arranged as described; I claim the gages, Z Z, which her stationary on the catriage, B, or adjustable thereon as spe-offed

Which estationary on the carriage, B, or adjustable thereon as specified. Tails claim the end-forming dies, substantially as described, for shaping the contiguous ends of two collars at one operation. I also claim the formation of collars from a continuous strip in the manner, or with their ends to envelop one another, as herein-before described, and as represented in Fig. 9. I also claim the formation of collars in a continuous strip of paper, as described, by means of end-forming dies arranged as speci-fied, and by alternately changing the strip from one side to the other of the middle line of the dies, as specified. Snow,

51,234 -Paper Collar Machine.-George K. Snow,

51,234.—Paper Collar Machine.—George K. Snow, Watertown, Mass.: I claim an automatic combination consisting not only of mechan-ism for feeding a sheet along with an intermittent motion, and of machinery for stamping shirt collars or articles from such sheet, but of machinery for embossing such collars or articles on both of the opposite ides thereof. And I also claim a combination consisting not only of such me-chanical elements, but a mechanism for folding each collar. I also claim an automatic combination, consisting not only of mechanism for manufacturing such collars from a sheet, and em-bossing them on two opposite sides and folding them in manner as described, but mechanism for discharging each collar from the folding element or machinery, after the folding of such collar thereby.

escribed, the machinery, after the lolaring of such that by the second s

I also claim a combination consisting notionly of mechanism for manufacturing or stamping shirt collars from a sheet, and mechanism ism for embossing them as described, but mechanism for folding them, and mechanism for curving them in the manner and for the purpuse as specified. I also claim the arrangement of the folding tablet inclined rela tively to the stamping mechanism, in order that each collar, on being discharged from the latter, may be caused by the action of gravity to slide down the tablet and against its guides, and abut lagainst its stop or stops, and be carried underneath the folding blade, substantially as specified. I also claim the combination of the edge guides d' d', or the same and the top surface guides, e' e', and stop, b', or such stop, b', and blace, and I also claim the combination of the same and mechanism or blace, and

blace, and I also claim the combination of the same, and mechanism sub-stantially as described, for making collars from a sheet, or making and embossing collars. I also claim the combination and arrangement of the stops, f' f', with the mechanism for stamping the collars from a sheet of paper or other material. I also claim the improved collar discharging and curving nucchan-um consisting of the diving roll as c d and the endows bet. K and

with the mechanism for stamping the collars from a sheet of paper or other material. I also claim the improved collar discharging and curving mechan-ism, consisting of the driving roll er, e4, and the endeess belt, K, and supporting rollers, or their equivalents, arranged together in man-ner, and so as to operate substantially as described. I also claim the combination of the adjustable male and female dies for forming the ends of the collar. I also claim the arrangement of the severing dies with the male and female dies for cutting the ends of the collar. I also claim the arrangement of the embossing dies, with the end cutting and severing dies as specified. I also claim the above-described combination of separate adjusta-ble male and female dies for forming the ends with the separate ad-justable dies for forming the sides of the collar as herein described, the said adjustable male and female dies enabling collars of differ-ent sizes to be made as herein described or forming the same Inverse of one and the upper edge of another collar at the same time. Also claim a combination consisting of the mechanism as de-

it ime is a constant of the mechanism as de-scribed for forming collars, and the mechanism as described for

also claim the combination of the end guides, d' d', with the guides, e' e', for guiding the collar to the proper positions to be

top guides, e' e', for guiding the collar to the proper position to be foided. I also claim the combination of dies for embossing both sides of the collar with dies for forming the collar substantially as described I also claim the adjustable male and female des for forming the rolds of the collar and the end button-holes at the same time as herein described.

51,235.—Die for Cutting Paper Collars.—Geo. K. Snow, Watertown, Mass. Antedated Nov. 15, 1865: I claim the combination of the adjustable end cutters, C C, with either one or two side cutters, as described. Also, the combination of adjustable button-hole cutters and end cutters with either one or two side cutters. Also, the combination of the adjustable end and button-hole cut-ter and one or two side cutters, and a middle button-hole cut-ter and one or two side cutters, and a middle button-hole cut-ter and one or two side cutter to which it may be con-nected, the whole being substantially as and for the purpose herein-before specified. before specified.

before specified.
51,236. — Apparatus for Heating, Cooling, and Ventilating. — D. E. Somes, Washington, D. C.:
I claim, First, The construction and arrangement of a system of tubes or pipes in a cooling tank or cistern so as to obtain a large cooling surface, substantially as set forth and described.
Second, The combination of a system of warming and cooling apparatus with devices for receiving, cooling, or warming, and distributing air in buildings or apartments as described.
Third, The combination of the flues or channels for introducing in the and expelling air from buildings, so as to economize in heating or cooling, as herein described.
Fourth, The combination of an air-forcing apparatus with a system of flues or channels for cooling air a described.
Fourth, The arrangement of devices whereby the foul air is driven of through or near the floor, and fresh air is thrown into the upper part of the building:

art of the building

51,237.—Mode of Cooling Air.—D. E. Somes, Washing-ton, D. C.: I claim, First, The combination of the vane with an air-cooling apparatus, as described.

© 1865 SCIENTIFIC AMERICAN, INC

Second, The valves to conduct air and prevent the back thereof, in combination with the air-cooling apparatus, as described. Third, The liquid cooler or coolers in combination with the air-cooling apparatus, substantially as described. Four h, The combination of the refrigerating chambers with an an-cooling apparatus, substantially as described. Fifth, The devices for admitting and regulating the air, as de-scribed.

Fifth, The devices we set and set of the devices of the devices we set and set of the devices we set and set of the devices of

1,238.—Artificial Arm.—Edward Spellerberg, Fillia-delphia, Pa.: I claim making the hand adjustable in the wrist socket in any nanner equivalent to that herein described, when the parts trans-nitting motion to the finger mechanism are constructed relative o the hand adjustment, substantially as and for the purpose speci-fied

fied. I also claim, so actuating the finger mechanism of a detachable hand by the described devices or their equivalents, that the hand can be removed from the wrist socket without separately discon-nectung its mechanism from that of the arm. I also claim, Third, providing the described grasping instrument or its equivalent, with a swiveling socket, as and for the purpose set forth.

Storouth. 51,239.—Embroidering Attachment for Sewing Ma-chines.—Martin W. Stevens, Stoughton, Mass.: 1 claim the combination or mechanism for operating the embroi-dering yarn-carriers or arms, E E, the same consisting of the studs, ff, the actuator, F, and the vibrator, G, with its arms, pg, and spring, r, and stop pins, S S, the whole being substantially as speci-fied.

fied. So claim the combination of the screw, t, and spring, m, and I also claim the combination of the screw, t, and spring, m, and the holding plates, i k, and the actuator, F, applied to the presser, and the arms, E E, substantially as specified. I also claim the combination of the socket piece, d, or its equiva-lent with the presser foot and the arms, E E, applied thereto as de-scribed.

-Stove-pipe Elbow.-O. W. Stow, Plantsville, 51,240.-

Coll.: I claim making the two parts of the elbow to turn or swivel on soints or pivot, D E, in combination with the bolt, C, as and for the urposes set forth. purpo

I claim the combination of the plate, A, having the slot, c, the prongs, b, and turned-up points, d d, with the button, f, as and for the purpose described.

51,242.—Toe Calk.—Thomas Symonds, Portland, Me.: I claim the combination of the plate, A, the band, B, the rings, C, the barbs, e, the points, d, and the shoulders, f, as and for the pur-pose described.

51,243.-Breech-loading Fire-arm.-Wm. Tibbals, South

Coventry, Conn.: Coventry, Conn.: I claim securing a loose anvil in the cartridge shell, when placed in the gun barrel, by means of pressure applied thereto, substan-tially as described.

taily as described. 51,244.—Saw-mill.—James Tracy, Brewer, Me.: • I claim the improved gage, as not only having its movable gages, D, made with gains, as represented, for receiving and holding the saws, but as furnished with the stationary collar, E, and the nuts, C B B B, and their separate screws, arranged as specified.

51,245.—Plow.—James Wallace, Berks County, Pa. Antedated May 28, 1865: I claim the land side (L and share L = berks) I claim the land side, C, and share, L, when constructed as de-cribed, in combination with the cutter, F, as herein specified.

51,246.—Churn.—D. T. Ward, Cardington, Ohio: I claim the arrangement of the dasher shaft with the the rods, b b, and the dashers, a a, as and for the purpose s wing, d,

the rods, b b, and the dashers, a a, as and for the purpose specified. 51,247.—Guide for Sewing Machine—Albin Warth, Sta-pleton, N, Y.: I claim, First, A cloth guide for a sewing machine, composed of a fork with three or more prongs disconnected at their outer ends, substantially as and for the purposes set forth. Second, Giving to the prongs of the forked guide an oblique posi-tion, substantially as and for the purposes described. Third, The adjustable gage, C, applied to the forked guide, A', substantially as and for the purposes set forth. Fourth, The angular guide bar, D, in combination with the forked guide or guides, and with the main gage, B, constructed and operat-ing substantially as and for the purposes described. 51,248.—Drill Gage.—Wm, C, Wells, Newark, N, J.:

ing substantially as and for the purposes described. 51,248.—Drill Gage.—Wm. C. Wells, Newark, N. J.: First, I claim the construction of an adjustable gage in such a marner as to bear on the sides, point, and both the cutting lips of a drill simultaneously. Second, I claim the manner of placing a stationary blade, B, above a V-shaped guide, A, so that said blade shall stand vertically and obliquely, and shall describe two given angles, for the purpose as herein specified.

obliquely, and shall describe two given angles, for the purpose as herein specified. Third, I claim the transverse blade, C, which is provided with a tongue, I, and which is attached to the stationary blade in such manner and for such purpose as is herein set forth. Fourth, I claim providing the traverse, C, with a shoulder, S, so as to underlap the lower edge of the stationary blade, B, for the pur pose as herein specified.

pose as nerem specined.
51,249.—Flue Cleaner.—Norman W. Wheeler, Brook lyn, N. Y.:
I claim the combination of the pipe, a, nozzle, B, handle, f, and factible or jointed pipe, E, constructed substantially as described and for the purposes set forth.

51,250.—Piston Packing.—Jerome Wheelock, Worcester, Mass.: I claim, First, Arranging the T-shaped or grooved ring, D, in two more sections, as and for the purpose described. Second, The curved recesses, c, and the tongues, d, at the ends of the sections of the packing rings, as and for the purpose shown and described

The sections of the parameters, and described. Third, The mortices or recesses, f, in combination with the sec-tional packing rings, constructed and operating substantially as and for the purpose set forth.

This invention relates to certain improvements in that class of pistons in which sectional rings are used, in combination with a T shaped or grooved ring placed between the piston head and the fol

51,251.-Carriage Wheel.-Edward S. Winchester, Bo ton, Mass.: I claim providing wheels with projections, arranged to operate ubstantially as set forth.

51,252.—Machine for Boring Tubes.—Arealous Wyckoff, Elmira, N. Y.:

Elillinita, N. 1.: I claim, First, The combination of two or more concentric annular rutters, the stocks supporting which have a common axis of rota-ion

Second, the stocks supporting which have a common axis of rota-tion. Second, The combination of the head, A, with two or more spiral Second, The combination of the head, A, with two or more spiral stocks, having a common axis-supporting concentric fannular cut-ters when constructed substantially as and for the purpose set forth. Third, Constructing the cylindrical frames exterior to the central one, in a gang of annular cutters, having spiral fianges, with the open spaces between them for the free discharge of the cuttings substantially as set forth. Fourth. The arrangement of the supports for the open spiral stock, substantially as and for the purpose set forth.

51,253.—Broom.—Daniel Young, Burlington, Ill.: I claim the combination of terrule, A, fork, F, cass, P, bolt, O O', and clasps, I 2 3 4, the whole constructed, arranged and operated substantially in the manner and for the purpose set forth.

51,254.-Machine for Shaping Heels of Boots and Shoes.

I claim the combination of the toe clamp, g, and its latch, h, with the standard, e, provided with an adjustable screw, and applied to the base of the holder, as described.

James H. Belser (assignor to himself and Sidney G. Fay), Marlboro', Mass.: laim the combination of the toe clamp, g, and its latch, h with

lower]

I also claim the combination and arrangement of the carriage, h and its adjustments with the knife, C, the same being affixed to such carriage in manner and for the purpose substantially as described I also claim the combination and arrangement of the rocker tube E, with the slider, D, its supporting standard, b, the knife, C, and the shoe holder, as described. E, WIL

51,255.—Tobacco Cartridge.—A. C. Breckenridge, Mer-iden, Conn., assignor to H. J. Hale, New York City: I claim a tobacco cartridge, constructed substantially as above de-scribed.

51.256.

10ea. 256.—Harness Hames.—John E. Brown (assignor to himself, Charles A. Mott, and A. A. Peebles), Lan-singburgh, N. Y.: claim adjustable harness hames, formed by combining the mov-e part, C. D. G. and spring, H.J., with the hames, substantially as cribed and for the purpose set forth.

described and for the purpose set forth.
51,257.—Screw-cutting Machine.—Joseph K. Brown, Providence, R. I., assignor to Joseph K. Brown and Sharpe:
f claim, First, The combination of a set of griping jaws, l, and a set of wedges on a sluding rod or tube, m, or its equivalent, with a hollow screw, F, the same being constructed and arranged to oper-ate within a revolving spindle, substantially as described, for the purpose specified.
Second, I claim the combination of the threading tool holder and the reversible clutch, constructed and arranged to operate with a revolving spindle, substantially as described, for the purpose speci-fied.

nea. 51,258.—Breech-loading Fire-arm.—Jarvis Davis (as-signor to Patrick Smith), Buffalo, N. Y.: I claim, First, The spirally grooved sleeve, E, provided with a thumb-piece, H, arranged and used for the purpose of imparting the requisite movements to the cartridge holder, substantially as set forth. Second. The combination of the North. Second, The combination of the sleeve, E. spring bar, F, and slid-ing abatment, D, when arranged and operating in the manner and for the purposes set forth.

St. 259.—Meat Compound.—B. M. Fowler, Hackensack, N. J., assignor to himself and Wm. Hanigan, Brook-lyn, N. Y.:
 I claim a meat compound, prepared as above specified.

[The object of this invention is to prepare a compound of n with the requisite quantity of salt and other spices, in such a man ner that the same can be kept for any length of time during all sea-sons of the year, and that it will form an exquisite relish for family consumption or for travelers. For these reasons the compound may be properly termed "People's Excelsior Relish."]

be properly termed "People's Excelsior Relish."]
51,260.—Barrel Head.—George W. Gilbert, Radnor, Pa., assignor to himself, G. Righter, Jr., and J. B. Maxwell, Spread Eagle, Pa.:
I claim the within described barrel head, consisting of the pieces, B P and D, and the set screw, E, the whole being constructed and adapted to a barrel, substantially as and for the purpose herein set forth.

51,261.-Magnetic Telegraph.-Chas, Kirchhof, New ark, N. J., assignor to himself and Leonard J

Sil,261.—Magnetic Telegraph.—Chas, Kirchhof, New ark, N. J., assignor to himself and Leonard J. Stiastry:
I claim, First, The indicating and recording instrument, actuated by electricity, arranged to automatically shift the actuating mechanism, and thereby move the dial or index in one or the other direction, in accordance with the transmitter, or as may be desired by the attendant, substantially as described.
Becond, Securing a harmonious action between the transmitter and a series of receiving instruments, by so arranging or constructing the latter that their dials or indees, shall all cease to more or operate at certain lated place or character common to them all. Thurd, Transferring the motion of the receiving instrument and a series of the other direction and the series of the end of the receiving instrument and a series of the end of the receiving instrument and a series of the end of the receiving instrument and a series of the end of the receiving instrument and the association of the second independent of the indicator, by the same helix or helices.
Beaure, the indicating the number of electric inguises, their direction and intervals, by a simple manipulation of the attendant, substantially as described.
Sitch, The reversing gear, when arranged to be operated by electricity, for the purpose of automatically changing the motion or telegraphic mechanism.
Site, The reversing gear. When arranged to be operated by electricity, for the purpose of automatically changing the motion of telegraphic mechanism.

telegraphic mechanism.
51,262.—Pegging Jack.—William R. Landfear, Hartford, Conn., assignor to David Whittemore, North Bridgewater, Mass.:
I claim the application of the last holder, supporting plate, B, to the standard, C, by means of three sustaining pins or screws, d e f, and their slots, g h i, arranged substantially as described, the slot, i, of the lower screw, f, being formed wich curves whose radii proceed from the axes of the screws, d e, as explained.

proceed from the axes of the screws, d e, as explained.
51,263.—Preserving Eggs.—Charles A. La Mont, New York City, assignor to C. A. La Mont and David A. Burr, Washington, D. C.:
I claim as a new article of manufacture eggs dessicated and hardened into small, bright, thin flakes or particles, readily souble in cold water, and retaining their qualities and flavor, all substantially as hereinbefore set forth.

(IAIIY as neremotion set forth.
51,265.—Preserve Can.—Peter H. Niles, Boston, Mass., assignor to himself and Augustus Russ, Cambridge, Mass.:
I claim as an improvement in preserve cans, the elastic packing ring, b, in combination with the cover, B, provided with wedges or inclines, d, and the hooks, e, or their equivalents, operating substantially as and for the purpose set forth.
51 165.—Sniko. Dendel D. Dente (M. 2000)

51,165.—Spike.—Daniel R. Pratt (assignor to J. Marcus Rice), Worcester, Mass.: I claim the above-described corrugated spike, as an article or manufacture.

1 chain the above described configured spike, as an anote of manufacture.
51,266.—Melting and Smelting Furnace.—Wm. Quann and Wm. T. Smith, Philadelphia, Pa., assignors to themselves, A. R. Wetmore, New York, and Chas. C. Lathrop, Delanco, N. J.:
We claim, First, The basin, H, ot the furnace, made of the concave form represented, for the furpose specified.
Second, The combination and arrangement of the said concave basin with the slag hole, I, and tapering hole, H. Third, The arrangement of the inclined bed of the furnace and the blast openings and pipes, n n. Fourth. The combination of the said chimney and its compartments, F and G.

Fourth. The cohinney, E, with its cover, d, and two compart ments, F and G. Fith, The combination of the said chinney and its compartment: with the pipe, L, and vessel, K, or their equivalent. Sixth, The combination and arrangement, substantially as de scribed, of the basin and bed of the furnace, the chinney, and the opening, f.

opening, f. 51,267.—Forging Apparatus.—Edward A. Raymond, Brooklyn, N. Y., assignor to himself and Charles Merrill & Sons, New York City: I claim, First, A cup leather packing for the piston rod of atmos-phere harmmers, applied as and for the purposes specified. Second, I claim securing the cup leather within the basin in the cylinder head by the movable ring, as and for the purposes specified. Third, I claim the annular packing expanders applied at one or both ends of the cylinder, for pressing the cup leathers of the pis-ton to shape, as set forth.

ton to shape, as set forth.
51,268.—Window Blind.—John C. Reed (assignor to himself and Joshua Y. Billard), Stamford, Conn.:
I claim, First, The combination of the crank, L and bar or rod, K, with the bevel gear, N R, and the slats of the window blind, substantially as and for the purpose set forth.
Second, The combination of the self-adjusting clutch, T, with the bevel gears, R N, and the classing or frame of the window, substantially as described and for the purpose set forth.
Third, The combination of the coiled spring, W, with the clutch, T, and window casing or frame, substantially as described and for the purpose set forth.

[This invention consists in connecting a self-adjusting clutch with the slats of a window blind, by means of a crank and a pair of gean wheels, in such a way that the slats may be opened or closed or set at any desired angle, without opening the window-the improvement in no way interfering with opening and closing the blinds.]

In no way interfering with opening and closing the blinds.]
 51,269, — Revolving Fire-arm. — Joseph Rider, Newark, Ohio, assignor to himself and E. Remington & Sons, Ilion, N. Y.:
 I claim, First. The groove and flange at the rear of the revolving cylinder, with the openings, 123, etc., cut through said flange, for the jaw of the extractor to work through, substantially as and for the purpose described.
 I also claim, in combination with a pawl for turning a cylinder, a pawl guide. constructed and operating substantially in the manner and for the purpose described.

and for the purpose described. 51,270.—Children's Bed-clothes Retainer.—M.L. Thomp-son (assignor to himself and E. L. Childs), Brook-lyn, N. Y.: I claum a ring or collar, adapted to be placed around the neck of the child, and to retain the bed clothes in place, substantially as de-scribed.

[Much annevance and trouble is given to mothers and nurses by Index and state that it obtains given to measure and it. The by children constantly getting uncovered at hight, owing to their rest-lessness. The feet or hands of the children are almost constantly in motion, and it is impossible to keep them covered unless they are continually watched, and if they be neglected and become uncov ered serious colds are often the result, which, many times, espe cially in the spring and winter season3, develop into some allmen fatal to the child. The object of this invention is to produce a sim ple means for retaining the bed clothes in place over the child, no matter what position it may assume, and for this purpose a ring or collar of suitable construction is employed, which is to be placed around the child's neck, and to which the bed clothes are attached.

51,271.—Stone-cutting Machinery.—George J. Ward-well, Rutland, Vt., assignor to the Steam Stone-cutter Company, New York City:
 Iclaim, First, Sö constructing the yoke, F2, and applying it to the standard, F, that it will admit of the cutters being removed from the machine, or again replaced at pleasure, substantially as described.
 Second, The combination of an open yoke, F2, with a hinged standard guide, F⁵, substantially in the manner and for the purpose described.

standard guide, F^{n} , substantially in the manner and for the purpose described. Thud, Providing for adjusting the cutters together with their guides, and setting them at any desired angle, for the purpose and in the manner substantially as described. Fourth, The pivoted standard boxes, G G, arranged on the sides of the frame, A, and adapted for receiving the standards, F F', and operating substantially as described. Fith, Arranging two gangs of reciprocating cutters upon a frame, A, so as to work outside of the track upon which the machine is moved, substantially as described. Sixth, The application or the windlass, J, to a stove-cutting machine, for the purpose of lifting and supporting the cutters, substantially in the manner described. Seventh, The combination of the feed wheels, C'D, shifting plinon, B3, and movable arm or lever, B2, with the vibrating beams, it E, substantially as described.

2. Substantiany as described.
 51,272.—Machinery for Cutting Stone.—George J. Wardwell, Rutland, Vt., assignor to the Steam Stone-cutter Company, New York:
 I claim the combination of a feed mechanism, a stone cutting machine and a steam engine, substantially as and for the purpose described.

described. 51,273.—Cutter for Stone-Channeling Machinery.— George J. Wardwell, Rutland, Vt., assignor to the Steam Stone-cutter Company, New York: I claim, First. The combination of one or more diagonal cutting edges, with transverse cutting edges, formed on the ends of bars which are secared together more one or the form a gang, sub-stantially as described. Second, The stepped arrangement of the cutters on both sides of a central cutter, substantially as and for the purposes described. Third, The combination of a pyramidal cutter with transverse and diagonal chisels, substantially as described.

51,274.—Gage Cock.—Charles T. Woodman (as-signor to himself and Chas. E. Woodman), Boston,

Signor to minison the set of the

From, in the manner substantially as hereinbefore set forth.
51,275.—Liquid Cooler.—Charles P. Zimmerman, Ne ark, N. J., assignor to himself and Isaac P. Brow Plainfield, N. J.:
I claim the arragement of a series of chutes, A A, and apro B, in combination with the cooling chambers, C, connected we each other by pipes, D, and arranged in relation to each other is the chutes, A A, substantially in the manner and for the purp described.

in

51,276.—Lubricating Apparatus.—Jean Francois A guste Aerts, Antwerp, Belgium. Patented Belgium, Sept. 5, 1864:
 I claim, First, A reversed gutter applied and constructed s stantially as described and operating to prevent water from belgionest for the box, substantial sector.

as set forth. Second, A horseshoe shaped piece or half dome of metal.' in combination with a groove on the axle, the two jbeing located with reference to the upper brass and to each other and acting in com-combination, substantially as hereinbefore specified. And last, in combination with a rotating disk elevating fluid above an axle, a packing applied beneath the axle, constructed and operating substantially as described.

51,277.—Mode of Attaching Stakes to Railroad Cars.— Joaquin Fortun, Cienitegos, Cuba: I claim the application to railroad platform cars of side stakes, sc constructed as to turn along side of the car in one operation; as herein described, thus saving much time.

51,278.-Filtering Press.-L. P. R. De Massy, Paris

France: I claim, First, The combination of the inner and outer conical perforated casings, F and G, constructed and operating substan-tially as described, for the purpose specified. Second, The combination of the said inner and outer perforated casings, with lining or covering of wire, cloth, or textile fabric. Third, The combination of the said inner and outer perforated casings, with the hydraulic press and rails, D D, the whole being arranged and operating substantially as and for the purpose herein set forth.

79.—Apparatus for Taking Photographic Panoramic Views.—John Robert Johnson and John Ashworth Harrison, London, England. Patented in England, 51,279.

Harmson, London, England. Patentee in England, Sept. 5, 1862: e claim, First, The improved construction and arrangement of parts of the flat plate camera, so that their motions are smooth equable, and free from wibration, and so that the whole appa-is is rendered more compact and portable than those previously control. ratus

Tatus is reducted mote compare the suggested. Second, The new mode or modes of obtaining the relative motions of the lens and sensitive plate, such motion being obtained directly by mechanical means, or by appliances constructed mechanically instead of by guide curves or grooves formed by trial, as has here-tofore been proposed to be done. Third, The improvement in the gearing when working both form of camera.

of gamera, the application of aspring or weight to give motion to such cameras, and of means for regulating such motion to such cameras, and of means for regulating such motion, both at varia-ble and invariable rates. Cal ble

improvements eras described

eras described. 51,280.—Method of Preserving Animal and Vegetable Subtances.—Richard Jones, London, England: I claim the herein-described apparatus and method of preserving animal substances, by displacing air from the vessel containing the substance to be preserved, by the introduction therein of an inert fluid such as water or oil, and then the displacement of such fluid by the introduction of mirrogen gas or gases, having an affinity for oxygen, substantially as explained.

51,281.—Process of Making Gun Barrels, Etc., from Bessemer Steel.—James Thompson, Bilston, England

I claim the making of seamless gun barrels, ordnance, or other like tubular bodies, of Bessemer's homogenous metal or steel, in the manner herein described.

REISSUES.

REISSUES. 2,113.—Month-piece for Cigars.—Jonathan Ball, Elmira, N. Y. Patented March 28, 1865: I claim the mouth-piece for a oigar composed of a wooden tube and paper socket, substantially as herein described. 2,114.—Method of Treating Offal.—John P. Baugh, Ed-win P. Baugh, and Daniel Baugh, Philadelphia, Pa., assignces of William Adamson. Patented Feb. 14, 1865: We ciaim, First, Utilizing offal by draining from it the greater portion of its fluid matter preparatory to the drying of the mass, for the purpose described. INSecond, Simultaneously drying and disinfecting offal, by subject-ing it to the direct action of the products of combustion, substan-tially in the manner set forth.

Ing it to the dramar set forth.
2,115.—Method of Making Shoes and Dies for Quartz Stampers.—P. W. Gates, Chicago, Ill. Patented July 31, 1860:
1 claim, First, Frodecing shoes and dies for quartz crushing machinery, by casting in a metal mold an outer case or shell of metal about a central chilled metal core, substantially as described.
Second, In the operation of casting shoes and dies for erushing machinery, I claim using a central core of metal and an external fask or mold, for the purpose of producing a shoe, or a die, which is composed of more than one piece of metal and which has its outer shell chilled in a direction from its center toward its circumference, as well as from its circumference toward its center, substantially as described.
Third, A chilled cast metal shoe, constructed with a soft unchilled attaching stem, upon the lower chilled portion of which the shoe is casta, substantially in the manner and for the purpose de scribed.
Fourth, Making the projecting portion of the stem of a stamp head-shoe of taper form and of unchilled metal, while the body of the shoe is chilled, the shoe being cast upon the lower chilled.
Fith, In the operation of casting a chilled shoe for stamping machinery, I claim producing a chill upon the body of a shoe and inclosed portion of the stem, and leaving unchilled the projecting portion of the stem substantially as a distributed.

portion of the stem thereof, substantially as described and for the purposes set forth. Sixth, A stamp head-shoe or die, which is chilled, substantially in the manner described, from center toward the circumference and vice versa, and formed of more than one piece of metal, or of two pieces of metal cast one upon the other, and which are united or held together by means of the varying diameter of the central piece, substantially as set forth.

2,116.—Machine for Cleaning Sheet Metal.—Edmund A. Harvey, Wilmington, Del. Patented April

A. Harvey, Wilmington, Del. Patented April 4, 1865: I claim, First, Cleaning sheets of metal, by scrubbing and wash-ingthem, and preventing their being oxidized in consequence of moisture by afterwards subjecting such sheets to heat, and thus causing the moisture to be evaporated ifrom their surfaces, sub-stantially as described Second, The combination of the squeezing rollers, E E. and a heater for quickly drying the sheets, substantially as described. Third, The rotary brushers, C C, in combination with the guides, G G, and feed rollers, B B, when arranged as to clamp the sheets between them for the purpose described. Fourth, The reciprocating brushers, D D, in combination with the feed rollers, B B, when so arranged as to clamp the sheets be-tween them for the purpose described. Fith, In machines for cleaning sheet iron as described, I claim, in combination with the rotary or reciprocating brushes, the guides, G, which form a throat for directing the sheet at the brushes.

2,117 .- Sawing Machine.-F. W. Robinson, Richmond,

Ind. Patented Sept. 5, 1865: I clam a drag saw in which the saw is rigidly attached to the w bar, when said saw bar is provided with a slot at its rear and rking upon or in guides situated at or near the driving shaft. T cl

 Refining Iron.—Christian Shunk, Youngstown, Ohio. Patented Feb. 12, 1856. Reissued May 31, 1864: 2,118.

1864: I claim the refiging of molten crude iron from the ore or the remeited pig metal, by the employment and the application of compressed air forced in combining with the carbon of the crude metal, and thereby decarbonizing or partially decarbonizing the same and rendering it fit to mold into ingots, or into a mass of maileable refined iron to make blooms for forging or rolling pur-poses and the use of common salt as a flux. These claims I make jointly and separately.

NEW BATES OF ADVERTISING.

FORTY CENTS per line for each and every insertion, pay able in advauce. To enable all to understand how to calculate the amount they must send when they wish advertisements published we will explain that eight words average one line. Engravings wil not be admitted into our advertising columns, and, as heretofore, the publishers reserve to themselves the right to reject any advertise they may deem objectionable.

NASMYTH'S PATENT STEAM HAMMER, MADE by Merrick & Sons. Ram weighs six tuns. Anvil, eighteen tuns. Drop, six feet. Cylinder, 27-inch bore. Enturely new. Ad-ress. CHAS. H. SMITH, tuns. dress 24 4 No. 135 North Third street, Philadelphia, Pa.

MACHINERY-SLIDE LATHES. IRON PLANERS, Bolt Cutters, Upright Drills, Gear-cutting Engines, Compound Planers, Punching Presses, Universal Chucks, Etc. Address CHAS, H. SMITH, No.135 North Third street, Philadelphia, Pa. 246

ARDAWAY'S IMPROVED PATENT BOLT, SPIKE, and RIVET MACHINES-one man and boy make 2,000 per-fect bolts, with square or other shaped heads, per cay. Themachines are simple and durable. Territorial and Shop Rights for United States and Europerorsale. WHITE & BITTE& WORTH, Office No. 2, Box No. 292, Baltimore Exchange Building. REFERENCES. Jas. Rowland & Co., Kensington Iron Works, Phila. Tiers & Bradshaw, Mount Pleasant Foundery, 931 Beach st., Phila. Jas. W. Landell & Co., 396, 58, 62 Beach st., Phila. Chouteau, Harrison & Valle, Leclede Rolling Mill, St. Zouis. 24 tf

TWIST DRILLS-ALL SIZES-WITH SQCKETS AND Chucks, for Holding, on hand and for sale, by 24 10* LEACH BROTHERS, No, ystree t

CIRCULAR SAW-MILLS.—THE UNDERSIGNED solid iron or heavy wood frame, suitable for the Southern market. Also, Sugar Mills, vertical or horizontal; Steam Engines and Boil-ers, stalmary or portable; Brick Machinery; Mill Gearing, and Iron and Brass "astings of every description. For particulars address

CORWIN, STANTON & CO.. Newburgh Steam Engine Works, Newburgh, N. Y. 24 12*

PATENT DRILL CHUCKS-ONLY 7-8TH INCH IN diameter, holding from 3-f6ths down to 1-100th. They are made of the best steel, and hardened; are light, true, and strong. Address THOS. H. WORRALL, Lawrence, Mass. 24 10*

CAR WHEELS,—ANY PERSON HAVING A PATENT or Fattern for a Railroad Car Wheel, possessing advantages over those now in use, will please address J. HALL, Lock Box 33, 1* Reading, Pa.

WANTED-A PARTNER WITH A FEW THOUSAND Dollars Capital, to build a Machine Shop, for the purpose of manufacturing mowing and other valuable machinery, on some of which the subscriber has obtained Letters Patent, or he would purchase a share in a good shop in a good location, for farming and milling The subscriber has also a good Grist Mill for Sale or to Trade for a Machine Shop, on very reasonable terms. For particu-lars address WM. H. LOCK E, Canton, Bradford Co., Pa. 1*

FOR SALE-NEW IRON PLANER-8 FT. BY 2 BY 2: Lathe, 8 ft. by 20 swing: 3 secon d-band Lathes, 5 it by 15. Planer, 6 ft. by 2 by 2. Portable Engines. all sizes, at reduced prices. 24 2* WM. H. HOAG, No. 40 Cortland street.

NOTICE-AGENTS WANTED-TO SELL COUNTY and Town Rights of Talpey's Patent Self-feeding Hand-sawing Machine and Combination Scroil Saw. Forty dollars per week made. Address WM. H. HOAG, P. O. Box 4,246, New York. 24 6*

MACHINERY AND TOOLS OF ALL KINDS FOR Gas Fitters, Machinists, Etc., at lowest prices. BARAGWANATH & VAN WISKER, Machine Agent's and Importers, No. 200 Broadway, N. Y. Branch offices-London, Paris and Melbourne.

ON THE STRENGTH OF CAST-IRON PILLARS, by James B. Francis. Civil Engineers, Architects, and Builders By James B. Francis. Civil Engineer. 1 vol., 8 vo.; cloth, \$2. This Day published by D. VAN NOSTRAND, No. 192 Broadway. Copies sent free by mail on receipt of price.

GENTS WANTED-GOLD OR SILVER WATCHES, or other desirable articles of like value, will be given to ladie gentlemen in every city or town in the United States for a few unrs' labor in securing lists of subscribers to our new Pen Fonn in. Particulars sent free to any address, or samples for twenty means

HADLEY & PIERCE, No. 47 Hanoverstreet, Boston, Mass.

WANTED-A GOOD SET OF SECOND-HAND woolen Machinery, for Carding and Spinning. Any person having such for sale may find a purchaser by addressing J. BAR-NARD, Forrest, Livingsion Co., Ill., and giving tull description and price. 24 3*

BOND'S PATENT AUTOMATIC BOILER FEED CO. —Economy, Safety, and Reliability combined.—The attention or all parties using Steam Boilers is invited by the officers of this Company. We offer to them an apparatus indorsed by the best en-gineering talent of the country. A saving of 40 per cent over the ordinary method of feeding guaranteed. Explosion of the Boiler impossible. Can be attached to any boiler, and warranted as repre-sented, or no sale sented, or no sale. Liberal arrangements made with Agents in all parts of the coun

try. For particulars call on or address J. N. B. BOND, Suberintendent. 1* No. 361 West Twelfth street (late Troy), N. Y. A NY PUBLICATION, BOOK, PERIODICAL, OF Newspaper, Engraving, or Photograph, sent on receipt of price Address GEO, W. REED, Box 5,716 New York City. 1* OR

THE ADVERTISER HAVING IN HIS POSSESSION a FIRST-CLASS IMPROVED WATER POWER (one of the best in the country, stuated twelve miles from Philadelphia, is desirous of forming a connection with a practical man with a cash capital of ten or fifteen thousand dollars, to increase an already established busicess, or will sell a part or the whole of the property, which would make a splendid location for a joint-stock company in any manufacturing business. For particulars address 24 3^s P. O. Box 749, Philadelphia, Pa.

WANTED-THE CONTROL OR AGENCY OF A good, serviceable patent. No notice taken of brokers. Address THEODORE C. TEAL, 24 24 Catkill, Greene Co., N. Y.

A the U. S. Navy, understanding High and Low-pressure Engines of all varieties, practically and theoretically; a first-class mechanic, good penman and draughtsman, desires a permanent situation as Engineer in charge in a large manufactory, or Foreman of a ma-chine shop. Best of references given. Address, stating salary and duty required, 1* Buchanan, Alleghany Co., Pa. Å

THE HORTICULTURIST, DEVO'I'ED TO THE GAR-DEN, Vinevard, Orchard, Landscape Gardening, Rural Archi-tecture, Etc. Monthly. XXIst annual volume, 1866. \$2 50. 1865. bound and postpaid, and numbers 1866, \$50. 1864 and 1865, bound and postpaid, and numbers 1866, \$56. WOODWARD'S COUNTRY HOMES1-122 designs and plans for Country Houses, new, practical and original. \$1 50, postpaid, to any address

Country Houses, new, practical and one and plans for Hor-address WOODWARD'S GRAPERIES, Etc.-60 designs and plans for Hor-theory and the state of the state of the state of the state dress. GEO. E. & F. W. WOODWARD, Publishers, No. 37 Park How, N. Y

ticu. dress. 23 2

TO CAPITALISTS OR MANUFACTURERS.—I HAVE just had patented, and wish to sell the Right or Rights of a Step Ladder, that I claim is superior to all others. It combines sim-plicity, strength, and beauty in the bighest degree. A good business irm could sweep the market, as its advantages are very marked, Address, with stamp, W. E. BOND. No. 49 Union streat W. E. BOND, No. 49 Union street, Cleveland, Ohio.

23 4*

STEAM ENGINES, EXPANSION REGULATING, not excelled in economy of fuel, simplicity, and thoroughness of construction. WATER WHEELS-Rider's Patent Turbine-with Ivaluable im provement--the best in use for general manufacturing purposes. WILDER' PATENT SALAMANDER SAFES-the most reliable Fure-proof Safe in use. CAST-TEEL SLEDGES, Stone Hammers, Etc. All on hand and made to order, at lowest paying pices, and war rauted. 22 3* No. 120 Fulton street, Boston, Mass.

BOILER INCRUSTATIONS-A PERFECT PREVEN-TION'M WINAMS' "Anti-Incrustation Powder "--ten years in suc cesaful operation. References every where. H. N. WINANS, N. Y 23 28

STEAM AND WATER GAGES, SCOTCH GLASS Tubes, Counters, Indicators, and Pyrometers for sale. 23 2* E. BROWN, No. 3U Walnut street, Philadelphia.

THE HARRISON BOILER-A SAFE STEAM BOILER, The attention of manufacturers and others using steam is confidently called to this Patent Steam Generator, as combining essential advantages in Absolute Safety from explosion; in cheap-ness of first cost and cost of repairs; in economy of fuel, facility of cleaning, and transportation, etc., not possessed by any other boller mow in use. This Boller is formed of a combination of cast-iron hollow spheres each sphere eight inches external diameter, and three-eighths of an inch thick. These are connected by curved necks, and held to gether by wrought-iron bolts with caps at the ends. The form is the strongest possible; its strength to resist pressure strength of wrought-iron bolts with caps at the ends. It is not affected by furger of the source of the square inch. It Cannot be Burst Under Amy Practicable Pressure. It is not affected by corrosion, which as soon destroys the wrought-iron boller. More explosions are traced to this cause than any other. It has conomy in fuel equal to the very best bollers now in use, arising from the large extent and nearness of its heating surface is posed to he direct acton of the fire. It gets up steam quick if from cold water and with little fuel is readily down built of our or the very superheated steam, and is not liable to prim-its rotaings.

If is easily transported, can be erected by ordinary workmen, and s readily cleaned inside and out, It requires no special skill in

It is easily transported, can be erected by ordinary workmen, and is readily cleaned inside and out. It requires no special skill in its management. Under ordinary circumstances, it is kept free from permanent deposit by merely blowing the water entirely out once a week. Injured parts can be renewed with greatfacility, as they are uni-form in shape. A boiler can be incre sed in size to any extent by simply adding to its width, and being a multiplication of a single form its strength remains the same. It has less weight, and takes much less ground area than the ordi-nary boiler, without being increased in high. It is applicable to ocean and river steamers, and may be used as a also be used as a condenser. They can be sold at less cost than ordinary boilers. Harrison Boilers can be seen in use at the following places:--Philadelphia-At S. W. Cartell's Woolen Mill, Spruce and Twenty-fifth streets (two boilers); William Sellers & Co.'s Foundery; Ste-phen Robins's Roling Mill (woo bollers); Lewis Taws' Brass Foun-dery; Girard Flouring Mill, Ninth street; G. W. Simons, Jeweler, Sansom street; Christian Baltz, Mince-meat Factory, Kensington; James B. Rodgres, Frinter, No. 54 North Sixth street; H. C. Oram & Co.'s Foundery McKeone, Van Haagan & Co.'s Soap Manufac-tory; H. C. Bower's Chemical Works, Gray's Ferry Road (two boil-ers); the Hours of Refere. West Philadelphia-The Pennsylvania Hospital for the Insane; Murphy & Allison's Car Factory. Germantown, Philadelphia-Selsor, Cook. & Co.'s Tool Factory;

rs). Germantown, Philadelphia-Selsor, Cook. & Co.'s Tool Factory; Manayunk, Philadelphia-American Wood Paper Co.'s Mills (three pollers). Pottsville, Pennsylv nia-At G. W. Snydown Record

bollers). Pottsville, Pennsylv nia—At G. W. Snyder's Foundery. Schuylkill Courty, Pennsylvania—At the Tremont Co.'s Coal Mines (two bollers); at the Salem Coal Mines (two bollers). Pittsburgh, Pennsylvania—Park, Brother & Co.'s Black Diamond Steel Works; Gaskull & Butler's Rolling Mill. Camden, New Jersey—The Camden and Atlantic Railroad's Ma-chine Shons.

Camden, New Jersey-The Camuen and Academic Shops. hine Shops. Brooklyn, New Jorsey-The Irondale Mines. Brooklyn, New York-The Fiber Disintegrating Co.'s Paper Works. Williamsburgh, New York-Charles Pitzer & Co.'s Chemical Works (two bollers); Charles Ilig's Brewery. Syracuse, New York-Charles Academic Stove Company. Hilisboro, Ohlo-C. S. Bell's Mill. Wyandotke, Michugan-Durfee's Lumber Mills (two bollers). St. Louis, Missouri-The Carondelet Paper Works of the Fiber Dis-ntegrating Company (two bollers). Drawings and Specifications furnished free of charge. Address JOSEPH HARRISON, JE., Harrison Boiler Works, Gray's Ferry Roga. 22 4*ti Addioining U.S. Arsenal, Philadelphia.

MORSE'S PATENT STRAIGHT LIP, GAIN TWIST, Drills, Sockets and Chucks, of any size from 1% inch to No 69, Stubb's Wire Gage. For safe by F. W. BACON & CO., 22 12* No. 84 John street, New York.

VALUABLE PATENT ON COAL SCUTTLES FOR SALE-Half the labor and iron saved in making. Illustrated in SCIENTIFIC AMERICAN Sept. 23, 1865. Diploma awarded at State Fair of Maryland, 1865. Address. THOS. MARKLAND, Scuttle Factory, No. 335 Ellsworth street, Philadelphia, Pa. N. B.-Orders for Scuttles received. 22 3*

MANUFACTURERS OF PLAIN AND ENGRAVED Hardened Cast-steel Rolls and Chilled Iron Rolls, of any form and size, for rolling Silver, Brass, Copper, Britannia Metal, Bic., with any thing desired in the way of engraving for figured or fancy work. 22 20*

WOODWORTH PLANERS AND WOOD TOOLS.-Having purchased the good will of our late firm of J. A. Fay & Co., Worcester, Mass., I will thank our friends in want of first class, eastern-made machinery to continue their orders. Address as formerly, or E. C. TAINTER, ass, eastern-made machinery to continue their orders. Address as formerly, or E. C. TAINTER, (successor to J. A. Fay & Co.), 22 10* Worcester, Mas

CIRCULAR SAW-MILLS-SINGLE AND DOUBLE-with heavy iron and wood frames, friction, feed, and improved head blocks, with Steam Engines adapted to the Mill. Drawing given to set up by. Address, for full description, ALBERTSON & DOUGLASS MACHINE CO., 19 10* New London, Conn.

MACHINES FOR COOPER WORK WANTED.—Al barrels-more especially for making 40-gallon casks from su bogsheads or molasses puncheons, will please send price and scription to ANY REDPATH, P. O. Box 773, New York.

UPRIGHT BORING MILL WANTED-TO SWING 9 feet or more. Any person having and for sale will send price, description, etc., to UARO IRON WORKS, 21 4* Cairo, III.

THE OUNCE BOOT-JACK.-REPEATED INQUIRIES for my Ounce Bootjack have determined me to put it in the market again, although I had not thought of doing so, having more urgent business. This Bootjack is simply a small metallic plate affixed to the heel of a boot to draw the same off, and to prevent the partialoons from cetting frayed out by being trodden upon. I sold many hunared pairs last winter. Prices are now lower. I will sell one gross, 288 pieces, for \$18\$; one half gross, \$39\$; three dozen set, \$5. Colored Show Cards sent with half-gross orders. State and County Rights, or the whole Patent for Sale low. 21 EGEERT P. WATSON, Box 773. N. Y.

PORTABLE STEAM ENGINES, OF SUPERIOR MAN-UFACTURE, on hand, for sale, by 13 LEACH BROTHERS, No. 86 Liberty street.

PAGE'S NEW SUPERIOR DRAW LIMEKILN-THE only Kiln that will burn good Finishing Lime with coal, also with wood. Patent runs seventeen years. Rights for sale. 21 8* Rochester, N. Y.

NOTICE TO LUMBERMEN.—ALL PARTIES MAN-UFACTURING Lumber with Circular Saws will please send their address to the subscribers, as they wish to correspond with them in relation to a new arrangement for Gumming. 21 4*

WANTED-TO PURCHASE EITHER A SECOND-Whand or new Rivet Machine, that will make from No. 1 to No. 12 rivets, wire goge. Address : 22 S*

\$500 WILL BUY THE RIGHT OF BAILEY'S See illustrations, page 192, Vol. VIII. (new series), SCIENTIFIC AMER-ICAN. Creepers for sale. 21 4*

Portland, Maine. A VIRGINIA FARM FOR SALE.-WE ARE AU-THORIZED to sell a superb Virginia Corn, Wheat, and Tobacco Farm, situated on the Boydrown Plank Road, twenty-five miles from Petersburg, in the County of Dinwiddee The tract numbers 1,100 arres. Persons desiring to colonize could divide this into several small farms. Price, \$7,500. Title beyond dispute

mall farms. Price, \$7,500. Title beyond dispute. Address DANCY, HYMAN & CO.. 21 4* No. 80 Cedar street, New York.

MACHINERY FOR SALE.

THE STARRS FIRE-ARMS COMPANY, OF YONKERS,

oner at PRIVATE SALE, greatly reduced prices, the balance of their large and extensive sortment of

FIRST-CLASS MACHINERY,

FIRST-CLASS MACHINERY, which is composed in part as follows:		
OWS:		
2 Tumbler Machines.		
2 Tapping Machines.		
18 Polishing Frames.		
3 Chucking Machines.		
13 Rifling Machines.		
1 Cutter-grinding Machine.		
3 Drill Lathes.		
2 Cone-drilling Machines.		
And much other Valuable Ma-		
chinery.		

14 Barrel-boring ad Drilling i chinery. Machines. Also, a fuil assortment of Machinist Tools. This Machinery has been built by the best makers, has been in use from one to three years in the manufacture of Guns and Pistols, but is adapted to any manufacturing business. It is, all in per ect order, and the greater part of it is fully equal to new. Apply personally or by letter to T. B. STOUT, Secretary and Treasurer of the Starrs Fire-arms Co. Terms-Cash on the premises. Yonkers, November 15, 1865 23 2*

Bulkets, Rovember 15, 1000 Bulk (19, 100) Bu

TO RAILBOAD COMPANIES AND MACHINISTS and Radial Drills, ready for immediate delivery, 23 4*

PARTIES DESIROUS OF MANUFACTURING A NEAT One-horse from Mower, for the Eastern States, or the neatest and lightest Hand Lawn Mower in the world, will please address 25 5th H. FISHER, Canton, Ohio.

23 5³ H. FISHEE, Canton, Ohio. THE MOST VALUABLE MACHINE FOR BUILDERS and Carpenters, Furniture, Carciage, Agricultural Implement, Sash and Door, Walved and Straight, Molding and Flano Manufac-turers, complete for all kinds of irregular and straight work in wood, hard or soft, superior to all others, having the capacity of 20 good me-chanics, called the Variety Molding and Planing Machine. We own 9 patents, covering the valuable inventions for machines with upright mandrels. Have them manufactured in one place only for the United States and Europe, viz: at Plass Iron Works, No, 110 East Twenty-ulnth street, New York. We hear there are parties manu facturing machines infringing on some one or more of our patents. We caution the public from purchasing such infringements. Our patents secure to us the machine with either iron or wooden table, through thy a serve the upright mandrois, having cutters in each match is public oplane and cut, irons outside the cutters, patents solicited. Please sond for formal plane stocks, making it safe for to runa. Information or orders for machine may be addressed COMBINA-TION MOLDING AND PLANING MACHINE COMPANY, New York City. 22 13*

KIMBALL & TALBOT, WORCESTER, MASS., CON-TINUE to make their patent SELF-REGISTERING, 1½, 2 and 3-inch outside, and 3-inch inside Calipers and 3-inch Dividers (mova-ble jonts, and very convenient for draughting), and with increased facilities can fill orders without fedgy. Adjusted by U.S. standard. They give curate measurement without recourse to a rule, and soon save their cost in time alone to any one using them. They are in use in many of the best shops in the country. We also manufac-ture the best quality of Cast-steel Dividers, with spring and eircle from 6 to 12 inches. And all kinds and sizes of Calipers, from 1½ to 12 inches; outside, inside, double, wing. and leg Calipers, straight and curved legs, etc. All our tools made of the best material and workmanship. Trade supplied on liberal terms. Send for card and price list.

LUMBER CAN BE SEASONED IN TWO TO FOUR days, by Bulkley's Patent, at an average cost of \$1 per M, from the green. For circular or information address 23 5* C. H. BULKLEY, No. 124 Superior st., Cleveland, Ohio.

\$2.000 A YEAR CAN BE MADE WITH STEN-CIL TOOLS. For samples and prices address Bireets, Burlington, Vt. 234*

GODDARD'S BURRING MACHINE WORKS, Office, No. 3 Bowling Green, New York, Patent Steel Ring and Solid Packing BURRING MACHINES, Fatent Mestize Wool-burring Fickers, Shake Willows, Wool and Waste Dusters, Gessner's Patent Gigs, Etc. Orders respectfully solicited, and prompt attention given, by ad-dressing 23 13 No. 3 Bowling Green, N. Y.

BUERK'S WATCHMAN'S TIME DETECTOR.-IM-PORTANT for all large corporations and manufacturing con-cerns-capable of controlling with the utmost accuracy the motions of a watchman or patrolman, as the same reaches differentistations of his beat. Send for a circular.

J. E. BUERK, P. O. 1,057, Boston, Mass.

\$10,000,-I HAVE THIS AMOUNT TO acter to commend itself to the American people, and capable of be-ing extended indefinitely. Those having such patents may address, stating full particulars, 23 P.O. Box 773, New York City.

FOR SALE-STATE RIGHTS OF THE PATENT FLEXIBLE SHUTTER, illustrated in the SCIENTIFIC AMERI-CAN Of October 28, 1985. Planing mills manufacture and chip this shutter to any part of the country as easily as common doors and sashes. Address J. A. VRTDACH, Architect, 28 4#

1*

VAN DE WATER'S CELEBRATED WATER WHEEL, tested along side of some of the best wheels in the country, and gives tester results with the same amount of water. I's warranted, if properly put up. [22 5*] HENRY VAN DE WATER.

TO LET-FOR MANUFACTURING PURPOSES, ETC.. a large Building, on Dean street, Brooklyn, containing a Steam Engine in perfect order, of from 25 to 40 horse-power, with shafting, ctc., throughout. Will be let to May 1, 1867, or longer, if required For further particulars apply to S. HONDLOW, 22 3* Montague street, near Court, Brooklyn.

SHAPERS, SLIDE AND HAND LATHES, AND OTHER Machinist Tools. All kinds of Machinery made to order by 22 3* STOCKMAR & DUVINAGE, No. 580 Hudson street.

WANTED.--I WISH TO PURCHASE A FIRST-class Planing Machine. Address T. PRINCE, care of M. R Evans & Co., Mobile, Ala. 22 6*

PORTABLE STEAM ENGINES.—THESE WORKS have lately increased their facilities for the manufacture of their so popular engines. Prices reduced to a peace standard. Four-teen feet and more of heating surface given to the nominal horse-power.

been ited and motor incomes tarked spiral to the second spiral to the best design, made to order. The Stationary En-gines have Variable Cut-off worked by Governor. Patent Neam Pumos, which can also be used as steam engines, by simply de-taching pump. Circular Saw-mills, of latest construction. Pay's Patent Forge Hammers, so popular with railroads and machine shops, have lately been much improved in detail. Locomotive boil-ers built to order. Send for circular. F. W. RAEDER, 18 11*

THE WASHINGTON IRON WORKS HAVE ON HAND for sale their Improved Portable Steam Engines, Portable Cr-cular Saw-mills, Gang Saw-mills, Flour and Corn Mills, and manu-racture to order all kinds of Steam Engines, Marine, Stationary, and Propeller, Railroad Cars and Turn Tables, Iron Steam Vessels and Parges; also, General Machinery, Iron and Brass Castings, Large and Smail Forgugs. Etc. Address GET: M. CLAPP, Treasurer, Newburgh, N. Y., Or L. C. WARD, Agent, No. 55 Liberty street, Room 8, New York. XIII 20 25

GEORGE PAYSON, ATTORNEY AND COUNSEL office Box 869. Special attention paid to Patent Law in all its branches. 20 104

SECOND-HAND COTTON MACHINERY FOR SALE. -4 Mules. 3 Speeders, 10 Cards, 1 Willower, 1 Long Lapper, Drawing Frames, Etc. Address H. B. SMITH, Mt. Holly, N. J. 205*

RATCHET, CARRYING, AND SCREW JACKS, FOR Enterstand Strain Strain Strain Strain Stars and other heavy material, and for ma-bine shop work. These are invaluable. Manufactured for and for ale by JBSUP, KENNEDY & CO., Chicago, Ill., or E. Burroughs, Lowell, Mich. Lowell, Mich. A liberal discount to the trade. 20 12*

TAYLOR, BROTHERS & CO.'S BEST YORKSHIRE Iron.-This iron is of a superior quality for locomotive and gun parts, cotton and other machinery, and is canable of receiving the highest finish. A good assortment of bars and boiler plates in stock and for sale by JOBN B. TAFT, sole agent for the U.S. and Canadas, No. 18 Batterymarch street, Boston. 13 XIII 52*

PORTABLE ENGINES, SUITABLE FOR THE OIL Regions, from 8 to 20-horse power, with large dre place, inde pendent steam feed pump, steam gage, and improved water heater. The most complete and best engines in the market. For particular address WM. D. ANDREWS & BRO.. 11 tf No. 414 water street, N. Y.

MESSRS. ATTENBOROUGH. MELLOR & BLACK. BURN, Station street, Nottingham, England, unkers of al kinds of Knitting Machine y for the manufacture of Hostery, Shirtz and Drawers. and Drawers.

WE WOULD INVITE THE ATTENTION OF PAR-TIES wishing to contract for machinery, either light or heavy, to our facilities for doing any class of work required. Shaft-ing and Mill-gearing lurnished at reasonable rates ddfress. 19 tf Nos. 23 and 25 Potter street, Hartford, Conn.

WATER-WHEELS—MANUFACTURED BY AMERI-CAN WATER-WHEEL CO., No. 31 Exchange street, Boston, Mass. This is admitted to be the most powerful wheel in the world. They are simple, and in a compact, portable form, rendering them the most suitable for the Southern and Western States. For partic-ulars address as above. 18 13* . nen r partic 18 13*

RAILROAD IRON-MACHINERY OF ALL KINDS, and Railroad Supplies furnished by FOWLE & CO., No. 70 Broadway, N. Y.

DORTABLE STEAM ENGINES—COMBINING THE maximum of efficiency, durability, and economywith the mini mum of weight and price. They are widely and favorably known, more than 300 being in use. All warranted satisfactory or no sale, pescriptive circulars sent on application. Address J. C. HOADLEY & CO., Lawrence, Mass. 1 tr

\$900 A MONTH !--AGENTS WANTED FOR SIX City Building, Biddeford, Maine. 13 13*

Cfty Building, Biddeford, Maine. 15 10⁻ THE LANE & BODLEY PORTABLE CIRCULAR SAW-VILL combines strength and simplicity in construction with the greatest endurance and economy in operating it. The Pat-ent Simultaneous and Independent Wrought-from Head Blocks are worth the attention of Lumbermen, as they can be used on any Cir-cular Saw-mill. For Illustrated Catalogue address 20 14^{*}
LANE & BODLEY, Cincinnati, Ohio.

INVENTORS' EMPORIUM, NO. 37 PARK ROW, N. Y. -New and useful inventions manufactured, introduced and sold on commission. Agents wanted. [17tf] RICE & CO.

THE SUBSCRIBER IS PREPARED TO FURNISM a short notice, of all sizes the Andrews & Kalbach Water, pheals, which notice, of call sizes, the Andrews & Kalbach Water, philadelphia, March, 1860; the back lidon Stracting Orreular Sawing Wachines, of all sizes, the best in use for cutting logs into all sizes of lumber. Also, all kinds of mill work. 20 5* THEODORE H, RISDON, 20 5*

20 5" CLEANLINESS, COMFORT AND CONVENIENCE.— C Davis's Patent Water-closet Seat.—Patented Sept. 5, 1865.—A "necessary" inwention, by the use of which the most perfect clean-liness is secured in the privy—is so simple, and novel, and yet eco-nomical and efficient, that the most casual observer will, at once, recognize its merit. This privy seat can only be used by any one while in a sitting posture; a squarting position being utterly impos-sible while using the same. There is no complex machinery in its construction, and it can be manufactured as cheap as the ordinary wooder seat. Can be placed in any Water Closet in thirty minutes. State, County, City and Shop Rights for sale. For Descriptive Circular and full particulars address the inventor, J. N. DAVIS, Cleorgetown, Brown Co., 09 5*

TO LET, WITH POWER-A ROOM 36 BY 86; HIGH ceiling; well lighted; eligible location, in the City of Bridge 4t, Conn. Address Key Box 52, Bridgeport, Conn. 23 3*

ROSS'S, NEW PATENT OIL CUP, FOR LUBRICAT-ING the Cylinders of Steam Engines This is acknowledged by all who have used it to be the most durable and cheapest oil cup ever made, as it dispenses entirely with the three cocks on the oid fashioned oil globes, having two valves which are operated by one lever handle.

(ashioned oil glooes, naving two valves which are operated by our lever handle. Engine Builders will find it to their advantage to use these cups. as they are both cheap and durable. Send for descriptive circular and price list. Orders addressed to the undersigned will receive prompt atten-tion. Manufacturer of Steam Cocks, Globe Valves, Gage Cocks, Etc., Le-high Valley Brass Works, Bethlehem, Pa. Recommended by Hubbard & Whittaker. Burden Engine Works Grooklyn, and by J. J. Walworth & Co., No. 18 Devonshire street, Boston.

A NDREWS' PATENT OSCILLATING ENGINES.-Double and Single Engines, from ½ to 125-horse power, fit ished at short notice. These engines leave the shop ready for use require no special foundation; are compact, light and simple, an economical of power. For descriptive pamblets and price list ad dress the manufacturers, W. D. ANDREWS & BRO.. It ff No. 414 Water street, N. Y. fin

UST PUBLISHED-THE INVENTORS' AND ME JUST PUBLISHED—THE INVENTORS' AND ME-CHANICS' GUIDE—A new book upon Mechanics. Patents and New Inventions. Containing the U. S. Patent Laws. Rules and Di-rections for doing business at the Patent office; 112 diagrams of the best mechanical movements, with description; How to Invent; Now to Otain Patents; Hints upon the Value of Patents; How to Neil Patents; Forms for Assignments; Information upon the Pather of Inventors, Assignees and Joint Owners; Instructions as to Inter-ferences, Reissues, Extensions, Cavaets, together with a great vari-ety of useful Information in recard to patents, new inventions and scientific subjects, with scientific tables, axd Imary Illustrations. Ide pages. This is a most valuable work. Price only Z cents. Ad-dress MUNN & CO., No. 37 Park Row, N.Y.

STEAM ENGINES-WITH LINK MOTION, VARIA-BLE automatic cut-off, of the most approved construction; MI earing, Shafting, Hanger, Etc. Address New Haven, Corn 1 26* M. & T. SAULT, New Haven, Conn.

BOILER INCRUSTATION—A MOST VALUABLE discovery, and a perfect remedy, for the removal of scale in fresh or salt-water bollers. Warranted to free your bollers of scale and prevent the iron from corrosion. High testimonials and circu-lars furnished on application to 21 12* Article, Bridgenport. Com Bridgeport, Conn.

HARTMANN & LAIST, CINCINNATI, OHIO; MANU-facturers of Glycerin Acetic Acid, Grape Sugar and Sirup. 1264

Navy Yards Particularly designed and Door, Ship Yards, Sash, Blind and Door, Ship Yards, Wheel, Felly and Spoke, Railroad, Shingle and Lath, Agricultural Shops, Flaning and Resa Mills, Etc. Warranted superior to any in use. Send for Circulars. For further particulars address J. A. FAY & CO., Corner John and Front stree Cinclinnati, O Fav & CO.'s Patent

Unrer John and Front streets, Cincinnati, Ohio, Who are the only manufacturers of J. A. Fay & Co.'s Patent Wood working Machinery in the United States. 3 ly

DAMPER REGULATORS—GUARANTEED TO EF-arity of power. For sale by the subscribers, who have established their exclusive right to manufacture damper regulators, using dia phragms or flexible vessels of any kind. CLARK'S PATENT STEAN AND FIRE REGULATOR COMPANY, No. 117. Broadway...Sor YORK.

2.000 BOLTS PER DAY CAN BE MADE ON our PATENT MACHINES. Also Rivets and Spikes

HARDAWAY & SONS, Philadelphia, Pa.

rhilaceipnia, r.a. REFERENCES. s. Rowland & Co., Kensington Iron Works, Phila. ers & Bradshaw, Mount Pleasant Foundery, 951 Beach st., Phila. s. W. Landell & Co., 956, 52 Beach st., Phila. outeau, Harnsen & Valle, Leclede Rolling Mill, St. Louis, 1 tf

\$150 A MONTH MADE BY DISCHARGED SOL-send for our free catalogue, containing full particulars. Address 19 12*

M. BAILEY & CO., PROVISION BROKERS, NO. 40 West Fourth street, Cincinnati. Orders for Provisions Lard, Tallow, Grease, Oils, etc., careful y and promptly filled. XIII 16 44*

 EMERY PAPER AND CLOTH, AND FLINT SAND

 Paper, all grades and lengths.

 Fround Emery and Ground Flut or Quartz all sizes; Glue for all purposes; Curled Hair; Plastering Hair; Storting Hair; Rawhide Whips; Rawhide Cord or Rope; Rawhide cut to any size; Bones and Bonedust; Neat's Foot Oil-for sale by the manufacturers.

 Barbard Stress (No. 67 Beekman street, New York, and Stores (No. 730 Market street, Philadelphia.

FOR DANIEI LS'S PLANING MACHINES, CAR MOR-TISING, Boring Machines, Car-Tenoning Machines, Car Planing and Beading Machines, Etc., address J. A. FAY & CO., Cincinnati, Ohio 3 Jy

WOODWORTH PLANERS—IRON FRAMES TO Plane 18 to 24 inches wide, at \$120 to \$150. For saleby S. C HILLS No. 12 Platt street, New York.

FOR SALE—ONE SECOND-HAND 24-INCH DOUBLE surfacing Woodworth Planer; one New (Jage Lathe, for knoll work; one Spoke and Ax-handle Lathe. (successor to J. A. Fay & Co.). 22 2*eow Worcester, Mass.

PLATINA-WHOLESALE AND RETAIL-IN ALL forms, for all purposes. H. M. RAYNOR, Importer, No. 745 Broadway, New York. Platinum Scrap and Ore purchased. 18 4*eow

FOR PATENT STAVE AND BARREL MACHINERY shingle Machines, Etc., address J. A. FAY & CO.. Cincinnati, Ohio.

ROLLED SEAMLESS BRASS TUBES-FOR LOCO-Tubes are made tapering or perfect bore, the latter of most accurate gage, answering for Oil Wells and all other kinds of Pumps. They can be beat into any shape required without fear of splitting. Manufactured by the Columbian Metal Works, M. M. FREEMAN & CO., Agents. No. 40 Broadway, N. Y.

CLERGYMEN, TEACHERS, THE PRESS UNITE IN saying that the new juvenile magazine; "OUR YOUNG POLKS," is the best magazine for the young ever published in america. It is filled with attractive Illustrations, and its articles, in prose and poetry, are by the best writers for children in the country. It is sold at the low price of \$2 a year. Each number contains 64 pages, beautifully printed. A liberal discount to clubs. Send 20 cents for a specimen copy and circular to the publishers, it is sold as the low price of \$2 a year. Each numbers, it is sold as the low price of \$2 a year. Each number of the publishers, it is the price of \$2 a year. Each number of \$2 a year

NEEDLES.-SAND'S NEEDLE CO., MANUF'AC-TURERS of Machine Spring Needles. These needles are made by national machinery, and consequently we claim a uniformity of spring which cannot be obtained in the ordinary way of makine. Address, will two samples inclosed, SAND'S NEEDLE COMPANY, 'aconia, N. H. 1 tf

WHEELER & WILSON, 625 BROADWAY, N. Y.--Lock-stitch Sewing Machine and Button-hole Machine. 5tf

OLL! OIL! OIL For Railroads, Steamers, and for machinery and Burnin PEASE'S Improved Engine Signal, and Car Oils, indorsed and commended by the highest authority in the United States and rope. This Oil porsesses qualities vitally essential for lubricating a burning, and found in no other oil. It is offered to the public our 'he most reliable, thorough, and practical test. Our most skill engmeers and machinists pronouncelt superior to and cheaper th any other, and the only oil that is in all cases reliable and will i gum. The' Scientific American' after several tests, pronouncees "superior to any other they have used for machinery." For s only by the Inventor and Manufacturer, F. S. PEASE, No 61 a 63 Main street. Buffalo, M.Y. N. B.-Reliable orders filled for any part of the world.

TRIP HAMMERS. Parties using or intending to erect Trip Hammers are invited to call and examine the Hotchkiss Patent Atmospheric Hammer, made by CHARLES MERRILL & SONS. No. 556 Grand street, New York They are run by a belt; occupy 2% by 4 feet space: strike 200 to 400 blows per minute. according to size, and, the hammer run-ning in slides, each blow is square and in the same place. Die work can be done under them more rapidly than under a drop, and for swaging it is unequaled. They are very simple in their construc-tion, under perfect control, and require much less power than any other hammer. Send for a circular illustrating the hammer, which gives full particulars. 14 tf

C. STILES'S PATENT POWER FOOT AND DROP for a circular 1 VOLXIII.52* West Meriden, Conn.

 FAN BLOWERS OF sizes on hand for sale by 13 13*
 DIFFERENT KINDS AND LEACH BROTHERS, No. 86 Liberty street, N. Y.

\$25 A DAY !- AGENTS WANTED TO SELL A new and wonderful Sewing Machine, the only cheap one icensed. Address SHAW & CLARK, Biddeford, Maine. 13 13*

SUPERIOR LINING METAL FOR BEARINGS-Adapted to Light. Heavy and Speedy Shafting. Warranted to give ratisfaction in all cases. Boxes filled to order. Manufactured only by the PROVIDENCE BRASS FOUNDERY, 17 13⁴ No. 201 Eddy street, Providence, R. I.

TRON PLANERS, ENGINE LATHES, DRILLS AND other machinists' tools, of superior quality, on hand and finish-ing, for sale low. For description and price address NEW HAVEN MANUFACTJRING COMPANY, New Haven, Conn. 144

FOR WOODWORTH PATENT PLANING AND MATCHING MACHINES, Patent Siding and Resawing Ma chines address J. A. FAY & CO., Cincinnati, Ohio. 3 1y

A NDREWS' PATENT CENTRIFUGAL PUMPS.--GA-and irrirating lands, wreeking, coffer dams, condensers, cotton, wool and starch factories paper mills, tanneries, and all places where a large and constant supply of water is requirer, these pumps are un-equaled. They are compact, require little power, and are not liable to get out of order. For descriptive pamphlet address litt W. D. ANDREWS & BRO., No. 414 Water street, N. Y.

G BOVER & BAKER'S HIGHEST PREMIUM ELAS-TIC Stitch Sewing Machines, 495 Broadway, New York 1 tf

HOWE SEWING MACHINE COMPANY.-ELIAS HOWE, Jr., President, 629 Broadway, N.Y. Agents wanted.5tf

FOR WOODWORTH PATENT PLANING AND MATCHING MACHINES, Patent Siding and Resawing Ma-chines, address J. A. FAY & CO., Cincinnati, Ohio. 3 1v

SETS, VOLUMES AND NUMBERS. Entire sets, volumes and numbers of SCIENTIFIC AMERICAN Old and New Series) can be supplied by addressing A. B. C., Box No 773, care of MUNN & CO., New York. 5 tf

CAN I OBTAIN A PATENT ?-FOR ADVICE AND instructions address MUNN & CO., No. 37 Park Row, New York. for TWENTY YEARS Attorneys for American and Foreign Patents. Careats and Patents quickly prepared. The SCIENTIFIC AMERICAN, \$3 a year. 30,000 Patent Cases have been prepared by M. & Co.

REYNOLDS' TURBINE WATER 'WHEELS.—COM PETENT men are employed to measure streams, make plans and put in fumes, wheels, and gearing. TALLCOT & UNDERFILL No. 170 Broadway, New York. 1 XII.17*

HOLSKE & KNEELAND, MODEL MAKERS. PAT ENT Office Models, Working Models and Experimental Ma chinery, made to order at 528 Water street, near Jefferson street New York. Refer to Munn & Co., SCIENTIFIC AMELCAN Office. 11

SPOKE AND HANDLE MACHINERY.—THOSE DE-SIRING to purchase the best machine in the United States for making Spokes, Yankce Ax Handles, Plow Handles, and irregular forms generally, should send for cut and description to E. K. WISELL, Manufacturer and Patentee, at Warren, Ohio. :20 8*

HARRISON'S PORTABLE AND STATIONARY Flour snd Grain Mi Is-4 feet, 3 feet, 20 and 12 inches-on hand and finishing. They are unequalled for simplicity, durability and efficiency, and more than 1.000 of them have been s⁶ Id. 20 8^s EDWARD HARRISON, New Haven, Conn.

CLUTE BROTHERS, SCHENECTADY, N. Y., MAN O UFACTURERS of Stationary and Portable Steam Engines and Boilers, high and low pressure; Water Wheels, Flouring and Grist Mills, with portable or large Stone; Gate and Circular Saw-mills; Circular and Drag Cross-cut Steam Sawing Machines; Buckskin Mills; Shafting, Hangers, Pulleys, Gearing, and General Jobbing. Plans made, and competent Millwrights furnished to go to any part of the country. 21 12*

THE LANE & BODLEY POWER-MORTISING MA-CHINE.-We manufacture of x varieties of this well-known meehing, adapted to the manufacture of Rail Cars, Agricultural Im-plements, Furniture, Sash and Blinds, Wagon Hubs, Etc. For Tilus-trated Ca talogue address LANE & BODLEY, Cincinnati. 20 14*

A NDERSON & SCHERMERHORN, PATTERN AND Model Makers, Gearing Cocks, Valves and Engine. Patterns of every description. Rear No. 47 Ann street, second floor. 23 4*

HENRIKSEN'S CHIMNEY TOP. -- THOSE WHO Imperfect draft, know what a veration they are. My improved Chimney rop, illustrated in No. 22, present volume, of the SCIEN-TIPIC AMERICAN, will prove a complete cure for these troubles. It is now in use by some of the first hotels in San Francisco; also, in sailing vessels, in warehouses, factories, and numerous other pize29, mail of which it has given complete satisfaction. It is not an ex-periment, but an established article of pianufacture. All orders for Rights to sell or manufacture in States should be addressed to 22 4*

Improved Sheep-feeding Rack.


The object of this invention is to obtain a trough by which a number of sheep may be fed equally, so that each will have its proper share. Sheep eat very rapidly, and unless some plan is adopted to regulate the supply the strongest and foremost sheep will get more than their share. The trough here shown is believed to remedy this difficulty. It consists in having a hopper placed over and above troughs-one or two of the latter being used; also, in having the hopper constructed in such a manner that the grain or feed may be discharged therefrom, more or less rapidly, into the feeding trough or troughs, and equally distributed in them throughout their entire length. The details are as follows :- A represents a feeding trough, one on each side, supported at a suitable hight by end pieces or any proper framing. These have, in process of completion, a huge organ for the

within the scope of their movement by means of a pawl connected to them by a pivot, and having their lower ends engaging with a segment rack, as shown in Fig. 1. The device may be constructed with only one trough, A, and hopper, C, constructed with only one side, b, but the double form would be Thus by this simple device the feed preferable. troughs may be supplied with grain or feed gradually and evenly throughout, and the sheep equally fed.

Patented July 11, 1865, through the Scientific American Patent Agency, by Milton Barnard, of Unionville, Chester Co., Pa. For further particulars address him at that place.

A Large Organ.

Messrs. E. and G. G. Hook, of Boston, Mass.,

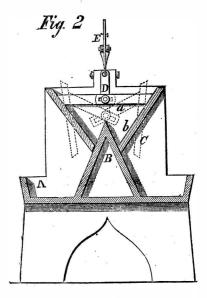


A figure holding a harp will crown the instrument, and from above each of the side faces will project in a ray shape the trumpets of the 'tuba mirabilis,' before referred to, bending forward so as to throw the sound over the audience.

"The organ is to have five bellows of different powers, so arranged as to regulate the supply of wind by the demand. The number of stops, counting the registers that work by pedals, is seventy-six; and here another improvement comes in for working the stops, that of the pneumatic levels, one to each stop. The pulling of the stop-key opens a valve, which lets the wind into the particular little bellows-lever attached to that stop, and that does the work of 'stopping' with quickness and certainty, with only a mere touch on the part of the operator. Still another improvement is a series of pneumatic levers for working the whole organ, so that here again the wind of the main bellows does the work in answer to the slightest touch of the artist on the keyboard. When it is understood that, on some great organs, a pressure of the finger equal to five or six or more pounds is required in some instances on a single key, when all the manuals and their connections are coupled, the value of this improvement will at once be seen."

Öxygen Gas.

The British Journal of Photograpky, describes a new method of producing oxygen gas, by J. F. Parker and Joseph Tanner, of Birmingham, England.



feeding troughs are divided by a partition, B, formed | Plymouth Church, Brooklyn, of which the Rev. by two boards or planks, which are inclined and meet at their upper edges, as shown in Fig. 2. This partition extends a considerable distance above the troughs, A, and projects within the hopper, C, which is composed of two pivoted boards-one at each end of partition, B. The pivots of the sides, b b, are fitted in the pieces, which extend up above the troughs, and form the ends of the hopper as well as the ends of the trough. The sides, in consequence of being hung, or suspended on the pivots, may be adjusted so that their lower ends will be in contact with the partition, B, as shown in Fig. 2; or said ends moved out from B, as shown in dotted line in the same figure. In the former adjustment of the sides, b b, the hopper, C, is closed; in the latter adjustment it is open. The sides of the hopper are set by means of two arms, D, the outer ends of which are pivoted in the sides, the inner ends of the arms lapping over each other, each being slotted longitudinally, having a pin passing through the slots and through the lower end of an upright arm, D, which is fitted to a bent lever, E. It will be seen that by moving this lever, E, the sides, b, may be adjusted so as to open and close the hopper and let down the grain or feed into the trough in greater or less quantities, as may be desired, the same falling down the inclined sides of the partition, B, into the troughs. In case several of these devices are used, their levers, E, may be connected to a rod, F, so that the sides of all the hoppers may be adjusted simultaneously, and the levers, E, may be retained at any desired point

BARNARD'S SHEEP-FEEDING RACK.

Henry Ward Beecher is the pastor. This organ is to cost \$25,000, and is thus briefly described by the Boston Traveller:-

"Several new features are to be introduced into the organ which have never before been brought into use in this country, the chief of which is the 'tuba mirabilis,' a reed stop of large scale, voiced on a very high pressure of wind. Λ gentlemen who heard this range of pipes tried on an organ in England, says the effect was tremendous, and that in the grand chorus at an oratorio it overleaped and overpowered the combined efforts of the full organ and several hundred singers and instruments. It was beyond his power to describe. The Messrs. Hook have the exclusive control of the patent for this improvement for America.

"The organ is to stand behind the pulpit, and to occupy the whole space from the cellar floor to the ceiling of the church. In the cellar will be the hydraulic engines which are to work the organ; on the floor of the church, and rising to the hight of, and behind, the pulpit, will be the bellows chamber; and from the pulpit level, forty feet upward, will rise the magnificent front of the instrument itself, the massive pipes of silver hue and the wood work polished black walnut. The breadth will be twentyseven feet, and the depth twenty-one feet.

"The front is to be in the Palladian style of architecture, a name derived from that of Palladio, an Italian architect. It will be simple, elegant, and dignified, with nothing of the grotesque about it.

They heat quick lime to redness, with access of air and constant stirring, in order to expel any carbonic acid or moisture that it may contain. Of this prepared lime two parts are mixed with one part of nitrate of soda, by weight. Expose to a bright red heat in a retort. A large quantity of oxygen will be evolved, which must be passed through water before introduction into the gas holder, in order to absorb any nitrous acid which may be formed. By adding one part of nitrate of soda to the residuum, and exposing to heat as before in the retort, a fresh quantity of oxygen can be obtained.

THE SCIENTIFIC AMERICAN

IS A WEEKLY JOURNAL OF ART, SCIENCE. MECHANICS, INVENTION, CHEMISTRY, AND MANUFACTURES. It contains Practical Information concerning all the Important Industrial Law Decisions and Discussions. Also, an official list of Patent Law because and blackmonth of the second sec the most widely circulated and best paper of the kind now published Two volumes, of 416 pages, commencing January and July, are published each year.

TERMS-Single subscriptions, \$3 per annum; \$1 50 for six months; ten copies for \$25. Canada subscribers pay 25c.] extra for postage. Specimen numbers sent free. Address

MUNN & CO., Publishers No. 37 Park Row, New York.

Messrs. MUNN & CO. are also solicitors of American and European Patents, and will furnish applicants free with a pamphlet of advice how to proceed. Address as above.

FROM THE STEAM PRESS OF JOHN & GRAY AND GREEN