

A WEEKLY JOURNAL OF PRACTICAL INFORMATION, ART, SCIENCE, MECHANICS, CHEMISTRY AND MANUFACTURES.

Vol. XIII---No. 13. (NEW SERIES.)

NEW YORK, SEPTEMBER 23, 1865.

\$3 PER ANNUM IN ADVANCE.

with the smoke, at the top

ventor leads the flue into

chambers, for condensing

the zinc from the smoke.

Improved Gang Plow.

This machine consists of a frame supported upon three wheels--two in the front and one in the rear. The front wheels are attached to a swing or hinged axle, A, Fig. 1. It will be observed that one of these wheels is attached to the front side of the axle, A, and the other to the back, in such a manner that when the axle is turned down in a horizontal position,

to lower the plows to the ground, the wheel that runs in the furrow will be as much lower than the other as the depth of the furrow may require. This axle swings upon the hinge. B. Fig. 1. and is connected with the hind wheel by means of a lever (not shown) and connecting rods, to the end of which are attached a chain, C, which passes under the wheel, D, and is made fast to the vertical shaft, E, by an eve-bolt. The depth to which the plows penetrate the ground is regulated by the small side lever, G, fitted with a roller, upon which rests the long lever, H; the lever, G, is secured in the required position by a notched quadrant. I. By these details the driver has entire control of the depth of the furrow without moving from his seat or stop-

ping the machine. The caster wheel, J, supports the February 9, 1864. For further information address plows by means of the connecting chain, C, Fig. 1, and allows them to swing round at the ends of the furrow. By means of the handle, K, the plows may be guided to the required position for starting or backing.

Fig. 2 is a front view of the axle when the plows are in operation. The tongue is perfectly free to work up or down, which prevents all possibility of up or down draft on the horse's neck; it is adjusted sidewise by a bar furnished with holes in the front end, to give the required land to the plows. The front axle is secured in its vertical position by the pawl or catch, M (as shown in Fig. 1). To liberate the axle the pawl may be raised by placing the foot on the back part of it.

In reference to the caster wheel, it will be seen that it runs upon the bottom of the furrow, and its connection with the front axle is shortened or lengthened by a turn buckle, which is fitted with a right and left-handed thread attached to the chain, C, for that purpose.

Every experienced plowman knows that when the ground is hard, weight is required to keep the plow to its work. With this machine part of the driver's weight is used for that purpose, and when the soil is in such a condition as not to require it, the weight can be transferred to the caster wheel by screwing up the tightener until the caster wheel relieves the plows of the unnecessary weight. The front chains, N, are to prevent the axle swinging too far back.

Some of the main advantages claimed tor this machine are, that the plows lift point first, which greatly facilitates the operation of raising them out of the

ground when in motion. The driver can control the depth of cut without stopping or moving from his seat. The tongue being perfectly limber the plows will yield freely to any unevenness of the ground. Its general accessibility in all parts is such as to recommend it to agriculturists.

American Patent Agency, by F. S. Daver port, on ordinarily employed. The zinc passes off in vapor

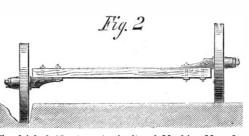
This plow was patented through the Scientific from its ores in it, instead of in the retorts that are

Patent Zinc Smelting.

An invention has been provisionally specified by Mr. A. Reynolds, of Bagillt, Flintshire, which consists in the arrangement of a furnace (such as a blast furnace), a flue, and condenser, as hereafter described, so that zinc, otherwise called spelter, can be smelted



DAVENPORT'S GANG PLOW.



Goodrich & Newton, Agricultural Machine Manufacturers, Jerseyville, Ill.

New Mineral.

A new mineral of lead has been discovered in Chili, containing 10 per cent of iodine. Iodine has lately become very valuable, on account of its extensive use in photography, and of the discovery, by Dr. Hoffman, of a new dye, having this element among its constituents. It is said that one cargo of the new mineral will represent a fortune. As a further illustration of the progress that mining adventure is making in South America, a mine of bismuth ore has recently been opened in Bolivia, about two-thirds up the highest of all the peaks of the Andes—the Iljampu Mountain. Bismuth also, has lately increased in value; and 15,000 feet above the level of the ocean, only slightly beneath the line of perpetual snow, men are setting to work to obtain it.

A COMPANY proposes erecting a factory at Norwalk, Conn., for the manufacture of ginghams; 500 ooms will be run, employing 300 hands.

same construction as that generally used for smelting lead slags. The coke in the flue would be placed near the part where it leaves the blast furnace, and the flue would be a little larger in this part than in others, to prevent stopping the draught. It would be better to throw in the zinc ore at stated intervals through a door at the top of the furnace, and to moderate the blast while the zinc is passing off .- London Mining Journal.

[This is essentially the same plan as that now pursued in this country.-EDS. Sci. AM.

Economic Magnesium Light.

In a communication to the Paris Academy of Sciences, Prof. Carlevaris, of Mondovi, Italy, stated that when magnesium wire was ignited in atmospheric air, or in pure oxygen, the most luminous effects were not manifest till a certain quantity of oxide had been formed, and was raised by the heat produced to an excessively high temperature. The light in this case, as in the combustion of carbureted hydrogen, as in that of hydrogen in contact with platinum, and as in the Drummond arrangement, is derived from the solid particles raised by the flame to a great heat—a heat which dissolves and volatilizes platinum, but leaves the oxide of magnesium solid, fixed and intact. To raise this oxide to the temperature necessary to give the greatest light, it should be presented to the flame in as small a quantity and in as large a volume as possible, which is done by employing a spongy oxide thus obtained :- A piece of chloride of magnesium is exposed to the flame of the oxyhydrogen blowpipe, in contact with a piece of carbon. The chloride of magnesium is rapidly decomposed, leaving the spongy oxide, which gives the light in ques.

tion; or, by simply replacing the chloride with the carbonate of commerce, the same effect can be produced.

MANUFACTURE OF ULTRAMARINE.

We take the following extracts from a long article in the last Smithsonian Report, translated from Aus Der Natur. The translation was evidently made by a German, as instead of "soda" he gives us the original "natron." His "sulphuric acetical natron" we take to be sulphate of soda, and "sulphuric natrium" the sulphide of sodium. The acid that escapes in roasting we suppose must be sulphurous, and not sulphuric acid, as translated:— THE ANCIENT LAPIS LAZULI.

The idolatry of classical antiquity finds its chief antagonism in the natural sciences. It would be easy to show how many illusions, nestling in the heads of the admirers of the olden time, have been dispelled by modern chemistry alone; and, although our present purpose is to deal with two objects of subordinate importance, yet these also serve to show how very broad is the line of separation between our own times and the remote ares, to whose languages and ideas so much of the time and training of our youth are commonly devoted.

The colors of *azure* and *purple* were among the most highly priced as well as the most highly prized productions of antiquity. The former was sold for its weight in gold, and the latter was especially reserved for the noble and the powerful; its use was, in some ages, even forbidden to all beneath those of the highest rank on pain of death. Science and art have wrought here a striking change; being no longer limited to the direct gifts of nature, we are able, from the most apparently unpromising raw material, to furn sh for the use of the whole community what could then be but scantily produced for the ruling few. The contrast is certainly suggestive.

As early as three hundred and fifteen years before the Christian era, Theophrastus drew a distinction between natural and artificial azure, the latter of which, he tells us, was manufactured in Egypt. It seems most probable, however, that the terms natural and artificial indicate in this case only the greater or the less degree of care with which the color was prepared from the beautiful stone which we call *lapis lazuli*, to which the ancients gave the name of sapphire. While in some cases the stone was merely reduced to a fine powder, in others, probably, the coloring matter was more carefully separated, as is done in our own day.

The lapis lazuli, or sapphire, is found in the least accessible parts of Little Bucharest, Thibet, China and Siberia, in layers or strata of granite or limestone. Of old, as at the present day, it was polished and wrought as a gem, and it is almost the only member of the large family of gems that has an intrinsic value. This distinction it owes to the fact that, in combination to its great beauty, it yields for the use of the painter one of his most beautiful colors, which, moreover, is unaffected by air or heat; that color is ultramarine.

DISCOVERY OF THE MODERN PROCESS.

As lately as the commencement of the present cen tury, ultramarine, or azure blue, was not simply a fine powder of the gem, but the result of a long and troublesome process. The stone was first broken into small pieces, and even this first step in the process was no easy one, the stone being exceedingly hard. The pieces, of the size of a hazlenut, were cleaned by means of lukewarm water, then made red-hot, and afterward slaked in a mixture of water and acetic acid. The cohesion of the particles is so great that this process must be repeated from six to ten times before the mineral can be transformed into a fine powder. It is afterward rendered still finer by trituration with the muller stone of the painter, having been first mixed with water, honey and dragon's blood, then treated with the lye of the ashes of the grapevine, and finally dried. The powder is next compounded into a mass with turpentine, rosin, wax and linseed oil, melted together, and kneaded under water. By this process the fine powder is washed out, and in time sinks as a sediment in the liquid. The mineral yields wat more than one fourth of its weight of coloring material.

Up to a very recent time Italy continued to be the thoughthe best quality for oil painting was still sold considerably above an English mile in length, crosschief, as it had been the original, manufactory of ul- at six dollars and forty cents. The cheapness of the ing from east to west, and from north to south, and

tramarine, and thence the finest shades were derived. The tediousness, the difficulty, and, consequently, the costliness in both time and money of the old process of orcducing ultramarine from the lapis lazuli, naturally excited great desire among scientific chemists to find some cheaper and readier artificial means of producing that color, doubly precious to the painter for its beauty and its permanency; but so invariable, from different causes, were the failures of all attempts in that direction, that the solution of the problem was well nigh despaired of, when hope was as suddenly as accidentally revived. In 1818 it happened that in France a sandstone furnace for the melting of soda was taken down, and a beautiful colored substance, never seen there before, was discovered. It was remarked that formerly the furnace for the melting of soda had been constructed, not of sandstone, but of brick. The mass of matter thus discovered was examined by Vauquelin, who observed in its appearance and composition points of great resemblance with ultramarine; but still no clue offered itself to guide him through the perplexities of the investigation. Similar observations were made in the soda manufactories, as, for instance, by Hermann, in Schoubeck, who had thrown away above a hundred weight of the colored mass, found in a similar furnace when the latter was pulled down: and by Kuhlmann, at Lille. We shall not venture to decide whether or not the "blue material" mentioned by Goethe in his "Italian Travels" (1781), as being taken from limekilns in Sicily and used for the adornment of altars and other objects, was homogeneous with this product of the soda furnace, and whether both were, in fact, an artificially and accidentally produced ultramarine.

The question still remained unanswered, how was this substance in the case of each furnace produced? In what did it originate? At length, in 1828, the solution of this important question was found and published by Professor C. Gmelin, of Tuebingin. During eighteen years he had been occupied with researches on the lapis lazuli and its kindred minerals, the products of the volcanic eruptions of Vesuvius. Reflecting on the recent circumstance, he was led to believe that, notwithstanding there had been so many unsuccessful attempts, the production of an artigcial ultramarine was not an impossibility. Further study of the natural coloring substance disclosed to him the sulphurous portion of the compo nents, and, holding that clue, he at length suc ceeded in producing a most brilliant ultramarine.

While at Paris, in 1827, and previous to the publication of his discovery, he unreservedly communicated his ideas on the artificial production of ultramarine to several chemists, especially to Gay Lussac. And, behold ! on the 4th day of February, 1828, Gay Lussac made a report to the French Academy that Guimet, at Toulouse, had succeeded in manufacturing ultramarine of all kinds. Did the discovery originate in the open and disinterested communication of Gme.in, or did it not? Who shall decide? Guimet, it is but just to say, warmly defended himself against such a suspicion; he affirms that he was prompted to his experiments by the examinations of lapis lazuli, made by Desormes and Clement, and claims that he had produced artificial ultramarine before Gmelin's visit to Paris.

Whether the method of Guimet is essentially different from that of Gmelin cannot be determined, for, while the latter published his discoveries with every particular, Guimet, on the contrary, has kept his method a secret to the present day. In so far as profit is concerned, Guimet, it must be confessed, has maintained the advantage over Gmelin, and France over Germany; for Guimet forthwith made his discovery lucrative to himself and others. As early, even, as the same year, 1828, he had erected a manufactory at Paris for the production of artificial ultramarine, which he sold at two dollars and sixty-six and a half cents per pound, while the natural article was a little more than double that price. Guimet succeeded in having his product adopted for the painting of the beautiful ceiling of the museum of Charles X., and thenceforth hiss fortune wasmade. In 1834 the price had risen to from four to fiveand one-third dollars per pound, but in 1844 had againfallen, and ranged from wo and one-sixth to two and one-third per pound, thoughthe best quality for oil painting was still sold

ordinary article enhanced the demand, and the product of Guimet's factory speedily rose from twenty thousand to one hundred and twenty thousand pounds, of which twenty thousand pounds were exported to foreign countries. Not only did Guimet amass immense wealth; he was the recipient also of many public honors. From the French "Society for the Encouragement of Industry" he received a premium of five thousand francs, and medals from various French industrial exhibitions; and this as early as 1834, when the real importance of this eminent discovery could have been scar ely appreciated. In 1851, at the London exhibition, Guimet received the large gold medal.

In 1842, the celebrated French chemist, Dumas, in his "Manual of Chemistry," had expressed the opinion that chemical purity of materials might very well be dispensed with in the manufacture of artificial ultramarine, and that common clay might be used, provided it did not contain too much iron Professor Engelhardt, of the Polytechnic School, Nuremberg, while translating the work of Dumas into German, was especially impressed by that statement, and was induced thereby to make new experiments, but his labors were terminated by death before he had obtained any positive and satisfactory results. His assistant and successor, Leykauf, continued the deceased professor's experiments, and was fortunate enough to succeed, where all previously had failed. By means of potter's clay, Glauber's salt, and coal. he manufactured the most beautiful ultramarine, in the renowned manufactory of Ley Rauf, Heine & Co., at Nuremberg; and in a very few years the firm counted its wealth by millions. Nowhere else has this branch of industry acquired such an extensionbeing conspicuous even among the diversified activities of Nuremberg, and justifying, therefore, a brief description in this article.

THE NUREMBERG MANUFACTORY.

In the vicinity of the Nuremberg railroad depot the attention of the observant traveler is pretty sure to be attracted by a stately and spacious mass of buildings of white and red sandstone. The long rows of structures, with their streets and yards, cover a space of some eighteen acres. Surrounded as the whole is by a rampart, one might at first fancy himself to be looking upon a fortress. But the smoke from numerous tall chimneys would speedily correct this error and betray the abode of ingenious and successful industry. It is to be regretted that visitors are rigidly excluded from the interior of this industrial hive; a useless exclusion, as the manufacture of ultramarine can no longer by any possibility be considered a secret. The visit of the King of Bavaria, in 1855, to this equally interesting and important factory, so far lifted the vail that we possess something like a reliable description, instead of the strange surmises which were previously in circulation with respect to it. On a first glance at the exterior we perceive that the vast erection has been built piece. meal, additions having been made from time to time to meet the necessities of the increasing business. It required the long period of seventeen years to render the whole what it now is-a structure heterogeneous, indeed, in appearance, but really possessing the highest conceivable adaptation to the purposes for which it was designed.

Three rows of the buildings are devoted solely to the preparation of the raw material, the motive power consisting of two steam engines conjointly possessing a 38 horse-power. So various and well contrived are the stampers, crushing and sifting machines, etc., which are set in motion by these various works, that a small amount only of human labor is required to furnish abundant raw material to employ elsewhere a vast number of hands.

Groups of buildings surrounding those just mentioned contain water-works, and consist of five divisions of vaulted galleries, supported by iron pillars. Near these are the drying stoves. Close by these three principal divisions are the buildings for storing, packing and weighing, and the clerks' offices and repairing shops. Here is a scene of continual activity, the human labor being greatly ailed by a highpressure steam engine of 20 horse-power. The communication between these various and extensive buildings is facilitated by a railroad 6,000 fect, or considerably above an English mile in length, crossing from east to west, and from north to south, and similar tram roads of timber connect the buildings in ture must be of p certain hight, which is to be accerthe upper stories. The iron railroad leads to the depot of the public railroad; thus placing the factory in easy and speedy communication with the principal high roads of Germany. The weight annually carried on this little railroad amounts to nearly 2,000 tuns; about one-tenth of which consists of the manufactured article.

About 200 laborers are constantly employed in this establishment, and it is greatly to the credit of the proprietors, Zeltoner & Heyne, that they have es:ablished a savings bank, a sick fund, and a fund for the support of widows and orphans.

We have spoken of the remarkable fall in the price of ultramarine. Competition and improved machin ery and modes of operating have effected so much in that respect, that the whole price of the best article at the present time does not exceed that paid for the mere grinding only eighteen years ago. This continual fall of price necessarily compels a corresponding expansion of the manufacture and sale to compensate for the deficit in profit. On this account scarcely a year passes without the addition of new buildings to this vast establishment. Considerably more than 5,000 tuns are manufactured here yearly, at the average cost of from 25 to 37 cents per pound. The cheapness and exceeding beauty of the color cause it to be profitably and largely exported to France, in spite of the absurdly heavy import duty levie a upon it there.

What we have said of this single manufactory, vast as it is, gives but a very inadequate i lea of the extent and importance of the ultramarine manufacture in Germany. At the Industrial Exhibition at Munich no fewer than seven extensive manufacturers received medals, and two were honorably mentioned.

THE PROCESS.

With regard to one point in the procedure, there is a vast difference between the French and the German manufacture. In the latter, Glauber salt or a mixt ure of that sait and natron is always used; in the former, only soda. The German mode is the more economical, because the sulphuric acetical natron is, by the agency of the coal, converted into sulphuric natrium, and thus the sulphur can be wholly or partially dispensed with if soda be added at the same time. It is true that a somewhat greater quantity of coal will be required, but there can be no comparison between its price and that of sulphur. As to the result, it does not seem that the one or the other method is very greatly preferable.

There is great difference in the proportions of the several components of this mixture; but the following may serve as a general rule:-

GERMAN METHODS.

First. Parts.
White potter's clay, free from water100
Glauber salt, free from water
Coal 17
Second.
White potter's clay, free from water
Glauber salt, free from water 41
Soda, free from water 41
Sulphur 13
Coal
FRENCH METHOD.
White potter's clay, free from water100
Soda, free from water100
Sulphur
Coal
UUUI:

The next operation to be performed is that of what is called the over glowing of this mixture. It is placed in melting pots of potter's clay, formed to withstand intense heat, and slowly dried till burned. Absolute exclusion of air being indispensable, it is especially requisite that the melting pots be so tempered that they will neither burst nor become softened in the intense heat requisite to burn the mass within them. They may vary from 4 to 12 inches in hight, with the like diameter. When filled they are packed one on the other in a furnace resembling in form a flattened brick-kiln. They occupy the whole center of the surface, while the space on each side of them is used for the burning of similar pots. The furnace being properly filled, the mouth is walled up, and the firing commences. The burning continues during from seven to eight hours up to three days, according to the size, construction, and contents of the furnace. Fuel must be added till the mass is thoroug dy incorporated and begins to melt. Upon this operation everything depends. If it be not properly conducted, the best and most accurately proportioned raw material will not yield a profitable result. The temper- peat so treated is to be removed and loosely pressed sounded like the explosions of a six-pounder rifle.

tained beforehand by trials in a small testing oven It approaches a bright red or incipient white heat. and must be kept at the same point during a specified time; and it must be made to heat the whole mass as thoroughly as possible. When the furnace is cooled, the glowed mass is taken out and cooled with water, and then repeatedly washed and drained to remove any salt still remaining. The now dried and spongy mass is next removed to the mill and broken and pulverized to the utmost possible degree of fineness; the powder is repeatedly wasned with water, and arter being thoroughly dried, again ground and vicely sifted It has now reached the first stage of ultramarine, or what is called green ultramarine, and is ready for sale or for transmutation into the blue colored or proper ultramarine. Hitherto, however, the green ulramarine has been in no very great request. as compared with the blue. It varies through several shades, from apple green to blue green; and in beauty it is far excelled by the copper color and even by the cobalt Its chief, if not its only recommendations, are its cheapness and innoxiousness; and those qualities, important as they uncloubtedly are, seem insufficient to counterbalance its want of brilliancy.

The next important operation is the transmutation of the green into the blue color. Here there is but one cause for anxiety. To obtain a perfectly beautiful blue, we must previously have a perfectly beautiful green The latter is roas ed with sulphur, air bring freely admitted during the process. It sometimes happens that the change of color takes place without any interference. The sulphuric natrium contained in the mass causes spontaneous ignition on the admission of air, and when it ceases to glow we have still sulphuric acid present, and the green color is thus self-changed into a beautiful blue

As to this process also of transmuting the green color into blus, the French and Germans have the,r peculiar methods The Germans use small iron cylinders for roasting; the French small hearth ovens, into which, however, the flame cannot enter. Hitherto cylinders of potter's clay have not been adopted, though we doubt not that they would serve just as well, and be even more durable. The cylinder being filled with from twenty-five to thirty pounds of green ultramarine, a vane is set in motion so that the contents of the cylinder may not be burnt without being first thoroughly roisted within. A pound of sulphur is now passed through an upper opening into the cylinder, and while the wind vane continues in motion the sulphur is gradually consumed. The addition of sulphur may be continued as long as the color improves in purity and brilliancy, but care must be taken not to continue it too long. After the color has been thus roasted it must once more be washed, dried, ground and sifted.

The French n.ethod of roasting possesses this advantage, that, by allowing a freer accessi n of air, the green mass is the more speedily transmuted into blue. But, on either the French or German method, a large quantity of sulphuric acid escapes, which renders the factory a nuisance to its neighbors, while, were that quantity of sulphuric acid preserved, it would suffice for the production of all the Glauber salt used in the manufacture.

Manufacturing Peat for Fuel.

In performing this invention, Mr. R. M. Halloway, of the S rand, first breaks up and destroys the cellu lar spongy conformation of the peat, and although this could be effected by such machinery as the farmers' ordinary clod crusher, or by the pugging mill, or by other suitable means, yet, for the sake of economy, he prefers to effect this operation by apparatus of the tollowing construction :- He constructs a circular or ring-like inclosure by means of rough poles, palings, or hurdles; the ground within, or the bottom of which, he provides with a ring-like or c reular trough, or, for the convenience of removal, with two or more sectional troughs, which may be formed of wood or of iron, an 1 within this inclosure, and upon the said trough or troughs, when supplied with raw peat, he causes cattle to be driven round, so that, by their weight and the action of their feet, the part of the operation of manufacturing peat, which consists in mashing and breaking down the peat, may be effected. After this part of the operation has been effected, the

together, and molded into such pats or small-sized "sods" as may be desired, which may be effected by hand, for which purpose young boys and girls may be employed. This being effected, the peat is placed on tables to dry in the open air; and, in order that the atmosp ere may have free access to all parts, he constructs these tables in the following manner: -The legs of each table are of wool, or of iron, and they should be three feet in hight. On the tops of these tables is a framework of strong laths, or of posts of wood, or of bar-iron, or other suitable material, covered with a lattice-work of laths, or with a netting of wire of twine, or any other suitable material, which is secured to the framework aforesaid. These tables should be from two feet to four fest wide, as may be convenient, and of any suitable length, according to the circumstances of the place or size of the works. The peat, when sufficiently dry for removal from the tables, should be placed in store-houses with open-work sides, whether of woodwork or otherwis, or with ventilating passages, so that the process of air-drying may be effectually carried on and completed.

Water Power in Warehouses.

We have on several occasions alluded to the application of turbines to hoisting purposes in Manchester and other Lancashire towns, which have the a 'vantage of a high-pressure water service; and Mr. Pearce, of Bradford, has now adopted another very ingenious arrangement in the sha e of a water-eagine, which was put down by Mesars. Rumabottom & Co., of Blackburn. The engine is supplied with water from the corporation mains on a pressure of 60 or 70 lbs. to the square inch. The water enters a pair of water engines, each o" w' ich possesses a pair of cylinders and pistons. The cylinders o cillate upon trannions, and the effect of this oscillation is to reverse the valvular arrangement, there by causing a continuous rotary motion, which puts the hoist in action. The engine has been applied with success to printing machines, to a mortar grinding machine, and other apparatus requiring a motive power on a small scale. The experiments made on this occasion were quite satisfactory. The hoisting of three sheets of wool or one, each weighing about 5 cwts., did not occupy more than seven minutes, and the quantity of water consumed in the process was about 120 gallon 4. A series of experiments followed, and, including the sheets raised in the first experiment, no fewer than fifteen sheets of wool, weighing in the aggregate 3 tuns 15 cwt., were raised from the ground floor to the highest story in the warehouse in the short space of forty-five minutes. The entire quantity of water consumed was only 570 gallons, the cost of which was about $6\frac{1}{2}d$.

PUTTING UP ENGINES BY PIECE WORK .- An engineering fir n in Greenock, Scotland, have intimated to their workmen that in future the giving out, patting on board, and fitting up of new engines in new steamers shall be paid by piece, instead of y day's wages. At a meeting of operative engineers, hell on the afternoon of Saturday, it was unanimously agreed that no man should work with the firm in question, as the system would, in all l.kelihood, keep, orders from the town, as the work would be inefficiently done up er the proposed arrangement.

THE COMET-Biela's double comet, which in 1846 occasioned extensive fears, ultimately allayed by the publication of Arago's treatise, is again nearing the earth. Two comets were seen in England on the 27th ult., but they were much brighter than Biela's and their position was not in accordance with is calculated place. The comet will, according to t'e astronomers, continue to approach until the end of February next, when it will be 18,000,000 miles distant, and invisible in this lititule.

OUR readers will observe the advertisement of Messrs. Stimers & Allen on the advertising pages of this number. These gentlemen have recertly established an office for the transaction of all business connected with steam engineering at No. 45 William street, and solicit the favors of the mercantile community.

A TRAIN of nearly 120 coal curs, each containing from five to ten tuns, passed through Elizabeth. N. J, on the night of the 7th instant. Tuey were all drawn by one engine, and the expansion of the same method of securing impressions on paper and glass,

by pressure only, from an intaglio plate, obtained by

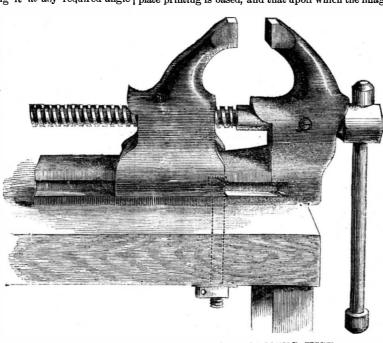
the process described, by the aid of a photographic

The new system of printing consists in a combina-

Improved Traversing Vise.

In introducing this vise to the manufacturing community, the proprietors claim that it is one of the most convenient, durable and popular in the market. For ease of adjustment, or the facility with which it can be adapted to work of various kinds; also the tion of the principle upon which intaglio or coppermeans afforded for turning it at any required angle plate printing is based, and that upon which the image

so as to accommodate long jobs, it is asserted that this vise has peculiar claims to consideration. It is made of the best cast iron with steel jaws, furnished with a square-threaded screw, and a solid nut let into the back jaw. The holding-down bolt fits in a slot below, like that commonly made in a footlathe rest, and the vise can be set and the nut screwed up so as to hold the former at any point; the vise can also be easi ly blocked up to raise it without removing it, when peculiar jobs have to be executed. They are made in various styles, and are manufactured by the Union Vise Company, No. 57 Haverhill street, Boston, Mass., where all further inform-



negative.

BRAINARD'S PARALLEL TRAVERSING VISE

ation can be obtained. Patented Jan. 3, 1865.

Improved Velocipede.

This invention is a carriage to be propelled by the passenger or rider himself, and it is driven by levers and treadles worked by the hands and arms, the levers being attached to the cranked axle behind, in the usual way. This vehicle is designed to supersede the old-fashioned velocipede entirely. It attains a much higher speed and is easily controlled. It can

be run, it is said, at from eight to twelve miles per hour. It was first invented in England, and is patented in that country and the United States. It is made of wrought iron, in different sizes and styles, and is designed both for youths and adults. A young child can work one of these machines, adapted to its size, unaided, and propel it at a high velocity. It is highly popular in England, and is called by the proprietors a gymnasium in miniature, since it calls most of the muscles in the body into action.

It was patented in the United States, through the Scientific American Patent Agency, on September 13, 1864, by Joseph Goodman, and assigned to C. P. Button, of New York. For further information apply to J. R. Pomeroy, No. 192 Broadway,

can be found. The patent for the United States is for sale.

New Method of Photo-relievo Printing.

A method of producing, by means of the printing press, transcripts of photographic negatives with any approximation to delicacy, definition, detail and true photographic half-tone, is a process which must interest every one; first, by its elegance and ingenuity, and next, with its economic importance. In our last Mr. Walter Woodbury gave a succinct account of the method by which he is able to effect his object, and on Saturday last we had the pleasure, in company with about a dozen gentlemen, distinguished in connection with photography, art and science, assembled for the purpose, at our private residence, of witnessing the operation. Mr. Woodbury demonstrated, as far as improvised apparatus would permit, the thinner layer of the translucent material.

in carbon printing is obtained. An image in which the shadows are in relief, and the whites depressed, is obtained by exposing bichromated gelatine under a suitable negative to the action of light, and afterward to water. The details of the process may be varied, but we need not enter into them here, as the principle is well known. From the gelatine an electrotype is obtained with the lights in relief, and the shadows depressed, as in an engraved copper plate. This is the block or cliche from which impressions



THE "RANTOONE."

or at No. 248 Canal street, where a working model | have now to be obtained by mechanical means. It must be borne in mind that the intaglio so obtained represents by degrees of depth the gradations of the image. This intaglio is now to be filled with a thick solution of gelatine, containing indian ink, or other coloring matter mixed with it; when slightly set, and the surface cleaned, as in copper-plate printing, it is placed in contact with paper, the surface of which would be best prepared with gelatine, albumen, or collodion, to prevent it being absorbent; the block is then brought into firm contact by steady heavy pressure. The set gelatine and color will be thus delivered on to the paper, much in the same way that the cook delivers a shape of jelly from its mold. The gelatine and color so delivered on to the paper will in all respects resemble a carbon print. The deepest shadows will consist of a thick opaque layer forming blacks, each gradation from these to white consisting of a

We have said that in demonstrating on Saturday Mr. Woodbury was confined to the use of improvised apparatus and material, his press, etc., from a misunderstanding, not having come to hand. A brief description, however, of these improvised arrangements may better aid those disposed to experiment in this direction, than would an account of the working of more perfect appliances. The intaglio plates, one in copper produced by electro-deposit, and one in type metal produced by pressure, Mr. Woodbury brought with him. The electrotype mold, which was most suited for printing on paper, was in tolerably deep intaglio, the greatest depressions being about the depth of a thin card; the whole presenting somewhat the effect of an engraved copper-plate, but with less crisp or sharply cut lines. The type-metal cliche was much less deeply impressed, and was prepared with a view to printing on glass. In order to print a little gelatine was first covered with water for a few hours; when the gelatine had imbibed thoroughly the water, it was melted by heat and a little of the prepared indian ink used for carbon printing added and mixed. A little of this gelatine, kept in a fluid state by warmth, was poured on the center of the intaglio mold, covering about one-eighth of its surface. Λ piece of fine, hard photographic paper was placed on the gelatine, and a stout piece of plate-glass was then laid on the paper. In the absence of a press, a twenty-eight-pound weight was then placed on the glass, and left for a minute or two to allow the gelatine to set. The pressure was then removed, and the print lifted up; the gelatine slightly set, leaving the intaglio as jelly delivers from a mold, and adhering to the paper, giving a print in varied gradations, just in proportion to the thickness of the layer of colored gelatine. After taking a few impressions it is found desirable now and then to slightly grease, the mold to insure the print delivering perfectly without adhering or leaving any of the colored gelatine behind.

A considerable degree of excellency has even now in the infancy of the process been obtained, and we are very sanguine that results will shortly be secured which will give the process an immediate practical economic value wherever large numbers are required. Mr. Woodburg thinks that with three or four presses going, which could be easily worked by one person, the prints could be produced at the rate of about one hundred and twenty per hour. It will be readily seen that in this respect this method might compete without much disadvantage with copper-plate printing. If, instead of merely using an ordinary water color in combination with the gelatine, a vitreous color were employed, we have a ready means of producing a print in enamel color which, transferred to glass or China vessels, might be burnt in without difficulty. Other pictorial and decorative applications will readily suggest themselves as the process comes into use, increasing its value and interest.

Another application of the same principle, and that to which we believe Mr. Woodbury, at the outset of his experiments, attached the most importance, is the production of transparencies in porcelain, the image being produced by the various degrees of relief, and, consequently in semi-transparent material, in degrees of transparency or opacity. From the intaglio molds already described it will be seen, such images in porcelain could be easily produced .- London Photographic News, Aug. 25.

A STEAMER of 200 tuns is about leaving Hamburg, under the command of Captain Hagemann, on an exploring tour to the Arctic Ocean, and is said to be the pioneer of an expedition upon a large scale. The expedition will proceed to the eastern coast of Spitzbergen, possibly also to Gillis Land, from which point the actual object of exploration will be entered upon. This is to ascertain by careful examination of the seas between Spitzbergen and Nova Zembla, whether Dr. Petermann's conjectures as to the direction of the gulf stream are correct. The funds for the exploration have been partly raised by subscription among the Senate and citizens of Hamburg.

TO MACHINE WORKS AND RAILFOAD COMPANIES. -We call the attention of persons desiring the services of a first-class mechanical superintendent to the advertisement headed "Situation Wanted," in this number. The person is well known by us as every way capable of filling the post he seeks.



Hard Rubber Violins.

MESSRS. EDITORS:—I would like you to inform me if any of the patentees of hardrubber or gutta-percha goods have tried the manufacture of violins and bows of this material, and, if so, why they did not succeed; what were the objections to the same, as dampness will not have any effect on them, and nothing but heat will, I think. This is a good point in their favor. Provided the sound is all right, they could be finished up finely. As to the bows, I can see no objections. I would like to see the experiment tried, or to get a violin and bow of this material. E. I. Hugues.

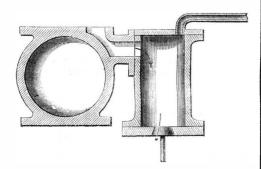
Pittsburgh, Sept. 5, 1865.

[Hard rubber flutes have been made, but we never heard of a violin of this material. Something besides hardness is required. Resonance would be wanting in hard rubber; it seems to us that the sound and quality of it would be harsh and dissonant.—Eps.

Condensing Engine without an Air Pump

MESSRS. EDITORS:—I send the following description, which may be interesting as a novelty and also useful in cases where water is abundant and steam of moderate pressure is used:—

Upon the exhaust of a high-pressure engine I screwed a vertical pipe of more than twice the area of the exhaust passage, and half filled with long wires; the top end of the pipe was closed and an injection entered into it, the water running from a hight above the pipe, so that it would at all times run into



it when the injection cock was open; the bottom end of the pipe had a large valve opening downward; the exhausted steam condensed on the cool wires and the bottom valve closed, forming a partial vacuum in the pipe and the cylinder; at the end of the stroke the valve opened and the water dropped out. This apparatus increased the velocity of the engine several revolutions and was not expensive to apply to the machine. Newburgh, N. Y., Sept. 1, 1865.

Query.

MESSRS. EDITORS:—"Which is the left side of a round pudding?" I am reminded of the above by an article in your last number, describing a process of extracting corks from bottles. The left side of a round pudding is that which is not eaten; but can you tell us which is the "right side" of a round bottle? The right *end* was probably meant by your correspondent. CRITIO,

Boston, Mass., Aug. 26, 1865.

[Our critic is not familiar with bottles. The top is the right side—the other end is the wrong side (up). —Eps.

Washing Recipe.

MESSES. EDITORS:—Seeing an article in your paper of the 2d inst., headed "Improvements Suggested," in which the writer states that chemistry instead of mechanics should be referred to in making washing easy, I thought I would send you a recipe which my wife has used for more than a year, without damage to the clothes. If you will give it a place in your paper it may be the means of preventing a great many lame backs and sore fingers from hard rubbing: - To 16 quarts of rain water add 3 lbs. of sal soda and $\frac{3}{4}$ ths of a 1 b. of unslacked lime. Set it over the fire until it is just warm, then stir it well and set it away for use. Take one pint of the fluid to two pails


of water, and boil the clothes in it. The dirtiest of them will come out white and clean with very little rubbing. There is no danger of its rotting the clothes, as we have thoroughly tested it. It is within the reach of all, and costs only about two or three cents for a common washing. A SUBSCRIBER. Milwaukee, Wis., Sept. 5, 1865.

A Natural Flying Machine.

MESSRS. EDITORS :- You have of late published

which may be comprehensible to a draughtsman, and, if remodeled by him, may be presentable (with the explanation) to the public, if you see fit to introduce them.

I have drawn the figure to admit the use of ten birds, estimating that each could carry twenty pounds, as it is stated that eagles often carry off lambs and kids in their talons. The circle could easily be enlarged, or another circle could be added on the outside, and each bird might swing in all di-



several articles on the subject of flying machines, and are, it is therefore to be presumed, disposed to invite discussion of the question, believing, doubtless, that the time will come when man will subject the air, as he has the other elements, to his control. I venture to submit for publication a plan, to me apparently simple and feasible, that occurred to me many years ago, but that I have never found opportunity to put to the test of experiment. It is to do what man has already done upon the earth-make use of the powers of the inferior animals given to him to be his servants to effect his purposes. There are many birds noted for strength of wing and endurance in flight. The brown eagle and the American swan particularly suggest themselves. I propose to obtain a number of such birds (swans would probably be the most easily entrapped, but it might be a question whether they would bear our summer heats); ascertain by experiment their power of raising and sustaining additional weight to that of their own bodies. and attach them by jackets fitted around their bodies and cords to a frame work, which shall sustain a basket large enough to hold a man standing or sitting, so that the greater part of his body shall be below the points by which the basket is to be swung, precisely as a chronometer is swung with free play in all directions. The frame work should be hollow, as well to give the greatest strength with least weight as to afford passage way for cords which should lead from the man occupying the car to a light apparatus fitted upon the back or wings of each bird, by which the driver could, at pleasure, compress the wings to compel a descent or release them for flight. A similar arrangement of cords might regulate the direction of flight, by drawing the head of the bird to one side or the other.

I have attempted to give a sketch of my plan,

rections within its circle, as does the basket car in the center.

Baltimore, Aug. 30, 1865.

Transmitting Power.

MESSRS EDITORS:-I notice a mechanical question asked by T. J. Cornell, Esq., of Decatur, Ill., in the issue of last week, and answered by yourselves, which seems to me to be treated too lightly. Very many of the readers of the SCIENTIFIC AMERICAN rely upon the opinions of its editors, and take them for law and in this case might be led into an expensive error. About eight years since I was running three saws by water power; the building being small and inconvenient, I wanted to move them to another at about one hundred feet off, but hesitated on account of this very question; to wit, "Does it take more power to move a load when the power is twenty feet from the load than when it is two feet ?" A question which all practical men maintain and all scientific deny. I propounded the question to the venerable President of Union College and to its distinguished Professor of Engineering. Both of course ridiculed it, and gave the usual scientific answer, that "the loss would be but the weight of the connection," which influenced me to make the change; but to my sorrow I found this weight so great that it used up the power of the wheel, so that I could not drive one saw with sufficient speed-though the volume of water and hight of head remained the same, and the wheel undisturbed. As I could not increase either, I had to move back again, when away went the wheel with all three saws and a surplus.

Your correspondent can prove the correctness of my experience and assertion, that any given power can be used up or lost, by increasing the length of the connection between that power and load—by taking a rope (say a clothes line) one hundred yards long, and attaching to one end a weight of about one hundre 1 pounds (say a bag of grain) and at the other a man; let the man try and drag the bag, and after failing in which, let him drop the rope on the ground, and go to the bag end, and take hold at two feet, and pull in the opposite direction, letting the hundred yards of rope drag-to balance the dragging in the first instance. He will find, though he may keep his hand down on a level with the bag, that he can drag it quite readily.

It the conjecting material was perfectly pon-elas tic, the scientific theory would be in a measure correct, but as that material has not as yet been discov ered, the practical world must continue to lose power in overcoming its elasticity; hence the shorter the connection the less elasticity there is, and the more effective will be the power.

J. V. HENRY NOTT. Guilderland, N. Y., Sept. 4 1865.

[Teere is no doubt that the friction of a bag on the ground would be increased by the sagging of the rope by which it was drawn along, and power may be rapidly consumed in friction, especially where the direction is repeatedly changed. Let our correspondent try the experiment of raising a bag vertical ly by passing a rope over a pulley, and hauling alternately on ten feet of the rope and on a hundred feet, and see if n · pe ceives much difference. So in trans mitting his power, if he had had had one open belt a hundred feet long, touching nothing but its two palleys, we suspect he could have run his three saws. ED3.

THE CONGRESSIONAL REPORT ON ISHERWOOD'S MACF NERY.

[From the York World,]

In every attempt which has been made to find out the actual performance of the screw-propeller machinery which Isberwood has proportioned and thrust into nearly all our new naval vessels, he has managed to so engineer the reports and statements of the work done by his machinery that the truth has been wholly disguised. The case in point, and the one which it is now propose to analyze, are the bogus tables which Isherwood turnished the Naval Committee, who were instructed to examine into the performance of the steam machinery planned by the Steam Bureau of the Navy Department. These tables, officialy furn ishe to the committee, and published by them in their report, were received without a doubt as to their truthfulness. In order that the incorrectness of these tables may be understood, extracts are given below (copied from the Congressional Report), toge her with the same particulars of the machinery of oth r naval propeller vessels, planned before Isherwood's reign commenced, and of several British naval vessels.

NAVAL SCREW-PROPELLED VESSELS WITH ISHERWOOD'S MACHINERY. Pitch of Re olution of Speed of

	Screw.	Bergy	Vessel.
Lackawanna, Ticonde-			
roga, Saoramento, She- nindoah, Mononga-	16} to 18	ft. 70	12 knots.
hela, Akronduck, Ju wrata, Ossipee, Housa-	mean, 17	11.	
tonic Cananduano			
N psic, Shumut and	14 to 16	n. 82	12 5 knots.
Nyuck Peaubscot class (19 of	mean, 15	IU.	10 knots
of these)	mean, 12	ft. 87	10 20000

The screw propeller of the Laokawanna., etc., at the above number of revolutions, advances 70 number of turns, multiplied by 171 teet mean pitch, mul tiplied by 60 minutes in an hour, divided by 6,086 teet in a knot-12 7 100 knots per hour; thus, according to this untrue statement, the vessel is going within 7-100 of a knot as tast as the propeller itself, and not only that, but the forward part of the propeller, which is but $16\frac{1}{2}$ feet pitch, is actually being dragged through the water.

On page six, of Congressional Report, the maximum speed of these vessels is stated to be 121 knots per hour.

The Nyack's, etc., propeller, according to the revo-lutions given by asterwood, advances 12 1-100 knots per hour; the speed of the vessel he states to be 12 knots; thus she is going 38-100 knots faster than her propeller the forward part of propeller of course Û. ngting. The Fenobscot's, etc., propeller, according to revolu-

tions given by Isherwood, advances 10 7-10 knots per hour, 7-0th of a knot faster than vessel the forward part of propeller being dragged through the water. This performance is like that of the man who at-

tempted to lift himself up by standing in a tub and

tempted to lift himself up by standing in a tub and pulling on the handles. It is known that the *Nyack*, in smooth water, makes with 35 pounds of steam 78 revolutions, and goes 10 knots, which gives a slip of 13 per cent, about what it should be. It is also known that the *Penobscot* - a sample of her class even if she could make 90 revolutions, would not go 10, nor even 9½ knots per hour, under steam alone. The *Lackawanna* class will be discussed pres-entiv. alone. ently.

SEVERAL NAVAL VESSELS WITH MACHINERY OF THE

Ves el. Pitch of Propensi. Proguots. 19 ft. 77 11 (-10 mices) Dakotah 17 to 19 ft., mean 18 80 28-100 12 knots Kearsarge 19 ft. 73 11 2-10 knots Trocarde at the above Ψ.

The screw propeller of the Iroquois, at the above number of revolutions per minute, advances 14 4-10 knots per hour, which is 2 7-10 knots per hour faster than the vessel progresses.

The screw propeller of the Dacotak advances, at the above number of revolutions per minute, 14 25-100 knots per hour, which is 2 25-100 knots per hour taster than the vessel progresses.

The screw propeller of the Kearsarge advances. at he above number of revolutions per minute, 13 76-100 knots per hour, which is 2 56-100 knots per hour aster than she progresses.

SEVERAL VESSELS OF SIMILAR CLASS IN THE BRITISH NAVY. Doris-Screw-propeller, 30 feet pitch, 51 49-100 revo-lutions per minute; speed of ship, 12 4-100 knots. Fiying Fish-Pitch of propeller, 20 feet, 81 8-10 revo-lutions per minute; speed of ship, 11 17-100 knots. Ouracoa Pitch of propeller, 20 feet 1 inch, 64 revolu-tions per minute; speed of ship, 10 -100 knots. D.undless-Pitch of propeller, 16 feet 4 inches, 70 revolutions per minute; speed of ship, 10 1-100 knots. D.pris (propeller) goes 3 16-100 knots faster than ship. Figing Fish (propeller) goes 5 33-100 knots faster than ship. than ship.

Ouracoa (propeller) goes 1 97-100 knots faster than ship. Dauniless (propeller) goes 1 35-100 knots faster than

Dauntless (propeller) goes 1 35-100 knots faster than ship. REGAPITULATION OF THE SLIP OF ALL THE VESSELS. Lackavanna, etc., (Isherwood), no slip, forward por-tion of screw dragging. Nyrok, etc., (Isherwood), vessel goes 3 per cent faster than screw, forward part dragging. Penobsco, etc., (Isherwood), 7 5-10 per cent slip, for-ward part dragging. Ir quois (the usual proportion), 18 per cent slip. Daootah (usual proportion), 18 per cent slip. Kearsare (usual proportion), 18 per cent slip. Figing Fish (nglish), 32 per cent slip. Curacoa (English), 14 8-10 per cent slip. Daundess (English), 11 8-10 per cent slip. Slip. it should be remembered, is the difference

Slip, it should be remembered, is the difference between the progress of vessel and propeller. Such results, as Isherwood has thus officially

state, are obtained in the screw-propelled vessels fitted with macoinery of his proportions, are thus clearly shown to be impossible. Such results cannot be accounted for by the anomaly, which in some rare instances has been observed in screw vessels, namely, "negative slip;" the stern lines of the Lackawanna, e.c (Isherwood), and those of the Iroquois, Dacotah and Kearsarge are practically the same. It should be remarked that these revolutions of propeller and speeds of the several vessels, as given by Isherwood, are, of course, those supposed to be obtained in perfectly smooth water, the vees-ls uninflaenced by either wind or tide. This being the case any difference in the surface of the propellers, by difterent diameters, etc., cannot come to the aid of his disingenous tables, particularly as the proportion of the propeller's disk-1. e., the circle equal to its diameter-to the midship section in both the Lackawanna, Juniata etc. (Isherwood's), is nearly the same as that of the Iroquois, Dacotah and Kearsarge. This proportion in the Lackawanna is as 1 to 2 6-10; in Juniata, as 1 to 2 8-10; in Iroquois, as 1 to 2 4-10; in Kearsarge, as 1 to 2 8-10; In Dacotah, as to 2 97 100.

Unfortunately for himself, in another sense than the wickedness of the deceit itself, Isherwood, in his statement of the revolutions, speed and power developed by the vessels with his engines, has supplied data from his own figures, which prove at once the utter inefficiency of the machines he has proportioned Marine engineers throughout the world have an expression for comparing the performance of engines, hull and propeller col ectively, called the "coefficient of performance." This coefficient, as may be seen in any engineering primer, is found by multiplying the area of the midship section in square feet by the cube of the velocity in knots, and divided by the indicated

Of course the higher this coefficient the better the performance.

Performing this simple operation on the several United States vessels already mentioned, using Isherwood's statement, the following result is obtained :-

Lackawanna and Ticonderoga (Isherwood's), 613; Sacramento (Isherwood), 609; Monongaheta (Isher-wood), 614; Adirondack, Juniata, Ossipes and Housaton-ic (Isherwood), 604; Canandagua (Isherwood), 628; She-nandoah (Isherwood), 628; Iroquois, 747; Kearsarge, 771; Dacolah, 733; Oneida, 747.

Now, as the hulls of these vessels are of practically the same model, they offe: relatively, with the power which Isherwood states they exert, the same resistance in passing through the water. This being so, the comparison, as shown by their coefficients, appears to be solely between the engines, "per se," (as Isherwood would say), so it is clear that the only way to account for the inferior performance of those ressels with his machinery, is in the mal-proportion of the engines "per se."

Although this gentleman states that the power developed by his engines, in the above vessels, was 1,304 horse-power, it is plain that but a small portion of this power could have been expended in pushing the ship through the water; the rest was wasted in the triction and heated bearings, which are inseparable -at the number of revolutions he says they makein engines of such outrageous mal-proportions. Now, the Iroquois, well known as one of the fastes1 and most successful vessels in this or any other navy, according to Isherwood, exerts 813 horse-power, with boilers of the same style and almost exactly the same amount of grate and heating surface as the Lackawanna, etc., fitted with the machinery of his proportions, which he asserts exerts 1,304 horsepower. It is plain that the boilers of the *Iroquois* will boil off nearly as much water, consuming the same amount of coal as her sister's, with Isherwood's proportions, yet he makes a difference of 491 horse-power -nearly 40 per cent—in these vesse's, a result which. "cæteris paribus," is simply impossible; such a difference in the steam power of these vessels cannot exist. No doubt he has the assurance to assert, judging from his "precedents," that his Lackawanna engine gets from 30 to 40 per cent more work out of the steam than the Iroquois engine, which is fitted with a good independent cut-off.

If, according to his own tables, his sloops cannot create the power he states, what becomes of his twelve knots? By a triumph of arithmetic, his 1.304 norsepower is just about what his engines would give if they carried forty pounds pressure in the boilers, and seventy revolutions; but with this power the mean pitch of screw only advances twelve knots, and the forward part is being dragged through the water.

Isherwood himself says in one of his "papers" in the Franklin Journal:-

In the Frankin Journal:— It must be distinctly remembered that a negative slip (the vessel progressing faster than the propeller) can only happen when the vessel has a high speed, and owes a considerable portion of it to a power addi-tional to that applied to the screw—that of the sails for instance; though it has frequently been reported to exist, when the vessel was being propelled by the screw alone. In these cases, it was manifestly the result either of *i.accural* observations of distance gone and revolutions made, or of a mistake in the pitch of the screw, reckoning it less than it really was.

The only conclusion which can be arrived at is, that in order to exaggerate the performance of his own vessels, he has overstated both their power and speed, and underrated that of the others, the engines of which are built on the usual plans. For this transparent trick he should be subjected to the severest censure.

It is generally known that it was with great difficulty the engines of the Lackawanna, etc., could be made to go at all, on account of the defects in the main valves, and that these engines are so overloaded with unnecessary material, that the friction and chronic state of heat of the principal bearings entirely precludes the possibility of working off the stean; which the boilers, it in proper order should supply them.

The Wyoming, a vessel of the Iroquois class, is fitted with one of the very finest pairs of engines in the navy, of the usual proportions adopted by the most successful makers in America, France, England, Sweden and Rossia, and arranged with a good independent cut-off.

A comparison, therefore, between these engines and these proportioned by Isherwood, for the Lacka-

wanna, etc., will illustrate his professional ignorance.

The Wyoming has two cylinders, fifty inches in di ameter by thirty inches length of stroke; the Monon gahela (Laskawanna class, Isherwood's) has two forty-two inch cylinders by thirty inches length of stroke. Assuming that the former carries twentyfive pounds of steam and the latter thirty-five pounds. the strain put on the Wyoming's enginesis five thousand nine hundred and fifty-eight pounds greater than on the other, yet Isherwood has put into the Monongahela, etc., seventy-eight per cent more castiron, sixty-eight and a half per cent more wrought iron, one hundred and seven per cent more brass, and sixty per cent more weight in the reciprocating parts than the Wyoming engine, which, as before stated, is one of the most perfect in the naval service. There is no doubt (see his specifications) but that he intended these sloop engines to make a greater numder of revolutions than those of the sloops Iroquois and Wyoming, as he employed a propeller of finer pitch, but in consequence of his mal-proportions, so much power is absorbed in excessive friction when running, as he states, at 70 revolutions, developing 1,304 horse-power-587 more than the Wyominghe is not able to make as many revolutions as that vessel does with a screw of much greater pitch. Mr. Bartol, one of our first marine engineers, said, before the naval committeee, " I do think putting in en gines of excessive weight has been fatal to the naval engines." These facts are conclusive as to the professional incapacity of the chief of the Naval Steam Bureau. Perhaps Isherwood will meet these damaging statements by insisting that his tables are right, and producing, as he did once before, letters from dependent contractors and engineers, stating that his vessels, under steam alone, advanced through the water faster than their propellers were progressing. But this question is one of easy determination. Let one of these sloops, with the naval committee on board, be run from New York to West Point and back; the evidence of any intelligent person, noting the speed and number of revolutions, would be just as reliable, and perhaps more so, than any number of "expert" affidavits obtained under the circumstances which he obtains his. This trial would give much more valuable information than a trip on the Potomac with an old-fashioned American poppet valve-expansion paddle-wheel engine (the same as has been used in the merchant service for twenty five years)-a trial got up for the purpose of throw ing dust in the eyes of his superiors.

RHADAMANTHUS.

RECENT AMERICAN PATENTS.

The following are some of the most important improvements for which Letters Patent were issued trom the United States Patent Office last week: the claims may be found in the official list:-

Apparatus for Putting up Work on Knitting Machines.-This is an apparatus for setting up work on knitting machines, by the aid of which the work may be set up in a knitting machine almost instantly, without the aid of old work. By this means a great saving of time is secured upon any knitting machine to which it may be adapted, in renewing the work, when, by accident, it may have run off a machine; but its value is especially apparent in the facility it affords for knitting the heels of stockings. Isaac W. Lamb, of Rochester, N. Y., is the inventor.

Watch and Purse Safe .- The object of this invention is to protect watches, purses, and other articles of value from being stolen from one's person by pickpockets or other thieves. It consists in constructing a safe which fits within, and is sewed or riveted fast to, the pocket of a garment, and which is made in two parts that become separated in order to receive the watch or other article to be placed in it for safe keeping. C. W. Devereux, No. 180 Ninth avenue, New York, is the inventor.

Insoles for Boots and Shoes .- This invention consists in coating, in any proper manner, the inner side or surface of the sheep-skin, used for the insoles of boots and shoes, with a suitable enameling or protective composition. By this means the skin is not only prevented from wrinkling or stiffening, but it is also rendered impervious to moisture, either from the perspiration of the foot or from the penetration of | cal, or any other convenient position; and, further-

water through the leather, or other material, of which the boot or shoe is made. John K. Gittens, of Brooklyn, N. Y., is the inventor.

Opening the Veins of Oil Wells.-This invention consists in opening the veins and crevices of oil wells, by forcing the water and other liquids which are in the well into the said veins and crevices, and thereby removing the obstructions thereout, so as to permit the gases and oil to resume their flow. Isaac Relf, of Minago, N. Y., is the inventor.

Packing for Tubes of Oil and other Wells .- This invention relates to packing the tubes of oil and other wells which are to be protected from the inflowing of surface water, and of water from springs and other sources. It consists in applying a series of flat springs, arranged lengthwise, in the form of a cylinder, about a well tube, the latter being divided or made in two sections, within the points inclosed by the springs, and their ends connected by a coupling in such a way as to make a sliding joint. The ends of the springs are fixed to the different sections of the pipe, and the several springs are inclosed by a cylinder of gutta-percha or other suitable elastic material. Francis Martin, No. 52 Barrow street, New York, is the inventor.

Folding Seat for Wheel Vehicles .- This invention relates to a folding seat for wheel vehicles-such as are provided with a back and sides-and it consists in attaching the back and sides of the seat to the latter, and arranging the same in such a manner that the back and sides will automatically fold and unfold as the seat is turned up for use and turned down when not required for use. Henry A. Gilbertson is the inventor, who has assigned it to Wood Brothers. 596 Broadway, New York.

Rigged Oar or Boat Fin.—This invention relates to a means for propelling small boats-row boats, commonly so termed-and is designed as a substitute for, and an improvement upon, the common oar now used for such purposes. This propeller, which the inventor terms a rigged oar or boat fin, consists in attaching to each side of the boat, by joints, one or more blades or paddles, arranged with rods in such a manner that the operator may work said blades or paddles to propel the boat forward while sitting with his face toward the bow, and, at the same time, have perfect command over the boat, and apply his power in a direct and far more favorable manner than by the ordinary oar. Ralph Smith, of Brooklyn, N. Y., is the inventor.

Automatic Press.-This invention relates to a press designed for striking up or swaging articles into various forms, and consists in the employment of a feed wheel in connection with a driving wheel, a bolster plate, a slide and a cam, all arranged in such a manner as to admit of the work being performed automatically and expeditiously. Peter Hayden, of Pittsburgh, Pa, is the inventor.

Let-off Motion for Looms .- This invention consists in making the reed, or that part of the batten which comes in contact with the woven fabric in beating up, yielding, and combining it by means of levers, pawl and ratchet wheel, with the yarn beam, in such a manner that, when the batten moves forward, and its yielding portion comes in contact with the woven labric, in beating up, the pawl is drawn back more or less, according to the force which said yielding part of the batten has to overcome in beating up, and when the batten falls back the yarn beam is turned in proportion to the motion previously given to the pawl, and, consequently, the let-off motion is regulated by the force of the blows exerted by the batten in beating up, and the texture of the fabric paoduced is of uniform density throughout. Samuel Estes, of Newburyport, Mass., is the inventor.

Steam Boiler.-This invention consists in placing the furnace or fire-place of a steam boiler at or near the top of the same, in such a manner as to have there the highest heat, causing, at the same time, the hot gases to descend toward the bottom of the boiler, either in a zig-zag direction or otherwise. By these means different degrees of heat are produced in the water, the highest degrees being always on the top, and the lowest at the bottom of the boiler, and, consequently, no circulation of the water will take place, as in ordinary boilers, whether the water is made to pass through the tubes or outside of them, and whether those tubes are placed in a horizontal, verti-

more, the heated gases being brought in contact with water of gradually decreasing temperature will be deprived of all their heat, or nearly so, before they are allowed to escape through the chimney. R. Rafael, of the Delamater Works. New York City, is the inventor.

Fresh-water Apparatus.-This invention relates to an improvement in that class of apparatus known as "Lighthall's Fresh-water Apparatus," its object being to condense a sufficient quantity of steam to obtain water for injection which is free from all air and other impurities. In Lighthall's apparatus the exhaust steam from the cylinder passes into a box which is filled with a large number of pipes terminating in chambers which communicate with an unlimited supply of cold water. If used on board a vessel, said chambers communicate with the open sea. By coming in contact with the cold surface of these pipes, the steam is condensed, and a sufficient quantity of pure water, free from air, is obtained for the injection. This water, however, is not cooled down to the desired degree of temperature unless the apparatus is made very long and expensive. The improvement which forms the subject matter of this present invention consists in passing the pipe, which serves to draw the injection water from the condensing chamber through the chamber or chambers at one or both ends of the condensing chamber, either in a direct or in a serpentine line or coil, in such a manner that the injection water, while passing through said chamber or chambers filled with cold water, is cooled down several degrees without increasing the size or capacity of the condensing chamber or without materially increasing the cost of the apparatus. Thomas Callan, of Philadelphia, Pa., is the inventor. Cornet.---This invention involves, or rather creates,

an entire change in the construction and shape of the cornet. It involves also a different manner of holding the instrument in playing, and the operator has great facility in sustaining it, in operating the keys, and in relieving the instrument of water. The invention will be understood by an expert from the claims alone, without an elaborate explanation. Louis Schreiber, of New York city, is the inventor.

Production of Steel by Means of Gases. M. Aristide Berard brought before the Academy of Sciences, at its sitting on June 26th, his method of forming steel by means of gases. It consists in alternately ox dizing and reducing cast iron in a furnace suited to the purpose. The oxidation is produced on one portion of the cast iron, by the introduction of atmospheric air, and the reduction on another by a mixture of hydrogen and carbonic oxide, previously freed from sulphur. After twelve or fifteen minutes the processes are reversed, the portion subjected to oxidation being submitted to reduction, and rice versa. Any oxygen evolved is absorbed by burning coke placed in a suitable position. When this alternate act on is found by trial to have been continued long enough the operation stops, decarbonization being the terminating process. During oxidation the bases of the metals proper and of the earth are oxidated; the sulphur, phosphorus, etc., form acids, and escape. During reduction, the iron is brought to the metallic state, and the earths separate as scoria, any remaining sulphur, phosphorus, etc., being eliminated as acids, and some carbon is restored to the iron. A high temperature is produced during oxidation, a low during reduction. Ten or twelve tuns are manipulated at each operation in the establishment which has been formed by the inventor; and the steel produced is said to have all the properties of the ordinary kind. -Trade Circular.

CATERPILLARS FOR WELDING IRON.-The Pittsburgh Chronicle says:-" Workers in iron, when they wish to weld a joint, use borax as a flux. An intelligent gentleman of this city, who is curious in facts of natural history, says that on one occasion a blacksmith near his residence having no borax, a man hanging round the shop told him he could get a substitute, and brought him a number of caterpillars, which, being applied to the heated iron, made as strong and firm an adhesion of the metal as the borax."

[Workers in iron who understand their business can make "a strong adhesion" of iron without either caterpillars or borax.--Eps.

Improved Self-regulating Faucet.

This engraving represents an attachment to a faucet for regulating the flow of liquid through the same, so that the fluid can be drawn off, and the faucet closed properly to prevent leakage. This is useful where inflammable liquids have to be drawn, such as naphtha. No light can be carried near this liquid, as it explodes instantly if brought in proximity to a lamp. The attachment consists of a collar, A, provided with a screw, B, and a pin, C, let into the plug of the faucet. The collar is fast on the shell, being secured thereto by the bolt, E, and the screw, B, can be run in or out, so as to allow the opening to be varied at will, as shown in the engraving. For gas fixtures this arrangement is very desirable, as mon for a mechanic or other person to strike from

For hotels and boarding-houses the machine will effect a saving of labor. It was patented through the Scientific American Patent Agency Aug. 16, 1864, by G. B. Price; for further information address patentee at Watervliet, N. Y.

SMITH'S RIVET.

some and substantial head, as compared with the

bad jobs which frequently disfigure all kinds of arti-

The improvement is applicable to all kinds and

sizes of rivets; the countersink can be made of any

required depth, and, in the opinion of experts, with

very slight alteration in the common rivet machine,

be made as cheaply and quick as common rivets are

This invention was patented Feb. 21, 1865, by John

W. Smith; for further information address him at

Pothooks.

farmer's son, rode to London on his pony (his sole

property) to seek his fortune. He began by sweep-

ing out the warehouse of an ironmonger, who was of

a discriminating mind, and saw that young Crawshay

had good stuff in him. The ironmonger had been

speculating successfully in sending out iron pots to

America, and his astute apprentice observed that if the Americans used so many pots they must want

hooks to hang them on. Whereupon his master not

only took the hint, but kindly determined that Craw-

shay should send them out, and that he would lend

son moved rapidly upward, being first taken into

partnership by his master, and ultimately becoming

HITCHCOCK'S ROLLER QUARTZ MILL.

an iron king in South Wales .- Once a Week.

In the last century, the original Crawshay, then a

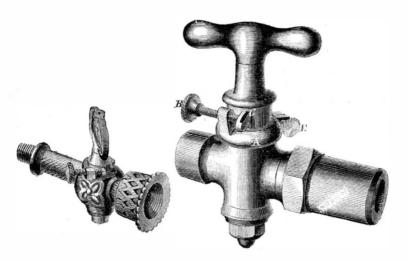
No. 152 Washington street, Boston, Mass.

cles on which rivets are used.

now made.

In riveting with the common solid-end rivet, it is

a common experience, even with the greatest care, to have the rivet "cant" over and spring the whole job out of shape. It is also com-




PERCIVAL'S SELF-REGULATING FAUCET

the amount of light can be adjusted to a nicety outer cedg will easily turn over so as to form a handthereby; a full head of gas can only be turned on by setting the screw at a certain point. As this is not likely to be tampered with, hotels or boarding-house keepers can secure themselves against extravagance in this respect. This arrangement is also applicable to gas stoves, where a fixed heat is desired.


It was patented through the Scientific American Patent Agency on July 25, 1865, by Dr. George G. Percival; for further information address him at Waterville, Maine.

PRICE'S PEA SHELLER.

This machine is intended to 'perform a tedious operation now done by hand-that is, to shell beans and peas. The details of this machine are simple enough, being merely a pair of rollers, A, covered with india-rubber, similar to those used in wringing machines, and mounted in a wooden frame, B, in the same general way. These rollers are connected by geating with a shaft and crank, so that when the




same is turned the rollers will revolve also. In the bottom of the compartment, C, in which the rollers work, there are holes, D. These holes let the peas and beans fall into the drawer, E, below. By turning the rollers, the pods are drawn in, and the compression causes them to burst open and deliver the peas on the other side in good order. Where large quantities of the vegetables in question are to be shelled, the inventor provides an endless apron, not shown-one on each side-so that the peas are carried into the rollers regularly, and the pods thrown out on the other side



before he can form a proper head, or clinch, on a rivet, even under the most favorable circumstances; and also when riveting on leather or other soft material, to have the rivet "dance round" so as to render it almost impossible to form a head at all. All these difficulties are entirely obviated by this improvement, which consists in countersinking the end of a rivet, as shown, so that when this rivet is struck with a stunt punch, or set or squeezed with an eyelet nipper or other suitable stool. the

dle of the rollers become worn by use, as shown by the dotted lines, then one or both of the rollers are taken off of their respective shafts and reversedthe out end or largest diameter of each section is placed in the middle, while the smallest diameters are at the outer ends. Each cylinder now presents a convex surface, and they will first touch in the middle, where nearly all the grinding must be done. By this arrangement they may be reversed indefinitely, and made to last any length of time.

Other parts of the machine are too well known to need description, except in a few minor points, as making the roller. B. about one-half the diameter of A; and making the driving pulley twice the diameter of the roller, B, using a very heavy belt with fly-



wheel and no gearing. But those machines with no gearing are not intended to be used as breakers except for desulphurized ores, or for hard quartz, after it has been passed through a breaker. To make this machine a breaker, would require gearing.

The patent having been allowed, further information may be had by addressing A. Hitchcock, Nos. 4 and 6 Pine street, New York.


CUTTER'S SHUTTLE.

The bobbins in sewing machines are liable to various contingencies, whereby their efficacy is impaired -such as getting out of the centers, wearing of the journals, battering of the same, and displacement of one end of the bobbin, so that the head wears against the end of the recess in which it works. It has been customary to make shuttles with one bearing solid and the other to spring, also with both bearings solid: these methods are objectionable and give great trouble, it is asserted, to keep the bobbins in repair. It is claimed for this shuttle that by making both of the bearings to yield or spring, all the objections noted are obviated, and that some advantages are secured. As for instance, a longer bobbin can be inserted, because both bearings spring apart; the bobbin cannot fall out of the centers unless both bearings yield in opposite directions, which is not likely to occur; the tension is more uniform, and it is easier to put the bobbin in place or remove ic. The small figure represents one of the bearings removed.

The inventor has also patented an improvement in the shuttle drivers of sewing machines, whereby they are made to yield slightly, so that if the sewing ma-

It is asserted by those familiar with the subject. that after many years of experiments and experience in grinding ores for procuring the precious metals. there has never been a machine produced that equals the Cornish rollers for speed and capacity of work. But there is an objection to them on account of their wearing out rapidly; that is, when two plain cylin ders are used in reducing ores to the condition of coarse sand, the middle of the cylinders are worn concave on their surfaces, which prevents them from being set up to grind to the required fineness.

By a very simple device in the present machine this difficulty is entirely overcome, as may be seen by referring to the engraving. A and B are two rollers, divided transeversely through the middle into two sections. as shown by the lines, C C When the mid-



chine is run rapidly the percussion will not be so great on the shuttle or the driver, and the parts will consequently last much longer without repair.

These inventions were patented through the Scientific American Patent Agency, on Aug. 1, 1865, by Volney Cutter, of Cincinnati, Ohio; address him at No. 270 Central street, that city, for further information.

198

тне Scientific American.

MUNN & COMPANY, Editors & Proprietors.

PUBLISHED WEEKLY AT NO. 37 PARK ROW (PARK BUILDING), NEW YORK.

O. D. MUNN, S. H. WALES, A. E. BEACH

VOL. XIII. NO. 13... | NEW SERIES.]... Twentieth Year NEW YORK, SATURDAY, SEPTEMBER 23, 1865.

Any Messrs. Sampson Low, Son & Co., Booksellers, 47 Ludgate London, England, are the Agents to receive European subscription for advertisements for the SCIENTIFIC AMERICAN. Orders sen them will be promptly attended to. Nor" "The American News Company," Agents, 121 Nassau stree New York.

Contents :

Daven, w Mine vt Zi it

(Illustrations are indicated by an asterisk.) . 198 . 198 . 198 . 198 . 198

INEXPLICABLE BOILER EXPLOSIONS.

We have before us an exchange which gives an account of a boiler explosion, and ends, as usual, with this remark: "Everything was in good order about this boiler and it was considered one of the strongest in the place." To this the impertinent skeptic might reply, how could it be in good order when it burst ! And if this was the strongest, how is it that the weak ones are still in existence?

It would be curious to know how many boilers in use at the present day are inspected. Inspected, not smelled of, superficially criticised, or jocularly allowed to be "a pretty good boiler." How many inspectors are there who take off their coats, roll up their sleeves and go in where they can get in, crawl where they cannot stand, and lie down, doubled up, where they cannot crawl, in order to see what the actual state of things is-the real condition of the boiler? We venture to say there are but few boilers thoroughly inspected in this country, and the frequent recurrence of disaster shows that stringent examination is necessary. It is almost useless to look at a boiler after an explosion to see the cause; it ought to have been examined and predicted before, and the proprietor whose works are destroyed is himself to blame for the disaster which, in most cases, he might have prevented by care.

In England they have an association of sensible men who examine boilers and insure them against explosion for a small premium, and the system has been found to work admirably. At last accounts neither president nor subordinate had run away with the funds. We have no such system in this country, but we might have, with a little organization and energy; good results would be sure to follow.

We should thus, doubtless, be spared the pain of reading such an avowal as a police inspector of boilers made recently. "I examine the engines and give them certificates," quoth he, "but I am not a practical engineer myself."

On board ship the chief engineer is the inspector, and that he does his duty as a representative of his class is to be inferred from the rarity of accidents at sea from the explosion of boilers. Every explosion so caused-that is, by neglect of inspecting the boiler-c n be counted on the fingers. With the commonest prudence most of the boiler explosions might be prevented.

MISS FANNY R. PURVES, of Philadelphia, proposes, as an improvement in school desks, the setting of a ton of the desk.

GREAT IMPROVEMENTAIN SUGAR MAKING.

The two properties which most broadly distinguish grape sugar from cane sugar are the inferior sweetness of grape sugar and its disposition to absorb moisture. Cane sugar is very easily converted into grape sugar, but it is not known that the reversed process has ever taken place. When juice is expressed from the sugar cane its sugar always contains two per cent or more of grape sugar-the proportion being greater if the growing canes have been bruised or wounded. In the process of evaporation the proportion is generally increased to at least 15 per cent, and every pound of grape sugar prevents the separation of a pound of cane sugar, thus causing the loss

of 30 per cent. This goes mostly into the molasses. The proportion of cane sugar converted into grape in the evaporation depends mainly on the length of the process, hence the great economy of rapid evaporation.

Grape sugar may be boiled down dry, but if exposed to the air it gradually absorbs moisture, and becomes clammy or sticky. This property of maple sugar is mainly due to the large proportion of grape sugar which it contains—this having been formed in the process of evaporation. In India and in the interior of Cuba there is a similar article of sugar made from cane-the whole mass having been boiled down to dryness instead of separating the cane sugar by granulation in the usual way. The principal difficulty with the sorghum in this country is the large proportion converted into grape sugar in the process of evaporation.

We are informed by a very intelligent sugar manufacturer from Cuba, that an improvement has recently been introduced by which the formation of grape sugar in the process of boiling is almost wholly prevented; it is simply the introduction of superphosphate of lime into the cane juice before boiling. If this is as effectual as is represented, it must be of incalculable value, not only to the sugar growers of Cuba and Louisiana, but also to the refiners of this city, and to the growers of sorghum and the manufacturers of maple sugar. The author of the improvement is Mr. Reed, an Englishman.

The several kinds of sugar are composed of carbon and water, or rather of carbon and the elements of water-hydrogen and oxygen-united in the same proportion as that in which they combine to form water. The authorities differ somewhat in regard to the composition, but the following table is from Muspratt. probably taken from the most recent determinations.

Name.	Composition.
Cane sugar, or sucrose	$\dots C_{12}H_{11}O_{11}$
Fruit sugar, or fructose	$\dots C_{12}H_{12}O_{12}$
Starch sugar, or glucose	$\dots C_{12}H_{14}O_{14}$
Milk sugar, or lactose	$\dots C_{12}H_{12}O_{12}$
Manna sugar, or mellitose	$\dots C_{12}H_{14}O_{14}$

POWER REQUIRED TO DRIVE MACHINES.

One of our correspondents writes us:--"I should like to get a table giving the number of horse-power required for the different sizes of circular saws," and we have no doubt that many others who are about to start machinery would like to know what sized engines it is necessary to provide to drive their machines. For the benefit of these persons we should like to collect a large number of facts in reference to the power employed in driving different kinds of machinery, and if any manufacturer, superintendent or engineer will send us a statement of the facts in his own case, we will, if approved, publish it, thus making our paper the medium for collecting and disseminating a great mass of knowledge in regard to this important matter.

Where an engine is employed we should like the diameter and stroke of the piston, the point of cutoff, and the average pressure carried; the dimensions of the boiler would also be interesting; then a state ment of the machinery driven. Where machinery is driven by water power it would be of no interest to learn anything in relation to it unless enough can be known to enable the horse-power to be computed. This would require the hight of the fall, and the quantity of water, either in pounds or cubic feet, passing through the buckets in a minute. Where this can be furnished, then a full description of the elate in the lid or cover of the desk, flush with the machinery in motion would be acceptable. We sug-

interest to forward us a statement of these facts in relation to their establishments, while they will, at the same time, be disseminating very valuable information.

CHANGING ALCOHOL INTO VINEGAR.

By fermentation sugar is changed into alcohol, and alcohol into vinegar. An atom of grape sugar is composed of 12 atoms of carbon, 12 of hydrogen and 12 of oxygen, $C_{12} H_{12} O_{12},$ and by the vinous fermentation it is converted into 4 atoms of carbonic acid, CO2, and two atoms of alcohol, $C_4 \mathbf{H}_6 O_2$.

4 atoms of carbonic acid.....C.

2 atoms of alcohol	H ₁₂ O ₄	

1 atom of sugar $\dots C_{12}H_{12}O_{12}$ Then, by the acetous fermentation, alcohol absorbs oxygen from the air and is converted into acetic acid and water-1 atom of alcohol absorbing 4 of oxygen, and forming 1 atom of acetic acid and 3 of water. $C_4H_6O_2+O_4=C_4H_3O_3+3HO.$

It has long been known that the vinous fermentation is caused by yeast—a low order of vegetable the invidual being too minute to be seen by the naked eye, and it has been suspected that the acetous fermentation was caused by the action of a similar organism. The well-known French chemist. M. Pasteur, has been making some researches, which are said to settle the question. In a paper, published in the Annales de l' Ecole Normale, he says :-

"Acetic fermentation is always produced by the exclusive influence of an organism- the mycoderma aceti-one of the most simple vegetables, consisting essentially of frames of articulations slightly compressed toward the middle, measuring about $\frac{1}{5000}$ th part of a millimeter in diameter, and double that in length. However much charged with albuminoid matter, no alcoholic liquid has ever been known to give the appearance of acetification without the presence of this mycoderm. On the contrary, if a trace of the mycoderm is spread on the surface of an albuminoid liquid, alcoholic or slightly acid, it is immediately seen to develop, extend like a vail over the surface, and, by a correlative action, the atmospheric oxygen in contact with the liquid disappears and the alcohol acetifies. It is not essential for the liquid to contain albuminoid matters; provided the mycoderm finds there, besides the alcohol, a small quantity of alkaline and earthy phosphates, it will live and its action be the same as before; and this identity proves that the albuminoids which have been employed were merely nourishment for the ferment, and not the ferment itself.

"If, in the actual process of vinegar making, acetification takes place without the previous spreading of the mycoderm, it must have been without the knowledge of the experimenter; it is this organism which forms the gelatinous mass which was formerly, with a vague idea of the truth, called mother of vinegar; it is this which, by spreading over large surfaces of the beechwood chips used in the German process, produces acetification. By pouring an alcoholic liquid on these chips, well washed and scoured, and thus deprived of the ferment, no trace of vinegar is obtained; but, the circumstances being favorable, acetification is produced by depositing a little of the mycoderm on the surface of the chips, where it rapidly develops.

"While alcohol is present the small vegetable produces acetic acid; but what happens if the alcohol is wanting? M. Pasteur shows that the vegetable can in this case bring its burning action to bear on the acetic acid itself, and reduce it to the state of water and carbonic acid. This effect seems to be produced only when no alcohol is present, when there is alcohol the combustion is effected by the preference on it.

"Such is the action of the mycoderm under the ordinary conditions; but it sometimes alters, and, having no longer the same appearance or the same consistence, its action is different. It is then incapable of effecting the combustion of the alcohol to the acetic stage, and gives intermediary products with a suffocating odor, and causing the eyes to water, and which have already been obtained in the oxidation of alcohol and ether by platinum black. This black, under other conditions, will give acetic acid. and here between platinum black and mycodergest that many manufacturers may find it to their ma veni there is a resemblance of effects from which

0.

it would be unsafe to infer a resemblance of causes. The only inference to be drawn is that both are means of transporting the oxygen of the air on to certain combustible matters.

"For the production of acetification it is necessary that the mycoderm should be at the surface of the liquid; the process is arrested by submersion, and only recommences on the formation of a fresh film on the surface.

"The absorption of oxygen by this film is complete, and not a trace of this gas enters the liquid through it. When there is, as in Orleans' vinegar, a quantity of small eels—animalculi needing air to support like—a curious contest takes place between them and the mycoderm, the latter t ending to engross the whole of the surface, while the former combine all their efforts to submerge it and expose the liquid in which they live to free contact with the air.

"The complete study of the manner in which this ferment acts and of the last interesting particulars will, perhaps, cause some progress to be made in the industrial preparation of vinegar; but the study of possible improvements must be left to the manufacturers."

THE OPENING OF THE FAIR.

Now is the harvest of the year, and now does the farmer gather in the crop he has so long toiled over. The fields give up their bounty; the orchards droop with their luscious loads; from the vines the clusters hang purpling in the sun. Why then should not the mechanic, who toils with a different steel from the farmer, reap his reward also, and in the fall of the year make harvest time of the fruits of his ingenuity? Let us all have our time of rejoicing together, and, by friendly competition, endeavor to work to mutual advantage and interest.

No reflective person can enter the Fair of the American Institute, which opened on Tuesday last, without feeling, in some degree, the immense interests and the importance of them gathered there. The machines, products and materials shown comprise but a small part of our immense resources, for in all payts of the country-North, South, East and West-the same scenes are being enacted, and each district has something novel which the others have nct. Yet from this exhibition we can realize in a degree the importance, extent, and versatile character of the inventions annually made public. To classify them would be impossible. There are in the Fair machines for so many different objects; fabrics of so many different materials-combined and distinct, raw and finished: works of art so beautiful. and specimens of ingenuity to be met with so frequently, that the behalder is compelled to give each its due share of attention. The consequence is, that a long time can be usefully spent in examining the attractions, and not one, but several, visits made profitable.

The large armory of the Seventh Regiment, on Fourteenth street, near Sixth avenue, has been fitted up by the American Institute for the exhibition this year, and it is an excellent building for the purpose the view in the main room being uninterrupted by massive columns, while the general character of the building renders all parts easy of access.

On entering the room the visitor beholds a large square apartment full of machines in active operation. In the character of a visitor we wandered down the aisles formed by the various tools, and noted what was to be seen. It is not our intention to give an exhaustive account of the contents of the building, but to simply note such things as seemed to us novel and of a useful character. We naturally went to the machines and among the tools we saw.

JAMES STEWART & SON'S LATHES.

These tools have won a great reputation for the makers by reason of the excellency of the workmanship on them. They are intended to be run by the foot, but are adapted to power as well. They are made of the best materials, well finished, with or without back gears and slide rest, and set on a neat work-bench with a chest-of-drawers for tools, etc. They are superior lathes in all respects, and will last "forever" with care.

We noticed, a little further along, "Pomeroy's in the same sized wheel and draught of water, shall of new macadamization. One of the passers-by, we have a first of the passers of the pas

the purpose. It was illustrated on page 17, Vol. X., of the SCIENTIFIC AMERICAN. The controlling agent in the governor consists of two circular metallic disks at the extremity of two horizontal arms. These arms are attached to a spindle and have two steel rollers near the center, set so as to run on inclined planes formed on the column which supports the governor. When the disks are revolved with rapidity, they run up on the inclined plane, with any change in the original speed, and close the throttle valve—opening it as they dercend again by gravity. Numerous testimonials from parties using them show the estimation they are held in. J. H. Pomeroy & Co., Syracuse, N. Y., are the manufacturers.

TUBE EXPANDERS.

Messrs. Thos. Prosser & Sons, of this city, exhibit some of their well-known tube expanders, for expanding the flues of tubular boilers. These articles have been in use for many years, and are indispensable. These gentlemen also exhibit wire brushes, and a general assortment of implements useful to engineers.

SNOW'S GOVERNOR.

This governor is on exhibition at the Fair, and the proprietors show many certificates of its utility. It is in appearance an ordinary two-ball governor, with the exception that the arms are very short; it is without the central spindle and diagonal arms common to the old kinds, and connects directly to the ubrottle. A large-sized governor, for marine engines, is shown; it consists of a flat bar with balls on the end, set at an angle in a shaft running horizontally. When set in motion the centrifugal action tends constantly to throw the bar at right angles with the shaft, and this action is taken advantage of to control the engine. G. W. Lascell, of 437 Broadway, is the exhibitor.

TWIST DRILLS.

The Manhattan Fire-arms Company, of Newark, N. J., exhibit a beautiful case of their too's. These drills, as is well known by our mechanics, are made in a machine specially constructed for the purpose, and are of uniform size and quality. They do beautiful work, and no shop should be without them.

SODA FOUNTAINS.

Mr. William Gee exhibits a set of his soda fountains in working order. By recent improvements in such apparatus, Mr. Gee fornishes a very different article from that commonly offered. Thirsty persons may have noticed that the rush and sparkle of soda water is soon lost generally, and the mighty "fiz" with which it issues, turns to a vapid "fizzle" at the close, long before the bottom of the glass is seen. Mr. Gee's soda water is quite another thing. It issues as placidly from the fountain as a jet from a pump, but the sparkle and effervescence of the gas escaping is mighty, and the beverage is pungent to the last. We never before tasted soda of such excellence.

ROOT'S STEAM ENGINE.

The machinery was not in operation at the time of our visit, but will be before this article is published. Root's engine, which was at the Sanitary Fair last year, is to be seen this year, and of all the compact engines, this is the thing. In the space of about 18 cubic inches a machine, capable of giving out 15 horse-power, is placed; and that they give great satisfaction is shown by the number sold. Some of these engines are in Government cutters. Manufactured by the Root Steam Engine Co., New York.

THE NAVAL ENGINE CONTEST.

The trial of the two vessels-the Winooski for the Navy Department, and the Algonquin for Mr. E. N. Dickerson-has not yet begun in earnest. There have been some preliminary experiments, but what the result is we are unable to state. At the time of our visit, however, on the 15th inst., the Winooski was turning her wheels with great ease and rapidity, while the Algonquin's engine was stopped, and had been for some time. Boiler-makers were at work on board, and some engineers were examining the piston, but the cause of this delay and repairing was not given, as the engineer interrogated, prudently knew nothing about what was going on. On visiting the naval vessel we were informed that the 96-hour trial would come off next week, possibly Tuesday. The conditions are, that each vessel, havin the same sized wheel and draught of water, shall receive 1,600 pounds of coal per hour, and make

gine that can make this speed with the least fuel will be the victor. This point being decided, the vessels will proceed to Sand's Point, and run from thence three times around Fisher's Island, a distance of about 750 miles; then the contest will be ended and the result made public. We shall publish the facts and figures of the trial when the same is concluded.

A SENSIBLE GOVERNOR.

Brown University, at Providence, R. I., enjoys the honor of having commenced, under the direction of its former able President, Dr. Wayland, that great reform in education which is spreading through all our colleges—the establishment of a scientific department in addition to the regular classical course. The sound practical sense evinced by this reform seems to be broadly diffused among the people of that State. At the commencemant of Brown University, on the 6th inst., Lieutenant-Governor Duncan C. Pell, spoke as follows:—

"I thank you, Mr. President, for your courteous introduction; and if any thing could console me for the absence of the Governor it would be your kindness. The State, so far as I have served it, has prosperd finely. Governor Smith takes charge of the Providence Plantations, and I take charge of the State of Rhode Island. From the day I was inaugurated to the present, I have not heard the slighest complaint. I consider it to be a great honor to be the Lieutenant-Governor of the State of Rhode Island. But I felt it to be a greater honor to be President of the Board of Education of the City of Newport-an office I held for some time. During that period I had an opportunity of ascertaining the character of the literature read at the firesides of many different classes of our citizens; and I tell you that I never have been more amazed than in witnessing the sound nature of the reading matter I have found in the houses of comparatively humble people. I sometimes, when the great cares of State will permit, go a fishing; and I have put up at the houses of plain farmers, where I have found complete sets of the SCIENTIFIC AMERICAN, and the owners have mastered me on every article contained in it."

NEW BOOKS AND PUBLICATIONS.

SECOND EDITION OF GESNER'S COAL OILS.—Messrs. Balliere Brothers, No. 520 Broadway, New York, have published a second edition of Dr. Abraham Gesner's treatise on coal, petroleum and other distilled oils. As the death of Dr. Gesner has occurred since the publication of the first edition, this second edition is prepared by his son, George W. Gesner, consulting chemist and engineer. It is a book of 181 pages, containing a bistory of petroleum and distilled oils, with the modes of refining, and a summary of the principal patents relating to the manufacture of aniline dyes, all illustrated by wood cuts of the apparatus employed.

POETICAL TRIBUTES TO THE MEMORY OF LINCOLN. —This is a compilation in one elegant volume, by J. V. Plott, of many beautiful poems, by different authors, upon the occasion of the death of the immortal Lincoln. The work contains poems by Bryant, Bickerstaff, Alice Carey, Duganne, Gurley, Holmes, Stoddard, Mrs. Stebbins, Tuckerman, Willis, and a host of excellent writers. The book should have a place in every library. J. B. Lippincott & Co. publishers.

Trial of the New Jersey Flying Machine. We are informed that the flying machine which has been in process of construction in Jersey City, and which has been incorrectly called the Government flying machine, as the Government had nothing to do with it, has been completed and tried. It of course failed as every body of any judgment knew that it would. They could not get it off the ground.

A wagon which was passing through the Rue de Rivoli, Paris, one day last month, was seen to be suddenly enveloped in ghastly blue flames. It was loaded with phosphorus, which had caugot fire from the friction occasioned by jolting over a rough piece of new macadamization. One of the passers-by, who hastened to render assistance, was himself covered with the half-melted substance and severely burned.



IJSUED FROM THE UNITED STATES PATENT-OFFICE FOR THE WEEK ENDING SEPTEMBER 12, 1865. orted Officially for the Scientific An

so Pamphlets containing the Patent Laws and full particulars of the mode of applying for Letters Patent specifying size of model required and much other in formation useful to inventors, may be had gratis by addressing MUNN & CO., Publishers of the SCIENTIFIC AMERICAN, New York.

49,845.—Cultivator.—J. A. Bardel, Freeport, Ill.: First, I claim the plow beams, F F. attached to the front part of the frame C, by universal joints, a, in combination with the later-ally swinging extension bar, D, and levers, H H', all arranged to op erate substantially as and for the purpose herein set jorth. Second, The treadles, I I. in combination with the plow beams and extension bar, D, as and for the purpose specified.

49,846. --Button. --E. T. Barnum, Waterbury, Conn : I claim a button attached within the cloth or garment by means of a stem and cross-piece, the latter entering a slot in a disk and resting in a groove transverse thereto, all substantially as shown and desc. ibed.

[This invention consists of an improved article of manufacture, to wit: a button, which is attached to a garment by means of s washer.]

49.847.-Steam Generator.-J. D. Beers, Philadelphia

First, I claim the combination of the tubes a, with the plate, b the stays d, and the shell of the boiler, A, as described and se Second, I claim the combination of the heating surface, N, with H F and A. as described and set forth.

49,848.—Gun Wiper.—Hiram Herdan, New York City.: claim, as a new article of manufacture, the expanding gur wiper constructed with elastic leaves grooved upon their exterior surfaces, as herein specified.

surfaces, as herein specified. 49,849.—Invalid Chair.—T. J. Blackburn and E. P. Ter-rel, Spring Hills, Ohio: First. We claim the arms, b, extending from the rock shaft, a, serving as udjustable races and stops, in combination with the back, D, arranged to operate substantially as herein s. own and described, second, Pivoling the b.ck. D, to the iram: at a point near the center on its length, so as to bring its lower part in the path of the arms, b, substantially as herein s, extension seat, in combina-tion with the rod, e, and back, D, arranged to operate substantially as herein shown and described. [This invention consists in pivoting the back to the formula

[This invention consists in pivoting the back to the frame in such

manner that the person using the chair may regulate its inclination t a position for sitting or reclunlog by means of suitable arms at tached to a rock-shaft, which arms bear against the lower portion of the back, and are operated by a hand lever easily reached by the occupant of the chair; and it also consists in arranging a slide board on the front part of the chair, connected to the back by a roo in such manner that it may be slid out or drawn in according to the inclination of the back.

49,851.--Evaporator.-John Bogue, Auburn, Wis.:

Hypothetic and a strangement of the holiow float. F, plug, f tabes, D and F, reservoir, C and pan, A, substantially as described second, I claim constructing the flot with a ventage tube, P, on an equivalent aperture, for the purpose explained. 49,852.-Floor Clamp.-John L. Bryant, Logansport

Ind.: I claim, First, The described arrangement of the jaws or turgs, F F, inclined plane or planes, H H, or their equivalent, to form a clutch, for the purpose described Second, I claim the application of the lever, A, ratchet, B B, plinon, E, and pawl, C, in combination with the clutch, for the pur-pose set forth in the specification. Ind.

49,853. -- Piston Packing. -- William Buchanan, New York

49,555.--FISCON PACKING. — WITHIAM DUCHALAM, New YOFK City: First, i claim, in combina ion with a piston. Al A2, the single bulk rings, B, formed separate i on the epider of the piston, and having the three ringes, b bl b2, with suitable packing in the spaces be tween the ringes, substantially as and for the purpose herein get forther d. Iclaim a tongue D. adapted to defend the i int i

ond, I claim a tongue-piece, D, adapted to defend the j int in acking rung, O against the passage of steam both longitudinally adally, substanually in the manner and for the purpose herein the

Thrul, I laim the surfaces, c^{i} c^{i} on the tongue-piece. D, in combination with the surfaces, c^{i} c^{i} , in the packing ring, C^{i} , arrange bination with the surfaces, c^{i} c^{i} , in the packing ring, C^{i} , arrange S^{i} forth. Fourth, I claim the groove, b^{i} , under the tongue-piece bare set forth. Fourth, I claim the groove, b^{i} , under the to tongue-blee b^{i} , and adapted to insure the aumission of the fluid, substantially as and for the purpose specimed.

ior tue purpose specified.
49,851, -Fastening for Shoes.—Carl Burchardt, New York City:
First, 1 clain the slide, M, way, L, and surface. K, arranged close to the line of the cord, I, or its equivalent to be retained substantially as and for the purpose herein set forth.
Second, The heads J, or equivalent eyes, cord, I, and retaining clasp, M, arranged relatively to each other and to an article of clothing, substantially in the manner and for the purpose herein set forth.

49,855.--Condenser.-Thomas Callan, Philadelphia, Pa. 1 claim passing the pipe, d, through which the condensed water i drawn off from the chamber, A, through one or both cold-wate chambers, B B, substantially as and for the purpose sever forth.

chambers, B.B., substantially as and for the purpose set forth. 49,856. --- Corn Cultivator. -- Jasper Chapman, Linn Co. Iowa: First, I claim the double bars, d, constructed and operating as and for the purpose set forth second The combination of the lever, L, the plate, k, and the beams, h h, in the manner and for the purpose herein specified.

Weams, in in the manner and for the purpose nerein specified. 49,857. Sounder Magnet.—J. J. Clark and Henry Split-dorf, New York City: We claim the rod, C, or its equivalent, in combination with the anvil, D, arranged in the manner and for the purposes as hereinbe-fore specified.

49,858. -Valve for Steam Engines. -- Thomas Clark Cohoes, N. Y.: I claim the valves, c c* c' c', fitted into suitable seats in the bottom

or ends of the valve chest, in combination with the partition, a, and with a rocking lever, $k \mid m$, constructed and arranged substantially as and for the purpose set forth.

This invention consists in a valve chest which is divided by a Institution into two sources of the first owners, each of which con-tains two ports and two valves, the ports in the first compartmen forming the steam ports, and those in the other compartment forming the scham ports, and those in the other comparison of the comparison of the schaust ports, in combination with three armed levers, one in each compartment, and connected to the valves by springs or other yielding connections, and to each other by a rocking lever in such a manner thatby imparting to said lever a rocking motion the steam is alternat ly admitted from one and exhausted from the opposite end of the cylinder, and a valve is obtained which operates with comparatively little loss of power, and which is easily fitted and kept tight.]

49,869.-Self-acting Mule.-A. G. Cumnock, Lowell Mage

Mass.: I claim the combination of the rod, i, spring, k, arm, l, an fork, P, and plus, h h, or other equivalent clamping device, the applied in combination with the mule carrige and bet, e, to are substantially as and for the purpose here n specified.

are substantially as and for the purpose here n specified. 49,861. -Self-acting Mule for Spinning.-A. G. Cum-nock, Lowell, Mass.: First, I claim the mangle wheel D, having its inside gearing and guard cons-ructed substantially as herein described, applied to a mule in such manner as that it is made to check the movement or the carriage and the winding-on movement of the spindles, as the carriage strkes in, without the use of a scroll friction brake or binders.

the carrage and the whating on movement of the spinnes, as the carrage strikes in, without the use of a scroll friction brake or binders. Second, Combining the shaft, k, of the carrage, from which the spindles are driven with the drum, N, on which the chain, p, from the quadrant gear, is wound, by means of gears L Q P, a disk, L7, or its equivalent, a pawi, K, and a ratchet wheel, m, the whole ap-plied and operating substantially as herein specified. 49,862.-Hot-blast Apparatus.-Robert Denholm, New

49,863. Watch Safe. -C. H. Devereux, New York I claim the safe above described constructed and operate stantially as and for the purpose herein set forth.

49,864.—Railroad Rail.—John A. Dickson, Scranton. Pa.:

Pa.: I claim the construction of a compound rail or bar, consisting of an upper portion in the form of a T-rail, with or without a tonzue projecting from the bottom, and am under portion being flat or sil, bity concave in the bottom, and with a harrower or wider groove on the upper side to receive the tonzue on the bot om of the upper porton on the entire base thereof, as above described.

and the upper share there of, as above described.
49,865.—Machine for Combing Cotton, Etc.—Ira Dimock, Florence, Mass.:
First, I clam the arrangement of the two nipper cylinders. d' d'*, the doffer, l', for the combed fiber, t e two combed cylinders, b: b2, the rotary brush, a2. and cil doffer, c substantially as herein described, to oper the asset forth.
Second, Applying irletion to counteract the momentum of the nipper cylinders duri g the latter part of each movement, substantially as doff fineness in relation to a nipper cylinder that the fitter will be acted upon, first, by a coarse toothed comb, and afterward successive ly by combs, each having finer fibers than its predecessor, substantially as herein specified.
Fourth, the comb. K2, appled in connection with the feed rollers, and in relation to the nipper cylinder of a combing machine; substantially as herein described and operating as the h. Doolittle. Ansonia.

-Fruit Box or Basket.-J. H. Doolittle, Ansonia. 49,866.

Conn: I claim a fult box or basket, made smaller at the top than at its bottom, so that t e bottom of each box may rest upon the top edge of the box beneath t, when a series are packed together, substan-tially as and for the purpose set forth.

49,867.-Harrow.-M. Easterbrook, Geneva, N. Y.: I claim the employment or use of the self-locking hand lever, h, whereby the axial bars to which the tecth, t, are attached, may be controlled and adjusted while the harrow is moving, substantially in the manner and .or the purpose shown and described.

49,868.—Saw Teeth for Saws.—J. E. Emerson, Trenton, N. J.: I claim the curved tooth, a c b, constructed and applied to a saw plate in the manner herein specified.

plate in the manner herein specified. 49,869.—Method of Preventing Insects from Injuring Fruit Irees, Etc.—Cyrus Fisher, Leesville, Ohio: First, The mode herein described of protecting trees or vines from insects, by the combined use of the three distinct applications, sub-stantially as set. forth. Second, Pouring a bolling solution of lye and salt around the roots of trees and vines, for the purposes specified.

49,870.—Flour Sifter.—Nathaniel W. Foye, Cambridge,

Mass.: I claim the removable rubbing or brush shaft, C, with its shoul-dered head or disk, D, in combination with the box or nopper, A, and sieve, B, substantially as and for the purpose set forth. 49,871.—Method of Constructing the Acid Chambers of Soda Water Apparatus.—william Gee, New York Citry.

chamber and the finings of a generator, making a chamber or vessel free from all solder that, burned seams or rubber joints where acid comes in contact. Second, I also claim the wrenc., K, in combination with the studing box. H, for releasing the packing when the valves to be rai ed, and to tighten the packing and make a triction, and keep the valve from blowing up when the valve is down, as hercin de-scribed.

49,872.—Folding Seat for Wheel Vehicles.—Henry A. Gilbertson, New York City: I claim a folding or hinged seat for wheel vehicles, provided with a back and sides, either or both, arranged and applied in such as manner as to admit of folding automatic. By by the folding or turm-is gup or down of the sea, all con tructed substantially as herein shown and descr.bed.

49,873.—Gate.—Sylvanus M. Gillett, Homer, N. Y.: I claim the use of the jointed bar, F. in combination with slats, c c so formed as to make a folding gate, as and for the p pose specified.

pose spectred. 49,874.—Insole for Boots and Shoes.—John K. Gittens. Brooklyn, N. Y.: I claim as a new article of manufacture, an insole for boots and shots made of "sheep skin. with a wooly surface upon one side and any suitable enameling or protective covering or ceating upon the other, substantially as described.

49,875.—Telegraphic Repeater.—William H. Hamilton. Albany, N. Y.: I clam the batteries. P R P' R' applied in combination with sounders. A ', receiving magnets. L L', registering levers. D D', and main wires a a', substantially as and for the purpose set for h. 49,875.

This invention consists in the application of an electric current ormed from a main or local battery alternately to two receiving magnets, by any suitable mechanism, on a receiving magnet, regisrenormalized a manner that impulses can be repeated from one telegraph wire to another automatically, and without liability to errors]

49,876.—Grain Separator.—Theophilus Harrison and William C. Buchanan, Belleville, Ill.: We claim, First, The construction of the riddles, consisting of reansverse lats, f, with double beveled upper sides and with pro-jecting wires, g, spanning the intervening spaces, the successive slats descending as they needed from the fan, substantially as de-scribed. Second, The boards or flaps. h. attached to the strips or bars, f. to operate in combination with the bar, D, in the manner substan-tially as and for the purpose set forth.

19,877.—Automatic Press.—Peter Hayden, Pittsburgh,

Pa.: I claim the feed wheel, G, provided with holes, g, to receive the work to be operated upon, and moved by means of the rotation of the drying wheel, C, through the medium of the teeth on the feed wheel and a pin attached to C, or other equivalent means, in con-nection with the bolster plate F, and the pins, I J, and operated from wheel, C, through the medium of a cam, substantially as and for the purpose herein set forth.

49,878.—Pen and Pencil Case.—William S. Hicks, New York City: I claim. First, The case, A. consisting of a single tube, and pro-vided with the cap, c, and tube, e, c constructed and arranged to operate as herein shown and described. Second, in combination with the case, A, asabove described. I claim the pencil, B, constructed and arranged to operate in the manner and for the purpose set forth.

49,879.—Car Coupling.—Alvin J. Hobbs, Kokomo, Ind.: Iclaim, First, connecting the jaws of a self-acting car coupling of two transverse bars D and D', supported firmly in front by breast-ing upon the solid portion of the draw head, substantially as set upth.

ing upon the solid portion of the draw head, substantially as set iorth. Second, The construction of a double extension cam, C. for the purpose of separating the jaws, D and D'. In such manner that being suspended at the center, c, it may be operated from the ex-tremity with any advantage of leverage that m up be nece.sary, Third The combination of the draw head, A, the transverse bars, D and D', the elastic bands, M, or equivalent springs, the double occentric cam, C, rods, E, and cross-head. F, with the shackle bar, B, substantially as described and for the purposes set forth. 49,880.—Soldering Fruit Cans.—Robert J. Hollings-worth, Clincinnati, Ohio: I claim the plate, C, constructed and operated substantially as de-scribed, for soldering the joints of metallic fruit cans. [The object of this invention is the soldering of the joints of tin

[The object of this invention is the soldering of the joints of tin

cans, such, for instance, as fruit cans. It consists in the construction and manner of using a heating or soldering plate on which the an is placed, and by the commuication of heat from which solder applied in the inside of the can is melted, and the joints securely soldered together.]

solution to generate the solution of the solu

49,882. - Grain Drill. - James D. Jones, Pittsburgh, Pa.: First, I claim the arrangement of the hopper, E, agitator, F, gage plates, G H, cutoff plate, i, adjustable hangers, i, lever bar, k, and connecting rods, i, con-tructed, arranged and perating substan-tially as herein described, and for the purpose set forth. Second, The combination of the reversible shute, x, with the ad-justable drag bar, y, and tooth, n', as described, and for the purpose set for the justable (

set forth. 49,883.—Adjustable Drag Bar for Grain Drills.—James D. Jones, Pittsburgh, Pa.: I claim a new article of manufacture, to wit, an adjustable drag bar iorgrain utills said bar consisting of parts, A and B, constructed, arranged and operating in the manner herein described, a.. d for the purpose. et forth.

49,884 -Machine for Making Paper Board .- John F.

Jones, Rochester, N. Y.: Jones, Rochester, N. Y.: I claim First, The combination of two wire mesh aprons. B E, between which the pulp passes, with suitable pressure rollers, G G a a, or equivalents, for forming board in a continuous or indefinite length.

a, or equivalents, for forming board in a continuous or indefinite length. second, The construction and arrangement of the frame, H, made up of the parts, and adjusted in the manner hereinbefore sec torth, and used in connection with theendless apron, E, and cylind-ders, G G, substantially as and for the purpose herein specified. Third, The double boxes, S S, in combination with the encless aprons, B E, substantially as and for the purpose herein set forth. Thouth, The employment of the adjustab e rollers, u, in combi-nation with the deckle straps, s, and byxes, q d, for the purpose of holding said straps to their work, substantially as described. Fifth, The arrangement of the soft coucher, T, felt, y, first press, U V, wash tank, V, and fel: beater, W, used in connection with the endless apron, B, and roller, D, in such a manner as to take the web from the said apron and convey it upward to the press without injury or loss of pup, substantially as heren set forth.

49,885.—Rallroad Car Brake.—Joseph Jones, West Al-bany, N. Y.: I claim the combination and arrangement of the sleeves, A A, with the brake bars, c. shoes, D D, and Jaw braces, m m, operating substantially in the manner and for the purposes set forth.

49,886.—Composition for Tanning.—Eli Keith and Bar-clay Thorn, La Fontaine, Ind.: We claim the combination of ingredients, in the proportions and in the manner substa..tia.ly as described and for the purpose de-scribed.

49,887.-Manufacture of Ice.-C. M. Keller, New York City, and J. Henderson, Brooklyn, N. Y.: We claim exposing water in a series of p is or vessels made of some good conductor of caloric, and suspended by their rims so as to expose their outer surface to the action of the atmosphere, sub-stantially as described. And we also claim combining with the series of freezing pans the means su's antially as herein described for causing a more ener-getic action of the air on the surface of the said pans, as described.

getic action of the air on the surface of the said pans, as described, 49,888.—Machine for Wiring Window-blind Rods.—Dan-iel Kelly, verand Rapids, Mich.: I claim, First, In machine for wiring blud rods, the sliding box, constructed and operating substantially as above described. Second, I also claim the driver, d, fitted over the back ond, f, of the sliding box, as above set orth, and with a rebute on its lower front edge to overlap the staple, substantially as described. Third, I also claim the combination of the sliding box, c, with the driver, d, substantially as described. [This invention consists in a novel arrangement of devices for

forcing wire staples into the rols of window-blinds, whereby the work is greatly facilitated, and at the same time performed in a workmanlike manner.]

49,889.—Pinding Attachment to Reaper.—James M. King, Quincy, Minn.:
 I claim. Fir.t In combustion with the seat, F, and inclined board, G the rake. E, when attached by the elastic cord. e, and the rake stand, D, substantially as described.
 Necond, In combination with the carriage, A. the adjustable cas-ter wheel, H, arranged, operated and operating substantially as de-seribed.

49,890.—0 Ohio -Chimney Cap.-J. H. Kirkwood, Cleveland,

202

Ohio: I claim the chimney cap, when constructed of a series of fixed rectangular slats, p, arranged on the sides and ends in an inclined position, overreaching each other, and each series connected at the ends to the single obliquely-set standards. E, in combination with the bonnet, c, furnished with a rectangular opening upon its top, and the flange, d, in the manner and for the purpose set forth.

49,891.- Manufacture of Fertilizer.-Frederick Klett, Philadelphia, Pa.: I claim the making of a fertilizer, substantially as herein set forth.

-Knife Cleaner.-W. T. Kosinski, New York 49,892

49,892.—Knife Cleaner.—W. T. Kosinski, New York City: I claim, First, The leather-lined throat, E, and inside block, c, in combination with each other and with the box, A, platen, G, and screw. H, substantially as herein described. Second, The throat lining, F f, composed of one piece of leather, folded and seared at its edges, and provided with slits, a a, substan-tially as herein specified. Third, The flexible flap, b, in combination with the opening, p, at one end of the platen, substantially as and for the purpose set for th.

49,893.—Barbers' Apparatus for Brushing Hair.—Conrad P. Kroll, New York City: I claim a revolving brush for brushing and dressing the hair of the head, arranged upon a shaft provided with suitable handles for holding the same by the hands, and connected with the driving power used. by means of an elastic bet or band, substantially as herein described, and operating as specified. [This invention consists in arranging around and upon the per [bear of a vylindrical dym placed upon a shaft heaving suitable handles

iphery of a cylindrical drum placed upon a shaft having suitable han dles at each end for holding the same in a person's hands, a series of brushes of any desired stiffness, to which brush cylinder—by means of an elastic band or beit passing around the same and over a pulley, receiving motion through any suitable devices connecting t with the driving power used-a rotary movement is impaited, the elastic band permitting the brush to be freely moved about from place to place, or to any desired position, without disconnecting it from the driving power.]

49,894.—Stop Valve for Faucet.—William Krull, New York City: I caim the stop valve, composed of a shell, h, of hard metal, hav-ing on its back a hemispherical test, g, fitted to a corresponding cavity, n, in the screw or spindle, g, and a filing, i, of soft metal, part or which forms the face, substantially as herein specified.

part of which forms the face, substantially as herein specified. 49,895.—Apparatus for Setting Up Work in Knitting Ma-chines.—Isaac W. Lamb, Rochester, N. Y.: I claim the setting-up apparatus, made substantially as before de scribed, having fingers, B. to be placed between the needles of a knitting machine with hooks, or their equivalents, on the ends of such fingers, for the purpose of hooding on to the yarn between the needles, and thus setting up the work on a knitting machine with-out the aid of the old work.

out the aid of the old work. 49,896.—Traveling Valise.—-Frederick Lamoureux, Binghamton, N. Y.: I claim, First, A traveling valise, so constructed that it can be readily converted into a couch or bed, for the purpose shown and described. Second, In combination with a convertible valise, the hooks, or there equivalents, for the uses and purposes set forth. Third, In combination with the convertible valise and the sus-pending hooks, the straps, G G, for keeping the lower half in proper position.

pending hooks, the straps, to a row move a position. Fourth, The canvas bottom constructed as shown, when used in connection with the convertible value, for the purpose described.

49,897.-Horse Hay-fork.-S. F. Leavitt, North Fair-

49,89'.—HOPSE HAY-IOFK.—S. F. Leavitt, North Fair-field, Ohio: I claim, First, The arrangement of the plates, a a, shank, e, with the grooves, c, and grooved washers, c', substantially as and for the purpose set forth. Second, I claim the catch, I', spring, n', and levers, m, in combi-nation with the head, E, and rod, C, arranged as and for the purpose set forth.

Third, I claim constructing the arm, D, of one entire plate or ates, with a space between, as and for the purpose set forth.

49,898.—Hammer.—J. H. Littlefield, Cambridge, Mass. I claim the within-described implement, constructed substantially as described, as a new article of manufacture.

49,899.—Damper and Ventilator.—J. H. Littlefield, Cam-bridge, Mass.: I claim the disk, A, constructed and arranged in combination with the wire hook, H, the spindle, B, and the shde, G, as and for the purpose set forth.

49,900.-Syringe.-Hamilton D. Lockwood, Charles-

town, Mass. I claim an elastic bulb syringe, in which the flexible induction and duction pipes are connected to the elastic bulb by a lateral pipe-ex-ending form and integral with said induction and eduction pipes, ubstantially as set forth.

49,901.—Transportation of Petroleum.—H. J. Lombaert

Philadelphia, Pa.: I claim the use for transporting petroleum of truck cars and port able metal tanks, when the latter are of such weight, dimension and capacity that one tank will form an appropriate load for an o dimary two-horse oil wagon, and when the truck cars are so con structed as to hold and steadily retain a given number of said tanks all as set forth.

49,902.—Machine for Making Bolts.—Charles Lusted
 Yew York City:
 I claim, First, The reciprocating cutter, H, in connection with the stationary perforated plate. I, when said parts are constructed as herein described, and used in combination with the intermittingly rotating bed or die, R, and recorrocating female die, K, for the pur-pose specified.

pose specified. And, and reciprocating female die, K, for the pur Second, The rod. B, operated through the medium of the yoke, C' tappet, D', and spring. E', and provided with the rod. B, all the sai parts being constructed as herein described; and arranged in rela-tion with the perforations of the bed or die, R, as herein shown, fo the purpose of discharging the bolts or rivets from the bed or die R, as set forth.

-Deep Well Packing.-Francis Martin, New 49,903.

49,903.—Deep Well Packing.—Francis Martin, New York City:
I claim, First, In packing the tubes of oil and other deep wells, connecting the end of the packing device or apparatus to separate or disconnected sections of the well tube, so as to inclose the joint withinjsaid packing device, substantially as above described.
Second, I also claim connecting such separate sections of the well tube to each other by means of a coupling, one end of which slides on one of the sections. Substantially as described.
Third, I also claim the elastic leaves, B, arranged as shown about the well tube, so as to inclose the silp joint above described, substantially as above set forth.
Fourth, I also claim the elastic covering, I in combination with the spring leaves, B, which it incloses, substantially as above described.

scribed.
49,904.—Sewing-machine Shuttle.—James S. McCurdy, Bridgeport, Conn.:
First, I caim the bar, C, constructed with a projection, C, entering a recess, b', at one end of the cavity, a, of the shuttle, and with a moth, e, or its equivalent, in the said projection, for the reception of one of the journals of the bobbin, and otherwise applied, in com-bination with the shuttle, substantially as and for the purpose herein specified.
Second, The arrangement of the holes, i i, in the bar, C, in a line purpose herein specified.
Third, The tension device, consisting of a screw. D, a slotted plate, m, and a spring, t, combined and applied to operate within a recess, n, in the face of the shuttle, substantially as and for the purpose herein described.
Fourth, A sowing-machine sluttle, which is constructed with a pivoted bar, C, adapted to form a bearing for one end of the bobbin, n combination with a tension cevice, consisting of an adjusting screw acting directly upon a slotted spring plate, substantially as described.

-Mechanical Movement.-Wm. C. McGill, Cin-49,905. cinnati, Ohio: cillnan, Unio: I claim combining with an ordinary crank and pitman, the link, E, and yoke, F G, arranged and operating as set forth.

2, and yoke, F G, arranged and operating as set forth. 9,906.—Machine for Malking Nails.—C. H. Merrick, Pittsburgh, Pa.: I claim the combination of devices by which this is effected, sub-tantially as herein described and set forth. 49,906.

-Table for the Sick.-Anselm Millhauser, New 49.907.

York City: Iclaim a table for the sick, constructed with an adjustable swing ing top, capable of projecting over a bed, and steadied by means of an extensible foot, substantially in the manner herein specified.

49,908.—Fruit Box.—Edmund Morris, Burlington, N. J.: First, I claim in a fruit box, constructed as described, the dove-tail and wire rod or equivalent. Second, The bottom, provided with its pins for insertion, in com-bination with the sides, jointed and constructed as described.

49,909. G. Pa .-Device for Closing and Opening Shutters.-.G. Morton and Edwin Lamasure, Philadelphia,

Pa.: We claum, First, The casing, D, constructed and arranged as and for the purpose set forth. Second, In combination with the subject matter of the above, we claim the worm wheels, b and H, pintle, G, and clank shaft, I, sub-stantially as set forth

49,910.—Machine for Cutting and Scoring Pasteboard. —Samuel Orth, Philadelphia, Pa.: I claim the adjustable carriers, E. with their scoring cutters, e, and the adjustable carriers, E. with their severing cutters, e, in combination with the rollers, H, and their cutting edges, m, the whole being arranged and operating substantially as and for the pur-pose herein set forth.

49,911.—Gang Plow.—J. S. Padon, Summerfield, Ill.: I claim, First, The side bars, C. C. seat standards, D. D. slotted axle, A. and slotted brace, C. in combination with the pivoted plow beams, F F, and rocking levers, G G, all arranged and operating substantially as described. Second, In a wheel cultivator, I claim providing for expanding or contracting for plow beams, F F, the supporting frame thereot, and the contrivances for elevating or depressing the said beams, sub-stantially as described. Third, Supporting the plow beams, F F, in an elevated position by means of levers, G G, links, d d, and a spring catch lever, g, which Fourth, Pivoting the plow beams F to side beams. G C.

escribed. Fourth, Pivoting the plow beams, F, to side beams, C C, which are usceptible of being separated or contracted without detacbing them rom their axle, A, substantially as described. Fifth, The use of slotted standards, J J, in combination with the otted sector plates, j j, and fastening, k k', substantially as de-ribed.

source sector plates,)), and fastening, K K, substantially as de-soribed. Sixth, The clamps, K, applied to the standards, J, substantially as described.

49,912.—Umbrella.—Geo. L. Peabody, New York City: Iclaim, in combination with a tubular tip, A, the handle. B, when the same shall be combined, constructed and operated substantially as described, for the purpose specified.

49,913.—Wood-splitting Machine.—B. F. Penny, Roches-ter, N. Y.: I claim the relative arrangement of the stripper. D, vertically adjustable rest. (J, ax, A', and stock, B, in the manner and for the purposes specified.

49,914.—Water Elevator.—Peter Perrine, Little Falls, N. Y.: I claim the combined arrangement of the crank, B, the pawl, E, and the hooked pawl, D, substantially as set forth.

9,915.—Catamenial Sack.—Edward L. Perry, New York City: I claim forming with, or attaching to, a catamenial sack lappels or rings, substantially as and for the purpose herein shown and de-eribed. 49,915

[This invention consists in attaching lappels or wings to each side of a catamenial sack, said sack being a rubber pouch, somewhat $_{\rm l}^{\rm tk}$ ike a cance in form, and having a long mouth, into which may be placed a sponge or some other substance for absorbing the menstrual discharge, which absorbent material may be removed when occais on requires and replaced by new. These lappels or wings lie close against the thighs of the female, and effectually prevent any of the catamenia getting upon the clothes of the female.]

49,916.—Artificial Cork.—Edward L. Perry, New York City, and E. D. Lazell, Brooklyn, N. Y.: We claim a cork for chemical and apothecaries' use, and for her-metically sealing fruit and preserve jars, and for other purposes, made substantially as herein specified. [This invention provides a cork or stopper for apothecaries' use,

for hermetically sealing jars of fruit and preserves, for bungs for barrels, casks, kegs, etc., made of a composition which will not be affected by acid or any heated fluid, and which can be manufactured and sold very cheaply. The corks can be withdrawn in the usual way, and used again and again for different purposes.]

49,917.—Saw-mill.—Stuart Perry, Newport, N. Y.: I claim, First, The use of the strap and shoulder thereon, in com-bination with a cam nut or washer for lightening up the box or bearing of pitman, or connecting rods-heads, substantially as de-sorbed.

bearing of pitman, or connecting rods-heads, substantially as de-scribed. I also claim the joint between the pitman or connecting rod and tongue, uniting with a common pivot, and made adjustable, sub-stantially as described and represented. I also claim uniting the cross-head to or with the joint between pitman and saw arm, so that either may have motion independent of the other, subssantially as described. 49,918.—Valve for Steam Radiator,—Fred. Presser, Philadelphia, Pa.: I claim, First, The application of a tube, b, to the expanding ves-sel, B, substantially as described, so that the liquid in said vessel can be replaced while steam is up, and without interrupting the operation of the radiator. Second, So arranging the channel through which the cold air enters the chamber. A, that said air, on rushing in, has a tendency one the valve, instead of to close it, as heretofore. Third, Placing the vessel, B, which carries the valve, d, looseiy into the chamber which contains the valve-seat, as described, so that the valve can at all times be re-ground whenever desired. [This invention relates to valves of that class which open and close

[This invention relates to valves of that class which open and close by the expansion or contraction of water or other liquid in a vessel one or more sides of which are expansible or flexible, the expansion

or contraction of said liquid being dependent upon the heat of the atmosphere surrounding the said ves sel.

49,919.—Automatic Boiler Feeder.—R. Rafael, New York

City: I claim the reciprocating plunger, A, provided with a series of cells, a, and operating in combination with a supply chamber, B, and feed chamber, C, substantially as and for the purpose described. 49,920. -Washing Machine.-L. E. Ransom, Trenton, Mich

MIGH.: claim the combination of the tangential rubbers on disk, A, the tring, F, the periorated disk, B, and bearing, M, so arranged that b whole can be adapted and applied to and used in common wash-s, substantially as herein set forth. Icla

49,921.—Clasp for Lamp Shades.—Christian Reichmann, Philadelphia, Pa.: I claim the elastic grooved or flanged band, A, holding the top of the paper shade by its own expansion, and employed in combination with a frame, c c, constructed and applied as and for the purposes set forth set forth

© 1865 SCIENTIFIC AMRICAN, INC

[The object of this invention is to obtain a clasp or support for

lamp shades, which may be cheaply constructed and applied to the hade with the greatest facility.

49,922.—Expelling Oil from the Veins of Wells.—Isaac Relf, Mina, N. Y.: I claim forcing the liquid in an oil or other well into the veins and crevices thereof by means of blows and concussions, as and for the purposes described.

9.023. Bird Trap.—Rudolph Rex, Charles City, Iowa : First, I claim the use of netting frame, which is applied to pivoted guide posts, C C C, and provided with props, G G, or their equiva-lents, substantially as described. Second, The combina ion of the posts, A C, and loaded cords, C, with the netting frame, D D E E, substantially as described.

49,924.—Coal-oil Hand Lamp.—Edwin Roberts, Moores-town, N. J.: I claim the jacket, C, constructed as described and set forth, in combination with the cylindrical wick tube, B, of a coal-oil hand lamp, the said jacket and tube being arranged to operate together as described for the purpœes specified.

49,925.—Cornet.—Louis Schreiber, New York City: First, I claim in cornets and similar musical instruments placing the mouth-piece tube vertically above the valve tube, substantially as above described. Second, I also claim constructing the key or keys, f, of a straight piece, and placing them in a position parallel with the axis or axes of the rctary valve or valves operated by them, substantially as above described. above described. Third, I also claim placing the tuning pump, D, in a vertical posi-tion at the termination of the mouth-picce tube, substantially as described.

described. Forth, I also claim the watervalve, F,'in the end of the tuning pump, substantially as and for the purpose above described. Fith, I also claim the combination of the finger ring. C, with the tuning pump, for the purpose of providing means for holding the instrument, substantially as above described.

49,926.—Horse Rake.—Frederick Seidle, Mechanics-burg, Pa. Antedated Sept. 6, 1865: I claim the arrangement of the staples, A, and coiled springs, B, embracing the staples, and their lower ends resting upon the teeth, while their upper ends of the staples in connection with the wireteeth, E", attached separately by means of the brackets, D", to the bar, C", in the manner and for the pur-poses specified.

49,927.—Paper Collar Machine.—Samuel Shepherd and Ammi M. George, Nashua, N. H.: We claim a machine or cutting out, punching the button holes in and embossing an imitation of sutching on paper collars, composed of a pair of rollers, C C', furnished with steel bands, d d', cutting rings, e e', embossing rings, i', packing rings, t n n', punches, s s', and dies, t t, the whole constructed and operating substantially as therein specified.

-Grindstone.-John F. Shillaber, Portsmouth,

49,928.—Grindstone.—John F. Shillaber, Porusmou N. H.; I claim so arranging the lower water-box or receptacle of a gr stone that it can be raised toward, or lowered from, the stone, stantially as herein described and for the purposes specified. [This invention consists in so arranging the receptacle or vesso

ontaining the water, and through which the grindstone passes when desired hight with regard to the stone, according to the quantity of water necessary to be supplied to its surface, or set entirely away therefrom, so that the stone when not in use shall not remain in the water, as has heretofore been the case. and which, as is well known, greatly tends not only to soften the stone, but also often seriously injures it, causing it to peel or crumble to pieces.]

19,929.—Coffee and Tea Drawer.—John O. Shriner, New-castle, Ind.: I claim a perforated or wire drawer, made of any proper shape, having a closely-fitting perforated lid, and a long handle with a ring on the end, for the purposes herein set forth.

49,930.—Rigged Oar or Boat Fin.—Ralph Smith, Brook-lyn, N. Y.:

Jyn, N. Y.: I claim the arrangement and combination of the blades, B, and ods, C, attached and operated as described and represented.

Yus, C. attached and operator as described and represented.
 49,931.—Composition for Preventing Incrementation in Boilers.—G. R. Spannagel, St. Louis, Mo.: I claim the composition of matters as above described, for the purpose set forth.
 49,932.—Coal Scuttle.—William Sparks, New York City:

Antedated Sept. 6, 1865. I claim the combination of the screw, d, and gate, g. at the upper end of the said screen, with the frame work, a, and the elevated platorm, b, in the manner and for the purpose set forth.

platform, o, in the manner and for the purpose set forth. 49,933.—Boring Machine.—Daniel Stanley and George Johnson, Cincinnati, Ohio: We claim the arrangement of the eccentric, N O, pivoted rack, K, compound spur and bevel wheel, J, slide, E, wheel, G, and auger shatt, F, all constructed and operating substantally as specified.

be think spur and berel wheel, J, side, L, wheel, G, and auger shat, F, all constructed and operating substantally as specified.
 49,934.—Apparatus for Carbureting Air.—B. Terry, Auburndale, Mass.:
 I claim the air-pumping apparatus, made substantially in manner and so as to operate as described, viz, of one or more bellows, G, with its valve openings, in, valve, h m, levers, K, rod, F, and eccentric, E. the whole being applied to the shaft, D, and the case, A, in manner and so as to operate substantially as described. And I also claim the combination of each bellows head, e, with the air-receiving chamber, by means of a flexible eduction pipe, p, so applied to the two of the necessary movements of the bellows heads, e, as described.
 And I also claim the combination and arrangement of the chamber, H, with the air-forcing bellows, the flexible eduction pipe or pipes thereof, and the vaporizing chamber, C.
 T also claim the flexible or expansive dome, I, made substantially as and to operate as described with the vaporizing chamber, C, and the apparatus for forcing air into the latter.
 T also claim the combination of the flexible or expansive dome, I, and its case, v, with the vaporizing chamber, C, and an apparatus for forcing air into the latter.
 T also claim the combination of the flexible or expansive dome, I, as me being used in the vaporizing chamber, C, and with the apparatus for forcing air into the latter.
 T also claim the combination of the flexible or expansive dome, I, as described, the two spore of the stop case, the vaporizing chamber, C, and an apparatus for forcing air into the latter.
 T also claim the combination of the force pump, K, its jet tube, y, spray disc, t, air-distributing conduit, a2, and series of discs, f2 g2 the apparatus for forcing are therein, as specified.
 T also claim the entry ethe vaporizing chamber, G, and with the apparatus for forcing are therein, a

49,935.—Packing the Shafts of Dry Gas Meters.—Na-thaniel 'Iufts, Jr., Boston, Mass.: I claim in dry zas meters, and in combination with the vertica shafts therein, and with the packing boxes of such shafts, the cup, s, when secured to such shafts and made to rotate therewith.

cup, s, when sectired to such sharts and made to rotate therewith. 49,936.—Artificial Leg.—James Walber, New York City I claim the construction of the joints of artificial legs with metal-faced supporting bear ngs on the circular surfaces of the contral tenon and of the side checks of the mortise of the joint, substan-tially as herein described, whereby the pins of the joint, substan-tially as herein described, whereby the pins of the joint, substan-tially as herein described, whereby the pins of the joint, substan-tially bear of the joint of the joint of the joint are re-lived of the soly, and cylindrical bearings are ob-tained both above and below the axles of the joint.

tained both above and below the axies of the joint. 49,937.—Machinery for Punching Metal.—Daniel T. Walker, Brooklyn, E. D., N. Y. First, I claim the improved punch holder consisting of the driver, a, the cry, a, and a fastening, substantially as described. Second, The driver, conical cap fastening, and punch, in combina-tion, substantially as described. Third, The conical bush, in combination with the cap and driver, for the purpose of holding various sized punches in the same punch holder, substantially as described.

49,938. —Cultivator.—Londus B. Walker, Chicago, Ill.: First, I claim the combination and arran ement of the vibrating bars, C C, with the bars, D D, which draw the cultivating teeth. Second, In combination with the vibrating bars, c c, I claim the levers, W W, and links, Z Z, arranged to operate them, substantially as described. for the purpose set forth. I' Third, I claim making the foot levers, W W, with three arms, and hanging them so that the driver, by applying his foot to either of the upper arms, can work the levers and vibrate the bars, C C, in either direction. Fourth, I claim making the axle or pivots of the wheels hollow, in combination with the rock shaft and levers marking through them, to raise the cultivating teeth.

9,939.—Mode of Manufacturing Halters.—Hiram B. Ware, Burlington, Iowa: I claim a halter, made with clasps and rivets, substantially as nercin shown and described. 49,939.

49,940.—Burglar Alarm and Lock.—Elijah Warne, Broadway, N. J.: I claim a burglar alarm and lock, consisting of the parts herein de-scribed, or their equivalents, combined and operating substantially in the manner above described.

.-Feed-water Apparatus.-George J. Washburn 49,941

in the manner above described.
 49,941.—Feed-water Apparatus.—George J. Washburn, Worcester, Mass.:
 I claim, First, The piston valve reciprocating in the chamber, as described, in combination with the openings, K, and their alternate induction and eduction connections, substatically as described.
 Second, The rotary steam valve with its steam ports, R IV, and ex-heast ports, S S, communicating alternated by the pipes, Q Q, with the piston chamber, G.
 The combination of the pipes and passages for connect-ing the water chamber, A A, with the water supply from below and the steam from above, without allowing either to pass through the chamber, so as to obtain a raising and falling column of water in suid chambers, the upper or surface portion of said body of water incoming steam.
 Fitti, The arrangement of the chambers, A C and A' C, commu-neting the water chamber exposed to the influence of the chamber, G, by which an equilibrium in the hight of water in suid chambers, the upper or surface portion of said body of water incoming steam.
 Fitti, The arrangement of the chambers, A C and A' C, commu-nicating respectively by the pipes, K and K, and the orifices in the chamber, G, by which an equilibrium in the hight of water in the connected chambers is periodically established by the weight of the column of water driving the steam from the lower chambers and condensing it during its passage by the described means of commu-nicating respectively by the epipes, C C.
 Sixth, The arrangement of the pipes, U U, which connect the chamber, C' A and C A', respectively, carry a body of water from a chamber under pressure, and discharging it in spray in a steam the supplet. Conducting the condenser pipe, K, through a body of water exterior to that in the chambers, so as to avoid impairing the incomine disconnected with the steam induction, as and for the pur-poses described.
 Stenth, Conducting the condenser pipe,

49,942.-Railway Carriage.-L. A. West, Cambridge Mass.:

MRSS.: I claim the arrangement of levers, D D, and the spring or springs of each, with the platform frame, A, and the truck frame, B, the same being substantially as and so as to operate as specified.

49,9.3.—Fertilizer.—J. D. Whelpley, Boston, Mass.: I claim as a new article of manufacture, a fertilizer consisting of dnely pulverized feldspar, feldspathic granite, and other potash-bearung rock, in combination with gypsum and bone or phosphate of line, substantially as described.

White and I. W. Bostwick, Norwalk, Conn.: We claim a horse-power, arranged and constructed substantially as and or the purposes herein set forth.

49,945.-Lifting Apparatus.-G. B. Windship, Boston

49,945.—Lifting Apparatus.—G. B. Windship, Boston, Mass.:
First, I claim the combination and arrangement of the weighted lever, O, yoke, F, and their connecting chains, U U, or their equiva-lents, substantially as set forth and for the purpose described.
Second, The combination and arrangement of the sliding car, S, ope, Y, and pulleys, d.z, or their equivalents, substantially as set iorth, for the purpose described.
Third, The dogs, c.c, attached to the car, S, and operating in com-bination with the rope, Y, and the 'holes in the top of the lever, O, substantially as and for the purpose described.
Fourth, The nut or swivel, R, and rod. Q, in combination with the lever, O, chains, Y, and yoke, T, or their equivalents, substantially as and for the purpose specified.
Fitch, The comployment of the rubber spring between the top of the lever, O, and the rod, Q, substantially as an for the purpose described.

As all to the purpose of the rubber spring between the purpose Fifth, The employment of the rubber spring between the purpose described. Nixth, The employment of the large rings or hooks, U U, in com-bination with the yoke, T, chains, V V, and lever, O, substantially as and for the purpose described. Seventh, The birs or hand rests, J J, in combination with the hunged and slotted upright study, K K, and bar, H, whereby said rests are rendered vertically and laterally adjustable, substantially as and for the purpose described. Eighth, The weight, X, cord, w, either with or without the spring, m, and pulley, N, when arranged and operating in combination with the lever, O, and litting apparatus, substantially as set forth and for the purpose described.

49,946.—Lining for Boots and Shoes.—John Adams (assignor to himself, A. B. Walker, A. J. Hobbs and William Russell), Kokomo, Ind.:
I claim constructing the lining of a boot or shoe at the point where the front or side slit is formed, in such a manner that it closes the slit against the entrance of water and dust, and also ullows the ankle position of the sloe or boot to be expanded in size, but this I only claim when the lining proper is constructed and applied as herein described.

but this foury calm when the fining proper is constructed and applied as herein described.
49,947.—Cloth-drying Machine.—Charles F. Bennett (assignor to Maria Bennett), Philadelphia, Pa.: First, I claim the combination of two or more revolving rims, G iP, with the stationary plates, H H, and the system of heating pipes berein described, or the equivalents to the same, secured to the frame by the machine, and arranged in respect to the said rims, Susstantially as and or the purpose herein set forth.
Second, Constructing each rim with a recess in the inside for the reception of the wheel, F, and the edge of the stationary plate, H. Third, The central rim, G, and outer rim, G G', the latter being rendered adjustable to and from the latter by the screw rods, d, or their equivalents, for the purpose specified.
Pourth, Theira, X, and system of heating pipes described, or their equivalents, for the whole being secured to the rame of the machine, and surrounded by the revolving rins, substantially as as the form the fact respective of the stationary later in the revolving rins, and surrounded by the revolving rins, substantially as set of the fact nearing. I go respective to the rame of the machine, and surrounded by the fact nearing ring. A sing to the fact nearing the stationary the stationary the state of the machine, and surrounded by the fact nearing the state of the machine and surrounded by the fact nearing the state of the revolving the state of the

then equivalent the function of the fails of the function of the function of the function of the function of the fails with the function of the fails with the function of the fails with the fails of the function of the fails with the fails of the fail

specimed.
49,948.—Brake Shoe.—James Christy, Philadelphia, Pa., assignor to himself, Rudolph Dirks and E. H. Bitzman:
First, I claim the holder, A, with its lugs. e e', and the sole, E, with its lug, c, constructed and secured together by the key, F, pass-irg through the lugs, substantially as described.

Second, The key, F, for securing the sole E, to the holder, the said key being curved, as and for the purpose specified.

49,949.—Automatic Boiler Feeder.—Samuel Driver (as-signor to himself and Edward Longan), Philadel-phia, Pa.:

phia, Pa.: First, I claim combining the feed pipe with the boiler by means of the box, A, and chests, B H, arranged and operating substan-tially as described and for the purpose set forth. Second, The combination and arrangement of the valves, D D', with the chest, B, for opening and closing the communication be-tween the box, A, and the boiler, substantially as described, 'Ihird, Combining and arranging the cams, I I', with the valves, D D' and F, substantially as and for the purposes set forth.

49,950.—Let-off Motion for Looms.—Samuel Estes, Newburyport, Mass., assignor to himself and C. O. Morse, and said Estes assigns his right to Hiram Littlefield:

LITUELIELE I claim making that part of the batten of a loom which comes in contact with the finished fabric, yielding and combining it by suit-able levers, C D, pawl, E, and ratchet wheel, F, or their equivalents, with the yarn beam, G, substantially as and for the purposes set forth.

forth.
49,951.—Machine for Making Paper Bags.—E. W. Goodale, Clinton, Mass., assignor to Benjamin S. Binney, Somerville, Mass.:
I clam, First, Making the side cutters, B, with curved ends, substantially as and for the purpose set forth.
Second, Making the former, C, in two or more parts, substantially as and for the purpose decribed.
Third, The paster, H, in combination with the adjusiable strap, v, knute, G, and paste roll, I, constructed and operating substantially as and for the purpose set forth.
Fourth, The paster, H, in combination of the side cutters, B, former, C, measuring rollers. D, cutter, E, oscillating arm, F, paster roll, I, constructed and operating in the manner and for the purpose substantially as herein shown and described. [This invention relates to a machine for making paper bags of a

novel construction, which, however, cannot be explained without drawings.]

49,952.—Apparatus for Shaping Paper Collars.—W. E. Lockwood and Henry Howson (assignors to W. E. Lockwood), Philadelphia, Pa.:
We claim the three rollers, J K and M, the said rollers being of the form substantially as illustrated, and being arranged and operating in the manner described.

In the manner described.
49,953.—Lantern.—Samuel Roebuck (assignor to Roebuck Brothers and Markland), New York City:
I claim a lantern constructed with openings to receive the glass plates by slitting the sheet-metal body, as snown, and bending the metal outward at each side to obtain reflecting surfaces behind the glass plates between them and the main portion of the body, substantially as set forth.

This invention relates to a new and improved mode of construct (runs invertise) the openings and reflectors are obtained to cause the rays of light to be radiated from the lantern in the mos favorable manner, and the latter rendered capable of being manu factured at a very moderate expense.]

49,954. —Manufacture of Spectacle Frames. —J. E Spencer and Edwin , Want (assignors to J. E. Spencer), New Haven, Conn.:
We claum forming the pivot solidly upon the temple, and otherwise constructing the hinge, and uniting the bore with the temple, substantially as described.

substantially as described.
49,955.—Vapor Burner.—James Stratton (assignor to the Petroleum Vapor Stove and Gas-light Company), Philadelphia, Pa.:
First, I claim conducting the fluid from which the gas is to be generated through an annular or nearly annular tube, which communicates with and is arranged above a nipple, substantially as and for the purpose described above.
Second, The detachable deflecting plate. H, adapted to the annular portion, a, of the tube, A, substantially as and for the purpose

described. Third, The nipple, E, with its opening, c, and its valve-seat, in combination with the valve rod. F, and its needle point, e, the whole being construct.d and arranged substantially as and for the purpose set forth. Fourth, The cap, I, with its nointed and i

form. Yourth, The cap, I, with its pointed rod, i, adapted to the nipple substantially as and for the purpose specified. E, substantially as and for the purpose specified.
49,956.—Smoothing Stone or Implement.—J. E. Tucker (assignor to himself and C. H. Moore), Boston, Mass.:
I claim the combination of the stone or steatite body, A, the metalle socket, B, and handle, C, arranged and applied together substantially as specified.

substantially as specified.
49,957.—Apparatus for Clinching Clasps on Hoop Skirits.—George F. Wright (assignor to himself and H. H. Waters), Clinton, Mass.:
I claim, First, A vibrating hopper, having apertures in the side or sides thereof, of the form substantially as herein described, in com bination with one or more suitable guiding bars, and a spiral or any other suitable-shaped delivery tube or tubes, arranged together and operating substantially as and for the purposes specified Second, The bow, or other suitable spirate to the clinching tool for grasping the clasps, arranged and operating as described.

clinching tool for grasping the clasps, arranged and operating as de-scribed. Third, The toothed feeding wheel, 1', for feeding the clasps as they are delivered by the tube to the clinching tool, arranged and operat-ing as described. Fourth, The sliding bar, s, with hopper and feeding tube attached, arranged and operating substantially as described.

arranged and operating substantially as described.
49,958. — Method of Preparing Aniline Colors for Dyeing and Printing. —August Samuel Leopold Leonhardt, Berlin, Prussia:
I claim the rendering of the blue and violet colors of commerce, obtained from magenta, and which are insoluble in water, in a fine state of subdivision, so that without further use of alcohol or other solvent they are in a fit condition for use in dyeing and printing, by first dissolving them in alcohol, or aniline, or sulphurie acil, and consistent agitation to drop into cold water alone, or into cold water containing in solution neural sales, caustic or carbonated alkali; or, as in the second-described process, when aniline is used, into cold water containing in solutior cold ovater containing an equivalent water containing a law of cold water containing an equivalent recovering the solvent used, as described in the first two processes.

REISSUES.

2,070.

2,070. - Truss Bridge. Albert D. Briggs, Springfield, Mass. Patented July 27, 1858: I claum, First, The method of increasing the bearing surfaces for the blocks, od e e, by the employment of the blocks or keys, e' e', fitted between the chord sticks and between the bearing blocks, d y e, substantially as described. Second. The employment of the blocks, h h, fitted between the bearing blocks, d u e, on the outside of the chord sticks, substan-tially as herein set forth.

tially as herein sot forth. 2,071.—Machine for Gutting Splints.—J. C. Brown, Brooklyn, N. Y. Patented June 21, 1864 : I claim. First. The cutter cylinder, C, when the cutters are placed diagonally thereon in the manner described, so that the angle of each cutter relatively to the axis of the cylinder shall be opposite to the cylinder revolving as described will cut the splints tapering, substantially as and for the purpose specified. Second, The cutter cylinder, C, and the fixed cutter, a, when com-bined and arranged substantially as and for the purpose described.

2,072.—Saw-mill.—John L. Knowlton, Philadelphia, Pa. Patented Oct. 20, 1863: I claim, First, In combination with the creular frame that holds and turns the saw sash or frame, the guides, j J, between which the

sliding block moves that transmits motion to the saw, so that the saw and the block shall always be in the same plane, and always move together, without cramping or binding, substantially as and for the purpose herein set forth. the pur The together, while the set forth, I also claim so arranging the crank wheel shaft and the ring frame as that the iormer shall be in a plane that shall pass through the opening of the ring frame, and as nearly central to said ring as practical with my construction, so that the two, while connected, may move on as nearly common centers as possible, to avoid all binding of the parts and all undue friction to the driving mechan-ism, substantially as herein described.

DESIGNS.

2,164.-Clock Case.-C. T. Foote, Bristol, Conn. 2,165.-Wind Vane.-A. L. Jewell, Waltham, Mass.

2,1 2,166.— , City. -Valve Handle.—John Matthews, Jr., New York

2,167.-Oil Cloth.-A. E. Powers, Lansingburgh, N. Y. 2,168,—Carpet Pattern.—F. J. Pierce (assign) to Rox-bury Carpet Company), Roxbury, Mass.

2,169.-Ox Yoke.-W. T. Remington, Bridgeport, Conn. 2,170.—Stove.—Jacob Steffe (assignor to Cox, Whit-man & Cox), Philadelphia, Pa.

2,171.—Hall Stove.—Jasper Van Wormer, Albany, N.Y. 2,172.—Spoon Handle.—Rudolph Wendt, New York City.



In connection with the publication of the SCIENTIFIC AMERICAN, have act

ed as Solicitors and Attorneys for procuring "Letters Patent" for new inventions in the United States and in all foreign countries during the past executem years. Statistics show that nearly OME-HALF of all the applications made for patents in the United States are solicited through this office; while nearly THREE-FOURTHS of all the patents taken in foreign countries are procured through the same source. It is almost needless to add that, after *eighten years*' experience in pre-paring specifications and drawings for the United States Patent Office, the proprietors of the SCIENTIFIC AMERICAN are perfectly con-

versant with the preparation of applications in the best manner, and the transaction of all business before the Patent Office; but they take pleasure in presenting the annexed testimonials from ex-Commissioners of Patents.

MESSIGNATION & CO.:--I take pleasure in stating that, while I held the office of Commissioner of Patents, MORE THAN ONE-FOURTH OF ALL THE BUSINESS OF THE OFFICE CAME THROUGH YOUR HANDS. I have no doubt that the public confidence thus indicated has been fully deserved, as I have always observed, in all your intercourse with the office, a marked degree of promptness, skill, and fidelity to the interests of your employers. Yours very truly, OF T

CHAS. MASON. [See Ju dge Holt's letter on another page.]

[See Ju dge Holt's letter on another page.] Hon. Wm. D. Bishop, late Member of Congress from Connecticut, succeeded Mr. Hot as Commusioner of Patents. Upon resigning the office he wrote to us as follows: MESSIGS MUSN & Co.:-It gives me much pleasure to say that, dur-ing the time of my holding the office of Commissioner of Patents, a very large proportion of the business ot inventors before the Patent Office was transacted through your agency; and that I have ever found you faithful and devoted to the interests of your clients, as well as eminently qualified to perform the duties of Patent Attorneys with kill and accuracy Very respectfully, your obedient servant, WM. D BisHoP. dient servant, WM. D Візнор.

THE EXAMINATION OF INVENTIONS.

Persons having concerved an idea which they think may be patent ible, are advised to make a sketch or model of their invention, and submitit to us, with a full description, for advice. The points of with the facts, is promptly sent, free of charge. Address MUNN & CO., No. 37 Park Row, New York.

PRELIMINARY EXAMINATIONS AT THE PATENT OFFICE. The service which Messrs, MUNN & CO. render gratuitously upon examining an invention does not extend to a search at the Patent Office, to see if a like invention has been presented there; but is an opinion based upon what knowledge they may acquire of a similar invention from the records in their Home Office. But for a fee of \$5 accompanied with a model, or drawing and description, they have a special search made at the United States Patent Office, and a report setting forth the prospects of obtaining a patent, etc., made up and mailed to the inventor, with a pamphlet, giving instructions for urther proceedings. These preliminary examinations are made through the Branch Office of Messrs, MUNN & CO., corner of F and Seventh streets, Washington, by experienced and competent per-sons. Many thousards of such examinations have been made through this office, and it is a very wise course for every inventor to pursue Address MUNN & CO., No 37 Park Row, New York.

The Patent Laws, enacted by Congress on the 2d of March, 1881, are now in full force and prove to be of great benefit to all parties who are concerned in new inventions.

The law abolishes discrimination in fees required of foreigners, ex cepting natives of such countries as discriminate against citizens of the United States—thus allowing Austrian, French, Belgian, English, Russian, Spanish and all other foreigners, except the Canadians, to enjoy all the privileges of our patent system (except in cases of de-signs) on the above terms. Foreigners cannot secure their inventions by filing a caveat; to citizens only is this privilege accorded.

CAVEATS.

ons desiring to file a caveat can have the papers prepared in th_{θ} hortest time by sending a sketch and description of the invention the Government fee for a caveat 18 \$10. A pamphlet of advice re garding applications for patents and caveats is furnished gratis, on application by mail. Address MUNN & CO., No. 37 Park Row, New York.

INVITATION TO INVENTORS.

Inventors who come to New York should not fail to paya visit to the extensive offices of MUNN & CO. They will find a large collection of models (several hundred) of various inventions, which will afford them much interest. The whole establishment is one of great interest to inventors, and is undoubtedly the most spacious and best arranged in the world.

UNCLAIMED MODELS. Parties sending models to this office on which they decide not to

BO

apply for Letters Patent and which they wish preserved, will pleas to order them returned as early as possible. We cannot enga retain models more than one year after their receipt, owing to vast accumulation, and our lack of storage room. Parties, there fore, who wish to preserve their models should order them returned within one year after conding them to us, to insure their obtaining them. In case an application has been made for a patent the model is in deposit at the Patent office, and cannot be withdrawn.

In upposit at the ratest office, and cannot be withdrawn, (twould require many columns to detail all the ways in which the aventor or Patentee may be served at our offices. We cordially in vite all who have anything to do with patent property or invention to call at our extensive offices, No. 37 Park Row, New York, when any questions regarding the rights of Patentees, will be cheerfully answered.

FOREIGN PATENTS.

Messrs. MUNN & CO., are very extensively engaged in the prepara tion and securing of patents in the various European countries. Fo the transaction of this business they have offices at Nos. 66 Chancer ane London : 29 Boulevard St. Martin, Paris : and 26 Rue des Epe rs. Brussels. They think they can safely say that THREE-FOURTE of all the European Patents secured to American citizens are procured through their agency.

entors will do well to bear in mind that the English law does no limit the issue of patents to inventors. Any one can take out a par ent there.

Pamphlets of information concerning the proper course to be pur sued in obtaining patents inforeign countriesthrough MUNN & CO.22 Agency, the requirements of different Government Patent Offices, &c. may be had, gratis, upon application at the principal office, No. 37 Park Row, New York. or any of the branch offices

SEARCHES OF THE RECORDS. Having access to all the official records at Washington, pertaining to the sale and transfer of patents, MESSRS. MUNN & CO., are at all timeready to make examinations as to titles, ownership, or assignment of patents. Fees moderate.

ASSIGNMENTS OF PATENTS.

The assignment of patents, and agreements between patentees and manufacturers, carefully prepared and placed upon the records a the Patent Office. Address MUNN & CO., at the Scientific American Patent Agency, No. 37 Par's Row. New York. HOW TO MA E AN APPLICATION FOR A PATENT.

Every applicant for a patent must furnish a model of his invention eptible of one; or, if the invention is a chemical production, he must furnish samples of the ingredients of which his compositor consists, for the Patent Office. These should be securely packed, the inventor's name marked on them, and sent, with the Government fees, by express. The express charge should be pre-paid. Smal models from a distance can often be sent cheaper by mail. The safest way to remit money is by a draft or Postal Order on New York, payable to the order of Messrs, MUNN & CO. Persons who live in remote parts of the country can usually purchase drafts from their merchants on their New York correspondents; but, if not conve nient to do so, there is but little risk in sending bank bills by mail having the letter registered by the postmaster. Address MUNN & CO., No. 37 Park Roy, New York. REJECTED APPLICATIONS.

MESSIF. MUNN & CO. are prepared to undertake the investigation and prosecution of rejected cases, on reasonable terms. The close proximity of their Washington Agency to the Patent Office atfords them rare opportunities for the examination and comparison of re-ferences, models, drawings, documents, &c. Their success in the pros-cution of rejected cases has been very great. The principal portion of their charge is generally left dependent upon the final result. All persons having rejected cases which they desire to have p

ng rejected cases which they lesire to have prose

All persons having rejected cases which they desire to have prose-euted, are invited to correspond with MUNN & CO., on the subject, giving a brief history of the case. inclosing the official letters, etc. MUNN & CO. wish it to be distinctly understood that they do not speculate or traffic in patents, under any circumstances; but that they devote their whole time and energies to the interests of their clients

clients. Patents are now granted for SEVENTEEN years, and the Government fee required on filing an application for a patent is \$15. Other change in the fees are also made as 1010W8 .--

On filing each Caveat
On appeal to Commissioner of Patents\$20
On application for Re-issue
On granting the Extension\$50
On filing a Disclaimer \$10 On filing application for Design (three and a half years)\$10
On filing application for Design (seven years)
EXTENSION OF PATENTS.

Many valuable patents are annually expiring which might readily he extended, and if extended, might prove the source of wealth to their fortunate possessors. Messrs. MUNN & CO. are persuaded that very many patents are suffered to expire without any effort of exten es, their relatives or assigns, as to the law and the mode of proce dure in order to obtain a renewed grant. Some of the most valuable their heirs, may apply for the extension of patents, but should give ninety days' notice of their intention.

Patents may be extended and preliminary advice obtained, by con sulting, or writing to, MUNN & CO., No. 37 Park Row. New York. Communications and remittances by mail, and models by express (prepaid) should be addressed to MUNN & CO. No. 37 Park Row, New York

TO OUR READERS.

PATENT CLAIMS .- Persons desiring the claim of any invertion which has been patented within thirty years, can obtain a copy by addressing a note to this office, stating the name of the pat-entee and date of patent, when known, and inclosing \$1 as fee for copying. We can also furnish a sketch of any patented machine Sudd since 1833, to accompany the claim, on receipt of \$2. Address WUNN & CO.. Patent Solicitors. No. 37 Park Row. New York.

RECEIPTS .- When money is paid at the office for subscriptions, a receipt for it will always be given ; but when subscrib remit their money by mail, they may consider the arrival of the first paper a boun-11de acknowledgement of our recept on of "heir

INVARIABLE RULE.—It is an established rule of this office to stopsending the paper when the time for which it was pre-paid has expired

BackNumbers and Volumes of the "Scientific American."

VOLUMES IV., VII., XI. AND XII., (NEW SE-RIES) complete (bound) may be had at this office and from periodi-cal dealers. Price, bound, \$3 00 per volume, by mail, \$3 75 which in cludes postage. Every mechanic, inventor or artisan in the United States should have a complete set of this publication for reference Subscribers should not fail to preserve their numbers for binding VOLS. I. II., III., VI., VII., IX. and X., are out of print and annot be supplie .

RATES OF ADVERTISING.

TWENTY-FIVE CENTS per line for each and every insertion, pay ble in advance. To enable all to understand how to calculate the mount they must send when they wish advertisements published ve will explain that eight words average one line Engravings will not be admitted into our advertising columns, and, as heretofore, th publishers reserve to themselves the right to reject any advertisemen they may deem objectionable.

STIMERS & ALLEN, CONSULTING ENGINEERS, No. 43 William street (one door above Wall street). New York.— The undersigned beg leave to inform their friends and the mercan-tile community that, having resigned from the Engineer Corps of the Navy, they have opened an office as above, and are prepared to execute designs, prepare specifications, and superintend the con-struction of Marine Steam Machinery of all classes. They will al o give procession al advice upon the proper machinery or all the various classes of steamers which may be required; upon the practic. billty of new design projected by others; and upon the value of new inventions in mechanical engineering. They offer their services as appraisers of the value of Steamers and Steam Machinery, and will act whed desired as the agent of ap-proved new inventions, designed to improve Marine Steam Naviga-tion in any manner. They are not now. nor will they be, connected with any one steam-engine, stabishment, out purpose to maintian an independent posi-tion in the profession; and they hope, by their industry, professional skill, and integrity to secure and retain the condicate of all who may intrust them with their business. 1

MACHINERY FOR SALE.—THE STARRS FIRE-tensive assortment of First-class Machinery, which is composed in part as follows:—

1 225-horse power engine, com-	8 chucking machines.
plete.	5 index machines.
2 steam boilers.	13 rifling machines.
8 trip hammers.	0 power presses.
9 drops.	2 broaching machines.
150 milling ma hines.	1 cutter-grinding machine.
2. edging machines.	Full set of gun and pistol-stocking
85 la hes of all kinds, sizes and de-	machines.
scription.	2 extra steam boilers.
33 drilt presses.	4 blowers.
15 planers.	2 die-sinking machines.
20 screw machines.	And much other valuable ma-
18 barrel-boring and drilling ma-	chinery

chines of the thread of the chines in the chines of the ch chin Also

ISTER'S PATENT BOILER CLEANER.—THE PRO-bave made inquiries in regard to it, that they are now prepared to grant per nits for its use. The Cleaner will do precisely what the inventor claims for it—it will remove rom steam boilers mud or any other sediment. The apparatus is perfectly simple and can be put into any boiler of any shape by a good mechanic, in a few hours. I. It will save its cost a hundred times over in fuel. II. It will save its cost anny times over in preserving its boiler. III. It aves all cost a hundred times over in preserving its boiler. IV. By keeping the boiler constantiy clean, recures a uniform and easy generation of steam. Y is greaterating the avery great extent, the formation of scale on the inner surface of boilers. The Boiler-Cleaner has been tested by the most careful experi-ments, and the proprietors will warrant it to accomplish all tart is claimed tor it. Address DAVID LISTER & CO., ISTER'S PATENT BOILER CLEANER.-THE PRO-

DAVID LISTER & CO., No. 112 Broadway, New) ork.

TAYLUR, BROTHERS & CO.'S BEST YORKSHIRE Iron.-This iron is of a superior quality for locomutive and gun parts, cotton and other machinery, and is capable of receiving the highest finish. A good assortment of bars in stock and for sale by JOHN B. TAFT, sole agent for the U. S. and Canadas, No 18 Bat-terymarch street, Boston.

TNVENTORS' OFFICES.—TO BUY OR SELL PAT-ENTS call or send for circular, with references. D'EPINEULL & EVANS, No. 435 Walnut street, Philadelphia. 13 8*

INVENTORS' AND PATENTEES.—THE UNDER-SIGAED will exhibit, and use their best endeavors for selling in-ventions at the Fairs of Maryland and Pennsylvania Address early INVENTOR-J' OFFICES, No. 435 Walvut street, Philadelphia. 13 3*

 RAN BLOWERS OF DIFFERENT KINDS AND Sizes on hand for sale by 13 13
 DIFFERENT KINDS AND LEACH BROTHERS, NO. 86 Liberty street, N.Y.
 AND

ABORATORY OF INDUSTRIAL CHEMISTRY.-Advices on Chemistry applied to arts and manufactures, etc Plans of inctories and apparatus, consultations on every chemica art, commercial assays. Address Prof. H. DUSSAUCE, Chemist New Lebanon, N. Y. 13 7 res, etc

FOR SALE.—ONE 6-ROLL 11-IN. CYLINDER WOOD One Ax-handle and Spoke Lathe, \$200. One Hub-mortising Ma chine, \$250. One Bed Roll and Chair Lathe, \$225. For all kinds of Wood-working Machinery address J.A. FAY & CO., 13 2* or E. C. Tainter, Succeeding Partner, Worcester, Mass.

NEW BRICK MACHINE-IN SUCCESSFUL OPER ATION since 1854. Common labor, with one breck maker only required. Worked by one man makes 4,000 per day; by horse, 7,400 and 12,000; by steam, 16,000 and 25,000. Cost from \$100 to \$700. For further particulars, in a pa.ph et, giving full instructions on breck-setting and burning, with wood or oal, address, sending four -tamps, 13 5* FRANCIS H. SMITH, Box :56, Baltimore.

A NNULAR (DIAMOND) DRILL. -- THE ANNULAR Drill Company, of New York, are now prepared to fur usb their machines, built in the most thorough manner, and unequaled for rapidity. economy and precision of work The simulative, durabi-ity and heapness of the machine render it superior io anything in use for all purposes of mining, tunneling, quarrying and rock-blast-ing.

ing. The machines can be used by steam or hand power, are easily handled, and can be operated at all angles. For further particulars inquire at the office, or address J. WALES. Treasurer, No. 10 Pine street, N. Y

NOTICE.-GREENBACKS BY THE HUNDRED FOR N any person who purchases the right of Austin's Improved Double-stoo Artificial Leg, the best now made in the United States. Model can be seen at the American Institute Fourteenthi street, on exhibition. Terms low to purchasers. This leg is worn by the in-ventor himself, and all who are like him wil wear no other than his improved leg for comfort and ease in the fitting of the stump in the socket of the artificial leg. For further information concerning State and Territorial Rights, address the inventor, No. 6 Astor Houso, N. Y. 1*

SEAMLESS BRASS TUBES. - A LOT OF SHORT pieces, 28 inches long and under. and 2 inches outs de diameter, of perfect bore from end to end, for sale by the Columbian Metal Works, 13 4* No. 40 Broadway, N. Y.

KENDALL'S SELF-ADJUSTING PISTON PACK-ing. iatented July 1., 1865. On exhibition at the Fair of the American Institute. 13 2

SITUATION WANTED-BY A FIRST-CLASS PRAC-TICAL Mechanical Draughtsman and Engineer, who is " fine penman, coloris, etc. Will superintend the designing, er ction and running of engines and machinery. Highest references from me-cha. ical men. Address ENGINEER, Portsmouth, N. H 13 4*

\$25 A DAY !- AGENTS WANTED TO SELL A idensed. Address SHAW & CLARK, Biddeford, Maine. 13 13

\$900 A MONTH !- AGENTS WANTED FOR SIX City Building, Biddetord, Maine. 13 13

SAFETY MATCHES, WITHOUT PHOSPHORUS OR Sulphur. Recipe, \$75. 13 3* No 89 Washington street, Boston.

NITROUS OXIDE GAS, AS MADE BY OUR NEW Patent, is the cheapest and healthiest anesthetic known. Be-ware of intringements. 13 4* No. 89 Washington street, Boston.

MACHINERY WANTED-1 BROWN & SHARPE'S Gear-cutting Engine; 1 Cam cutting Engine, 10 race or 36 de cams. FOR SALE-1 Iron Planer, new and in good older; 6 feet bed; plane, 24 inches wide; up and down feed; self-operating. Address F. • Box 5/1, Chelsek, Mass.

VALUABLE PATENT ON ROTARY ENGINE FOR Sale. Address GEO. WISTINGHOUSE, Jr., Schenectady, N'Y

THE SUBSCRIBER SOLICITS AGENCIES FOR, AND Consignments of Machines and Implements a spied to the bouthern trade. Has had ten years' experience. Refers to L. Par-sons, No. 125 Water street, N. Y. Address, until Oct. 1, C. W. BELCHER, 1* No. 1,103 West Montgomery avenue, Phila.

PORTABLE SAW-MILLS - CIRCULAR, VERTICAL and Gang-Steam Engines and Boilers, made and sold by WM MONIGOMERY, No. 157 Bioadway N. Y. (successor to the N. Y. Steam Saw-milland M. nufacturing Co). 12 2*

SOLID EMERY WHEELS, SILICATE OF VULCAN-ITE of every size, promptly made or shipped from stock. N. Y. EMERY WHEEL CO., No. 94 Beekman street, New York. 12 4*

FOR SALE-THE PATENTS FOR SELF-CLOSING Door and for Step Ladder. Illustrated in the SOIENTIFIC AMER-ICAN 6 Sept. 2, 1866. Address D. I. STAGG No. 15 Morton street, New York.

PLATINA-WHOLESALE AND RETAIL-FOR ALL purposes. H. M. RAYNOR, Importer, No. 748 Broadway, New York. Platinum Scrap and Ore purchased. 12 4*

FIRST-CLASS MACHINISTS' TOOLS, READY FOR immediate delivery. Photographs sent on application. E. & A. BETTS, wilmington, Del.

PORTABLE ENGINES, SUITABLE FOR THE OIL Regions, from 8 to 20-horse power, with large fire pisce inde-pendent steam feed pump, steam fage, and improved water beater. The most complete and best engines in the market. For particulars address WM. D. ANDREWS & BRO. It tf No. 414 Water street, N. Y.

A NDREWS' PATENT OSCILLATING ENGINES.-Double and Single Engines, from ½ to 125- torse power, fin isned at short notice. Thes: engines leave the shop ready for use require no special found thon; are compact, light and simple, and economical of power. For descriptive pampilets and price list ad dress the manufacturers, W. D ANDREWS & BRO., 11 tf No. 414 Water street, N. Y.

TO SOAP MANUFACTURERS.-PLANS OF FAC-TORIES and Apparatus Processes to prepare the following Soups:-Castl.e, White, Family, Sort, Transparent, Silicated, Fancy, Etc. Analysis of Lyes, Alkales Greases, Oils. Soays Address Prof. H. DUSSAUCE, Chemist, New Lebanon, N. Y. 11 4*

SOAP STONE, FROM THE CELEBRATED HAWKE'S Mountain Quarry, in Blocks or in Slabs of any dimensions, fur-nished in any quantity, at short notice, on application to L. B. DARLING. Sole Proorietor. 11 12* P. O. address, Providence, R. I.

A YEAR MADE WITH STENCIL PAYN, Steel Letter Cutter, corner Church and Cherry streets, Bur-Ungton, Vt.

SIX THOUSAND AGENTS WANTED, TO SELL SIX New Inventions, of great value to families; all pay great profits. New Inventions, of great value to families; all pay great profits. Send 15 cents and get 30 pages. or 25 cents and get 30 pages, and a sample gratis. [9 12²] EPHRAIM BROW-, Lowell, Mass.

DYNAMOMETERS OF ANY REQUIRED POWER, indicating from 5 pounds to 500 pounds, or from 25 pounds to 1600, may be found at FAIRBANK'S & CO.'S SCALE WARE-HOUSE, No. 220 Broadway, N. Y. 610

BALL & CO., MANUFACTURERS OF ALL KINDS of Wood-working Machinery-laners Sash Molding and 'len-oning Machines, Puwer and Foot-mortising Machines, croil Sawa, Saw Arbors, tulleys Etc. All room the late t inproved patterns. For parti ulars see our illustrated catalogue. R. BALL & CO., Worcester, Mass. 6 10*

A VALUABLE PATENT FOR SALE.-ADDRESS s. M. GOFF, East Addison, Addison Co., Vt. 69*

FOR WOODWORTH PATENT PLANING AND MATCHING MACHINE, Patent Siding and Resawing Ma-chines, address J. A.FAY & CO., Cincinnati, Ohio. 8 19

A SAFE STEAM BOILER.—THE SUBSCRIBER IS A prepared to receive orders for the "Harrison Steam Boiler," in sizes to suit purchasers. The attention of manufacturers and oth-ers is called to this New Steam Generator, as combining essential divantages in absolute safety from destructive explosion, first cost, and durability, in economy of fne', facility of cleaning and transpor-tation, etc. not possessed by any boiler now in use. May be seen in tise at the following places in Philadelphia.—Wm. Sellers & Co.'s Foundery: Stephen Robburs's Rolling Mill (2 boilers): S. W. Cattell's Woolen Mill (2 boilers): Lewis Taws. Brass Foundery ; Girard Flour-ing Mill, Ninth street: G. W. Simons & Bro., Jewelers, Sansom street; Murphy & Allison's Car Factory; Pennsylvania Hospital for the In-sane : The House of Refuge; Hichard Garsed's Cotton Mills, Frank-iord (2 boilers); Savige & stewart. Chemical Works, Fr.nkford; Sel-sor Cook & Co., Tool Factory, Germantown, American Wood Paner Works. In Pottsville, at G. W. Snyder's Foundery. In schuylkill boilers). In Comden, N. J., Machines Shop of Camden and Atlantic Bailroad. In Dover. N. J., Cool Mines Le, Oram, Superintendent. In Erookkyn, N. Y. Fiber Disintegrating Commany's Paper Works. In Willamsburgh N. Y., Charles Illig's Brewery. In Synause, N. Y. Sweet, Barnes & Co., Steel Works. In St. Louis Mo, Fiber Disintegrating Company's Paper Works (2 boilers). In Wyandotte, Mich., Durfee's Lumber Mills (2 boilers). In Wyandotte, Mich., Durfee's Lumber Mills (2 boilers). In Wyandotte, Mich., Durfee's CRAIN SERDADATOR. DEDEEDCTED. AND

BODGE'S GRAIN SEPARATOR, PERFECTED AND found to be far ahead of any Grain Separator in existence. The State of New York is now for sale in large or small quantities. I am also agent for the Eastern States. For information apply to D. D. HODGMAN, 7 12^s Bath, Steuben Co. N. Y.

SCHOOL OF MINES, COLUMB'A COLLEGE, EAST Forty-ninth tree, New York.-Instruction given in Mathemat ics, Mrchanics, Physics, General and Analytical Chemistry, A say-ing, Mineralozy, Geology. Metallurgy, Technology. Mining Engineer-ing, Machines, Crawing, Mining Surveying, Etc. School is well sup-plied with Laboratories, Collections, Etc. Gives the Degree of Mining Engineer. For further information and catalogues apply to Dr. C. F. CHANDLER, Dean of the Faculty. 8 8 tf

BRASS WARPING MILL HECKS, WITH STEEL Fyres, ma'le to order. Address THOS. LAMB, No. 2,027 Frank ford Road, Philade phia. 86*

CAPITALISTS SHOULD TAKE NOTICE THAT A preliable Agency, where patented inventions can be eximined py practical men, is established at No. 119 Nassau street, Room 10. 8 1^{str} J. H. BEARDSLEY, Proprietor.

DAMPER REGULATORS-GUARANTEED TO EF-TECT a great saving in fuel, and give the most perfect regu-arity of power. For sale by the subscribers, who have established their exclusive right to manufacture damper regulators, using dia-paragms or flexible vessels of any kind. CLAEK'S PATENT STEAM AND FIRE REGULATOR COMPANY, No. 117 Broadway, New York. XIII 10 26*

 Image: Construct of the second sec

purpo ... Whips; F Monedust

CNOW'S PATENT SAFETY GOVERNOR AND VALVE SNOW'S PATENT SAFETY GOVERNOR AND VALVE COMBINED. Patented Oct 11, 1839. Reissned May 13, 1862. Manufactured only by the undersigned. The Executors of the Estate of Joseph Hall, deceased, would announce that they will con-time the manufacture of Snow's Patent Safey Governor and Valve Combined, and will be prepared with increased facilities to fill or-fore promothy. This is the only Governor in market capable of shutting off the steam and stopping the entre in case of accident, such as breaking the crank or shart or parting of the belt. We also manufacture Governor's for Portable Engines. which, in point of efficiency cannot be excelled. Circulars and Price Lists furnished on application. Address all orders as below. F. W. GLEN, M. E. Pochester, N.Y. July 1, 1865.

ROSS'S NEW PATENT OIL CUP, FOR LUBRICAT-ING the Cylinders of Steam Engines This is acknowledged by all who have used ut to be the most durable and obeapest oil cup ever made as it dispenses entirely with the three cocks on the old fashioned oil globes, having two valves which are operated by one lever handle

rashioned oil globes, having two valves which are operated by one lever handle Engine Builders will find it to their advantage to use these cups, s they are both cheap and durable. Send for descriptive circular and price list. Orders addressed to the undersigned will receive prompt atten-tion. Manufacturer of Steam Cocks, Globe Valves, Gage Cocks, Etc., Le high Valley Brass Works, Bethlehem, Pa. Recommended by Hubbard & Whittaker. Burden Engine Works, Brooklyu, and by J. J. Walworth & Co., No. 18 Devonshire street, Boston.

TO MACHINISTS AND MACHINE MANUFACTUR-ERS.-Chas B. Long's Patent Improved Gem or Cog Wheel calculating rules 24 inches long correctly graduated, eiving the num-ber of cogs in figures directly opposite their diameters, for 2,000 dif ferent gears. Price \$5 U.S. currency, sent free. Send stamps for illustrated circular. Address CHAS. B. LONG. 9 12² Worcester, Mass.

A NDREWS' PATENT CENTRIFUGAL PUMPS-CA-and irrigating lands, wr cking, coffer dam, condensers, cotton, w vo and starch factories paper mills, tanneries, and all places where a large and constant supply of water is requirer, these pumps are un ognaled. They are compact, require little power, and are not liable to get out of order. For descriptive pamphet address 1 tr W. D. ANDREWS & BRO., No 44 Water street, N. Y.

CLARK'S PATEN'T FERRULES FOR LEAKY BOILER TTBES.-Diustrated No. 9, Vol. XII., SCIENTIFIC AMERICAN. State Rights for sale. E. CLARK, 321 Spring st., New York. 88*

DR⁴SSURE BLOWERS.—B. F. STURTEVANT, MAN-UFACTURER, No 2 Sudbury street, Boston. Blowers for all purposes where pressure of air is required, su has Cupola Furnaces, Forges Brazine, Eic. Pressure of 1 to 1½ pounds to souare nech easily obtained; runs easily, and warranted to need no .epairs for five years; makes no noise. This Blower will take the place of ordi-nary Fan Blowers, which make pressure of about ½ pound, and run with one-half the power; will take the place of the largest and most expensive Blower sow used in Iron Founderles which make press ure of ½ to ½ lb. Price from \$45 to \$175. Also, Menufacture Fan Blowers of all sizes, up to No. 45, for Steam ships, Iron Mills, Mines. Dry Houses, Etc. 811⁴

THE EIGHTEENTH ANNUAL EXHIBITION OF THE Maryland Institute of Balt.nore, for the Mechanic Arts, will commence on Monday Evening, the 2d of October, and continue to Monday Evening, the 30th of ctober 1865. The hall will be open for the reception of goods on Monday, the 25th of September. Goods for Competition and Premium must be deposited before Thursday Night, the 22th of September. Circuitars, cumbracing details, may be had of the Actuary at the In-stitute. munications addressed to the undersigned, or Joseph Gibson ry, will be promctly attended to. W. W. MAUGHLIN, Ch.irman Committee on Exhibition.

TOR DANIELLS'S PLANING MACHINES, CAR MOR-TISING, Boring Machines, Car-Tenoning Machines, Car Planing and Beading Machines, Etc., a'ddress J. A. FAY & CO., Cincinnati, Ohio. 3 1y

J. A. FAY & CO., CINCINNATI, OHIO. Patentees and Manufacturers of all kinds of PATENT WOOD-WORKING MACHINERY of the latest and most approved description, p rticularly designed for Sab, Blind and Poor, Ship Yards, Wheel Felly and Spoke, Stave and Barrel, Shingle and Latb, Planing and Resawing Circulars.

Ship ratus, Raliroad, Car and Agricultural Shops, Wills, Etc. Warranted superior to any in use. Send for Circe'lars. For further particulars address Corner John and Front stree Circeinnati. C

Who are the only manufacturers of J. A. Fay & Co.'s Patent Woo working Machinery in the United States.

STEAM GENERATORS AND ENGINES.—THE AMER-ICAN Safety Steam Engine Company are manufacturing Bray ton's Patent Steam Generators and Engines. There is a saving of 25 per cent in fuel over ordinary engines and bollers and they cost but little to keep them in rep ir There is no possibility of exploring the generator. For particulars and circular address GEO. WOOD-MAN, Treasurer and Agent, 84 Washington st. Boston 212*

N. C. STILES'S PATENT POWER FOOT AND DROP for a circular. I Vol.XIII.52* West Meriden, Conn.

STEAM ENGINES-WITH LINK MOTION, VARIA. BLE automatic cut-off, of the most approved construction; Mil Gearing, Sh fting, Hanger, Etc. Address M. & T SAULT, 126* New Haven, Conn.

TNVENTORS' EMPORIUM, NO. 37 PARK ROW, N. Y -New and useful inventions manufactured, introduced and solo on commission. Agents wanted. [8tf] RICE & CO.

HARTMANN & LAIST, CINCINNATI, OHIO; MANU-facturers of Glycerin Acetic Acid. Grape Sugar and Sirup. 1 26*

WHEELER & WILSON, 625 BROADWAY, N. Y.-Lock-stitch Sewing Machine and Button-hole Machine. 511

ANCOCK'S PATENT STEAM BLOWER.—THIS Instrument, after two year's use has proved a perfect success. I is the cheapest appliance for increasing the steaming capacity of boilers where there is a defective draft, or where cheap fuel is re-quired to be used, like the screenings of anthracite or bituminous coals, screenings from coke, tanner's spent bark sawdusr, tanner's chips, sharings, etc. I requires no attachment to any other motor than the boiler; is noiseless, and requires no room available (or other purposes. Send for a circular. F W. BACON & CO., 12*

Oill' Oill' OIL For Railroads, Steamers, "d for machinery and Burning PEASE'S Improved Engine Signal, and Car Oils, informed and re commended by the highest authority in the United States and Eu rope. This Oil porsesses qualities vitally essential for ubricating and burning, and found in no other oil. It is offered to the public upon the most reliable, thorough, and practical test. Our most skillu' engineers and machinists pronounce it superior to and cheaper than any other, and the only oil that is in all cases reliable and will not "superior to any other they have used for machinery." For sale oils by the Inventor and Manufacturer, F. S. PLASE, No 61 and 63 Main street. Buffalo, N. Y. N. B.--Reliable orders filled for any part of the world. Itt

TRIP HAMMERS. Parties using or intending to erect Trip Hammers are invited to call and examine the Hotchkiss Patent Atmospheric Hammer, made by CHARLES MERRILL & SONS. No. 556 Grand street, New York 'They are run by a belt; occupy 2½ by 4 feet space: strike 200 to 400 blows per minute, according to size, and, the hammer run-ning in sildes, each blow is square and in the same place. Die work can be done under them more rapidly than under a drop, and for swaging it is unequaled. They are very simple in their construc-tion, under perfect control and require much less power than any other hammer. Send for a circular illustrating the hammer, which gives full particulars. 1 tf

2,000 EOLTS PER DAY CAN BE MADE ON PATENT MACHINES. Also Rivets and Spikes of all kinds

HARDAWAY & SONS, Philadelphia, Pa.

REFERENCES. Jas. Rawland & Co., K ensington Iron Works, Phila. Tiers & Bradsh aw, Mount Pleasant Foundery, 961 Beach st., Phila Jas. W. Landel & Co., 966, 65 62 Beach st., Phila. Chouteau, Harrison & Valle, Leclede Rolling Mill St. Louis. 1 tf

PATENT EXCHANGE - TO BUY OR SELL PATENTS call or address PATENT EXCHANGE, 12 tf No. 229 Broadway.

GROVER & BAKER'S HIGHEST PREMIUM ELAS-TIC Stitch Sewing Machines, 495 Broadway, New York. 1 tf

 Image: Construction of the second s

HOWE SEWING MACHINE COMPANY.-ELIAS HOWE, Jr., President, 629 Broadway, N.Y. Agents wanted.5tf

FOR FIRST-CLASS, EASTERN MADE, WOOD-working Machinery address J. A. FAV & CO., or E. C. TAINT. ER, succeeding partner, Worcester Mass. 77*

 NGERSOLL'S IMPROVED HAY AND COTTON PRESSES.-We make three classes of presses.
 •

 A cheap and exceedingly economical press for farm and plantation use; are very compact, easily handled, and readily put together for use, and possess superior advantages for shipping. Second-Horse Powers.
 •

 These have met with much favor, and are highly commended wherever used.
 Third_SCREW Darson

These have met with much lavel, and are highly commended wherever used. Third-SCREW PRESSES. These find large sale in foreign markets. It is a complete and su-perior machine for packing Cotton, Wool, Hides Hair, Hemp, Etc. Also a very popular, licht and cheap machine for Sawing Down Trees. Weight of machine for sale and rich barchine for Sawing Down Rights of this machine for sale and rich parcains offered, Please write for catalogue and further information to INGERSOLL & DOUGHERTY, 1 12*eow Green Point, Kings Co., N. Y.

A LCOTT'S CONCENTRIC LATHES.-FOR BROOM, Hoe, and Rake Hand les, Chair Rounds, &c.-Price \$25; and all other kinds of Wood-working Machinery, for sale by S. C. HILLS, No 12 Plattstreet, New York.

FOR WHEEL, FELLY AND SPOKE MACHINERY Spoke Lathes, Hub Mortising and Boring Machinery, Etc., ad dress J. A. FAY & CO., Cincinnati, Ohio.

A MESSIEURS LES INVENTEURS.—AVIS IMPORT-qui préféreraient nous communiquer leurs inventions en Français, et eurent nous addresser dans leur langue natale. Envoyez nous un dessin et une description concise pour votre exemen. Toutes com munications seront reques en confidence. Scientatio American office N. Sark-Row, New York.

FIRST-CLASS IMPROVED WATER POWER, capable of running 14 set woolen machin ry, for sale, situated all mule from Railroad tation, and 28 miles west of Milwaukee. ess H. M. HICKOX, Genesee Station, Wis. 10 4* one-. Addr

PATENT DRILL CHUCKS-ONLY 7-8TH INCH IN diameter. holding from \$16th down to 1-100th. They are made of the best steel, and hardened; are light, true and strong. Address THOS. H. WORRALL, Lawrence, Mass. 95*

BICK ! BRICK ! BRICK !-THE BEST AND MOST improved Power-press Brick Machines, worked by eith r horse or steam power, and now making nine-trints of all the brick used n the City of New York and its surroundings, ean be had by ap-plying to 8 16* R. A. VERVALEN & CO. Haverstraw, Rockland Co., N. Y.

RUBBER FACTORY FOR SALE.—THE LAMBERT-Factory at a ver 'low price, and on favorable terms. It is now in successful operation and in complete order. The Machiner. con-sisting of Washers, Grinders, Glenders. Currers, Etc. are equal to all purposes for cerrying on the manufacture of Robber Goods in the various branches. The location has all the advantages of cheap labor. fuel and transportation to Philadelphia and New York. by Canal or Railroad. Water is supplied in abundance from a mour-tain spring, and carried through the factory. This is a tare opper-tunity offered to any party wishing to corry on the Rubber busines. Apply in person or by letter for further information to INGHAM CORVERL. Pres L. M. Co., August 10. 1865.

POKE AND HANDLE MACHINERY.--THOSE DE-SIRING to purchase the best machine in the United States for making Spokes, Yankee AX Handles, Plow Handles, and irreruba forms generally, should send for cut and des rimion to E. K. WISELL, Manufacturer and Patentee, at Warren. Ohlo 9 6*

\$150 A MONTH MADE BY DISCHARGED SOL-for our free catalogue containing full particulars. Address S. M. SPENCER, Brattleboro, Vt. 10 4*

STATIONARY AND PORTABLE STEAM ENGINES, Boiler and Tank Work of every description; Suest Plantation Machinery, all kinds; Planers, Lathes, Drills, Boit Cutters and Shao, ing Machines, Boiler Machinery, Shears, Punches, Rolls at Drills, Portable Engines and Lathes constantly on hand. Manufactured by BELLOWS & WHITCOMB. 9 12*

WATER WHEELS.—THE HEI.ICAL JONVAL TUR-BINE, Patented by J. E. STEVENSON, Hydraulic Engineer. 200 Broadway, N. Y., is being extensively manufactured and adopted in first class mills throughout the country. Address as above. 95

NEEDLES.-SAND'S NEEDLE CO., MANUFAC-TURERS of Machine Spring Needles. These nee dles are made by patented machinery, and consequently we claim a uniformity of spring which cannot be obtained in the ordinary way of making. Address, with two samples inclosed, SAND'S NEEDLE COMPANY, Laconia, N. H.

THOMAS ANTISELL, M. D., ANALYTICAL AND Consulting Chemist (Late Chemical Examiner in U. S. Patent Office Washington, D. C) Chemical investigations made and ad-vice given on unperfected inventions. Analysis made; Ores and Vineral Lands Examined. Address Georgetown, D. C. 4 12*

TRON PLANERS, ENGINE LATHES, DRILLS AND other machinists' tools, of superior quality, on hand and finish, ing, for sale low. For description and price address NEW HAVEN MANUFACTJRING COMPANY, New Haven, Conn. It's

FOR WOODWORTH PATENT PLANING ANI MATCHING MACHINES, Patent Siding and Resawing Ma chines address J. A. FAY & CO., Cincinnati, Ohio. 3 1y

BOILER INCRUSTATIONS.—A MOST VALUABLE discovery and perfect remedy for the removal of scale in fresh and sait-water boilers. Has been thoroughly tried, with perfect suc-cess. High testimonials and circular furnished on app 'leation to $\preceq 512^3$ TEMPLE & FITCH. Bridgeport. Conn.

POWER FOR RENT.-WE WI L RENT SHOP Rooms, with from 1 to 100-horse power, as wanted. Terms very reasonable. Rooms light, airy, comfortable, and suited for every work Heated by steam. Located in Baltimore. Address MERRILL PATENT FIRE-ARM CO., Baltimore. 6 8*

SETS, VOLUMES AND NUMBERS. Entire sets, volumes and numbers of SCIENTIFIC AMERICAN Old and New Series) can be supplied by addressing A. B. C., Box No 73, care of MUNN & CO., New York.

\$2,000 A YEAR MADE BY ANY ONE WITH The Presidents, Cashiers and Treasurers of three Banks indorse the circular. Sent free with samples. Address The American Stenci Tool Works, Springfield, Vt. 1 tf

CAN I OBTAIN A PATENT ?-FOR ADVICE AND instructions address MUNN & CO., No. 37 Park Row, New York, for TWENTY YEARS Attorneys for American and Foreign Patents Caveats and Patents quickly prepared. The SCIENTIFIC AMPERICAN \$3 a year. 30,000 Patent Cases have been prepared by M. & Co.

REYNOLDS' TURBINE WATER WHEELS._COM PETENT men are employed to measure streams, make plans, and put in flumes, wheels, and gearing. TALLCOT & UNDERFILL No. 170 Broadway, New York. 1 XIL.15*

HOLSKE & KNEELAND, MODEL MAKERS. PAT ENT Office Models, Working Models and Experimental Ma chinery, made to order at 528 water street, near Jefferson street New York. Refer to Munn & Co., SCIENTIFIC AMERCAN Office. 1tf

SCREWS.—COMSTOCK, LYON & CO., OFFICE NO. 74 Beekman street, N.Y., manufacture Turned Machine Screws (a superior article to a headed screw, of all sizes under ½ inch in di-ameter, 3 inches long. Also Steel, Iron and Brass Screws for Guns, Pistols, Instruments, Trusses, Artificial Limbs, Etc., of the finest quality, to order. 111*

Bur Beachtung für deutsche Erfinder.

Jur Bragtung fur deutiche Erfinder. Die Unt weichneten haben eine Anleitung, bie Erfindern bas Ber-halten angebt, um fich ihre Patente zu führern, herausgegeben, und berahfolgen soch entigt mit ber englichen Sprache befannt flich, fönnen ihre Mittheltungen in ber beutichen Sprache machen. Elizien von Erfindungen mit turgen, beutlich geschriebenen Beschreibungen beliebe man zu abbreffiren an

Munn & Co., 37 Part Row, New-York. Dafetht ift au habens Die Naturi for

Die Patent-Befebe der Vereinigten Staaten,

Pit putti-Stein von verterungien von under neht ben Regeln und ber Geschäftsordnung ber Patent-Office und Auleitungen für ben Erfinder, um fich Patente zu fichern, in den Ber-Staaten jowohl als in Europa. Kerner Ausgüge nis ben Patent-Gelesen frender Länder und barauf bezingliche Rathfoläge; ebenfalts aussiche Winte für Erfinder und folde, welche patentiren worden. Preis 20 Eds., per Poff 25 Ess.

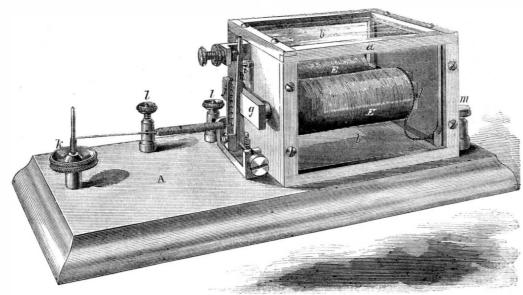
The Scientific American.

Improved Electro-Magnet.

The telegraph has become so extensive that the manufacture of the apparatus employed is quite an important industry. In the Morse system-which is the one in universal use in this country-the electromagnet may be called the central, or main part of the apparatus. A short rod of soft iron is wound with a coil of insulated wire, and then, so long as a current of electricity is passing through the wire, the iron is a magnet. The circuit may be a foot or one hundred miles in length, and any break in the wire in any part of its length of course stops the current, when the iron ceases to be magnetic. The magnet may be placed in New York and the current may be broken in information in relation to it may be obtained by ad-

fiftieth of an inch in width, but in this helix they are only one eight-hundredth of an inch, and have been wound one-thousand-and-seventy-ninth of an inch. As the power of the current in inducing magnetism in the iron core depends upon the number of convolutions and their proximity to the core, the advantage of this more compact winding is manifest. We are told that Professor Page pronounces this the most valuable improvement that has been made in the electro-magnet since the introduction of the long fine wire.

This invention was patented through the Scientific American Patent Agency, Aug. 1, 1865, and further



BRADLEY'S RECEIVING MAGNET

Albany, and by successive breaking and reforming, | dressing the inventor, Dr. L. Bradley, at No. 7 Exsignals may be transmitted. In this way all our telechange Place, Jersey City, N. J. graphing is done.

The magnet here illustrated is wound with naked wire, the only insulation being the blank spaces be-

tween the several convolutions, the courses being sep-

arated by a wrapper of thin paper. By this modifi-

cation a given length of wire gives a greater number

of convolutions, and they are brought nearer to the

central core, thus, with a given resistance to the cur-

There are also several minor improvements which

will be seen by examining the engraving, in which A is

the marble base, a a the brass frame of the box, b bthe glass plates forming two sides and the top of the

box, d the keeper or back bar of the magnet, E E the helices, seen through the glass plates, g armature, h armature lever, i i the platinum points for opening

and closing the local circuit, j small ratchet bar on which the adjusting spring may be raised or lowered,

K adjusting stand, *l l* screw cups for the local circuit,

being connected with the platinum points, m m screw

cups for main circuit (only one visible in the cut), being connected with the fine wire of the helices. The minor advantages are thus set forth by the in-

The anvil which receives the stroke of the armature

being in one side of the box, ample sound is given to be read without the use of a local battery and sounder. The adjustments are effected with ease and facility,

the most important of them being enlarged in its range by the ratchet bar, j. The adjusting stand, K,

is peculiar, having a metal tube passing through the

base and about one-tourth of an inch above-that portion above being slotted. A milled-edge wheel,

having a hub which is nicely fitted upon the tube and

resting upon the base, has a steel wire spindle which

extends above the wheel for winding the cord of the

spring upon and down through the center of the

wheel and hub, and through the tube. The spindle

is made fast in the wheel and hub, and turns in the

tube. This compound joint of spindle within the tube,

and tube within the hub, gives double friction, which

may be increased at pleasure by opening or closing

But the characteristic peculiarity of this magnet is

the naked wire of the helices. When the wire is wound

with silk the spaces between the convolutions are

the slot in the upper end of the tube.

ventor:

rent, increasing the power of the magnet.

MARKLAND'S COAL SCUTTLE.


The chief point of novelty in this invention lies in the substitution of one material for another. Very often as much ingenuity, or at least benefit, can be attained in this way as in devising the most costly machine.

It is well known to all who use such articles that common coal scuttles rust out at the bottom, so that, while the other part is perfectly good, the scuttle has to be thrown away. In this utensil the bottom is



made of wood, of a proper thickness, and nailed to the body, and it is claimed by the inventor that it will wear much longer, and can be made in half the time; where a galvanized top is used the scuttle is claimed to be almost indestructible. It was patented Nov. 1, 1864, by Thomas T. Markland, Jr., Philadelphia, Pa. For further informaton address Markland & Co., No. 835 Ellsworth street, Philadelphia.

BAT MANURE.--- A large deposit of guano, the produce of bats, has been discovered in a natural cave eight miles distance from Vesoul, in the Department of the Haute Saone, France. It is estimated at about 800 cubic meters in bulk. A French chemist has anfrom the three-hundredth to the one-hundred-and- alyzed and pronounced favorably upon it.



This valuable journal has been published nineteen years, and during all that time it has been the firm and steady advocate of the interests of the Inventor, Mechanic, Manufacturer and Farmers, and the faithful chronicler of the

PROGRESS OF ART, SCIENCE AND INDUSTRY

The SCIENTIFIC AMERICAN is the largest, the only reliable and most widely-circulated journal of the kind now published in the United States. It has witnessed the beginning and growth of nearly all the great inventions and discoveries of the day, most of which have been illustrated and described in its columns. It also contains a WEEKLY OFFICIAL LIST OF ALL THE PATENTS CLAIMS, a feature of great value to all Inventors and Patentees. In the

MECHANICAL DEPARTMENT

a full account of all improvements in machinery will be given Also, practical articles upon the various Tools used in Workshops Actories. HOUSEHOLD AND FARM IMPLEMENTS; and Manufact

this latter department being very full and of great value to Farmers and Gardeners; articles embracing every department of Popular Science, which everybody can understand. WOOLEN, COTTON AND OTHER MANUFACTURING INTERESTS

will have special attention. Also, Fire-arms, War Implements, Ordnance, War Vessels, Railway Machinery, Mechanics' Tools, Elecchines, Hydraulics, Pumps, Water Wheels, etc.

STEAM AND MECHANICAL ENGINEERING will continue to receive careful attention, and all experiments and practical results will be fully recorded.

PATENT LAW DECISIONS AND DISCUSSIONS

will, as heretofore, form a prominent feature Owing to the very large experience of the publishers, Messrs. MUNN & Co., as solicit-ORS OF PATENTS, this department of the paper will possess great in-

the Publishers feel warranted in saying that no other journal now published contains an equal amount of useful information while it is their aim to present all subjects in the most popular and attractive manner

The SCIENTIFIC AMERICAN is published once a week, in convenient form for binding, and each number contains sizteen pages of useful reading matter, il'ustrated with

NUMEROUS SPLENDID ENGRAVINGS

of all the latest and best inventions of the day. This feature of the journal is worthy of special notice. Every number contains from five to ten original engravings of mechanical inventions, relating to every department of the arts. These engravings are executed by artists specially employed on the paper, and are universally acknowledged to be superior to anything of the kind produced in this country

TERMS OF SUBSCRIPTION.	
erannum\$3	00
ix months 1	50
1	00

also, reliable practical recipes, useful in every shop and household, Two volumes each year, 416 pages-total, 832 pages, COPIES SENT FREE. Address, SPECIMEN

MUNN & CO., Publishers, No. 37 Park Row, New York City.

PATENT AGENCY OFFICE.

MESSRS. MUNN & CO. have been engaged in soliciting Americau and Foreign Patents for the past eighteen years. Inventors who wish to consult with them about the novelty of their inventions are invited to send forward a sketch and description. If they wish to get their applications into Munn & Co.'s hands for prosecution they will please observe the following rules:-

Make alsubstantial model, not over one foot in size. When finished, Make a substantial model, not over one foot in size. When finished, put your name upon it, then pack it carefully in a box, upon which mark our address; prepay charges, and forward it by express. Send full description of your invention, either in box with model, or by mail; and at the same time forward \$16, first patent fee and stamp taxes. As soon as practicable after the model and funds reach us, we proceed to prepare the drawings, petition, oath and specification, and state for a state of the state of th

and forward the latter for signature and oath. Read the following testimonial from the Hon. Joseph Holt, for-merly Commissioner of Patents, afterwards Secretary of War, and now Judge Advocate General of the Army of the United States:-

Now Judge Advocate General of the Army of the United States:-MESSES, MUSN & Co.:-Tt affords me much pleasure to bear testi-nuous to the able and efficient manner in which you discharged your nuosas Solicitors of Patents, while I had the homor of holding the office of Commissioner. Your business was very large, and you sus-tained (and I doubt not justly deserved) the reputation of energy marked ability, and uncompromising fidelity in performing your pro-fessional engragement: engagements. Very respectfully, your obedient servant,

J. HOLT. For further particulars see advertisement inside, or send for Pamphlet of Instruction. Address MUNN & CO., No. 37 Pars Row New York City.

FROM THE STEAM PRESS OF JOHN & GRAY AND GREEN.