

A JOURNAL OF PRACTICAL INFORMATION IN ART, SCIENCE, MECHANICS, AGRICULTURE, CHEMISTRY, AND MANUFACTURES.

Vol. II.—No. 26.

NEW YORK, JUNE 23, 1860.

NEW SERIES.

STEAM FIRE-ENGINE FOR RUSSIA. Owing to the great number of wooden structures which were originally erected in the cities and villages of our country when it was new and timber so abundant, their combustible character naturally led to frequent and extensive conflagrations. To prevent and mitigate such cvils, the energies of our people were aroused, and their natural mechanical genius was excited ; and as a consequence, they became the inventors and builders of the most efficient hand fire-engines in the world. These were divided into several classes, and with some variations, generally consisted of two upright pumps, situated opposite one another, at the rear of a long water box placed on a carriage, and connected with a suction pipe

air-chamber to the hose and nozzle. The pumps had two valves-an inlet and discharging one. Some of these were furnished with springs, but the most common kind were simple flap valves. The suction valve opened into the cylinder, the discharge one opened outwards, thus forming a force prinp. The two pumps were operated by a long horizontal lever or brake at each side, united by cross arms to an oscillating central shaft supported in bearings. The engine therefore was a Targe double force pump, by which a continuous stream of water was forced through the hose upon a fire by a row of men at each side working the brakes up and down as most of our readers have no doubt seen. Engines of this character, and of various capacities, are still made and used; but in cities and large towns, they are being rapidly superseded by steam fire-engines, in the construction of which some of our mechanical engineers have already obtained a world-wide celebrity. The

annexed engraving represents the one which has been recently built for Messrs. Winans, Harrison & Winans, of St. Petersburg, Russia, by Messrs. Ettenger & Edmond, of Richmond, Va., and wherever it goes it will carry with it credit to the builders and to our country. The workmanship of it appears to be firstclass as regards strength, beauty of finish, and efficiency. The boiler is a vertical-tubular, with an extensive heating surface, so as to generate steam rapidly. The entire machinery is secured on a strong four-wheeled spring truck; and the whole arrangement embraces great simplicity and compactness. Pressure and water gages, and every other device necessary to secure safety, convenience and efficiency, have been provided.

This engine was built from designs made by Mr. Alexander McCausland, and has proved itself equal in every respect if not superior to any engine of its dimensions heretofore built. The boiler, while running at an ordinary rate, is about twenty horse power; it is easily managed, and has the advantage of working very dry steam, not raising its water as most engines of the same

class do. There is one 9-inch steam cylinder, with the steam chest beneath, and the valve is so arranged that, in case of any water working over from the boiler, it will work its own way out without having to open the cylinder cocks. The valve is worked by an eccentric on the fly-wheel shaft, in connection with a rockarm, as on ordinary engines. The stroke of the engine is 15 inches. The pumps are of gun-metal, and set one above the other, and are reciprocating in their action, the cross-head of the engine being made in such a way that the piston rod from the steam cylinder is fastened in the center; the two pump pistons take hold, one above the other, below the steam piston, while the side or connecting rods take hold of the ends which project over the sides of behind and a discharge pipe before leading through an the frame, and give motion to the fly-wheels. One of the ed; in 10 minutes, an abundance of steam to start was

horses. The engine is furnished with a lamp; also, with a horse and a man-tongue. The boiler is handsomely jacketed with Russia iron, with heavy brass bands; a fly-wheel is on each side of the air chamber, which is tall and handsomely shaped. This engine, altogether, was thought to be equal in looks to any yet made, and the Chief-engineer of the Philadelphia Fire Department, in speaking of it, makes use of the following language:-- "I consider it, on account of its size, one of the best I have ever seen perform; having thrown water 250 feet, which distance was measured in my presence by George Eckfield, engineer of the United States Mint." At a trial in Richmond, this engine was drawn up to a fire-plug on Main-street, and the fire light-

ETTENGER & EDMOND'S STEAM FIRE-ENGINE.

pumps-the lower one-is cast solid in the vacuum chamber, so that, no matter how much the engine is jolted over the streets, the vacuum chamber will never leak. This arrangement of pump gives a chance for the valves (suction valves) to be placed between the pumps, so that the instant the engine changes its direction the water is taken off the valves, leaving them free to act without any dead water on them. A patent has been applied for, to secure this pump to the inventor of the arrangement. The pump valves are ordinary clack valves, and so arranged that one valve will fit in the place of another as well as it does in its own. The two pumps are each 31 inches in diameter, same stroke as the engine, and are equal in area to a 5-inch diameter pump The engine is placed low down on straight axles, and cannot turn over, no matter how fast it may be going while turning corners; the body of the engine rests on six semi-elliptic springs, and rides very easy. It weighs (all complete with wood and water) 6,500 lbs. The back wheels are 4 feet 9 inches high, and the front ones 4 feet 6 inches, and it is easily managed with two

made. The steam was then turned on, and a 1-inch stream was thrown high above the eagle on the American Hotel, and then along Main-street, a distance of 240 feet. It was then taken to the canal, and, while raising its own water, threw a 1¹/₈-inch stream 220 feet, p 11-inch stream 143 feet, en two 4-inch streams 183 fee. each. This trial was made when everything was perfectly new, and the boiler foaming from the grease or oil used in making it. It was pronounced by the Chief-engineer of the Richmond Fire Department worth the whole department put together at a fire. At a subsequenttrial in Philadelphia, it threw the $1\frac{1}{8}$ -inch stream 250 feet, which distance the builders and those present at the trial think cannot be beaten by any 5-inch diameter pump made; and the builders are willing to put their engine alongside of any other of the same capacity for a trial at any time. Steam 15 guaranteed in eight minutes, and the boiler to maintain any pressure required for hours at a time; in

fact to blow-off at 100 lbs. pressure all the time. It is somewhat surprising that the power of steam was not applied at an earlier date to operate fire-engines in our large cities, as it is only a very few years since the first successful one was built and put into practical use. To the city of Cincinnati does the credit of first introducing the steam fire-engine belong. But if our me-chanics have been tardy in applying, and some of our chances have been tardy in applying, and some of our cities rather conservative in adopting steam fire-engines, a spirit is now abroad to redeem our credit, and make amends for past neglects. In Cincinnati, where they were first adopted, no other fire-extinguishers are employed; and St. Louis, Chicago, Philadelphia, Baltimore and New York, are each furnished with several, and the time is not far distant when they will be used exclusively. Sinews of iron and steel never tire, and if the boiler is furnished with food and water, and the ioints lubricated with oil the fire-horse will tire, and if the boiler is furnished with food and water, and the joints lubricated with oil, the fire-horse will obey the behests of his masters and spurt copious streams by day and night, and scream defiance at weariness and sleep. It is much to the credit of Messrs. Ettenger & Edmond, and it affords evidence of their abilities and facilities in building engines, that this one was completed in 70 days from the date when the first line of it was drawn.

OUR SPECIAL CORRESPONDENCE.

The Corn-fields of Kentucky-Straight Rows at the South, Crooked Rows at the North-Cotton' Plantations-Plowing by Women-The Children of the Tropics-"Uncle Tom" and "Yellow Jack'-Novel Agricultural Implements--Southern Manufactures-A Great Invention Wanted.

MESSRS. EDITORS:-At half-past twelve at night, we were called from our rest, and entering the cars by starlight, at one o'clock on Monday morning, May 28th, we were soon whirled away from the banks of the Mississippi among the long straight rows of corn-fields of Kentucky. It is a curious fact that the Yankees, with all their ingenuity, have never learned to plow a straight furrow, while every negro in the South will lay-off a field, however large, without having a bend of a foot in a single row. The furrows are not only straight but parallel, the last one in a field a quarter of a mile square always coming out parallel with the fence. A Virginia farmer, sixty years of age, told me that he never had a short row in one of his corn-fields, in his life. In the new States, whenever you see crooked rows you may know you are among people from New York, New England and Ohio, and whenever the rows are straight. you will find that it is a settlement of Southerners. This accuracy is owing to the method of laying-off the ground. If it is desired to have the rows $3\frac{1}{2}$ feet apart, two stakes are cut, each 7 feet long, one for each edge of the field. One of these is set perpendicularly, 7 feet from the end of the field, and the plowman, proceeding to the opposite edge, makes a mark there also, 7 feet from the end. and runs his furrow straight to the standing stake, operating in a direction to keep the unfurrowed portion of the field at his right hand. Returning, he splits the 7-feet strip with a furrow, thus having round-or, as the Southerners say, "turning haw"-at both edges of the field. The failure of Northerners to learn this simple art is mainly owing to the inveterate conservatism characteristic of farmers-their fondness for walking in the paths of their fathers-but it is also partly to be attributed to their mode of guiding their horses. I think that for driving a team attached to a wagon, the two or four reins used at the North are far preferable to the plan of riding the near-wheel horse and guiding the team by a single line on the near leader, which is in universal use at the South. But, for plowing, the single line is decidedly better than anything else that I have ever seen.

In Tennessee I saw, for the first time in my life, long rows of a broad-leafed plant, just peeping above the ground, looking something like beans. The cotton seed is planted in drills, on ridges about 31 feet apart, generally as soon as the ground is dry enough in the Spring; and after it comes up, it is cultivated sufficiently to keep the field clean from weeds, requiring two or three plowings and sometimes two or three hoeings besides-depending on the dryness of the season. The first operationis the "scraping;" this consists in scraping the earth away from the rows of young plants by means of an implement resembling the plow, in which the share and the moldboard are replaced by a vertical plate of iron set at an angle with the beam, with the forward upright edge bent in a curve. The plants are then thinned by hand and hoed, if need be, when the ground is turned back towards the rows by means of a plow. Steel plows seem to be in general use, manufactured either at Louisville or St Louis. The steel plow has been one of the most valdable inventions, perhaps the most valuable for all the clayey valley of the Mississippi, that has ever been made. This adhesive soil will stick to either cast iron or wood, but steel, of the proper curve and finely polished, will slip through it, requiring half the power and making far better work than the iron moldboard.

In Tennessee we saw the first slaves at work, in gangs of from two or three up to twenty. Men and women were both plowing and hoeing together, all dressed in coarse, white cotton, or that which was once Their movements were decidedly sluggish. white. There is no doubt that the negro is adapted to a hot climate. I have been told (and the assertion has been repeated to me during this ride) that sometimes, in the middle of August, when the negroes stop at noon, instead of going into the shade, they build a fire right in the open field, in order to enjoy its heat in addition to that of the sun! The negro is a child of the tropics. He is also admirably adapted to malarious regions. It is a mooted point whether negroes ever have the yellow fever.

The railroad from Columbus, Ky., just below the | her intended service are Boston, Mass., and Charleston, mouth of the Ohio, to New Orleans is a very good one

and well furnished; the rolling stock is in admirable order. The names of the several manufacturers on our train of cars indicated not only the broad and liberal spirit in which the patronage of the road has been distributed, but also the great extent to which machine and other shops have been established in the country. The locomotive was made at Paterson, N. J.; the tender, at Wilmington, Del.; the passenger cars, at Dayton, Ohio; part of the freight cars, at Augusta, Ga.; and the others, at Charleston, S. C. All the work seemed to be good, and I noticed that the passenger cars, especially, were very thoroughly built, no rattle whatever being produced, but all parts fitting snugly.

But, oh, the dust! It is a very dry time and the clay of this valley, beaten to a very fine powder, is raised in darkening clouds by the lightest breeze, and smothers the unfortunate traveler who rides through it from morning to night. If Mr. Ruttan or any other person has got a plan for ventilating cars and keeping them free from dust, why do not our railroads adopt it? And if he has not, why do not some of our inventors produce one? It would be the greatest benefaction that has been bestowed upon travelers since the invention of the locomotive itself. If no one does it before I get back, I think I shall perform the mighty task myself! I have a plan which is a slight improvement on an invention already made, and which bears the same relation to efforts in this line that Fulton's wheel did to steam propulsion, just the last step to make the thing practicable. I will get a spirited capitalist to join me in the enterprise, take out a patent through your unequaled agency, publish, in your widely-circulated journal, an illustration by your incomparable artists, to say nothing of the transparent description that would accompany it, and having thus conferred an immeasurable blessing upon mankind and realized a great fortune for myself, I will resume my rambles about the world, writing no end of "special correspondence" to the Sci-INTIFIC AMERICAN! в.

New Orleans, La., May 29, 1860.

AMERICAN NAVA ARCHITECTURE [Reported expressly for the Scientific American.]

THE IRON SCREW STEAMER "SOUTH CAROLINA." The hull and machinery of this vessel were built by Harrison Loring, Esq., of East Boston, Mass.; it ranks as a superior vessel of the first class, both in respect to speed and construction. The essential elements of its many parts we herewith annex :-- Length on deck, from fore-part of stem to after-part of stern post, above the spar deck, 210 feet 6 inches; breadth of beam at midship section, above the main wales (molded), 34 feet; depth of hold, 17 feet ; depth of hold to spar deck, 25 feet 3 inches; draft of water at load line, 13 feet 6 inches; tunnage, 1,155 tuns. Her hull is of wrought iron plates (angle iron), $\frac{1}{2}$ to $\frac{3}{4}$ of an inch in thickness, and very securely fastened with rivets $\frac{1}{2}$ and $\frac{3}{4}$ of an inch in diameter, every $2\frac{1}{8}$, $2\frac{1}{4}$ and $2\frac{3}{4}$ inches. Distance of frames apart, at centers, 18 inches. There are 5 keelsons, each 17 inches deep, and shaped I. The floors are shaped Z L; depthl (molded), 41 inches, and are 3 inches in thickness; the same arc connected athwartships, 17 inches in depth, and sided 7-10ths and $\frac{1}{2}$ inch. The shape of her keel is I, 9 inches deep and 3 inches in thickness.

The South Carolina is fitted with one vertical, direct, condensing engine; diameter of cylinder, 62 inches; length of stroke of piston, 44 inches; material of propeller) cast iron.

She is also supplied with one horizontal, tubular boiler; built in 1860, and located in hold, forward of mainmast ; it has water bottom and no blower to furnaces. It has also one smoke pipe and one slip joint to smoke pipe. Bunkers are of iron; water-ways are constructed of white pine, 24 by 14 inches.

The protection against communicating fire from boiler to surrounding woodwork is ample, being of felt, zinc, sheet iron, &c. In addition to these features, it is supplied with one independent steam, fire and bilge pump, bilge injections, side and bottom, and has valves or cocks to all openings in her bottom.

It possesses four water-tight, athwartship bulkheads. and two cargo or loading ports on main deck.

The owners of this vessel are the Boston and Southern Steamship Company, and the particular points of tical skill.

S. C.

U. S. STEAM SLOOP-OF-WAR "SEMINOLE."

As the recent trial trips of this vessel of war have proved extremely satisfactory, and as she is claimed to be a very superior boat in every respect, we deem it advisable to lay before the readers of the SCIENTIFIC AM-ERICAN, the particulars of her construction; they will be found subjoined :- Length on deck, from fore-part of stem to after-part of stern post, above the spar deck, 210 feet; length at load line, 200 feet : breadth of beam at midship section, above the main wales (molded), 28 feet; depth of hold, 12 feet; extent of engine and boiler space, 38 feet; draft of water at load line, 14 feet 6 inches; displacement at this draft, 937 tuns; tunnage, 800 tuns. Her hull is of white oak, &c., and securely fastened with spikes, treenails, &c., of the requisite diameter, in the best possible manner.

The Seminole is fitted with two condensing, backaction propeller engines; diameter of cylinders, 50 inches; length of stroke of piston, 30 inches; diameter of screw 9 feet 6 inches ; length at hub, 2 feet ; expanding pitch of same,, 17 and 18 feet; length at periphery, 1 foot 9 inches; number of blades, 2.

She is also supplied with two of Martin's vertical tubular boilers, whose length are 22 feet ; breadth of same, 10 feet 6 inches; hight, exclusive of steam chimney, 10 feet 3 inches; hight, inclusive of steam chimney, 14 feet 6 inches; number of furnaces in boilers, 12; their breadth, 3 feet; length of grate bars, 5 feet 6 inches; number of tubes in both boilers, 3,685 ; internal diameter of the same, 2 inches; length of these, 3 feet $1\frac{1}{4}$ inch; diameter of smoke pipe, 7 feet 6 inches; hight above grates, 50 feet. Maximum pressure of steam, 50 pounds; maximum revolutions at above pressure, 80; point of cutting off by link motion, variable; weight of boilers with water, 300 tuns.

She has one Pirsson's surface condenser ; also one airpump; diameter of cylinder, 26 inches; length of stroke of piston, 30 inches; she has, also, one fresh water pump; diameter of cylinder, 13 inches; length of stroke of piston, 30 inches; the condenser, air and fresh-water pumps being common to both engines. In addition to these features, she has one auxiliary boiler (Martin's) for donkey pump, two masts ; all the blowout cocks, &c., essentially necessary in a sloop-of-war of the first class.

The hull of this vessel was built by the United States government ; her machinery was designed by Mr. T. T. Rowland, and constructed by the Morgan Iron Works. of this city.

It is certainly very evident that future wars on the seas are to be carried on mainly with vessels of war of this class and tunnage. Small craft, drawing but little water, and being able, by steam to dely wind and tide, are infinitely superior for the practical purposes of warfare, than immense line-of-battle ships and monstrous frigates. Some of the foreign powers are building gunboats drawing 5 to 9 feet of water, and each carrying one gun of the largest caliber. They have proved, on various occasions, to be of much service and great advantage. It is well that this country follows, to some extent, their example, and continues to erect such vessels as the Seminole, Brooklyn, Pocahontas, Iroquois and others, rather than those of the expensive and larger class, such as the Niagara, Susquehanna, &c.

40,

LOWERING HUGE WATER PIPES .- In the Eighthavenue, this city, a huge main pipe for conveying the Croton water is being lowered to suit the change of grading in the street. This is being executed in an ingenious manner while the water is flowing through. In some places the pipe is lowered about 14 feet, in others only a few fect, all to suit the grade. The section of pipe which is exposed and operated upon at one time is about half a mile in length, which affords a long and easy incline in lowering. To provide against accidents from the pipe becoming loose and separating during the operation, and the water thereby permitted to flow out. iron flood gates has been put on at each end, so that the water can be shut off suddenly if required. The pipe is supported on blocks, while the earth is being excavated to the allotted depth around it. after which it is lowered to its seat by screws while the blocks are being removed. The operations are conducted with great care and prac-

THE CORRELATION AND HOMOGENESIS OF PHYSICAL FORCES.

All the forces of nature-motion, heat, light, electricity, magnetism, chemical affinity-have intimate relations, or correlations with each other. These forces engender each other; so that, one being given, we can by putting it into action, produce all the others. This generation or homogenesis of the various forces by each other takes place in definite proportions, or according to the law of fixed equivalents; so that the quantity of any one of these forces expended in the act of generating another force is always represented by a corresponding quantity of the force engendered. Thus, for example, if, to create a mechanical force, we expend, without loss, the quantity of heat necessary to raise a kilogramme of water one degree of heat, the mechanical force produced will be capable of raising, in a second of time, 427 kilogrammes to the hight of a meter; and reciprocally, if, to produce one degree of heat, we expend the force capable of raising a meter in hight, in one second, a weight of 427 kilogrammes, the quantity of heat engendered will be that necessary to communicate, and will suffice to communicate to a liter of water one degree of temperature. M. de Beaumont's machine admirably demonstrates this fundamental principle, which will receive its full development when science shall have become able to define and accurately determine the mechanical, thermal, photogenic, electric, magnetic, and synergic equivalents, as clearly and accurately as it has arrived at determining the chemical equivalents of various simple and compound substances.

But this is not all. In making another step in advance, we have established, as a certain proposition, that the generation or homogenesis of the various forces nature is accomplished by areal transformation of one into another; so that, for example, heat, under given conditions, is transformed into a motive power, into light electricity, magnetism, and chemical affinity; or rather becomes motive power, light electricity, magnetism, and chemical affinity. The beautiful experiment of Faraday, completed and fully developed by Foucault, of a cube submitted to rapid motion becoming hot when this motion suddenly stopped, is the sufficient and certain demonstration of the transformation of the quantity of mo tion into the quantity of heat-a transformation regulated by the principle of equivalents. At length we arrive at the theory or metaphysical reason of these intimate relations of the homogenesis, of these mutual generations or transmissions, always obeying the laws of equivalents. Our profound conviction is, that Mr. Grove and M. Seguin are perfectly correct when they assert that in na ture there are only two things, matter and motion; matter under two forms and submitted to the law of universal attraction; motion once impressed on matter, which cannot augment either in its quantity or in the sum of its active forces, which may be successively transformed and modified.

When a ray of light falls upon a daguerreotype plate, forming part of a galvanic circuit which includes a galvanometer and Breguet's metallic thermometer, there is instantaneously and simultaneously produced chemical affinity on the surface of the plate, an electric current in the galvanometer, an elevataion of temperature in the thermometer, motion in the two needles of the galvanometer and thermometer, &c. As a concrete and striking example of homogenesis, we may instance what we will term the human machine, that masterpiece of creative power. It is sustained solely, first by alimentary provision, composed of carbon, hydrogen, nitrogen, and assimilative mineral principles, then by atmospheric air introduced by respiration. The vital phenomenon, par excellence, is the combustion of carbon and hydrogen by the oxygen of the atmosphere-a combustion which, it appears to us, is summed up in a first disengagement, in a first motion, in a first circulation of µ. Now, observe to what this first motion gives birth: a very intense heat, which maintains our whole body, even in winter, at a temperature of 98° Fah., an electric or nervous current, of which M. Helmholtz has established the existence and measured the velocity; the circulation of the blood in the entire system of arteries and veins; a mechanical force sufficient to transport the entire body which, upon an average, weighs 160 lbs., with a velocity of several yards per second; the muscular force exer-

cised by the various organs which make of an active man one of the strongest animals in creation; chemical affinity under a thousand different forms, with the very complex series of. combinations and decompositions, assimilations and secretions, &c.; evidently, this is not only the correlation of physical forces, it is also their homogenesis, their mutual transformation, their identity in cause and also in nature, &c.

RENDERING TEXTILE FABRICS FIREPROOF.

The large number of casualties which are caused by the very combustible nature of the dresses of ladies, and other wearing apparel, has called the attention of eminent philosophers to provide a cheap and effective preventive against the same, and one of them—Mr. Doebereiner—publishes his ideas on this subject in a long treatise. After having given his advice, in cases of clothes taking fire, to avoid violent emotions, to lay down and to cover oneself up with quilts or anything of this kind that may be on hand, then he describes preventives. Substances have lately come into common use for wood and building materials, but for textile fabrics—which are generally made of flax or cotton—nothing has as yet been proposed which has been used to any extent to render them fireproof.

The principal preventives against the combustibility of textile fabrics, which have been proposed, are borax, alum, soluble glass and phosphate of ammonia. The three first named materials are equally good for coarse, combustible bodies, but they are not fit for the fine woven or knitted fabric. Borax, when it dries, puffs up under the action of the hot smoothing-iron, and it not only renders the fabric hard, but it also comes off in the form of dust. The same thing takes place with alum, which furthermore is liable to render fine textile fabrics brittle, so that they tear when subjected to a slight torsion. Soluble glass renders the fabric hard and brittle, and it acts to a certain extent on the fibers themselves, weakening the same, and causing the fiber to tear very easy.

Nothing of this kind takes place with the phosphate of ammonia. It leaves the fabric, after the same has been dried in the open air or by the hot smoothing-iron, sufficiently soft and pliable with the least effect on the fiber, and it may even be mixed with the paste used for starching. One ounce of this salt is dissolved in one quart of water, and the solution is applied to the fabric either by itself or mixed with the starch, and the fabric is afterwards dried in the open air or by the application of a hot smoothing-iron.

Careful housewives may make an experiment by saturating a worthless piece of linen or cotton cloth with phosphate of ammonia, and they will find that said cloth, on being held over the flame of a lamp or candle, will char after a certain time, but it will not burn except on some places, and then only after several minutes. If dresses, shirts and other articles of linen, cotton or paper, would be commonly treated with phosphate of lime, the danger arising from the catching fire of wearing apparel, bedclothes, &c., would be greatly lessened.

The principal difficulty thus far has been the high price of the phosphate of ammonia, and we will therefore point out several methods by which this salt can be produced in large quantities and at a comparatively small expense. It can be produced nearly pure by treating five parts of pulverized burned bones with three parts of sulphuric acid and twenty parts of water, and adding pure carbonate of ammonia, or it can also be produced from the liquid obtained in the manufacture of glue from bones by treating with muriatic acid. This liquid is neutralised by adding carbonate of ammonia, and after separating the precipitate from the liquid the latter is crystallized by evaporation. The mixture thus obtained of phosphate of ammonia and sal ammonia can be separated by repeated crystallization; but this operation can be dispensed with, as sal ammonia does not interfere with the effect of the phosphate of ammonia, and, to a certain extent, it enhances the quality of making the textile fabrics fireproof.

One ounce of this mixture can be produced for two cents, and when mixed with one quart of water, it will be sufficient for a large quantity of clothes.

[The above is translated from the Breslau (German) Gewerbeblatt, expressly for our columns, and the information should be extended far and wide. There is much scientific and practical information that is exceedingly useful, but is only applicable to certain trades and pro-

fessions; but this is valuable knowledge for every household, and every female in the country should be acquainted with it. If the phosphate of ammonia were commonly employed in all households for treating outer garments made of textile fabrics, we would seldom hear of deaths from clothes taking fire.—Eds.

OUR NATIONAL PROGRESS.

At the period of the Revolution, our population did not exceed 3,000,000, and now it is nearly 30,000,000! In 1850, our total population was 23,191,876, and we had about 1,000 miles of telegraph in operation. The census will be again taken this year, and it is expected that our population will now number about 30,000,000. In this important particular, we have excelled, by rapidity of increase, all nations, whether ancient or modern. At the Revolution, we found but 13 States; but now we have 33 States and 7 Territories. Did mankind ever before witness such magical enlargement as this ?

Our commerce, in 1791, was valued at \$52,000,000 imports and \$19,000,000 exports. In 1858, it amounted to the enormous sum of \$282,613,150 in imports, and \$324,644,421 in exports (specie included). Our exports of cotton alone—a product entirely new since the Revolution — reached the unprecedented value of \$131,386,561.

Our common schools now educate 4,000,000 of individuals annually.

The geographical features of our country are as follows:--

'\$ Mi	les.
Mean breadth of the United States from the Atlantic to the Pacific	480
Length from north to south	
	070 430
Sea coast	
Navigation of the Missigsippi and its tributaries	
Public lands, worth (at \$1.25 per acre)\$1,250,000.	000
Manufactures and mining procuce in 1850	469
Agricultural produce in 1850 1,600,000,	000
Real and personal estate	000

The last three items have been largely increased since the census of 1850; and we think that one-fourth may be safely added to the totals. Our manufactures at that time employed 2,000,000 of persons, at an annual cost of \$233,000,000 for labor.

SPHEROIDAL CONDITION OF BODIES.-M. Boutigny d'Evreux, the gentleman whose work on the "Spheroidal State of Bodies" has gained for him a well-deserved reputation, has just sent to the Academy of Sciences (Paris) a few words of objection to the limited manner in which this spheroidal state is viewed in many works on physics. M. Boutigny objects to the term spheroidal state of liquids, taken exclusively, as solids are likewise susceptible of taking it. Some solids, such as chloride of ammonium, bichloride of mercury, nitrate of ammonia, camphor, iodine, stearic acid, margaric acid, wax, suet, &c., pass directly to a spheroidal state without at first becoming liquid. If a piece of ice be made to take the spheroidal state, and be then thrown upon the back of the hand (in this experiment the product is partly in the spheroidal state and partly solid), one feels, at a very short interval, two very distinct sensations; first, that of a temperature of +208° (nearly that of boiling water), next, that of cold=32°. On operating upon larger quantities, and with the aid of a thermometer, these temperatures are easily determined.

CLEANING GLASSES AND CAPSULES.—There is often a difficulty in cleaning glasses or porcelain capsules to which organic matters have adhered and in course of time become so hard and dry that they resist all solvents. The following process will be found to answer in almost every case:—The spots to be cleaned are moistened with concentrated sulphuric acid, and powdered bichromate of potash is sprinkled upon the acid; the objects are then left standing for some hours (through the night) in a moderately warm place. All organic matters are by this means destroyed, with formation of sulphate of chromium, which may be removed by water with the residue of the acid.—Dingler's Polytechnic Journal.

ARMSTRONG GUNS.—Very great activity prevails in all the Britith arsenals and dockyards. The gun factories are at work night and day on a prodigious scale, forging Armstrong guns of all sizes, from 6 up to 100pounders. It is expected that twelve hundred heavy guns will be ready this year. During the past nine months, forty complete batteries of field rifle artillery have been equipped for service, besides two hundred 40pounders for navy uses.

.

BRAKE FOR STREET RAIL CARS. That increased facilities for commerce and transporta tion cause greater influx of traffic and travel to the principal streets of large cities is indisputably recognized, and where the consequent inconvenience of narrow thoroughfares cannot be corrected, it must be modified, by economizing time and space. Since the introduction of street railroads in some of our principal cities, in place of the antiquated stage-coach, the public have experienced great convenience in the facility of transit-_the sidewalks are relieved from pedestrians and the center of the street from vehicles. Space is thus economized, because omnibuses are in a great degree abolished; while the work heretofore inadequately performed by three of those vehicles is easily accomplished by one can in half the time, notwithstanding jt is concentrated and confined to one channel. The cars being quickly stopped by the application of the brake, the most refractory horses are immediately arrested.

We here present to the notice of our readers an illustration of an improved system of brakes, the object of

which is to lessen, to a great extent, the labor of stopping and starting the cars on street railroads, which consists in employing the momentum of a car to wind up a spring and apply the brakes at the pleasure of the driver, and to apply the counteracting influence of the spring when wound up to the brakes in such a manner that they give the car a forward impulse when relieved, and thus overcome the extra power at present required of the

horses in starting from a "dead stand." For street railroad cars these advantages will be more readily felt, as the cars are continually stopping and starting to receive and discharge passengers, and where passing vehicles are on the track.

The annexed cut represents the bottom of a street railroad car, with the system of brakes applied thereto, which, with a short description, will be made plain to such of our readers as are skilled in this class of inventions.

A represents the flooring of the car body, B, the wheels, C, pedestals in which are hung the axles, B', all of which parts are in common with those of the present construction for city cars.

On the forward axle are keyed two bevel gear-wheels, a a', either one of which is kept in gear with a bevel gear wheel, b, which engages with a spur wheel (not shown in the engraving) that gives motion to a small pinion which, in its turn, actuates the large horizontal ratchet wheel, D, with a rapid motion. On the bottom of the ratchet wheel, D, is fixed a hub, D', having an annular groove in its circumference, in which groove plays the brake block, c, and this block is jointed to a curved arm, E, that proceeds to the rear of the car and connects by a joint to a sliding block, e, which plays longitudinally back and forth in a grooved box, F, and which is acted upon by an elliptic spring, G, so as to be forced forward. H is a curved pawl bar that is also jointed to the sliding block, e, and which is acted upon by the ratchet wheel, D, simultaneously with the movement of the arm, F. Both the bar, H, and arm, E, pass through, and are guided by the slotted hanging bracket, I.

J is a clutch arm that is capable of moving up or down on the ratchet wheel (D) shaft. but which will allow this shaft to turn in it freely until it is clutched with the ratchet wheel, D, where it then fixes the block, c, to the ratchet wheel and causes the block to turn with this wheel and compress the spring, G, which operation brings the wheels gradually to a stand still, and the pawl bar. H, keeps the spring, G, in this compressed state until it is relieved from the ratchet wheel. D. in starting the horses by an arrangement of levers that are connected to the draught pole, g, which levers merely disengage the pawl from the wheel, D, when the spring, G will throw the break block, c, around to its normal position.

After the brake block is applied to the hub, D', it is carried one quarter round and stopped by a wedge bar,

K, which disengages the block and clutch arm, J, from the ratchet wheel; the ratchet is then capable of rotating, but still it is under the influence of the brake block, c.

The application of the brake block to the hub, D', is ffected by a rod, L, that extends from end to end of the car, and a hand lever projecting up from the platform in a convenient position to the driver, with a vibrating yoke plate that actuates the hub of the clutch arm, J; the driver has only to move the hand lever to one side or to the other to apply the brakes.

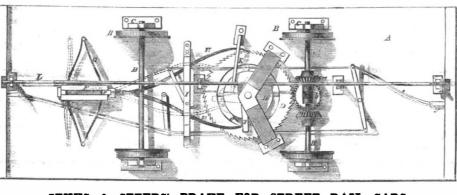
The operation of stopping or starting the car is as follows:-The driver, when he wishes to apply the brakes, moves the lever that is attached to rod, L, which engages the brake block with the ratchet wheel, D, and causes this block to press upon the periphery of hub, D', n consequence of the action of the spring, G, the car is thus gradually stopped. In starting the horses again, they relieve the brake block suddenly, as before described, and cause the spring to act indirectly upon the car wheels, so as to propel the car forward when the movement is kept up by the horses.

understand that manna covers the whole plant leaves and branches. The Arabians have a tradition that the manna mentioned by Moses fell from the clouds upon the plant algul. It is now pretty well understood that the natural constituents of plants do change from one substance to another; as the worm becomes the chrysalis and then the moth, so will starch become sugar, and sugar turn acid at the plant's behest.

Sugar is a most excellent and useful food, and the "sweet tooth" of youth instinctively induces us to eat it at a time of life most befitting the animal economy. One quality, however, of sugar renders it most remarkable-the most important of all vegetable products to man-and that is its convertibility into alcohol or spirit. When sugar is dissolved in water in contact with certain fermenting substances, or when the sweet expressed juice of fruit is allowed to remain exposed for a few days an intestine revolution takes place spontaneously-the saccharine or sugar disappears, and in its place is found that all-potent liquid alcohol. Chemically speaking, the phenomenon of this change was the most difficult, the

most inscrutable of explanation; hence the enormous research of the philosophers for a solution of the problem.

Where the laborers are many, the harvest should be fruitful: and so it has been in this instance. The researches into this elixir of life. or aqua vita, as it is termed, have been the foundation of the most sublime of scienceschemical philosophy. As we have stated, starch is convertible into sugar, and



JENKS & STEERS' BRAKE FOR STREET RAIL CARS.

beautiful illustration of the employment of mechanical instead of animal power, the patent for which was procured through the Scientific American Patent Agency. and any further information in relation to it may be obtained by addressing the inventors, R. W. Jenks, Jr., and F. A. Steers, at Providence, R. I.

10.

SUGAR.

Until a comparatively modern epoch, sugar was neither considered a luxury nor a necessary of life. It is a question whether it was known to the ancients ; but Salmarius in his exercitations upon Pliny, and Matthiolus on Dioscorides, lead us to believe that it was so, and indeed, the former assures us that the Arabs have used the art of making sugar, as we now have it, for nearly a thousand years. In the Bible, allusions are made to "the sweet cane which came from a far country;" but the cane was not cultivated, and the saccharine matter was allowed to ooze out of the cane itself, and to harden like gum. It was known as "Indian salt," and only used as medicine, for which purpose, about 800 years ago, it began to take the place of honey.

Our word sugar is derived from the Arabic soukar, but its Latin name is saccharum, now applied to all sweettasting fluids. The sugar-cane grows in any hot climate, and is supposed to have heen brought into Europe first from the interior of Asia to Cyprus, thence to Sicily, Madeira and the Canaries. The Portuguese and Spanish navigators introduced it into the West Indies and tropical America, whence we now obtain our supplies of sugar.

There are other varieties of sugar produced by different plants. Thus, in North America a large proportion is extracted from the maple tree, and in France from the beet-root. Sugar in plants is analogous to fat in animals : as if it were the end a plant had in view by its vitality to produce and lay up in store within itselfsugar: hence, the subservience of plants to man in this case is self-evident. Nearly every flower-cup contains a minute portion of sugar, which, being gathered by bees. we are familiar with as honey, the peculiar flavor of which depends upon the blossoms it is taken from. Grapes are so full of sugar that, when dried, white crystals of it are found within the fruit, and which may be seen when resins are cut open.

Manna is a kind of sugar which exudes from certain plants (algul) as we see gum does from plum-trees in our gardens; but the analogy is not correct unless we issued.

This comparatively simple improvement is another this often takes place without our cognizance. Potatoes consist of nearly all starch; when "frosted" they become sweet, the starch turns to sugar. Nearly all seeds contain starch; and when they begin to germinate, the starch becomes sugar, fit food for the young plant till it has acquired leaves; thus barley is made to grow. In the hands of the maltster the starch in the barley becomes sugar; the conversion of this malt into liquor, whisky, &c., is then the new garb of sugar.

> The following are the approximate quantities of sugars produced annually in different parts of the world:-Cane sugar, 25,000,000 cwts.; beet root sugar, 3,250,000 cwts.; palm sugar, 2,000,000 cwts.; maple sugar, 405,000 cwts.; manna and honey, 10,500 cwts.

SEPTIMUS PIESSE.

WHALE LEATHER.-Squeezing oil out of stone coal was a thing to be thought of as a miracle that might some day convert the heathen; but to get shoe leather from the skin of a whale is so reasonable a probability, that one is amazed it should not have been long ago attempted. A Frenchman has obtained a patent for whale leather, and remarkably pliant stuff it is. The skin is so thick that, after removing the inner portion, which is spongy, the rem inder is split to make it of the usual shoe thickness. It is remarkably tough, but as soft as buckskin, and it repels water well. The Yankee boot is most miserable; the leather is spoiled by bad tanning and worse working-up. This makes an unfair relation between supply and consumption, which it will need all the whales of ocean to equalize. The discovery comes at a time when land leather is growing alarmingly scarce; and we behold in it a beautiful provision of Providence, only excelled by the discovery of coal oil at a juncture still more critical in the history of human pro-

TROWS' CITY DIRECTORY FOR 1860 .- The seventyfourth annual "New York City Directory," has just been published by Mr. John F. Trow; H. Wilson compiler, No. 50 Green-street. It contains over 1,000 pages, and 150,303 names-an increase of 2,978 more than the volume of last year. It is the most useful book for business men published in the city, and the present volume is in many features the best that has ever been

POLYTECHNIC ASSOCIATION OF THE AMERI-CAN INSTITUTE. [Reported expressly for the Scientific American.]

On Thursday evening, June 6th, the usual weekly meeting of the Polytechnic Association was held at its room in the Cooper Institute, this city; Professor Mason presiding.

MISCELLANEOUS BUSINESS.

Brakes Operated by Steam.—Mr. A. Mortara exhibited drawings of his method of operating rail car brakes by steam. As Mr. Mortara does not speak English, the drawings were explained by Major Serrell. The working cylinder is placed on the tender or first car, and by means of suitable mechanism, the power of the piston is transmitted simultaneously to all the brakes of the train. The brakes are thus under the control of the engineer or a single brakesman. Mr. Mortara proposes the same device for operating hojsters and the wheels of ferries.

Measuring Faucet.—Mr. Whitman presented his patented measuring and registering faucet. This faucet is simply a force pump with a solid piston operated by a lever or crank. The cylinder is of the capacity of the unit of measure (pint, quart, &c.), and at each discharge an index on a dial-plate moves forward one degree. Mr. Whitman thinks this invention will supersede the use of funnels in grocery stores, abate the nuisance of flies about molasses casks, and detect frauds in the capacity of barrels. The faucet, made of cast iron and capable of measuring quarts, is sold for \$4.

DISCUSSION.

The regular subject of this meeting was the report of the committee (Messrs. Bartlett, Butler and Serrell) proposing a re-organization of the club. During the discussion, the history of the origin and operation of the club was given, from which we select the most important facts.

The Polytechnic Association, under the name of the Mechanics' Club, was brought into existence March 2, 1854, by a vote of the Institute, and placed under the immediate care and supervision of the standing Committee of Science and the Arts. The organization of the club and its rules of proceeding were of the most simple character. A president and secretary-the only officers-were appointed by the committee, to hold office one year. The meetings were public, and all persons who attended them were considered members of the club, with equal privileges of speaking and voting. The Institute assumed the payment of current expenses, and provided for the publication of the proceedings. The first hour of the regular meetings was devoted to the examination of new inventions, discoveries, or communications on science or the arts, and the remainder of the evening (till 10 o'clock) was spent in the discussion of a subject previously appointed.

On March 16, 1859, the name Mechanics' Club was changed to Polytechnic Association, but no change was made in the organization; indeed, up to the present time no change in the object or machinery of the club. The few simple rules first given have been adhered to from the beginning. The presidents of the club have been H. B. Renwick, S. D. Backers, C. H. Haswell, T. B. Stillman and C. Mason. Henry Meigs has held the office of secretary from the first.

The organization of the club, proposed by the committee, is substantially as follows:--

1. Any member of the American Institute may be a member of the association, but is first required to subscribe his name to the rules.

 Persons eminent in the sciences or useful arts may become members on nomination by the club, and approved by the Committee of Science and Arts.
 Honorary members may be made by nomination

of the club and approved by the committee. 4. The chairman may invite strangers to take part

temporarily in the proceedings of the club.

5. Permission must be obtained from a standing committee, appointed for such purposes, to make a communication or exhibit an invention to the general meeting.

6. The president shall divide the members into permanent sections or standing committees on the various branches of arts and sciences.

7. The association will deposit in its archives discoveries and invention presented under seal.

8. The official report of proceedings shall be open to the inspection of any concerned on the day following the meeting.

The report elicited a lively discussion, showing a considerable variety of opinion and feeling; but at the final vote all the changes proposed were approved, and a resolution was passed referring the whole subject to the Committee on Arts and Sciences for their final action. Subject for the next meeting—"Gas and Gas-burning."

TELEGRAPH INVENTORS.

MESSRS. EDITORS:—I noticed, on page 856, present volume of the SCIENTIFIC AMERICAN, an article on "Modern Telegraphy," in which there is a mistake in accrediting the invention of the "combination instrument to A. A. Lovett. The combination instrument is the result of combining (by myself) of the House and Hughes patents with two patents of my own, and other improvements for which a patent has been applied for. G. M. PHELPS.

Williamsburgh, N. Y. June 15, 1860.

NITRATE OF SILVER .- The photographer's art, we may fairly say, almost entirely reposes upon nitrate of silver. I am perfectly aware that photographs may be obtained with a variety of other substances; but, up to the present day, no professional photographer could prosper without the use of the salt just named. Large quantities of it are consequently employed; and it is astonishing to observe how, with us in France, the manufacture of this important salt has improved since photography has assumed the position it now holds. Not only, however, has the manufacture of nitrate of silver improved; various means of sophistication have been imagined, various salts have been introduced into the pure article, and a fraudulent mixture has been frequently sold to the unwary photographer or to the unchemical medical practitioner. The nitrate of silver used in medicine as caustic often contains copper accidentally, and is sometimes sophisticated with nitrate of lead, as M. Millet has lately shown in the Journal de Pharmacie. The addition of nitrate of lead has, indeed, been practised for many years past. But recently it was found more advantageous to introduce nitrate of potash into the silver salt; and, doubtless, other fraudulent mixtures, still more advantageous, will be sooner or later put into practice. Once for all, then, I will give you an easy method for detecting the adulteration of nitrate of silver, whatever be the substance fraudulently mixed with it:-Take some of the nitrate, dissolve it in distilled water, and add an excess of hydrochloric acid. The liquid should be heated to make the precipitate of chloride of silver cohere well together. Then filter off the supernatant liquid, and, taking a few drops of it upon a slip of platinum or a watch glass, evaporate to dryness. If the nitrate of silver be pure, no residue will remain after this evaporation. If a residue appear, nitrate of lead or nitrate of potash may be looked for; and even were these found to be absent, some other substance must have been added to the nitrate of silver to produce a residue in the above circumstances. London Photographic News

THE Trenton Iron Company have a stock of \$2,000,000. They have three smelting furnaces at Phillipsburgh, N. J., where the ore is converted into pig iron, then sent to Trenton to be puddled and rendered malleable. They employ, altogether, about 2,000 workmen in the mines and at the furnaces. The principal establishment, at Trenton, covers 31 acres under one roof, and is said to be the largest single building in the United States. Railroad iron, beams and girders are here manufactured at the rate of 1000 tuns per month. Some of the girders are 41 feet long and 9 inches thick. Connected with these works is a wire mill, where immense quantities of wire, varying in size from a hair's breadth to half an inch in diameter, are made. Some wire from this mill, a mile of which weighed but half a pound, received a prize at the World's Fair'in London.

A COLUMN OF VARIETIES.

A fine needle may be floated on the surface of a bowl of water if laid down gently upon it.

No less than 200,000 hemlock trees are cut down annually in the United States to furnish bark for tanning purposes.

The price of good coal gas in the city of London is 4s. sterling (not quite a dollar) per 1,000 cubic feet, while in this city \$2 50 is charged.

When a platinum wire is heated to redness by an electric current, a peculiar odor arises, which is caused by azone. It is formed in the air around the hot wire.

A bituminous substance has lately been discovered near Cairo, on the North-western Virginia Railtoad, which contains a great amount of paraffine, and yields about 160 gallons of crude oil (similar to that obtained from coal) to the tun.

Canada balsam and turpentine, in equal parts, form a good varnish for making copying-paper for transferring. It is put on with a brush and allowed to dry.

Take three pounds of tallow, one of lard, and one of fine black lead, and two ounces of india-rubber, cut in shreds; heat them together until they are completely mixed, when it makes a most excellent anti-friction grease for the axles of wagons.

June is the great month for lobster fishing. 'These crustacea are caught on the American coast from the St. Lawrence river to the Gulf of Mexico. They leave the deep sea and come near the shore in warm weather, where they are taken in traps, each of which has a selfacting door that permits the lobster to come in but not to walk out. About 1,200,000 are taken into Boston alone every year.

Leaf gold is cemented to glass by saliva or a weak solution of gum arabic. Letters of gold may thus b_e easily put on and allowed to adhere to the glass by padding them with a wad of cotton. When dry, scrape off the superfluous leaf and allow the gilt letters to remain.

The first steam-power printing press which found its way west of the Alleghany Mountains was an Adams, built in Boston for the *Cincinnati Gazette* in 1836: It is now at work printing the *Logansport* (Ind.) *Journal* at the rate of 400 impressions per hour. A Hoe's eightcylinder press will take 14,000 impressions per hour.

By saturating writing paper in a concentrated solution of neutral chloride of zinc, then washing and drying it, the sheets contract in size, become thicker, and resemble parchment. The solution may be used either cold or hot; but in all cases, the paper must be washed in water before it is dried.

Aqua regia is composed of three parts hydro-chloric acid (muriatic) and one part of nitric acid (aquafortis). It possesses the property of dissolving the king of metals —gold. When these two acids are mixed and heated, and some tin or gold thrown in, they give off yellowish fumes, and the metal disappears like sugar in hot water.

The earliest account of mechanism, in which heat is made to perform work by means of steam, is contained in the Pneumatics of Hero, of Alexandria, who lived about 130 B.C. In that book the author describes a sort of a steam turbine wheel, as it was proposed to drive it by the reaction of the steam issuing through orifices in revolving arms.

The highest speed hitherto attained by steamers in Europe has been $17\frac{1}{2}$ nautical miles per hour—about 20 statute miles. A new steamer, named the *Giroffe*, is building in Glasgow to run at the rate of 20 nautical miles per hour, and is to be the fastest boat in the Old World; but she can be beat in the New.

A turbine is a water wheel with a vertical axis capable of moving when immersed in the water of the lower level. This is Morin's definition, and he says that the name was first used in 1833 by M. Burdin, a French engineer of mines, who applied the name to a wheel of his own invention.

The Commercial Bulletin says the great manufacturing interests of New England never stood better than at present, and thinks some or many of the mills there will make such exhibits in June as will surprise people, and remind them of "the good old times."

A needle may be magnetized permanently by passing the north pole of a magnet from the eye to the point several times, the friction being always in the same direction. The magnet must always be lifted up when it reaches the point.

LOOM WARP REGULATOR.

The art of weaving, although one of the oldest and most universal, having come down to us through the remotest periods of antiquity, cannot be said to have arrived at a state of complete perfection, even in the present state of arts and manufactures. There has, as is well known to all manufacturers, always beeen more or less trouble in producing cloth in that state of perfection so much desired by the devotees of the spindle and loom; the chief difficulty consisting in not being able to

overcome the irregular tension of the warp in weaving. All efforts hitherto made in this direction have met only with partial success, owing mainly to the imperfect theory and manner of construction of the various devices, in the first place; and secondly, to the great difference between the outside and inside diameter of the warp-in giving off as the weaving proceeds; and thirdly, to the constant jerking of the warp as the shades pass each other, and the lay beats up the filling. These render the operations of ratchet, and similar motions used for let-off motions, uncertain, and limited in their operations, and not unfrequently materially reducing the profits of a business by producing inferior goods, when the stock and expense of preparation had given promise of a better if not a perfect article.

The invention which is here illustrated has been tested on various styles of goods. from the lightest silk to the heaviest woolen: and the inventor feels confident that it will fully meet the wants of manufacturers in this respect, and bring the art of weaving nearer to a state of perfection than before attained.

A A A is the frame of the loom. B B is the warp beam, and C C is the whip roll. over which the warp passes in weaving. This roll is mounted on levers, or in a swinging frame, in such a manner that, if

the warp does not unwind as fast as woven into cloth, it will be pressed forward or made to yield thereto, for the purpose hereafter explained. Upon the side of the loom is a short upright shaft, I, furnished with a worm, k, connected to the geared head of the warp beam, B, by means of the intermediate gears. f1 and f2, so that, as the shaft, I, revolves, it will operate to turn the warp beam. Upon the same shaft are two double-beveled

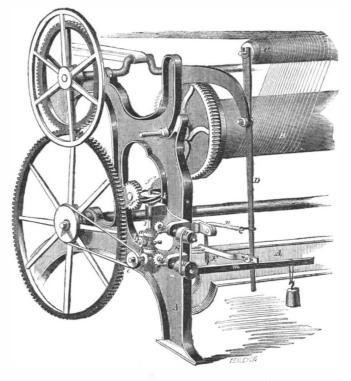
directions, each engaging with a small planetary gear, b, which revolves loosely upon the stud, c, which is fast to the shaft, I. It will be seen by this arrangement that, when the two gears, a a, revolve at the same rate of speed in contrary directions, the gear, b, will revolve without changing its relative position; but if the upper one revolves while the lower one is held stationary, it will roll around upon the face of the lower gear, carrying the shaft, I, with it, at a rate of speed equal to one-half that of the impelling gear. Hence, it will be seen that whenever there is a difference of speed betweeen the gears, a a, the shaft, I, will revolve, and always in the direction of the greatest impulse.

The manner of its operation is as follows: Motion is imparted to stud gear and pulley, e, in any convenient manner, as shown, driving the lower gear, a, in one direction, and through it and another gear and shaft the lower conical pulley, H, which, by means of the small belt, G, and upper conical pul-

ley, H, operating through a similar shaft and gear, drives the upper gear, a, in a contrary direction. Now, if at the point where the belt, G, is represented as run ning, the gears, a a, are driven at an equal rate of speed, the shaft, I, will not revolve at all; but, as the process of weaving goes on, the shortening of the warp will depress the roll, C C, causing the belt guide, E, attached to an arm, D, of the supporting frame, to move the belt, G, away from that point, which will, by the varying diameters, cause a difference in the speed of gears, a a, and thereby produce a slow motion in shaft, I, which will repeated experiments with various devices, have given the wild plum stock.

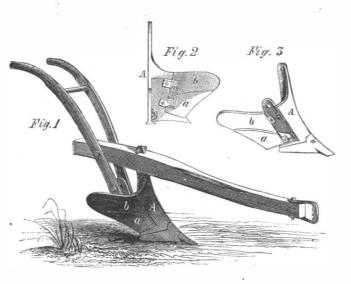
unwind the warp; the rate of delivery being always regulated hy the position of roll, C C, entirely independent of the tension of the warp, said tension being obtained by means of the weighted lever, m, and strap, n, or by a spring or other equivalent device.

By a careful examination, it will be seen that this is a strong and substantial arrangement, not liable to get out of order, very sensitive, and, most of all, sure in its operation. Friction straps require constant attention, and are an everlasting source of trouble. Ratchet



CONANT'S LOOM WARP REGULATOR.

motions require frequent sharpening and adjusting, are limited and uncertain in their operations, liable to be deranged by a single thread of warp being caught in it; while this, being composed of gearing which cannot disengage, will cut to pieces any ordinary amount of dangling warp threads, and can only be prevented from doing duty by throwing off the belt or chocking the gears. It is simple, cheap, requires no attention (more than a drop



GOOCH'S UNIVERSAL PLOW.

of the loom, will save three-fourths of the trouble of managing it, is applicable to old as well as new looms, to the lightest as well as the heaviest fabric, will always keep the tension of the warp uniform from one end to the other, irrespective of the inside or outside diameter of the warp, and will, on a good loom, with even stock, produce a perfect article of cloth. As an evidence of its importance, it has been already adopted by Messrs. Cheney, Bros., of Manchester, Conn., the pioneers of silk weaving in America, who, after careful inquiry and

this their unqualified approbation. Other parties engaged in cotton and woolen manufactures in various parts of New England are testing it, and the inventor has received numerous testimonials of its satisfactory operation.

The patent for this invention was granted April 17, 1860. Applications for foreign patents have also been made. Further information may be obtained by applying to H. Conant & Co., Willimantic, Conn.

GOOCH'S UNIVERSAL PLOW.

The plow may be truly called the first and master-implement of the farm, as the entire superstructure of practical agriculture is based upon it. The crops are entirely dependent upon the plowing operation. If this is improperly executed, owing to a defective plow, the crop will be poor in proportion; if the plowing operation is executed in the best manner possible, the crops will be in proportion, all other things being equal. Every farmer knows this; how necessary then is it, that the very best and most perfect plows and none others-should be used ! Although one of the most ancient implements. yet until within the present century, the plow was a most rude and clumsy instrument; and it is but of very recent years that our farmers and inventors have devoted much attention to its improvement. All the efforts which have been expended in this direction have been amply rewarded with success, and we present in the annexed engravingsan invention which embraces several important features. It consists of a combination plow-a quadruple implementwhich, by the construction and arrangement of its different parts, forms a cultivator subsoil, half-mold-board and common turning plow. Fig. 1 is a perspective view of the complete plow : Fig. 3 is a front view showing the parts ready to be united together; and Fig. 2 is a rear end view. Similar letters indicate like parts. The beam and arms

are similar to others. The part, A, is constructed with dovetails and recesses, as shown in Fig. 2 and 8, and to this the extension parts, b a, are united by screws. These extensions have flanges, m m, for the screws to pass through, and the nuts hold them firm in their places. These parts and their combinations will be readily understood.

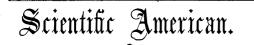
We will now describe their offices :- By attaching the gears, a a, which revolve loosely thereon in opposite or two of oil per day), will last as long as any other part extension piece, b, to A, it forms a subsoil and turning

plow, for as it moves in the soil, a gap of about four inches wide is left between the point and mold board, and through this a portion of the broken soil passes and is left well pulverized in the furrow, and at the same time a sufficient portion is turned over. The land is thus left well broken and level, and in good condition for receiving wheat and oat seed. It is also well adapted for plowing between rows of corn and tobacco, as the middle of the furrow is left half-full of loose earth, which will prevent washing of the soil by heavy showers. By detaching the portion, b, and securing the part, a, it forms a half-mold-board plow, which turns the bottom part of the soil, while the surface part turns over the top of the moldboard, and drops into the furrow well broken. When the parts, a and b, are secured to A, as represented in Fig. 1, it forms a complete turning plow. As a cultivator it is very superior in its operations; and with this single combination implement a farmer has a plow for per-

forming various necessary operations on a farm without being at the expense of purchasing several entire implements. It is very simple in its construction and can readily be changed to perform any of its offices.

A patent was issued for it on the 6th of May, 1860, and more information may be obtained by letter addressed to the patentee, J. H. Gooch, Oxford, N. C.

A correspondent of the Ohio Cultivator asserts that the only way to obtain a sure peach crop is by grafting upon



MUNN & COMPANY, Editors and Proprietors.

PUBLISHED WEEKLY At No. 37 Park-row (Park Building), New York.

O. D. MUNN, S. H. WALES, A. E. BEACH.

TERMS-Two Dollars per annum.-One Dollar in advance, and the remainder in six months. Single copies of the paper are on sale at the office of publication, and at all the periodical stores in the United States and Canada. Sampson Low, Son & Co., the American Booksellers, No. 47 Ludgate Hill, London, England, are the British Agents to receive subscriptions for the SOLEWITC AMERICAN.

Vol. II., No. 26.....[New Series.]....Fifteenth Year

NEW YORK, SATURDAY, JUNE 23, 1860. RETROSPECT.



HIS number completes the second volume of the New Series of the SCIENTIFIC AMERICAN; and in glancing back over its pages, we find, in the full record which they contain, abundant proof that the wonderful progress of man in his conquest over the forces and elements of nature, which marks the century in which we live, above all the centuries that have preceded it, has experienced no check during the

last six months, but is moving onward with accelerated rapidity. Though no brilliant discovery in science or art has startled the world during this brief period, there is hardly a department of either art or science which has not been marked by evidence of broader development and more steady growth than during any previous period of equal length.

In science, the greatest activity is displayed by the naturalists. Not in the days of Buffon, Linnaeus, or Cuvier, nor in any earlier day, have so many powerful intellects been directed to the study of all departments of natural history as in the day that now is. And these intellects are now stimulated to unusual activity, by the earnest discussions of the origin of species excited by the publication in England of Darwin's book, and the issuing in this country of the first volumes of the incomparable work of Agassiz. One year ago the age in an intellectual view would have been designated as the age of great historians, but during this time the scythe of death has made a fearful sweep in the ranks of these illustrious men. We now never lay down a volume of Prescott, Irving, or Macaulay, without a sad feeling of personal regret that, except in re-reading their priceless productions, we are no more to derive pleasure and instruction from their profound, comprehensive, and richly-stored minds. Notwithstanding that Grote, Carlyle, Guizot and Bancroft are left, we presume the age now would be styled the age of great naturalists.

In our own more special department of the mechanics arts, our columns record a constant progress in every branch. Baudelot's Beer-cooling Apparatus, Burley's Dovetailing Machine, Holmes's Machine for Dressing Staves, Lum's Power-accumulating Windmill, Normandy's Freshwater Apparatus, Fletcher's Surface Condenser, Decker's Stave Machine, and Davidson's Boatlowering Apparatus, and several others, would have been famous a hundred years ago, as great inventions, but they now take their places almost unnoticed among the crowd of admirable ideas which the busy brains of this generation are pouring forth in inexhaustable succession.

Besides a full description of the leading inventions in this country and Europe, with our usual variety of intelligence in science and art, and our correspondence, which is constantly becoming more extensive and valuable, this volume contains an account of three of the leading industrial interests of the country—statistics of the growth of the railroads and shipping, and a full illustrated description of the plan of telegraphing at present in use. In all three of these great interests, this country is considerably in advance of all others.

Thoroughly identified with both the intellectual and material interests of the country, the SCIENTIFIC AMERI-CAN has moved onward in the van of increasing intelligence, propagating useful information, stimulating invention, and advocating the rights of industry. Our retro-

spect is pleasant, and our experience of the past animates us with renewed zeal to labor with redoubled energy in the cause of science and the mechanic arts.

THE JAPANESE, THEIR PROFICIENCY IN MECHANICS, AGRICULTURAL SCIENCES, &C.

The advent of the Japanese Embassy, and the interest in this but partially known people, which the event has awakened in the minds of our citizens, has induced us to give some account of their acquirements in the agricultural and mechanical departments. In many things our oriental visitors may shake hands with us upon the same platform of progress; but whether we look upon them in the light of equals or from the hight of our own superior attainments as a nation yet in the middle stages of advancement, we cannot but look upon them with great interest; and nothing affords better indices of a nation's advancement than its attainments in mechanical or agricultural pursuits.

The seclusion of the Japanese has rendered them chiefly dependent upon the products of the soil for their subsistence; and being compelled to make the most of their not very extensive and rather poor soil, they have arrived at a very high state of perfection in the arts of agriculture. Though a great part of the country is hilly and mountainous, yet almost every available foot of land is cultivated and very abundant crops are raised. Where the land is unaccessible to the plow, it is cultivated by manual labor. In many places terraces are made, and these, adding the beauty of regularity and domestic cultivation to the natural scenery, renders the landscape exceedingly beautiful-a charm which none appreciate better than the Japanese themselves; for over all the islands, temples are built in positions commanding the best views, and around these temples are gardens set apart for entertainment and pleasure; and we might add not always of a character comporting with the neighborhood of the sacred edifices.

Like the Chinese, they pay great attention to manuring and to irrigation. The grain principally raised is rice, which is of a superior quality. The tea-plant is next in importance to the cultivation of rice. Sugar is obtained from the sap of a tree. The gardeners of Japan have attained to the art of dwarfing, and also of unnaturally enlarging all vegetable productions. In the gardens of their towns they exhibit full grown trees of various kinds, only three feet in hight, with heads of about the same diameter. As long ago as 1826, a box was shown to to the president of a Dutch factory at Nagasaki, 4 inches long, 11 wide, and 6 inches in depth, in which were grown a bamboo, a fir, and a plum tree, the latter in full blossom. They sometimes stimulate the growth of their trees to such an extent that the branches stretch to a great distance from the trunk, and are supported by props.

In the manufacture of cotton fabrics, the Japanese display considerable skill; their best silk is said to be superior to that of China. They are also said to excel the Chinese in the manufacture of porcelain; like them they have long manufactured paper and glass, although not until comparatively later years have they understood the process of manufacturing flat glass for windows, and probably what they make now is of an inferior quality. They manufacture paper in great abundance as well for writing and printing as for tapestry and handkerchiefs. It is made of various qualities, and some of it is as soft and flexible as cotton cloth. Indeed that used for handkerchiefs might easily be mistaken for cotton cloth, so far as toughness and flexibility are concerned. The peculiarities of this paper we think sufficient to warrant us in giving a description of the process of its manufacture.

It is made of the bark of the mulberry (moras papyifera). In December after the tree has shed its leaves, they cut off its young shoots, about three feet in length, and tie them up in bundles. They are then boiled in a lye of ashes in a covered kettle, till the bark is so that half-an-inch of the wood may be seen at either end of the branch. When cool the bark is stripped off and soaked in water for three or four hours until it becomes soft, when the exterior black cuticle is scraped off with a knife. The coarse bark, which is full a year old, is then separated from the fine, which covered the younger branches, and which makes the best paper. The bark is then boiled again in clear lye, continually stirred with a stick, and fresh lye from time to time added to make up for the evaporation. It is then carefully washed at a

running stream by means of a seive and incessantly stirred until it becomes a fine pulp. For the finer kinds of paper this process is repeated, a piece of linen being substituted for the seive. After being washed it is beaten with sticks of a hard wood, on a wooden table till it is bronght to a pulp, which is put into water and dissolved, and dispersed like meal. This is put into a small vessel with a decoction of rice, and a species of hibiscus and stirred until it has attained a tolerable consistence. It is then poured into a large vessel whence it is taken out and put in the form of sheets in mats or layers of grass and straw. These sheets are laid one upon another with straw between, and pressure is applied to force the water out. After this they are spread upon boards in the sun, dried, cut and gathered into bundles for sale or use.

They excel all other people in lacquering on wood. They manufacture steel swords, unapproachable in quality, and also make from steel excellent mirrors. They are skillful in carving and die-sinking, and in the casting of metal statues. Their iron wooks, tobacco factories, breweries, distilleries, and other manufacturing establishments are frequently on a large scale, employing hundreds of men. These are mostly situated at Miako, Yeddo and Osaki. At Miako are made damasks, satins, and silk fabrics of every kind, lacquered articles, caps, scarfs, screens, fans, pins, bow strings, paints, tea boxes, grindstones, porcelain and earthenware; at Osaki, cotton goods and iron ware, and at Yeddo nearly every species of manufacture is carried on.

The short time the embassy has already been with us, shows how eager they are to profit by the experience of foreigners, and to imitate their useful arts. The inhabitants of Japan are already supplied with microscopes, telescopes, clocks, watches, knives, spoons, &c., made by themselves from European models. They manufacture Colt's revolvers and Sharp's rifles, and it is said that they have made improvements upon them. At Nagasaki works have been erected for the manufacture of steamengines without European assistance, and a screw steamer built, which has been successfully navigated from Nagasaki to Yeddo, by native seamen and engineers. In no portion of the world is education so thoroughly disseminated as Japan, all children—poor and rich, male

disseminated as Japan, all children—poor and rich, male and female—being obliged to attend a school. They are proficient in medicine, astronomy and

mathematics, but their superstition has prevented their dissecting human bodies, and consequently they are deficient in surgery. Among their inventions are acupuncture and moxa-burning, both of which, though now superseded by other processes, were long practiced in Europe, into which they were introduced from Japan. Their most remarkable discovery, however, is that of a powder called dosia, which is reputed to possess great and beneficial power in child-bearing, diseases of the eye, and for other maladies; taken in perfect health, it cheers the spirit, and refreshes the body. But its most remarkable effect is to restore a dead human body to as great a degree of flexibility as it had while living. This is done by introducing the powder into the ears, nostrils and mouth of the deceased. We have thus narrated some of the attainments in which our curious eastern visitors excel. in the hopes that they will lead us to better appreciate the importance of the events which are now transpiring in our midst. To America belongs the honor of again opening communication with this interesting people, so long shut out from the rest of the world, except the Hollanders. No one can calculate the immense good that will flow from the opening of the country of Japan to the rest of the world.--We can only wait, watch, and note it down upon our journal of progress.

W. S. COLEMAN, a London publisher, has just issued a work on British insects, in which he expresses the belief that insects do not feel pain. He states that when insects are mutilated in such a manner as would cause the death of vertebrate animals, they afterwards perform all the functions of life—eating, drinking, &c. with the evident power of enjoyment.

Two young men in Epsom, N. H., profess to have found gold upon a farm in that place, and one of them has exhibited a chunk worth over \$10. Two returned Californians have visited the spot, and report that they found gold, but whether it exists in quantities that will repay digging remains to be seen.

WASHINGTON CORRESPONDENCE. THE PATENT BILL IN THE HOUSE—PATENT REPORTS-SEEDS—CATTLE DISEASE.

On the 11th inst., Judge Niblack, of Indiana, on behalf of the Committee on Patents, reported the Senate's bill to amend the Patent laws, with some modifications, and moved to take it up. On motion of Mr. Hoard, of New York, the consideration of this bill was postponed to the second Wednesday in December next. This movement coming from Mr. Hoard, who is himself an inventor and patentee, is not well understood here, and needs some explanation. The friends of the bill may consider it effectually killed, as there is not much chance for it to become a law. The fact is, political scheming has become so much a part and parcel of modern legislation, and members have so many axes to grind of their own, that they are jealous of any measure which may take time, to the possible exclusion of their own pet projects.

Mr. Gurley, from the House Printing Committee, reported a resolution (which was passed) to print 50,000 extra copies of the mechanical part of the Patent Office report-10,000 for the use of the office, and the remainder for the members of the House.

In discussing the Appropriation bills in the Senate, the amendment appropriating \$40,000 for seeds and cuttings for the Patent Office was stricken out, but afterwards restored. In the debate one of the senators stated his conviction that the agricultural bureau had abused the appropriation, paying the funds out to mere sinecures and buying seeds from New York and Pennsylvania, and distributing them in other sections at immense expense to the government, which could be bought at any store in any town in the country. Another senator pronounced the whole thing a humbug, and doubted if the Patent Office ever sent out any valuable seeds; and, upon being informed that the agricultural bureau was about to investigate the cattle disease, expressed the hope that the nation would not become a "cow-doctor." And in reference to the agricultural reports, a senator remarked that they were made of material plagiarized from books which ought to be in the library of every agriculturalist. Grave senators get a little hyperbolical at times, and allow themselves to speak lightly even of solemn topics. They are sometimes very waggish also, and bandy the joke and repartee with much good humor.

The Commissioner of Patents has appointed Dr. Thos. Antisell, who is at the head of the Chemical Department of the Patent Office, to investigate the subject of the cattle disease in New England. He is familiar, it is said. with cases of the pleuro-pneumonia in cattle, in Europe. If this is so, the doctor ought certainly to shed forth his light at once. The Patent Office is going on swimmingly, and has a large amount of business on hand. It is thought that Commissioner Thomas finds his official duties quite as onerous as he expected. CHURN.

Washington, June 16, 1860.

THE CATTLE DISTEMPER.-This terrible disease (which-under the name of pluero-pneumonia-broke out, a short time since, in Massachusetts, as has been pre viously noticed in our columns) seems to be extending its ravages, but we hope it will soon be restrained and disappear. It has visited several sections of the New England States, and has recently appeared in a locality in New Jersey, a few miles from this city. Great excitement and consternation has taken possession of the farmers in various uninfected districts. Town meetings have been held, and committees appointed, for the purpose of excluding all strange cattle, and to demand the slaughter of all those that may be affected, whenever the first symptoms are shown as has been done by State authority in Massachusetts. It is not much to the credit of modern veterinary science in New England, that the slaughtering of infected eattle has been carried out as the only means of preventing the spread of this disease. We are of opinion that by carefully separating the infected from the healthy cattle in the same locality, and treating them upon the same principles as human beings are dealt with in cases of sickness, that the distemper would be just as effectually controlled as by the old barbarious mode of slaying the diseased. It would be a great calamity were this cattle distemper to spread throughout our country generally, but we don't believe it will. As it was produced in winter and spring by poor food and close ill-ventilated stables, it will disap-pear, in all likelihood, with the free air and abundant pasturage of summer.

WHAT WE PAY TO ENGLAND FOR HARDWARE.

The Treasury Department furnishes the following table of the value of goods, manufactured from iron and steel, which were imported into this country during the last fiscal year:-

.

Imports of Iron and Steel Manu	factures.
Anvils and anchors	\$64,315
Bar iron	1,185,441
Cables	174,701
Cutlery	1,761,103
Arms	314,519
Hoop iron	387,198
Muskets and rifles	16,851
Nails, spikes	84,804
Needles	254,984
Scrap iron	107,702
Pig iron	1,049,200
Railroad iron	2,274,032
Rod iron	332,801
	26,495
Saws	
Sheet iron	752,975
Side arms	5,716
Cast steel	1,141,871
Other steel	905,859
Wire	14,299
Manufactures of iron	2,150,625
Manufactures of steel	1,043,405

Total imports\$14,048,896 Of all this vast value there was not, we presume, a single article, nor an ounce of raw material, except steel (for which we are still dependent upon Sheffield) which could not have been furnished in this country, and not a day's labor which our own skillful mechanics might not have performed. Does it not seem incredible that more than a million should have been paid for bar iron, more than a million for pig iron, and two millions and a half for railroad iron, when the machinery for manufacturing can all be found in existence within less than a hundred and fifty miles of the port where all these things were landed? But yet we can refer with pride to the above list, as indicating-as well by what it omits as by what it expresses-the triumphs and successes of American industry. 26,495 dollars' worth of saws seems an insignificant amount of this great staple article to be imported into this country in a whole year, and yet the fact is so. But an examination of the list will show that vast varieties of "shelf hardware" are entirely left out-no carriage bolts, no screws, no locks, appear among the list of imports; and our readers conversant with the hardware trade know that the great bulk of the Birmingham goods which used to be imported into this country, within the last fifteen years, is now almost entirely superseded by those of domestic manufacture. - The Iron Age.

COVERING ZINC WITH BRASS OR COPPER.-To give zinc a coat of copper or brass for the purpose of subsequent silvering or gilding, the following solutions are used :- For copper alone, a solution of sulphate of copper, saturated at the common temperature, is mixed with a solution of cyanide of potassium, adding as much of the latter as is necessary to dissolve the precipitate thrown down at first. The hydrocyanic acid disengaged during this operation must be carried off by a draft or flue. When the mixture is clear, one-tenth or one-fifth of its volume of liquor ammonia is added, and dilluted with water to a density of 8° Beaume. For brass, blue and white vitrol are used in equal proportions, and prepared as before. Two parts of sulphate of zinc and one of sulphate of copper give a bright brass coating. Previous to their dipping, the articles of zinc are rubbed thoroughly with finely-powdered pumice-stone and rinsed with water, after which manipulation they are placed in the bath, and remain there for 24 hours. After that time they are again rinsed in water, and simply wiped off. The copper or brass coating has a very bright look, as if polished, and adheres perfectly. The thickness of the coat may be increased afterwards by the aid of a battery.-Le Technologiste.

TANNING SKINS WITH THE FUR ON.-Nail the fresh skins tightly and smoothly against a door, keeping the skinny side ont. Next proceed with a broad-bladed blunt knife to scrape away all loose pieces of flesh and fat; then rub in much chalk, and be not sparing of labor; when the chalk begins to powder and fall off, take the skin down, fill it with finely-ground alum, wrap it closely together, and keep it in a dry place for two or three days; at the end of that time unfold it, shake out the alum, and the work is over.

WEEKLY SUMMARY OF INVENTIONS.

The following inventious are among the most useful improvements patented this week. For the claims to these inventions the reader is referred to the official list on another page:-

MARINE DOCK.

This invention consists in combining with a suitable platform or staging, furnished with bilge and keel blockings and braces for keeping the vessel in an upright position, a suitable number of columns upon which the cradle is supported ; said columns to be pointed at their ends to the cradle and to base timbers, and capable of swaying to and fro, at the same time keeping the cradle in a horizontal position, whatever be the inclination given to these columns or supports; whereby the cradle may be let down into the water under the vessel's bottom, and the vessel elevated with a forward movement, until the columns are in a vertical position, when they will serve the very important object of permanent supports, so that the vessel will not rest upon or be supported by the lifting power. The credit of this contrivance is due to H. J. Crandall, of New Bedford, Mass.

BOILERS.

This invention consists in a certain arrangement of water tubes, in twos, one within another, within the fluc-box of a boiler with the lower ends of both extending below the grate, and their upper ends even, or nearly so, with the crown of the flue-box, and below the surface of the water, whereby a very rapid generation of steam is obtained, accompanied by a very free natural circulation of water to supply the place of what is converted into steam. The inventor of this improvement is M. R. Clapp, of Seneca Falls, N. Y., who has assigned his invention to Silsby, Mynderse & Co., of the same

HOSE PIPE.

This invention consists in making the pipe of two, three or as many more sections as may be desirable, and in attaching the sections together, when slipping into the other, in such a manner that they will be secured water tight, and so that they may be taken apart or put together and secured with great ease and freedom while the water is flowing through the hose ; the invention combines in one pipe three nozzles of a different size, either one of which may be employed as necessity may require; thus the pipe-man can always have with him on his pipe a complete set of nozzles which he can regulate at pleasure. This improvement was designed by George Smith. of Macon. Ga.

TYPOGRAPHY.

J. Villet-Collignon and L. George, of Paris, France, have obtained a patent for an improvement in typography, which consists in the formation of types of two or more letters by the soldering together of two or more types of single letters. The advantage of this construction of the combined types over the casting of the letters together is supposed to consist in the fact that if one letter becomes damaged it may be taken away, and the remaining letters are useful; while when the letters are cast together, if one becomes injured the others are useless except as old metal. The inventors use a solder or metallic cement which does not require the use of heat

NEW CEMENT. - Professor Edmund Davy, lately read a paper to the Royal Dublin Society, on a cement which he obtains by melting together in an iron vessel, two parts (by weight) of common pitch, with one part of gutta-percha. It forms a homogeneous fluid, which is much more manageable for many useful purposes than gutta-percha alone, and which, after being poured into cold water, may be easily wiped dry, and kept for use. The cement adheres with the greatest tenacity to wood, stone, glass, porcelain, ivory, leather, parchment, paper,

hair, feathers, silk, woolen, cotton, &c. THE CUBAN MESSENGER.— We have received a copy of a weekly newsaper published in the English language at Havana, Cuba. Scott, Ackley & Co., No. 53 William-street, this city, are its agents.

C. F. HALL of Cincinnati, has started with his party, to earch for the living or dead remains of Sir John Franklin's expedition to the North Pole, in the whaling bark George Henry, and the schooner Amareth, from New London

The fourth "National Exhibition of Horses" will take place at Springfield, Mass., on Sept. 4th, and continue four days.



ISSUED FROM THE UNITED STATES PATENT OFFICE FOR THE WEEK ENDING JUNE 12, 1860.

[Reported Officially for the SCIENTIFIC AMERICAN.]

Pamphlets giving full particulars of the mode of applying for patents, size of model required, and much other information use-fult of inventors, may be had gratis by addressing MUNN & CO., Publishers of the SOLENTIFIC ANERGYAN New York.

28,642.-T. J. Alexander, of Westerville, Ohio, for an Improvement in Mechanism for Starting Sewing Machines:

Machines: I claim, first, So constructing and hanging or arranging the lever or its equivalent, which serves for the knee or knees of the operator, to set in motion mechanism for starting the treadle-driven shaft in a forward or given direction, as that said lever requires the lateral action of the knee or knees to actuate it, essentially as set forth. Second, The employment, in combination with a treadle, and for starting the treadle-driven shaft, in a forward or given direction, of a friction pad or wheel set in motion against a band or other wheel, connected with said shaft, and actuating the same substantially in the manner described.

connected with said shaft, and actuating the same substantially in the manner described. Third, So hanging and operating the friction pad or wheel which is employed to start the treadle-driven shaft in a forward or given di-rection, as that the same movement on part of the operator, which serves to rotate or communicate driving motion to the friction pad or wheel, firstly brings said friction pad in close rubbing contact with the wheel it operates, and whereby the friction pad or wheel is made self-freeing, after having started the wheel or shaft, it is employed to direct the movement of, and give starting impetueto, substantially as specified.

28,643.—Wm. A. Akins and Darius Babcock, of Dry-den, N. Y., for an Improvement in Machines for Cleaning Grain when fed to the Mill, and Cooling

Millstones: We claim, first, The tube, Q, arms, c, and inclines, a, in combina-on with the hopper, X, and the upper surface of the revolving cone , and the pin, P, when used for feeding grain from a hopper, as de-

N, and the pin, P, when used for feeding grain from a nopper, as ac-scribed. Second. We claim the cone, N, and tube, R, in combination with the fan, L, when the fan L, surrounds the cone, N, and tube, R, the cone distributing the grain radially fiom its upper surfaces, its curved sides guiding the blast of air so as to most effectually dislodge all impurities. Third, We claim the air passage between the upper surface of the stone. B, and the curb, U, formed by closing the opening, XX, and inserting the holes, V V, for the admission of air at the outer edge and upper surface of stone, B, for the combined purpose of cooling the stone in its passage over it, from its periphery to its center or eye, and supplying the fan with air to clean the grain. Fourth, We claim the manner of reversing the wings of the fan, L, by hanging them upon the pin, O, so that they may be swings around to the position shown by the red lines, No. 2, and latched over the pine, P3.

pins, P3. Fifth, We claim running the fan, L, directly from the bail, E (or from the driver, D, which would be equivalent thereto), at the same speed of the stone, thereby avoiding the use of gear, band or belt.

28,644.-N. S. Bean, of Manchester, N. H., for an Im-

-.... I. D. Doan, of Danchester, N. H., for an Improvement in Pumps: I claim the concentric arrangement and combination of the pump cylinder, suction and discharge passase, caps, and valve plates, with valves located in opposite sides thereof, all operating substantially as described.

28,645.—G. H. Beard, of Cincinnati, Ohio, for an Im-proved Claw Bar: I claim the instrument for drawing spikes and similar purposes constructed as described, comprising the three following and severa features, viz., the U-shaped space, E. receding towards the heel to allow the necessary traverse to the spike in the process of drawing the heel, G, and the recess formed by the inclined surfaces a, to receive the head of the spike, all substantially as described.

28.646.-N. W. Brewer, of Williamsport, Pa., for an

Improvement in Self-loading Fire-arms: I claim, first, The arrangement of the cylinder, A, with the spiral ate, S, and cap, L.

28,647.—John Butler, of Brooklyn, N. Y., for an Improvement in Flexible Gas Tubes:
1 claim, as an improved article of manufacture, a flexible gas conductor, composed of a flexible leaden tube covered with braid or other witable pliable non-metallic covering, substantially as shown and decribed.

This invention consists in the employment of a tube or lead pip pessessing the desired flexibility or pliability, and which at the sam tive will keep perfectly air-tight; and in covering this pipe with any stable material, either brading or the ordinary indiarubber tub-ing,which shall be of a suitable thickness to prevent any liability of -ruhhor the ead pipe collapsing, either by weights which may be put upon it, ony coiling it up, or bending it in short curves for establishing the stad upon the table, or from becoming injured in any way from usage

28,64 -Hugh Campbell, of Newtown, Conn., for an

Inproved Steam Stuffing-box for Revolving Rolls: I claimhe arrangement of pipe, n, within pipe, d, as described, i combinatin with the stuffing box, b, and its appendages, and roll, a for the pulses and operating substantially in the manner fully se

28,649.— D. Chism, of Albany, N. Y., for an Improvement in Shingle Machines: I claim the resebar, I, as attached to the rack feed bar, J, in connection with threecess or chamber, N, in the oscillating feed head, G, all in the memory and for the purpose specified; and these parts or means I only tim when they are connected with the adjust ble lever feed bar, with the lateral adjustable screw, W, and feed pawl attached to undle, U, regulated by the spiral spring, as represented, all for theurose and in the manner specified.

28,650.-Frans Cist, Wm. K. Kossak, and Wm. H.

Godfrey, OSt. Louis, Mo., for an Improved Tool for Laying 4 Stretching Carpets: We claim the combed arrangement of the wedge, W. the recess, R, behind the wedge, nd the slit, S in the wedge, with each other and with the pliers or neers, all constructed and operating substan-tially in the manner al for the purpose described.

28,651.—James Crk, of Newark, N. J.. for an Im-provement in th Manufacture of Prussian Blue: I chain supplying atmospheric scrifticial means in manu-facturing Prussian blue, the manner and for the purposesspecified. im supplying atmendic oxygen by ortificial means in manu-

28,652.-Joseph Clarke, of Syracuse, N. Y., for an Improvement in Vapor Lamps: I claim the construction of the conducting tubes, H and G, in one old piece of metal, E, substantially in the manner and for the pur-ose stated.

28,653. — Wm. A. Clark, of Bethany, Conn., for an Im-proved Tenoning Auger: I claim an adjustable hollow auger having the longitudinal lines of the periphery of the inner surfaces of the barrel at all times parallel to each other, within the entire limit of the adjustability of the in-strument, constructed substantially as described.

28,654.—M. C. Cogswell and John McKiernan, of Buffalo, N. Y., for an Improved Bolting Chest: We claim, first, The hollow shaft, A, for the purposes and substan-tially as described.
Second, We claim the perforated cylinder, D, in combination with the hollow shaft, A, for the purposes and substantially as set forth. Third, We claim the testationary head-board, Q, and stationary cylin-der, R, for the purposes and substantially as set forth. Fourth, We claim the relative arrangement of the cont boards, G, cylinder, H, brush, I, bridge, K, and openings, T T, for the purposes as set forth.

28.655. -Leonard Coleman, of New Orleans, La.. for

an Improvement in Mills: I claim the metal frame, A, and hoop, B, of the mill in one piece, constructed as described and in combination with the parts above claimed, I claim the feed-pipe, R, supporting the hopper, and adjust-ed by a screw, substantially as described.

ed by a sorew, substantially as described.
28,656.—T. M. Coleman, of Philadelphia, Pa,, for an Improvement in Horse-shoes:
I claim the horse-shoe composed of the two plates, A and B, permanently secured together with an intervening strip, c, of gum elastic or other equivalent material, when the latter as well as the plate, B, has recesses or slots, b, arrange d in respect to the nail holes of the plate, A, in the manner set forth, so that the entire shoe can be secured rigidly to the hoof by simply driving the nails and without separating the plates.

28,657.-J. S. Colvin, of Pittsburgh, Pa., for an Improved Steam Boiler:

proved Steam Boiler: I claim, first, The combination and arrangement before described of the small air-tight furnace, supplied with a blast of air, with a heating cylinder inside of a steam boiler in the manner substan-tially as before described, for the purpose of securing the more uni-form distribution of the heat of the furnace than is practicable when the bottom of the boiler is exposed to the direct action of the fire, so that the greatest degree of heat shall be applied near to the surface of the water in the boiler. Second, Placing the escape flue for the air and products of combus-tion of the furnace in the position in relation to the furnace and boiler, substantially as described, so that the air and products of com-bustion gradually descend as they part with their heat until they find their exit at the lowest point, thus preventing the escape of the pro-ducts of combustion, until they have parted with us much as practi-ing a great saving of fuel. Third, Connecting the surface of the boiler with a heating chamber inside the boiler; by means of the confined throat of the fire-cham-iner, substantially as described, so that the furnace being air-tight and supplied with a blast, forces the heated air tor ise directly to the surface of the water, for the purpose of securing the more rapid generation of steam. **28.658.--H. J. Crandell of New Bedford Mass.** for

generation of sevent. 28,658,...H. J. Crandall, of New Bedford, Mass., for an Improved Marine Dry Dock: I claim combining with a crafte or carriage. D, the supporting and guiding columns, C C, when the same ser in any suitable manner jointed or binged to the crafte, so as to allow of its being raised or de-pressed at the same time keeping the carriage horizontal and serving as supporting columns, when the carriage is at its highest point, es-sentially in the manner and upon the principles set forth.

-28,659.—J. W. Crane, Jr., of Freeport, Ill., for an Improved Washing Machine: I claim the arrangement of the hinged concave frame, C, in com-bination with the frame, D, the vertically-acting spring, E, adjusting connecting rod, c, pendant, H, rod, G, and the borizontally-acting spring, I, all as and for the purpose shown and described.

[This invention relates to an improvement in that class of clothes-washing machines in which a corrugated or fluted cylinder is employed in connection with an apron or concave made of rollers. The ect of the invention is to give the operator complete control over e pressure to which the clothes are subjected, so that the clothes obie will not be unduly acted upon and injured by excessive friction, and still be sufficiently acted upon to be perfectly cleansed.]

28,660.—Wm. W. Culpepper, of Augusta, Ga., for an Improvement in Car Couplings: I claim the peculiar form of the throat, H, combined with the slid-ing plate, C, spring, O, stop bolt, a, bumper rods, r, and keys, t, ar-rang ed and operating with bumper, A, and link, S, as and for the pur-pose set forth.

28,661.—Isaac Edge, of Jersey City, N. J., for an Improved Torch for Night Processions: I claim a procession torch made or arranged in the manner set forth

10710. 28,662.—Philip Estes, of Leavenworth, K. T., for an Improvement in Quartz-crushers: I claim, first, Combining a friction lifter, m, pair of anti-friction rollers, n, tooth, S, and tongue, r. with a pestle rod, a, and a double cam, p, in the manner and for the purposes set forth. Second, Combining the screw-threuded end, c, of a pestle rod, a, with a ferrule screw, i', in a ratchet plate, i, in the manner and for the purposes specified.

28,663.—Samuel Frazer, of Galena, Ill., for an Im-

provement in the Distillation of Oil from Resin: I claim the mode of obtaining oils from resin by distillation, as set orth, by the distillation of resin at the temperatures and in the man-er set forth.

28,664.—G. E. Frew, of Brooklyn, N. Y., for a Pen and Pencil Case:

I claim the arrangement of the endless chains, D H, tubes, B C C' E F G J, pen slide, I, and pencil tube, A, substantially as and for the purpose set forth.

[The object of this invention is to obtain a pen and pencil case that may be folded within a small space and admit of being extended suf-ficiently to be of convenient length, when used either with the pen or encil : also, to have the case constructed in such a way that it may be very readily manipulated.]

28, 665.-A. T. Gove, of San Francisco, Cal., for an

28, 665.—A. T. Gove, of San Francisco, Cal., for an Improved Wrench:
I claim, first, In combination with the rack or racks on the shank of the movable jaw, the lever and pin or stop connected to the handle for the purpose of holding and releasing the movable jaw, substantially as described.
Becond, In combination with the rack on the movable jaw, and the stop and lever on the handle, the coiled spring, s, for throwing out the nu-vable jaw when the lever is compressed or the stop raised out of the ruck, substantially as described and for the uses and purposes set forth.

28,666.-E. J. Hale, of Foxcroft, Maine, for an Im-

28,666.—E. J. Hale, of Foxcroit, Maine, for an Improvement in Lamps: I claim the arrangement and application of the stationary spring catch or wick-retainer. C, relatively to the lamp cap, A, and the wick tube, B, made adjustable vertically by means substantially as de-scribed. And I also claim the combination of the rack plate, g, with the adjustable wick tube. B, and the spring catch, C—the same being for the purpose as specified.

28,667.-A. B. Hawkins and John Puntenney, of Can-ton, Ill., for an Improvement in Moles for Drain

Plows: We claim, as a new article of manufacture, a mole for draining mach nes constructed in the form and in the manner as above set

28,668.—G. E. Hays, of Buffalo, N. Y., for an Im-provement in Apparatuses for Vulcanizing Rubber: I claim, first, A spring clamp constructed and operating for the purposes and eubstantially as described. Second, Constructing the flask with a recess, I, for the purposes and aubstantially as set forth. Third, The circular embose, g', in combination with the corres-ponding depression, j3, for the purposes substantially as described.

28,669.-J. R. Henshaw, of Middletown, Conn., for an

Improved Self-mousing Hook: claim as an improved article of manufacture, a mousing hook ing a slotted bar, g, arranged to open outward, as shown, so that nonto become entangled in the rigging when otherwise made, as resented and described. I clai

[This invention is an improvement on the self-mousing hook pat-ented Oct. 26, 1850, which consists in attaching to the hook a snap or spring bar, in such manner that said bar will open outwards in-stead of inwards, as in the aforesaid patent, and allow the hook to pass through the thimble or other object to which it is to be connected without stopped by the bar; said bar is then thrown back to its place and held there by a spring, cap and tenon, so as to be fully pro-tected from accidental displacement and injury by the article through which the hook passes, and which is retained on the hook by such a pring bar.]

28,670.—Nehemiah Hodge, of North Adams, Mass., for an Improvement in Railroad Brakes: I claim, first, The flexible air-chamber, D, constructed substan-tially as described, whereby, in combination with the air pump, I employ common atmospherical pressure as the force to operate the brake machinery and brakes of railway carriages as herein set forth. Second, The combination of the pump, A, chamber. B. cock. C and flexible air-chamber. C

forth. Second, The combination of the pump, A, chamber, B, cock, C, and flexible air-chamber, C, arranged, combined and operating ns and for the purpose above named.

28,671.-J. C. Huntley, of Philadelphia, Pa., for a Burglar's Alarm:

Durplat 8 Alarm: I claim the arrangement of the shaft, i, with its projection, m, and boss, j, in connection with the hook, n, on the inner plate, l, of the alarm, the arm, g, with its opening, h, on the pallet shaft. e, and the clamp, B, attached to the shaft, i, substantially as and for the purpose set forth.

[This invention relates to that class of burglar's alarms which are portable and are designed to be readily detached from and applied to doors and windows. The object of the invention is to obtain a simple device that will be capable of very general application, and one that may be conveniently carried in a value or trunk by travelers who may apply it, on retiring, to a door or window in a moment of time.]

1. 28,672.—H. W. Jelliff, of Appleton, Ohio, for an Improvement in Dovetailing Machines: I claim, first, The arrangement of the obliquely-cutting chisels, a a, in combination with the two carriages, j and g, and the adjustable state.

a, incombination with the two carriages, j and g, and the adjustable gate, B. Second, I do not claim the cutter, m, in Fig. 2, except when ar-ranged and operated substantially as shown and set forth.

28,673.—S. S. Jewett, of Buffalo, N. Y., for an Improvement in Cooking Stoves: I claim the inner brick oven constructed as described, in combination with the outer walls of brick, D D2, for the purposes and substantially as set forth.

28,674.-Alfred Johnson, of Philadelphia, Pa., for an Improvement in Hydrants:

I claim the diaphragm, E, when arranged in the described connec-tion for the purposes set forth. 28,675.-H. L. Justice, of Nashville, Tenn., for an Im-

20,010.—11. LI JUSICE, Of NUSIVIIIE, 10nn., for an Improved Apparatus for Regulating the Draft and Preventing the Explosion of Steam Boilers: I claim connecting the piston rod, C, of the piston head, B, with the damper, Q, and the doors, u u, by means of the bench lever, G, and the rods, L Land P P (or their equivalents), when the said riston rod, C, is acted upon by the spring, F, and when it is made to act upon the safety valve, K, by means of the bencer, H-all arranged and operating substantially in the manner set forth.

28.676.--John Lee, of Bolivar, Ohio, for an Improved

28,676.—John Lec, of Bolivar, Ohio, for an Improved Machine for Forming Cornices of Sheet Metal: I chain, first, The use of the wedge or key, D', in the roller or cylinder, D, operating as described and for the purposes set forth. Second, The arrangement of the adjustable braces, B and B', in combination with the sliding braces, A', as set forth. Third, The arrangement of the slide, E, brakes, H and H', or rol-ler, D, operating as set forth and for the purpose described.

28,677.-James Lord, of Minersville, Pa., for an Im-

20,011.—James Lord, of Minersville, Pa., for an Im-provement in Fire-arms: I claim the combination of the parts described for exploding a sap, pellet or pill within the barrel of a gun or cannon, without the use of a vent hole substantially in the manner and for the purposes set forth.

28.678.-Paul Marcelin and Ernest Eude, of New Or-

20.010.—Faul Marcelin and Ernest Edde, of New Orleans, La., for an Improvement in the Manufacture of Sulphurous Acid:
 We claim the above-described process of making sulphurous acid gas by the use of steam heat, substantially as described for the purposes set forth.

28,679.-

8,679.—W. F. McGahey, of McGaheysville, Va., and H. C. Foote, of Fredericktown, Ohio, for an Im-provement in Grain Separators: We claim, first, A coadacting board, d, with sieve, b, in combina-on with a partially-perforated screen, i h, and apron, j, spout, e f, d angular directors, c, substantially as and for the purposes set with.

and angular directors, C, substantially as and 101 the purpose su-forth. Second, An inclined plate or board, h i, which presents a screening and blasting surface on the same plane, in combination with the in-clined conducting board, d, and inclined tailing discharge board, j, substantially as and for the purposes set forth. Third, An apron, m, having spouts, n, in combination with a con-ducting screen, p, substantially as and for the purposes set forth. Fourth, A shoe, a t, containing a conducting board, d, parial:-perforated screen, i, h, spout, f, apron, j, sirves, k l, conducting screen, p, and apron, m, having spouts, n, in combination with a single revolving screen, r q, substantially as and for the purposes set forth.

28,680.-Marvin Mead, of Bedford, Mich., for an Im proved

proved Tweer: [claim the arrangement with the case, A, of the water passages, C, the sir passage, D, and the disk, B, as constructed—the water ing made to pass on two sides of the air passage and entirely und the case, as represented—the several parts being connected, nstructed and used substantially as and for the purpose specified,

28,681.—Samuel Moore, of Wellsburgh, Va., for an Improvement in Grinding Mills:

Improvement in Grinding Mills: I claim the employment of the horned bail, F, in combination with the notched driver, E, rod, e, spindle, C, and stones, A B, in the manner shown and described, so that the bearing point of the support-ing rod, e, upon the spindle will be in a horizontal line or plane with the connecting points between the driver, E, and ball, F-all as set forth.

The object of this invention is to avoid the lateral and wabbling which is frequently given the run ers or upper ston millstones, in consequence of the way in which the runners are hung the usual curved bail or balance-iron being peculiarly favorable t the production of such result, and preventing a very rapid move ment being given to the runners. The invention has for its objet a novel ventilating device by which the meal may be kept in a coo state and the runner driven with a great speed, without heating and deteriorating the meal.]

28,682.—Albert Morehouse, of Farmer, N. Y., for an Improved Water Wheel: I claim the combination with the bucket, 5 (which may be either straight or curved), so inclined as to deflect the water towards the center of the wheel, with the sheeting, 6, set away from the point of the bucket, to allow a portion of the water to pass between it and the point of the bucket, and so curved as to deflect the water against the next bucket substantially as and for the purposes set forth.

28,683.—Charles Miller, of St. Louis, Mo., for an Improvement in Lamps: I claim the combination of a cooler with the regulators as herein described.

28,684.—D. C. Myers, of Richmondale, Ohio, for an Improvement in Corn Planters: 'I claim the arrangement of the hopper, 4, dipping cups, 5 5, hop-per, 6, foot valve, 9, connecting rods and crank by which it is con-nected to the trip shaft, 26, tripping pins, 28, and connecting rods, 6 and 17, operating the dripping cups—the whole being constructed and operating substantially as described for the purposes set forth.

28,685.—Ephraim Pierce, of Cincinnati, Ohio, for an Jmprovement in Feed-water Apparatuses for Steam

aim the spreader, D, applied between the flues, B B, below the laim the spreader, D, applied between the flues, B B, below the r line to the discharge end of a feed-water pipe traversing the n space of a steam boiler, substantially as and for the purpose steam spa

-A. P. Pitkin, of Hartford, Conn., for an Im 28,686.-

provement in Steam Radiators; I claim making a perpendicular radiator, a, with the inside connec-tions, f, and contracted at the bottom, forming the steam, water and air passages at right agles with the sides, substantially as and, for the purpose described.

28,687.—H. A. G. Pomeroy, of Providence, R. I., and R. F. Hudson, of Hartford, Conn., for an Improvement in Plows:

We claim the combined arrangement of the rotary screw-sh ows, C, on shafts, H H H, arranged parallel with each other in the path of motion of the machine with the oscillating fr when the whole is constructed and operates as described for pose set forth.

28,688.-D. D. Porter, of the United States Navy, for an Improved Marine Propeller:

I claim my improved propeller as constructed with the new ar-ingement of wings and fianches, substantially as above described das represented in the accompanying drawings. rangeme and as re

28,689.--Jacob Post, of Newark, N. J., for an Improved

Door Spring: Calaim the combination with the sliding spring rod, D, and lever, of the stepped or inclined rack, B, projection, c, arm, J, and seg-ent, H, in the manner and for the purpose shown and described.

[The object of this invention is to produce a door spring which will operate with its greatest force when the door is closed, and when the door opened the spring will act with only sufficient force to close it again. The present devices applied to doors for keeping them in a closed st te, are very inefficient both in respect to this intention of them and their durability, for however well they may at first open and their durability, for however went they may at hist ope hey will soon cease to close the door and deep it closed. This is on and improvement in springs for doors, shutters, gates an ate, they will soon cease to the like, consists in combining with a helical spring active, gates and bar having on its end a peculiar-shaped rack or lever, furnished on one end with rack teeth, and a lever arm having a friction roller on its end, which arm is acted upon by the spring when the door is in a nearly-closed state, with a force sufficient to keep the door tightly d 1

-John C. Rankin, of Mt. Vernon, N. Y., for 28,690.

an Improved Apparatus for Measuring Liquids: I claim the arrangement, in combination with the gage, G, and rase, A, pipe, E, and two-way cocks, F, of the safety air pipe, J, as and for the purpose shown and described.

[This invention consists in attaching to the top of a two-way cock a vessel composed of metal and having a glass face, or a glass cylin-der may be used, with suitable marks on its face for indicating the several quantities of liquid to be measured therefrom. This device, when properly constructed and graduated, constitutes the gage which with the cock to the bottom of the reservoir co the liquid, through which pipe the liquid passes to the gage, to b the liquid, the top of said gage communicates with the space above the liquid in the barrel, for permitting the air from said gage to es-cape above the liquid in the barrel as the liquid flows into the gage, thus keeping the parts tight and, at the same time, permitting the barried as for letter and for the same time, permitting the liquid to flow into and from the gage freely.]

28,691.—C. W. Richter, of Madison, Ga., for an Im-provement in Vapor Lamps: I claim, first, The arrangement of the air pipes, a a D, and draft cube, C, as and for the purpose shown and described. Second, The employment of the cork layer, F, in combination with the cylinders, E C, and tubes, a a D, as shown, for the purpose spe-iffund. The lining cherk h or other suitable non conducting sub-

cified. The lining of cork, h, or other suitable non-conducting sub-Third, The lining of cork, h, or other suitable non-conducting sub-stance, placed in the upper part of the wick tube, G, in connection with the cork or other non-conducting substance, k, attached to the under side of the button, j, of tube, i; k and i being arranged rela-tively with the top of the wick, H, to operate as and for the purpose specified.

[The object of this invention is to obtain a lamp for burning the eavier grades of coal oil with a good illuminating f sts in a novel means employed for adjusting or raising and lowering the wick within the wick tube, so that the wick is allowed to remain loose and free from pressure within the tube, thereby favorng the capillary ascent of the viscid oil, and insuring a proper sur e same to the flame.] of the

28,692.-Eben Seavey, of Boston, Mass., for an Improved Fire-brick

claim my improved fire-brick lining, as made with ribs and air nnels or ducts combined or arranged relatively to each other sub-tially as specified.

بر H. Shirley, proved Table Plate: I claim a plate formed in its rim 28,693.-D. H. Shirley, of Boston, Mass., for an Imlaim a plate formed with one or more depressions or receptacles a rim for the purpose specified.

28,694.-George Smith, of Macon, Ga., for an Improved

Hose Pipe: claim the host pipe described, when made in such a way that eral nozzles or short sections of pipe are made to be coupled to-her and secured by means substantially as set forth, for the pur-described. I ch

28,695.-Oliver Snow and H. S. Snow, of West Meri-

den, Conn., for an Improvement in Lamps: We claim the method of securing the chimney in its position for use, by means of springs attached to the deflector operating on the inside of the chimney so that no outside circle points on other holders are needed, when the whole is constructed and fitted for use sub-stantially as described.

28,696.-O. W. Stanford, of Cincinnati, Ohio, for an Improved Churn:

Improved Churn: I claim the described combination with a vertical, circular tub of thereciprocating rod, C, spherical or spheroidal dasher, D, and sp winga, d, fitting the interior of the tub—the said parts being c structed and arranged in the manner and for the purposes set for 28,697.-Alfred Stauch, of Philadelphia, Pa., for an

Improvement in Apparatuses for Inoculating: claim the combination and arrangement of the chamber, p, spiral spring, h, circular hair brush, k, and ring, c, w , a, spring, d, and needles, n, in the manner and for the p ifed. I clai specified.

28,698.-W. H. Stevens, of Syracuse, N. Y., for a Toy Gun

I claim, first, Constructing the metallic wire bow, A, with one coils, D, substantially in the manner and for the pu tated.

more cours, D., substantially in the manner and for the purpose stated. Second, Providing bows with metallic wire springs, C, when the same are made with joints, E, for the purpose stated. Third, Connecting the arrow or projecting rod, N, with the bow-string substantially as stated. Fourth, The loading chamber, when so arranged with respect to the muzzle as to operate substantially an the manner set forth. Fifth, The attachment to the muzzle of the gun of a yielding or clastic material (as the springs, P, or equivalent device), when the same operates to hold the ball substantially in the manner set forth. Sixth, The arrangement of the several parts, or their equivalent, substantially as described, and operating as a whole, substantially in the manner and for the purpose stated.

28,699.-I. C. Tate, of New London, Conn., for an Im-

provement in Faucets: I claim the arrangement and combination of the india-rubber dia-hragm, C, valve, E, heavy spring, G, light spring, H, and knuckle, ; constructed and operating substantially in the manner and for the urpose stated.

[This invention consists in arranging a heavy spring in combina. tion with avalve closing down on a rubber displaragm, in such a man-mer that, on releasing the handle of the faucet, by the action of said spring, the valve is forced down on the diaphragm, and the faucet is closed; it also consists in combining with said india-rubber diaclosed; it also consists in combining with said huma hubber dia phragm, two prongs, one for the purpose of depressing the dia-phragm and to shut the faucet, and the other to force the diaphragm up when the faucet is to be opened; also in the arragement of a knuckle in combination with the valve and diaphragm and with two springs, for the purpose of raising the valve and opening the faucet.] -J. S. Topham, of Washington, D. C., for an 28.700.-

I clair

(700.—J. S. Topham, of Washington, D. C., for an Improved Hame Tug and Buckle: claim the arrangement of the tug, A, the clip, D, and the pin, B; clip being in two parts and screwed to the tug, and the pin being vided with a head on one end and a screw near the other, when same are used substantially as and for the purpose specified.

28,701.-Wm. Trapp, of Elmira, N. Y., for an Im-

20,701. While Theps, of Linke, Tu are the former and the proved Stave Machine: I claim, first, The annular cutter stock, H, as constructed, for ena-bling the staves to pass close to the path of the outer revolving cut-ters, in the manner substantially as described. Second, So arranging and operating the two sets of revolving cut-ters, K and K', that they will act simultaneously but in opposite of rections, in the manner substantially as and for the purposes set

rections, in the manner substantiat, as the set of revolving cutters, Third, The manner of adjusting the two sets of revolving cutters, K and K', so as to dress properly staves of various thicknesses, by raising or depressing the disk, L, of the inner cutters, K', in the manner substantially as specified. Fourth, The arrangement, in relation to each other, of the two bods, M and M', as constructed, for the purposes set forth. Fifth, In combination with the stave-dressing machine, N, I claim the rocking plane, Q, as constructed and arranged, for the purposes

escribed. Sixth, The adjustable spring lever, U U', as arranged, for regula-ing the pressure of the feeding rollers, in the manner substantially s set forth.

Seventh, In combination with the feed box, N, I claim the sliding spring carriage, X, as constructed and arranged, for the purposes set forth.

28,702.-Joseph Villet-Collignon and Louis George, of Paris, France, for an Improvement in Typography: We claim the combined types described, composed each of two or hore single types united by suitable solder or cement.

28, 703.—Richard Vose, of New York City, for an Im-provement in Car Springs: 1 claim the arrangement and combination of the india-rubberdisks, c , with the concavo-convex metallic springs, e e, in my improved car spring, substantially in the manner and for the purpose set forth.

28,704.-Edward Wade, of Norwich, Conn., for an Im-

provement in Pumps: I claim the arrangement and combination of the horizontally rota-ing cam disk, A, rising and falling yoke, F, and series of lazy-tongs, G, constructed and operating substantially in the manner and for urpose specified. [This invention consists in the arrangement of a horizontally ro

tating cam disk, in combination with a rising and falling yoke and with a series of lazy-tongs, in such a mauner that, by rotating the sk, a rapid reciprocating motion is imparted to a pu uss, a rapid reciprocating motion is imparted to a pump piston of other part of a machine attached to the extreme end of the lazy tongs.1

-Wm. Watson, of Lowell, Ill., for an Improved 28,705. Neck Stock: I claim a stock of hard vulcanized gum as a new article of ma

28.706.-Wm. H. Wiley, of Lockport, N. Y., for an

28, (00.-- Win. R. Wiley, Of Locaport, R. 2., for an Improved Butter-worker: I claim the arrangement of therevolving table, F, upon the plat-form, A, the head or worker, E, the standard, D which is adjustable laterally and horizontally, the lever, C, and *ists* slide, G, when the same are used substantially as and for the purpose specified.

28,707.—Richard Williams and Samuel Wilson, of Buffalo, N. Y., for an Improved Feathering Paddle

Duffaio, N. 1., to, an amproved core, A, in combination with We claim the stationary cam-grooved core, A, in combination with the crankshaft of the paddle and revolving cylindrical drum, H H1 H2, for the purpose substantially as described. We also claim, in combination with the above, the arrangement of the stationary shaft, B, revolving shaft, J, and drum heads or hubs, H1 H2, substantially as set forth.

28,708.-S. E. Woodworth and J. S. Wethered, of San Francisco, Cal., for an Improvement in Gas-burn-

Ve claim the introduction of atmospheric air into the center of the fiame, in the manner substantially as described and for the uses I purposes set forth.

28,707.-Wendell Wright, of New York, for an Improvement in Gas-burners: I claim the partition plate, A, in combination with the piston, C, and alve, B, as described, and for the purposes set forth.

28,710.-Linus Yale, Jr., of Philadelphia, Pa., for an Improvement in Locks: I claim the pieces M and F, when used in the manner (or an equiv-lent manner) and for the purpose substantially as described.

28,711.—M. R. Clapp (assignor to Silsby, Mynderse & Co.), of Seneca Falls, N. Y., for an Improvement

in Steam Boilers: claim the arrangement of the inner tubes, G G, loosely within outer one, with the lower ends below the fire and both their up-ends below the water level, substantially as specified. I cloi

28,712.—G. W. Banker, of Medford, Mass., assignor to himself and G. O. Carpenter, of South Reading, Mass., for an Improved Method of Securing Heads in Barrels: Iclaim securing the heads of barrels or kess. when composed of a

claim securing the heads of barrels or kcgs, when composed of a es of staves, by means of a screw, as set forth, for the purpose ified.

28,713.--Wm. E. Durkee (asssignor to himself, A.

Williams and J. H. Hopkins), of Fort Edward, N. Y., for an Improvement in Hay Elevators: I claim the supporting frame, A, the inclined plane, C, jointed to he same, and the several parts combined therewith, as described, or the purposes set forth. the same, and for the purpos

[The object of this invention is to afford a simple and cheap means whereby wagons or carts loaded with hay may be more easily and rapidly discharged, either into cocks or into barn windows.]

28,714.—E. A. Godfrey (assignor to Rogers, Smith & Co.), of Hartford, Conn., for an Improvement in Soldering Handles of Cutlery:

I claim the rods, A A, attached at one end to the cap, B, and hav-ing a plate, D, springs, FF, and nuts, E E, fitted on them, substan-tially as and for the purpose set forth.

[The object of this invention is to avoid the necessity of wiring the andle on the tang, as hitherto, in order to solder the handle to the tang, and thereby effect a considerable saving in time and greatly fa-cilitate the work. The invention is applicable to metal handles, such as are most generally plated and formed of metal shells, swaged or struck-up in proper form, and connected together by solder.]

28,715.—E. A. Godfrey (assignor to Rogers, Smith & Co.), of Hartford, Conn., for an Improvement in Soldering Handles of Cutlery:

I claim the swivel plate, D, with the adjustable plate, H, and rods, F F, attached ; the whole being arranged to form a clamp, substan-tially as and for the purposes set forth. [The object of this invention is to facilitate the securing together of the two longitudinal parts of metal handles for cutlery, so that

said parts may be readily clamped, and, at the same time, held to er for the purpose of being united by soldering.]

-A. I. Gove (assignor to himself and Withered 28.716.-

25, 710.—A. 1. Gove (assignor to nimself and withered & Tiffany), of San Francisco, Cal., for an Improved Ships' Windlass: I claim the arrangement of the gearing as represented by G and I I, with the crank plates or arms, IH, combined with the connecting rods, S S, the levers, K K, and pawls, P P, working the windlass, C, substantially as described and for the purposes set forth.

.-J. C. Jennison and Augustus Hale (assignors E. J. Hale and Augustus Hale), of Foxcroft, 28.717.to Maine, for an Improvement in Lamps:

We claim the arrangement and application of the spring clasp and its angular notches to the chimney carrier, so as to enable the clap to be turned upward from, and to operate with, the notches and cd² fine the chimney in place in the carrier, substantially as described² We also claim the improved chimney carrier, as made to embrce, and close down upon and connect to, the lamp cap, and be seprate from the deflector, and to have a shell or flanch for support in the chimney arranged upon it, essentially as specified.

28,718,-E. M. Lewis (assignor to himself and Gorge Williams), of Philadelphia, Pa., for an Imrove-ment in Slide Valves for Steam Engines:

I claim the combination of the valve, B, euter box or casig, D, its rollers, d d, springs, f f, or their equivalents, and the fopwer, C ; the whole being constructed and arranged substantially , and for the purpose set forth.

28,719. —Thomas Morrison (assignor to C. F Safford), of Kingston, N. Y., for an Improved Cronometer

of Kingston, N. 1., for an Improved Cholometer Escapement: I claim the arm, B (Fig. 1), of the depting bar, the rm and pecu-liarposition of the feather spring, D, acting in combalionwith, and and attached to, the depting bar, A, as a lever, tP_{in-C} , in the arm of the depting bar, thenotches, F and G, in y friction roller (Fig. 2) attached to the balance wheel, and the qubination of the parts (as shown in Fig. 3) substantially as set forthend described.

28,720.—Levi Short (assignor to hinelf and C. S. Pierce), of Buffalo, N. Y., for an mprovement in Apparatuses for the Manufactur of Illuminating Gas :

Cras: I claim, first, A gas furnace, D, constructed operated substan-ially as described in combination with thretort, C, and retort nouse, B, for the purposes set forth. Becond, I claim the relative arrangeme of the oil reservoir, A, fetort house, B (including the retort and imace), purifier, L, and gasometer, N substantially as described, frhe purposes set forth.

28,721.-I. N. Whitaker (assignor to himself, J. H. Frees and M. Hellar), of Foreston, Ill., for an Im-

28, 721.—I. N. Whitaker (assignor to himself, J. H. Frees and M. Hellar), of Foreston, Ill., for an Im-proved Apparatus for Heating Wagon Tires: I claim the combination with the outer periphery of the tire box, B, of the furnace, D, and smeke box, C, when the said tire box is ar-ranged to stand vertically, as shown, and is provided in its upper part with rollers, J J, by which the tires are suspended and rotated; all as set forth and represented, for the purpose specified. [This invention consists in heating tires for wheels of any descrip-tion by confining them within a suitable furnace and giving a revol-ing motion to the tire or tire by any suitable means of hanging

ving motion to the tire or tires by any suitable means of hanging them on, or by any proper prime-mover, so as to submit them uni-formly to the direct heat from the fire. The apparatus is so con-structed that it will be easy of manipulation, and so that it may be used equally as well within the workshop as out of it.]

used equally as well within the workshop as out of it.]
28, 722.—S. H. Whitaker (assignor to himself and Wm. L. Thomas), of Cincinnati, Ohio, for an Improve-ment in Gas Regulators:
I claim, first. In the described connection with receiving and dis-charging chambers, A and B, and a stationary seat, F, supported on a stem which passes through the disphragm, the valved disphragm D E, or its equivalent, operated by the unequal pressures, on its op-posite sides, of the entering and escaping gas, substantially as set forth. posite sides, of the entering and overlap of the forth. Third, The nut, H, rod, G, and seat, F, in the described combina-tion with the valve, F, for the purpose of adjusting the capacity of the apparatus from the exterior.

RE-18SUES. Wm. S. Carr, of New York City, for an Improvement in Water-closet. Patented Aug. 5, 1856: I claim, first, A cylindrical plunger or plue, 3, su betantially as specified, acting to close the water passage, 2, at the time the water-closet seat is depressed irrespective of the weight on the seat, as di-tinguished from a valve which requires compression to a given point before closing, as set forth. Second, I claim the valve, g, cylinder, 3, and openings, I, in com-bination with the seat, v, and acting in the manner and for the pur-poses set forth. Third, I claim, in a valve for water-closets, a cup leather for con-trolling the motion of said valve in closing gradually, substantially as specified; said cup leather moving freely in one direction and closing against the containing cylinder in the other direction, and the leather, as set forth. Fourth, I claim the lever, p, acted on by the seat and simultane-ously controlling the movement of the lever, p, latch, t, and valve

ously controlling the movenients of the pan, r, and valve or cock for admitting water, as specified. Firth, I claim the combination of the lever, p, latch, t, and valve spindle, g h, as described, for regulating the movements of the pan, r, as set forth, Sixth, I claim the valve for admitting water to the closet, in com-bination with the trunk or hopper, when said valve is connected di-rectly to the said hopper, for the purposes and as set forth. Seventh, I claim, in a water-closet in which the cock is attached to the hopper, a hollow arm, o, or opening into said hopper, substantially as set forth. as specified, for as set forth.

as specified, for conveying leakage from said cock into the hopper, as set forth.
J. P. Collins, of Troy, N. Y., for an Improved Water Wheel. Patented Dec. 6, 1859:
I claim, first, The arrangement of the lighter plate, L, in the particular manner specified, and for the purpose set forth. Second, The arrangement, in the particular manner specified, of the packing ring, i, for the purpose set forth. Third, The arrangement, in the particular manner specified, of the regular grant, L, in combination with the pectiliar plate, L, in combination with the pectiliar plate, J, in combination with the pectiliar plate, J, in combination with the pectiliar plate, J, in combination with the pectiliar plate, as shown, or in an equivalent way, so as to form a joint as nearly water-tight as may be in connection with the openings, as and for the purpose set forth. Synth, The diting of the purpose set forth. Sith, The dist, as shown, or in an equivalent way, so as to form a joint as nearly water-tight as may be in connection with the identity openings, as and for the purpose set forth. Seventh, The analyse, and the oblique plates, m, at the sides of the openings, as and operating in or finanches, e, gage or regulating plate, J, and annular dividing plate, A, the whole being constructed, arranged and operating in the manner and for the purpose set forth.

Nathaniel Drake, of Newton, N. J., for an Improvemen

Nathaniel Drake, of Newton, N. J., for an Improvement in Corn-shellers. Patented April 3, 1860:
I claim, first, The combination of a plate, E, which presses directly upon the ear while the corn is being shelled therefrom, with a spring, F, arranged and operating as and for the purposes set forth.
Second, I claim the combination of the adjustable guard chain, j, with the plate, E, and spring, F, whereby the plate is prevented from fulling against the shelling whereby the plate. E, and spring, F, can be raised by an attendant while the machine is in operation, substan-ially as described.
Third, I claim the combination of the plate, E, spring, F, with the wheels. B and D, constructed and arranged to operate in relation to each other, as and for the purposes set forth.
Fourth-r, claim the combination of the djustable shaft, e, with the plate, E, substantially as set forth.
Fifth, I claim the arrangement and combination of the obliquely-acting adjustable spring, F, set screw, k, plate, E, and adjustable guard chain, j, as and for the purpose shown and described.
P. G. Gardiner, of New York City, for an Improve-

guard chain, j, as and for the purpose shown and described.
P. G. Gardiner, of New York City, for an Improvement in Springs for Railroad Cars and Carriages. Patented April 26, 1859:
I claim primarily the combining and arranging two blades, bent elliptically, with an intermediate plate curved or corregated, so as that the intermediate plate acts only by tension or strain apart from end to end, in the manner described of securing together the elliptical blades and tension bar at the ends without rivets, pins, bolts, hinges or sorews.

or screws. William Godsoe, of Manchester, Mass., assignor to him-self and Isaac Ayers, for an Improved Steering Ap-paratus. Patented June 7, 1859: I claim the described steering apparatus, consisting essentially of the toothed segment. M, traversing on the curved way, P, and oper-ating substantially as described.

John Wyberd, of New York City, for an Improve Night-light Reflector. Patented April 10, 1860: I claim the arrangement of a series of reflecting surfaces in a arch or dome form, over gas burners, so as to permit a current of a through the reflector and strongly illuminate objects below the light light

Turner Williams and David Heaton, of Providence, R. I., assignees of said Turner Williams, for an Im-

I. A., usually a substantial state of the share of the state of the

forth. ADDITIONAL IMPROVEMENT.
J. C. Dickey, of Saratoga Springs, N. Y., for an Improvement in Machinery for Crushing Quartz. Patented May 16, 1860:
I claim a stamper or stampers working in a mortar made on the trp of a stationary cone by a hollow-revolving cone working on and projecting above the top of the said stationary cone, with the pulver-izing surfaces made by the said cones coming in contact with each sther, in combination with the projections, 11, made on the base of fare shine, grinding and pulverizing quartz roots and earth entring gold, and forcing the said pulverized root and earth into the

bottoms of the said channels, in contact with quicksilver, for the pur-pose of securing the gold.

Descriptions of the said channels, in contact with quicksuver, for the purpose of securing the gold. EXTENSION.
R. D. Granger, of Albany, N. Y., for an Improvement in Cooking Stoves. Patented June 13, 1846:
I claim locating the pipe communicating from the body of the stove to the elevated oven between the two back boilers, so that its front lower edge shall be contiguous to the fire, in combination with the division strips, h h h, and the dampers, j, arranged and operating as described and shown, viz, so as to form one center flue beneath the connecting pipe, k, which flue may be closed at pleasure by the damper, j, in order to throw the heat through two side flues, i, and a function shown and described; that is to say, having the pipe made broad broad broad described; that is to say, having the pipe made broad on its front side next the fire and accommodate the boilers in the rear.
DESIGNS.

DESIGNS. A. C. Barstow, of Providence, R. I., for a Design for a Cooking Range.

Gardiner Chilson, of Boston, Mass., for a Design for a Cook's Range

S. G. Smith, of New York City, for a Design for a Nutcracker.

- L. W. Volk, of Chicago, Ill., for a Design for a Bust of Abraham Lincoln.
- W. Gibbs, of Albany, N. Y., assignor to North, Chase & North, of Philadelphia, Pa., for a Design s. W. Gibbs, of Albany for a Stove.
- J. . Jones (assignor to himself and A. McDowell), of Slatington, Pa., for a Design for an Ornamental Ridge for Roofs.

J. Ney, of Lowell, Mass, assignor to the Lowell Manufacturing Company, for a Design for Carpets. E.

J. Ney, of Lowell, Mass., assignor to the Lowell Manufacturing Company, for a Design for Carpet E. Patterns.

S. Vedder, of Troy, N. Y., assignor to Tibbets & McCoun, for a Design for a Cook's Stove. N.S.



J. M., of Ohio.-The practice of betting, even on quesof science, is a most unscientific way of making tions which we emphatically condemn. Abjure it forever, and you will become a richer if not a better man. In answer to your question, however, we will state that your friend is right, and you have lost your wager, in as much that your intents right, and you nave tog easily count the number of cards or coins spread upon another table in an adjoining room separated by a brick wall. For the philoso-phy of this paradox we refer you to page 323 of the present volume of the Structure Asymptote of the SCIE TIFIC AMERICAN.

D. S., of Ill.-We do not know where Dr. Maynard's rifles are manufactured. We believe he resides in Washington, D. C., and he can give you all the information you request con-

J. W. W., of Iowa.-A cubic foot of hydrogen gas will raiseabout half an ounce at the surface of the earth. Oiled silk vill expand and contract, and answer your purpose for a balloo

J. L. L., of Iowa.-We do not recollect having received your former letter. Steam may be carried down to a depth of 200 feet in a mine with well-covered copper pipes, and its pressure maintained at nearly the same rate at the bottom as in the boiler.

C. R., of Mich.-Not a single fact has yet been ad-J. duced worthy of notice in proof of a pre-Adamite race of men ridiculous attempts made by quasi-scientific men, to do this broken china-ware dug up in Egypt and old fiint arrows exh to do this fro in France, are not worthy of attention from men of sound judg.

McA. & Bros., of Ind.-Molds for wax figures are made of plaster, and are not oiled, but are first steeped in hot water for about half an hour, and then dried thoroughly. You state that your wax figures have adhered to both iron and plaster molds, and add you used "almond oil" in them. This explains the cause of failure. When you pour the wax into the plaster mold, allow it to become dry, then place the mold in water, after which the cast will be casily re

G. M. Jr., of Ill.-Two lightning-rods on a building one at each end—are frequently connected together by a horizontal rod of the same size. In the absence of such a horizontal rod, com-mon wires may be usefully applied to effect the same object. It is very dangerous, as you state, for persons to seek shelter under trees during a thunderstorm, because lightning always takes the nearest and best conductor to the earth, hence it passes in preference from the cloud by the tree.

D. H. Jr., of N. Y.-The aluminum bronze has been patented in England, and its mere application to any purpose, ex. cepting as new articles of manufacture, is not patentable.

G. R., of Vt.-Your idea in regard to obtaining butter from milk is to apply an air-pump to the churn and exhaust all the air from the cream, by which operation you expect the cream to swell, and the butter globules to burst from it, and float on the top in golden-colored balloons. You ask our advice about trying the experiment. We exhort you to use your own judgment in the matter, but inform you that your plan is the very opposite of that which is carried out in what are called atmospheric churns. In these air is forced in to swell the globules, not exhausted, as you

O. P. P., of Ind.-Rough sea shells can be polished smoothly by first rubbing them down with a file, then with emery paper, and finishing off with rottenstone or tripoli. Some shells, when polished, haves very beautiful appearance, but those which possess the most variegated hues and glossy surface are found so in their natural state.

H. A. B., of N. Y.-We do not know what you mean by inquiring, "Does the velocity of water give the overshot an ad-vantage over the breast whee?" Venice turpentine is extracted Vanice first to England, hence its name. We have not space to give you a treatise on dialling. Any old encyclopædia will furnish ith the information

C. F. R., of N. Y.—The constant operations of a siphon depends upon the pressure of the atmosphere on the cutside, and a perfect freedom from gas or air inside. If carbonic acid or sula phrone gas in the water gets into the siphon, it offers resistance to the outside pressure, and as a consequence, the flow of water is impaired. You will always find it difficult to keep a siphon free from air and gas; make up your mind to irregularities in its operations.

MONEY RECEIVED

At the Scientific American Office on account of Patent Mice business, for the week ending Saturday, June 16, 1860:-J. M., of N. Y., \$30; J. S., of N. Y., \$30; W. J. C., of Pa., \$250;

J. M., of N. Y., \$30; J. S., of N. Y., \$30; W. J. C., of Pa., \$250; H. N., of N. Y., \$30; C. J. S., of N. Y., \$55; W. D, M., of Va., \$55; J. C. A., of Texas, \$30; E. M. J., of N. Y., \$25; J. W. T., of Vt., \$25; W. S. H., of Miss., \$25; N. A. P., of Tenn., \$110; M. F. J., of Tenn., \$22; J. B. F., of Ohio, \$25; J. R. L., of Mass., \$30; W. M., of Mass., \$25; R. M. G., of N. Y., \$30; H. B., of N. Y., \$20; D. C. T., of Wis., \$25; R. M. G., of N. Y., \$30; H. B., of N. Y., \$20; D. N. Y., \$30; A. J., of N. H., \$25; P. & O., of N. Y., \$25; J. H. H. B., of N. Y., \$20; J. S. G., of Mich., \$5; C. & M., of Texas, \$5; C. C., of N. Y., \$25; S. A., of N. Y., \$30; E. S. C., of Mass., \$25; J. C. C., of Conn., \$1,550; A. H., of Law, \$30; E. C., of Law, \$25; J. C. W., of Conn., \$1,550; A. H., of Iwa, \$10; A. A., of N. Y., \$30; G. W. L., of N. Y., \$20; J. L. B., of N. Y., \$30; L. S. & J. E., of N. Y., S10; C. D., \$1,550; A. H., of Iwa, \$10; A. A., of N. Y., \$30; G. W. L., of N. Y., \$20; J. L. B., of N. Y., \$30; L. S. & J. E., of N. Y., of Conn., ξ_1 , ξ_50 ; A. H., of Lowa, ξ_{10} ; A. A., of N. Y., ξ_{30} ; G. W. L., of N. Y., ξ_{30} ; J. L. B., of N. Y., ξ_{30} ; L. S. & J. E., of N. Y., ξ_{30} ; S. U. C., of Md., ξ_{100} ; J. E., of 'lenn., ξ_{25} ; A. J. V., of Mo., J. B. W., of Pa., ξ_{30} ; J. M. II., of Cal., ξ_{10} ; C. M. Y., of N. Y., ξ_{25} ; J. F. K., of N. Y., ξ_{30} ; II. L., of Ind., ξ_{25} ; C. H. B., of R. I., ξ_{20} ; J. II. H., of Ga., ξ_{30} ; W. H., of Ill., ξ_{30} ; S. S., of Mass., ξ_{30} ; E. B., of Mich., ξ_{30} ; O. II. W., of Miss., ξ_{30} ; II. & S., of R. 'l., ξ_{250} ; J. B. McE., of Pa., ξ_{15} , J. II. F., of Cal., ξ_{30} ; T. O. S., of Cal., ξ_{25} ; H. & P., of N. Y., ξ_{300} ; P. K., of R. I., ξ_{20} ; J. W. B., of La., ξ_{15} ; C. G., of Mich., ξ_{30} ; H. U. H. of Pa., ξ_{30} ; S. J. P., of S. C., ξ_{30} , W. B., of Obio., ξ_{30} ; H. U. H. of Pa., ξ_{30} ; J. J. P., of of Pa., \$25; J. E. L., of N. Y., \$55; C. G. G., of Ala., \$55; J. J., of Maine, \$30; W. H. G., of N. Y., \$50; W. H., of Ohio, \$30; I. G. M., of N. Y., \$50; W. F., of Mass., \$60; W. W., Jr., of Pa., \$250; E. S. B., of N. Y., \$30; Z. D., of Ga., \$22; E. H. B., of Mich., \$55; J. C. of S. C., \$50; W. J. S., of N. J., \$30; C. & L., of N. Y., \$25; F. N., of N. Y., \$25; W. H. D., of N. Y., \$25; A. S., of N. Y., \$25; E. W., of N. J., \$25; I. L. N., of N. Y., \$25; C. P., of N. Y., \$76.

Specifications, drawings and models belonging to parties with the following initials have been forwarded to the Patent Office during the week ending Saturday, June 16, 1860:-

Office during the week ending Saturday, June 16, 1860:--N. A. P., of Tenn.; J. B. F., of Ohio; E. M. J., of Conn.; W. S. H., of Miss; J. W. T., of Vt; R. S. W., of Ga; K. & H., of N. Y.; A. L., of Mich.; F. A. G., of Ill; D. W. M. L., of Iowa; G. V. C., of N. J.; N. Q. M., of Wis.; O. & L., of N. Y.; G. A. L., of Ill.; F. N., of N. Y.; J. C. C., of Mass.; W. H. D., of N. Y.; A. S., of N. Y.; H. L., of Md.; O. H. W., of Miss.; E. B., of Mich. J. H. B. B., of N. Y.; J. M. W., of Ga; E. S. C., of Mass.; H. B., of Ohio; C. C., of N. Y.; J. H. B., of N. Y.; B. & T., of Ohio; A. J., of N. H; J. W. D., of Mass; W. M., of Mass.; H. L. N., of N. Y.; E. M., of N. J.; J. S. G., of Mich.; T. E., of Tenn.; E. C., of La; A. J. V., of N. P.; C. M. Y., of N. Y.; M. D., of Minn.; J. O. C., of Conn.

INVENTORS, MACHINISTS, MILLWRIGHTS, AND MANUFACTURERS.

On the 1st of July next, the THIRD VOLUME of the "NEW SERIES" of the SCHENTIFIC AMERICAN will be commenced. In announcing the above fact, the publishers embrace the oppor-

tunity to thank their old patrons and subscribers for the very liberal support they have hitherto extended to this journal; placing it, as they have, far beyond that of any other publication of the kind in the world, in point of circulation

The SCIENTIFIC AMERICAN is indispensable to every inventor, as it notouly contains illustrated descriptions of nearly all the best in-ventions as they come out, but each number contains an official list of the claims of all the patents issued from the United States Patent Office during the week previous; thus giving a correct history of the progress of inventions in this country. We are also receiving, every week, the best scientific journals of Great Britain, Fra

every week, the best scientific journals of Great Britain, France and Germany: thus placing in our possession all that is transpiring in mechanical science and at in those old countries. We shall continue to transfer to our columns, copious extracts from these journals, of whatever we may deem of interest to our readers. No person engaged in any of the mechanical pureuits should think ot "doing without" the Scientryro America. It costs but four cents per week; every number contains from six to ten engravings of new machines and inventions, which cannot be found in any other publi-cation. It is an established rule of the publishers to insert none but original engravings, and those of the first class in the art, drawn and engraved by experienced persons under their own supervision.

To mail subscribers: Two Dollars a Year, or One Dollar for Six Months. One Dollar pays for one complete volume of 416 pages; two volumes comprise one year. The volumes commence on the first of JANUARY and JULY.

Club Rates.	
Five Copies, for Six Months	\$4
Ten Copies, for Six Months	\$8
Ten Copies, for Twelve Months	
Fifteen Copies, for Twelve Months	
Twenty Copies, for Twelve Months	\$28
· · · · · · · · · · · · · · · · · · ·	

For all clubs of Twenty and over, the yearly subscription is only \$1 40. Names can be sent in at different times and from different Post-offices. Specimen copies will be sent gratis to any part of the

Post-omces, operations operations contrast, Southern, Western and Canadian money or Post-office stamps taken at par for subscriptions. Canadian subscription to pre-pay nostage.

MUNN & CO. Publishers, No. 87 Paris-row, New York.



IL/USTRATIONS.

A

412

A Amalgamator (Barker) 97 Anchor-tr pper (Higgins) 209 Andiron (Logan) 878 Auger (Blake) 373 B Bachive (Underhill) 56 Bech-reoling apparatus (Bandelot) 49 Biltod-writing machine (Davis) 104 Boik, catch (Salisbury) 24 Brake for Street railears (Jeaks & Stee 404 Brake, self-acting (Dutchur) 801 404 404 Brake, self-acting (Dutch'r) 200 Brake, wagon (Brown) 165 Boat-lowering spparatus (Davidson) 821 Boiler, s cam (Armstrong) 552 Box, journal (Bryant) 64 Boxe, machine for making packing (Palmer) 180 Brush, sosping and scrubbing (Tusch) 400 Buckle, saw (Crosby) 192 Furner, gas (Thémpson) 825

Calipers (Sutton) 193 Calipers (Sutton) 193 Car, freight (Billings) 208 Car, freight (Billings) 208 Carriage seat (Harris) 33 Churn (Fitch) 333 Churn (Fitch) 333 Churn (Fitch) 333 Churn (Fitch) 333 Cooker, skeam (Devendorf) 80 Corteserew (Byrn) 383 Coton-packer (Chichester) 145 Coopiling, hose (Singer) 106 Coupiling, hose (Singer) 106 Coupiling (Singer) 106 Coup ner, surfi

Detector and alarum (Grimshaw) 353 Dovetstilling machine (Burley) 193 Dovetstilling machine (Burley) 193 Drill stock, quick action (Press) 69 Elevator (Bower) 183 Engine, steam fire (Emeigh) 399 Elevator (Bower) 183 Engine, steam fire (Lete & Larned) 295 Engine, steam fire (Silshy, Mynderso & (a) 159 Engines, steam fire (Silshy, Mynderso & (b) 159 Engines, steam (Goodale & Marsh) 33 Engines, steam (Goodale & Marsh) 33

F

Fire-escape, hock and ladder trad (Brocks Garvito) 500 Fire-escape, the London (-----) 244 Former, tin plate (Olmsted) 336 Freal, water apparatus (Normandy) 257 Furnace (Duhme) 344 Gas apparatus (Without Content of the Conten

Furnace (Duhine) 344 Gas apparatus (Wilson) 264 Grafin-binder (Durkee) 293 Gridiron (Treadweil) T13 Harrow and seed-sower (Hewitt) 306 Harrow, vibrating (Patterson) 55 Marvester (Brown & Bartlett) 884 Harvester (Bartlett) 856 Harvester (Stetson) 160 Harvester (Godd at Harts-horn) 175 Havester (Godd at 1) 248 Head-outler, barrel (Manning) 81 Herse-power (Ortos) 876 Horse-shoe (Jorgy) 284 Hygrometer (Uliman) 24 Inkstand, self-closing (Ender) 123 K Keel for ships, slide (Maakell) 4

K Keel for ships, slide (Maskell) 4 Knife-cleaner (McNamee) 72 Knife-cleaner (Protz) 330 L Lamp, and (match-box (Shanks) 52 Lamp, knd (Yon Bonhorst) 208 Lathe, turning (Sellers) 359 Lee, artificial (Douglass) 340 Locomotive, marine (Hopkins) 113 Locoms, warp regulator for (Conant) 408 M Machinery denartment of the Fair of

B1 Machinery department of the Fair of the American Institute (-----) 8 Melodeons (Lane & Marning) 196, 536 Mill, grinding (Munbon) 350 Millstones, dressing (Yarbronch) 137 Midion, method of changing (Hathaway) 256 T

Nozzie for hose pipes (Roberts) 176 O even, baking (Mackenzie) 889

Oven, baking (Mackennie) 839 Palace Home, the New York (_____) 83 Preddhigm, compensating (Beamy) 86 Pipe-nippers (Smith) 43 Paner (Gray & Woods) 88 Paning machine (Stover & Coffin) 296 Pisnier, corn (Worth) 144 Piow, drain (Lane) 216 Piow, molou (Hanne) 216 Piow, shovel (Lee) 164 Piow, shovel (Lee) 164 Piow, showel (Lee) 164 Piow, showel (Gooch) 406 Pot, sofice (Devendorf) 80 Press, ooton (Hand) 6 Press, bay (Miller) 538

Press, paper and job printing (Degener) 855 Pump (Lloyd) 368 Quartz-crusher (Brown) 320 Ras-picker (Storm) 177 Kaliroad joint and spike (Bayley) 21 Rake, horse (Stoddard) 243 Refrigerator (Baker) 400 Register, hot-air moistening (McNeil) 304 Regulator, gas (Wheeler & Wilson) 376 Retort, mouth-piece for clay (Kennedy) 296 **S**

8

236 Sawset (Brooks) 16 Secating machine (Markham) 184 Separator, sold (Bourne) 113 Shade-sapporter (Shaw) 196 Shaving-making machine (Skinner) 244 Shingle machine (Hall & Stewart) 17 Shingle machine (McEwen & Patterson) 292 State, automatic (Josephs) 152 State, magic (Whitman) 16 Soda-water apparatus (Warker) 264 Stave-cutter (Little) 230 Stave-cutter (Little) 230 Stave-lointer (Hoimes) 232 Stave-lointer (Hoimes) 232 Stave-shine (Decker) 306 Stove, ship's (Slater) 288 Trap, air (Sault) 324

Stove, and Trap, air (Sault) 324 Trap, team (Heard) 261 Trap, steam (Lapham) 224 Trap, steam (Lapham) 224 Trap, steam (Lapham) 224 V

Valve, anti-friction (Bristol) 280 Valve, var able cut-off (Buckingham) 33 Valve, water-escape (Douglas) 304 Vialve, water-escape (Allen) 148 Villa, front elevation of a country (Saeitzer & Valk) 116 W Washing maching the Shaker (Parker)

W Washing machine the Shaker (Parker) 161 Watch regulator (Gordon) 64 Windmill, power-accumulating (Lum) 241 Wheel, water (Gmith) 163 Wheel, water (Smith) 163 Wrench (Bell) 104

MISCELL'ANY.

354 Areometer for determining the real den-sity of liquids, a new 313° "Are you insured?" 56 Astronomy, a chance tomake an original observation in 160 Aurora borealis and aurora australis, complete description of the 164 Axes without oyce 378 **B** Banks of the United States, the 117

Ares without eyes 378 Banks of the United States, the 117 Beams, strength of wronght iron 74 Be, the heragonal cell of the honey 310, 386, 343° Bell for San Francisco, large steel fire 102 Belts for driving machinery 84 Bishop, Ex-commissioner 132, 153 Boiler explosion-rotten iron 37 Boiler inspection, city 4, 308, 339 Boilers, brose-power of 39 Boilers, management of 133 Boracic acid in the Pacific 179 British Empire, area and population of the 258 Bridges, the obstruction to the naviga-tion of rivers caused by the picts of 178, 194, 310, 324, 342, 363 Building scheme, manificent 36° Building scheme, manificent 36° Building scheme, manificent 36° Building scheme, manificent 36°

Calamity, another arful 240 Calamity, another arful 240 Calamity, the Lawrence 78, 188 Canon, manufacture of matmoth 36 Carding machine, the 305 Carding the Construction of the 305 Carding machine, the 305 Carding and 305 Carding and

* Figures followed by stars refer ustanted articles.

Compasses to prevent attraction, arrang-ing 163 Constingtion and its causes 250 Consumption and its causes 227 Controversy, the dictionary 244 Copper, Lake Superior 339 Copper, New Jersey 244

Copper, New Jersey 244
Construction New Jersey 244
Beams for drill rooms, iron; by Inquirer and B. S., 131⁸
Bells, repairing cracked; by W. T. & J. G., 278
Belts for driving machinery; by P. and W. B., 150, T. McG., Jr., and D. E. C., 197, Inquirer, 227, and D. I., 357
Bodies falling through the air; by J. J. W., 808
Boiler explosions, preventing; by T. A., 196, and A. G. S., 278
Boiler schlosions, by J. W. H., 55, M. N. W., 101, and J. L. L., 180
Baya, science among the; by F. G., 294, science the great Washington aque-M. N. W., 101, and J. L. L., 160 Boys, science among the; by F. G., 342 Bridge, the great Washington aque-duct; by M. C. M., 86 Burning fuid and tenement houses; by M. P., 150 Carding and combing machines; by L. L. R., 852 Cave, a wonderful; by J. W. H., 211 Chariots drawn by engles, aerial; S. H. N., 292 Chimneys, curing smoky; by L. L. C., 179 Ocal tar for trees; by A. H., 51, J. W.

Communeys, curing smoky; by L. L. C., 179 Ocal tar for trees; by A. H., 51, J. W. M., 84, and F. W. E. and C. F. R., 119 Combustion in a four mill, spontane-otas; by C. D. G., 133 Correspondence, editorial; by <u>.</u>, 265, 298 and 209 Correspondence, our special; by E. M. R., 50, 89, 98, 115, and B., 398, 403 Correspondence, our weatern; by ****, 528 Correspondence, Washington; by Churn 408 Cotton, cause of sanded; by E. J. C. 5

Correspondence, washington, by Churn 408 Cotton, cause of sanded; by E. J. C., 5 Curcuilo, the; by G. W. C., 167 *** Egg-hatching machines; by W. J. C., 279, and W. B., Jr., 327 Egg-shell, philosophy in an; by J. W., 325, and R. W., 371 Electrotype plates with iron, coating; by R. W., 39 Engine, a steam and str: by E. R., 371 Engines, ateam fire; by G. W. B., 327 Engines, a common error among; by D. S., 138 Etching on steel; by L. W. A., 346

D. S., 138 Etching on steel; by L. W. A., 245 Fair at Baton Rouge, agricultural; by J. A. D., 63 Files by machinery, cutting; by M. D Wa. 105

Fishing-rod wanted, a chang; by R. G., 278 Fishing-rod wanted, an improved; by O. W. S., 259

Fishing-rod wanted, an improved; by O. W. S., 250 Fire-eacapte; by W. H. W., 27% Fuel in engines, economy of; by W. B. R., 68 Gearing, frictional; by H. F. S., 58 Gin, wanted-a cotton; by L. B. C., 246, J. D. C., 376, H. W. B. and A. J. H., 393, and H., 370 Gizzard, a pipe made in a hicken's; by R. C. N., 386 Guna, the "scattering" of shot; by J. F., 194 Gutta-percha, changes in'; by R. U. P., 74 Heat by the earth, radiation and ab-sorption of; by E. R., 115 Heat, latent; by A. F. W., 150 Hose for steam, elastic; by T. A. M., 119

Hose for recain, ensuity, by 2.1.2 1.19 Household conveniences, our modern; by C. M. W., 873 Houses, tenement; by J. A. D., 179 India-rubber, dissolving; by R. W., 389 Invention, a Cuban; by J. D., 371* Inventions, a woman pleads for new; by Mrs. M. L. Varney, 379 Inventions for women; by E. M. R., ecc 0**8e** 119

333 Inventor sensitive abouthis name, an; by H. B. H., 245 Inventors, a chance for; by A. J. H., 212

Inventors, a chance for; by A. J. H., 213 Inventors by government, treatment of; by a Subscriber, 527 Inventors, successful; by R. S. S., 74, and J. L., 58 Inventors, telegraph; by G. M. P. 405 Inventors, telegraph; by G. M. J. 163 Leather, defects of cali-skin; by M., 163 Letters, testimonial; by varions per-sons, 7, 35, 318, 373 and 279 Linen and fax; by O. S. L., 119 Locomotives, magnetized wheels of; by L. A. B., 118 Lungs? can particles of matter be in-haled int that the C. M. M.

by L. A. B., 118 Lungs? can particles of matter be in-haled into the; by E. T. C., 227 Manganere, American; by S. H. DeB., 588 Manure, improving farms without; by G. B., 589 Matches, lucifar; by F. F. M., 101 Mateorology in the cellar; by J. W., 1010-4-1-

Mill ricks, experience in tempering;
105
Mill ricks, experience in tempering;
by F. S. 180
Millistones, the use of diamonds for;
by H., 196, and J. G., 343
Mill, the Pemberton; by O. B. M., 321
Millis end milling, grist; by W. M., 307, and I. B., 371
Miking by machinery; by L. Q. C., 387

Milting by machiner, by L. C., 387 Min s, ventilation of; by R. A., 370 Motion, changing: by J. H., 283 Mules, cotton-spinning; by T. W., 358 Mysteries, one of the; by R. J. S., 192 Mysteries, one of the; by R. J. S., 192 Mysteries, one of the; by R. J. S., 192 More, nature carrying off a dead 301 Horse, nature carrying off a dead 301 Horse, stable management of a 185 I les, artificial manufacture of 108 011 sqt off steamers, reals; by H. H. L., 23

© 1860 SCIENTIFIC AMERICAN, INC.

Industry-manufactur s-commerce 165 171, 186, 203, 218, 225, 266, 283, 290, 280, 368, 390 Incomarizion, conteous:--Ball, the motion of a cannon 374 Books, circulation of government 28 Coal, how to hurn 71 Cooking by the sun's rays 261 Eyes 7 can we see our own 243 Improvements, how to make 377 Inks, receipts for making fancy 29 Invention, the way to manage an 397 Moon, peculiarities of the 263 Pipes by rule and campas, to cut elbows of stove 71* Place, the empty 68 Shades, loss of 11g thy glass 210 Silver in the waters of the sea, the presence of 237 Stats, the may to tell the time of night

Patent Office, the United States; by Scribe, 386 Patent rights; by J. W. H., 2 Patent, the force of a re-issued; by F. G. W., 259 Phenomena, curious opti al; by E. S. B., 212

caura, the way to tell the time of night by the 169
Steel, theory of the constitution of 6
Stove burn the air? does a red-hot 31
Sun-dial, pisin directions for making a horizontal 96
Temperature of our bodies is regu-lated, the way the 59
Tobacco, some statistics of 54
Trees, personal experience in trapa-planting 183
Wall, how to see through a brick 265°
What ought to be known 374
Instruments, philosophical 311
Inventions, American 346
Inventions to the public, abandonment of 165
Inventions, weekly snmmary of (A-can) 11, 38, 48. 55

presence of 227 Stars, the way to tell the time of night by the 169 Steel, theory of the constitution of 6

Inventions to the public, abandonment of 165 Inventions, weekly summary of (Ameri-can) 11, 26, 43, 68, 75, 90, 107, 132, 183, 154, 170, 187, 202, 219, 234, 320, 266, 282, 298, 315, 331, 346, 862, 873, 384, 403 Inventor, presentation of a gold sumf-box to an 249 Inventors, sctivity and industry of 317 Inventors, sctivity and industry of 317 Inventors experience in procuring an English patent, an 378 Inventors in one year, \$37,000 saved to 101 Iron and steel, extensive experiments to test the strength of 117, 160 Iron-making, history of the "hot blast" in 2 Iron-ware, white enameled cast 197 Japanese at the Patent Office, the \$60

Japanese at the Patent Office, the 360 Japanese Embassy, the 524 Japanese-their proficiency in mechanics, agricultural sciences, sc., the 407 L

Law, new steamboat 241

Law, new steamboat 241 Law, new steamboat 241 Result, it must be a straight of wronght iron 102 Boilar explosions, Caburn on 245 Bread-making 187 Buildings, defective public 105 Cool, the power of 169 Coolding of Hature wed set 287 Conductors, electrical 281 Engineering in 1800, steam 25 Fire-escape 349 Gold, recovering lost 41 Guns, great 238 Lamp improvements, liberal prizes offered for 877 Law that cannot be executed, a 87 Magnets and magnetic attraction 361 Paper-making, improvements in 163 Rairoad safety and brakes 39 Retroepect 407 Science and machines, agricultural 155 Science, progressive 5 Steamer, the Winney '78 Steamships, the increase and improve-ment of 399 Trades and professions, health of 201 Type-setting machines, American 818 Watch manufacture 838 Leather, defects of calf-skin 67, 187, 310 rectures at New Haven, agricultural 18

the 217 Leather, defects of calf-skin 67, 127, 310 Lectures at New Haven, agriculturall18 Liabilities of companies for accidents 220

Laboratives of Journal 182) 56 Light, the lime 20, 178 Light without heat 376 Light without heat 376 Lights for lighthouses, electric 330 Locomotives, American and English 74 Locomotives on a " bender," English 314

M

M Macaulay, death of 73 Macaulay's companions in the tomb, 507 Machinery, balancing 386 Machinery for the Amoor river, Ameri-can 19 Machinery inventions, cotton 276 Man, on the pre-historical history of 333 Man scientifically described 641 Manure, barnyard 836 Manure, our 177 Metala, the expansion of 855 Mill, a practical inquiry intothe same of the fall of the Penherich 100 Mines all of the Penherich 105 Mines and mining 8 Targens, copper 38 Mines, czplosion 1a coal 807 Mines, 202, 803, 816, 84, 850, 860, 862, 370, 260, 803, 816, 854, 850, 860, 862, 389, 411 Motion, machinery for changing 79 Museums, public art 106 Museums, public art 106

N News and markets, foreign 10, 27, 48, 59, 25, 90, 106, 123, 183, 154, 170, 187, 205, 219, 234, 250, 265, 253, 254, 389, 346 "Niagara," the frigate 4

Sinjes, instary on Hon, by W. A. G., Slips, instary on Hon, by W. A. G., 214 Shipwreck, saving life in; by a Care-ful Reader, 160, and F. A. M., 182 Snakes; by M. C. T., 245 Stars suggested, a new grouping of the; by J. W. P., 240 Steam in cylinders, compression of; by E. B., 38 Steamship, the Winans; by B., 51 Steel in hardening, contraction of; by J. J., 119 Store wanted a hot-bed; by W. B. W., 340 Stumps, pulling pine; by C. W. D., 371 Tanning, the chemistry of; by W. S. B., 31 Tanning, the profits of; by T. S., 292 Telescopes, American; by J. H. A., 275 Texas, agricultural capacities and oli-mate of western; by D. S. H., 370 Tools, hardening edge; by D. W., 256 Trees, the winding of; by A. C. L., 368

100is, hardening edge; by D. W., 250
 Trees, the winding of; by A. C. L., 368
 Valves, oheex; by Archimedes, 261
 Well-boring in guicksands and rocks, artesian; by J. T., 60°
 Wheel experiments at Philadelphia, the water; by O. H. P. P., 311
 Willow, American bashes; by G. J. C., 288
 Wince, adulteration of; by A. S., 337
 Wire for telegraphis, steel; by W. & M., 259
 Countries, size and population of the principal 255
 Country-house, the plan of a 116°
 Currente, edited and for the states of third and for the states of third and for the states of the states of third and for the states of t

D

D Dagnerreotype, the 209 Dead, burial of the dead 590 Decimal system of weights and mea-sures, the 53 De Quincy, death of 5 Diamonds, usefulness of 64 Diamonds, usefulness of 64 Discovere and inventions abroad 35, 148, 389, 399 Discoverise in Africa, latest 54 Discover at Rome, remarkable \$51 Di

Е

E Electricity, velocity of 325 Electricity, recent discoveries in 256 Emery vilcanite, solid 112 Engine, the anatomy of the steam 393 Fingine, the anatomy of the steam 393 Fingine, the caloric 65,131 Engineer, the work and power of steam 324 Engineering, steam 299 Engineering precedente 57 Engraving on glass 253 Equinoxe, a simple apparture for illus-trating the precession of the 200 Extension cases (see Patent extensions) F

F

. H Hardware, what we pay to England fo 406 Hay a cattle feed, damaged 135 Heat and the steam engine, latent 70 Historical society in New Mexico 361 Horse, nature carrying off a dead 301 Horse, stable management of a 185

F Fabrics waterproof, rendering textile Factory, fall of a 58 Fences, iron 168 Fire-bricks 90 Fire-sering 168, 240, 244* Food, idiosyncrasics of 16 Forces, the correlation and homogene of physical 403 Franklinite metal 18 Fritchion, Morin on 339, 856 Friends, our 259, 377 G

Friends, our 292, 377 G Gas-meters 149, 310 Gas, water 361 Garden, zoological and botanical 138, 900 Grape rot, cause and prevention of 286 "Great Easters," the 7 Grean from buckthorn, Chinese 375 Grean without arsenic, production of s copper 389 Gold, the purification of 196 Guma, discovertes in the composition o 243 Gua-cotton, 85 H

THE SCIENTIFIC AMERICAN.

Composition for extinguishing fires 188 Composition for fusible alloy and other purposes, metallic 321 Composition for removing jum from ma-chinery 300 Composition for prevent the depredation of insects 236 Compositions, roofing 28, 77, 396 Condenser, surface 13, 221 Corn-husicers 236, 269 Corn-shellers 11, 44, 125, 252, 366, 397 Cotton-cleaning machine 384 Cotton-inshing machine 384 Cotton-chiefing machine 384 Cotton-tinshing machine 384 Cotton talks, pulling and cutting 76 Couch, invalid 13 Couplings, hose 45, 60, 333 Couplings, there 379, 296 Crushers 76 Cuttivator teeth 139, 268, 290, 513 Cuttivator s 29, 44 (2), 45, 61, 139, 140 (2), 141, 188 (3), 189 (3), 204 (2), 235 (3), 237, 255 (2), 267, 300, 301, 333, 364, 381, 385 Cuttivators, cotton 28 (2), 29, 45, 236, 237, 239, 305 Traders and manufacturers, the disho esty of English 244 Trades' strikes, the evils of 54, 185 Trial, Howe's sewing machine 234, 249 Tunnel, the Hoosick 164 V Notes and queries, 14, 30, 46, 63, 78, 94, 110, 126, 142, 158, 174, 190, 206, 222, 288, 254, 270, 286, 302, 316, 334, 350, 386, 382, 411 Notices, literary 14, 80, 46, 62, 78, 94, 100, 126, 142, 154, 190, 222, 254, 286, 294, 306, 333, 346 Nuisances, city 100 Brake for hofse cars, 29 Brakes, hemp 380 Brakes, railfoad car 45, 124, 187, 205, 284, 316, 317, 499 Brakes, wagon or carriage 11, 92, 124, 281, 333, 397 Bradeslicers, 156, 173 Brick machines or molds, 46, 109, 204, 387 Flues, construction of 849 Flock-cutting machine, 849 Flour-packer, 896 Fork and spoon, culinary (combined) V Vacuum pan in the world, the largest 245 Vane, a sparkling 211* Varieties, a column of 7, 33, 39, 65, 71, 87, 19, 135, 151, 167, 183, 199, 215, 221, 247, 263, 295, 811, 843, 959, 375, Vegetables, early 148 Violins, 113 Fork, carving 28 Fork, table 817 Fork, carving 28 Fork, table817 Former for bonnet fronts, 76 Former for seamless felt coaps, 831 Forging machine, 230 Foundation for beds, 124 Frame, bonnet 301 Frame, for ladies' dresses 61 Frame, for ladies' dresses 61 Frame, top for a window 230 Frame, top for a window 230 France, tent 172 Freezers, ice-cream 77, 363, 365, 879 Fruit-gatherer, 44 Furnace for plating fron, 157 Furnace, evaporating 108 Furnace for the tombustion of coal oll and similar hydro carbon fluids, 383, 831 Furnaces, 98, 204, 290, 231, 252, 333 Furnaces, sawdust apparatus for 383 Furnaces, for filling barrels, 388 Oil manufacture, coal 3, 183 Oils, linseed 201 Orchards, laying out 164 Break-sincers, 106, 173 Brick machines or molds, 46, 109, 204 337 Bridle bits, 61, 336 Hdge, floating 221 Bridge for canals, automatic draw 331 Bridge for canals, automatic draw 331 Bridge for canals, automatic draw 331 Bridge for canals, 204 Brush of finger nails, 29 Brush for finger nails, 29 Bursh, soaping and scrubbing 355 Buckets, 50 Buckets, 90 Bursen, 92 Bursen, 92 Bursen, 92 Bursen, 92 Bursen, 93 Bursen, 92 Bursen, 94 Bursen, 9 P Paper manufacture, an improvement in 246 Park, the New York Central 194, 377 Patent bill, the 287 Patent control of the 287 Veretables, early 148 Wolins, 113 Washington, interesting from 281 Water purified from lead, 18, 355 Water, the power of 125, 194 Water-works, new plan for tide-mill 374 Water-works, new plan for tide-mill 374 Welding at a single blow, 90 Wheel experiments in Philadelphia, the result of the 237 Wheels, feathering paddle 248 Willow, American basket 152 Wine trade, tricks of the 87 Yellow, a new chrome 10 r arg, ine new rors central 194, 377 Patent bill, the 267 Patent case, an important 362 Patent claims, lists of 11, 27, 43, 60, 76, 32, 108, 124, 139, 156, 172, 187, 203, 219, 263, 351, 267, 284, 299, 315, 331, 347, 363, 379, 389, 409 Patent extension case, Morse's telegraph (argument) 290 Patent extensions, curious parsarph 233 Patent law case, Cincinnati 104 Patent law, journal of 198, 259, 306, 343 Patent law, the new Canadian 39 Patent law, the proposed changes in the 146 Patent law take to law and of 19 Yellow, a new chrome 10 Buttons, 61, 396 C Cabbage-cutter 45 Cabbles, laying telegraph 44 Calendar, counting-house 172 Calipter 45 Cameras, nhotographic 157 Candie-molding machine or apparatus 61 (2), 265, 300, 333 Candes, manufacture of 60, 61 Cane-crushing machines, sugar 284 (2) Cane for physicians 45 Cane, physicians 45 Cane, Juices, clarifying or defecating 28, 194, 173, 333, 364, 379 Canson, toy 316 Cane, priserve 12, 69, 92, 364, 365 (2) Cans, paint 172 Cans, preserve 12, 69, 92, 364, 365 (2) Caoutchouc composition 157 Caoutchouc composition 157 Caoutchouc composition 157 Caoutchouc composition 157 Caoutchouc and 255 Card, reading 172 Car, city railroad 45, 381 Car, for transporting cattle 381 Car, for transporting cattle 381 Car, sping railroad 55, 320, 301 Cars, sping railroad 55, 320, 301 Cars, sping railroad 156 300 Carriage, steam 325 Cars, incluster 123 Cars, incling 45 Cars, city railroad 156 Carriage, steam 325 Cars, incling 32 Cars, starting apperatus, city railroad 156 Cars, city railroad 156 Cars, starting apperatus, city railroad 156 Cars, city railroad 156 Cars, city railroad 156 Carriage, steam 325 Cars, incling 32 Cars, starting apperatus, city railroad 156 Cars, city railroad 156 Cars, city railroad 156 Carriage, steam 325 Carsing apperatus, city railroad 156 Carriage, steam 325 Carsing apperatus, city railroad 156 -C Gage for filling barrels, 398 Gages, steam 77 (2), 92, 187, 188, 845 Gages, water 53, 204 Gage-runner, 141 Gas-burners (see Burners) Gas-burners (see Burners) Gas-burners (see Burners) Gas, bydro-carbon (see Vapor apparatus) Gas, instrument for lighting 299 Gas, manufacture of 204,410 Gases, apparatuses for generating 267, 365 Gase 5, apparatus for naphthalizing 395 PATENT CLAIMS. Patent liable to levy and sale on execu-v tion? is a 313 ATELNT CLATIME. A Acoustic apparatus 141 Adding machines 203, 300 Air pumps (see Pumps) Ash-sifters (see Coal-sifters) Alarm, furglar's 307, 409 Alarm, for drawers 61 Amaigamatora, gold 28, 124, 300, 318 Anchor-tripper 60 Andirons 328 Apple-grinding machine 92 Augers 29, 285, 365, 409 Awls, shoemakers' 324 Ares, manufacture of 157, 368 Axteo ksee (see Boxce) Axles, car or carriage 219, 299, 300 Axles, lubricating 368 **B** tion? is a S13 Patent Office report for 1859, the 137 Patent Office reports, 105 Patent office reports, 105 Patent suit at Baltimore, important trial of a 170 Patentes, prosperity and gratitude of Patentes and substitutes for the Patentes, prosperity and gratitude of 149 Patentes, prosperity and gratitude of 149 Patents, applications for the extension of 3, 50, 83, 106, 114, 153, 169, 187, 224, 231, 336, 353, 372 Patents on the price of manufactured goods, the effect of 144 Patents, recent extensions of 25, 122, 280 Patents, the Senate Committee on 6 Peroration on a wagon brake, 218 Peronality, our 5 Philosophy, egg 387 Philosopher and his steel billiard ball, the California 245 Photographic process, new 41 Photographic process, new 41 Photography, the philosophy of the 183° Photography, the Patent Office, 73 Philosophy, progress of 70 Plantation, visit to a cotton 103 Plow, Fawkes' steam 211 Poitce, the English 314 Postmaster of New York, defalcation of Printing in colors, 97 Proceedings in Congress, interesting 234 Progress, our national 403 Plang, self-acting ship's 218 267, 267 265 Case s, appa ratus for naphthalizing 305 Cas-lighting by electricity, 108 Gas-lighting by electricity, 108 Gas-lighting by electricity, 108 Gate for canal locks, 333 Gate, molasses 60 Gates, opening and closing 11, 178, 188, 333 Gates, opening and closing 11, 178, 188, 333 livatora, cotton 28 (2), 29, 45, 236, 237 299, 396 Cultivators, cotton 26 (2), 29, 49, 230, 237, 299, 393 Cup, shaving 316 Cup, shaving 316 Curying and lenther-dressing machines (see Leather) Curtain fatures 76, 93, 108, 189, 259, 253 (2), 364 Curtain, window 396 Curtain, window 396 Custor horses' feet 379 Cutlery, attaching handles to 11, 187, 186, 268, 410 Gates, noiasee 60 Gates, opening and closing 11, 178, 188, 333 Gates, railroad 125, 221 Gearing, 397 Generators, steam 93, 285 Gins, cotton 12, 28, 44, 61, 172 Girders, iron truss 834 Glass, machine for grinding and polish-ing 381 Gute, manufacture of 173 Godd washer, 13 Governor for steam engines, 889 Grain-binding machines, 863, 295 Grain-binding machines, 863, 295 Grain-binding apparatus, 11 Grateners, 204, 205 (2), 316, 317, 4.9 Grain-greerving apparatus (see Scales) grain-weighing apparatus (see Scales) grain-winnower, 60 Gridirons, 13, 141 Grates, stove 317 Grating for prisons, window 380 Grimationes, dressing 289 Gimms, treating waste 45 Gunpowder, manufacture of 28 Guns, tor 410 Hair, machine for picking curled 379 B Bag-cutters, paper 299, 333, 381 Bag-holder 154 Bags, traveling 301 Balance, compensating spring 333 Balance, hydrostatic 61 Ballot-box, 383 Banda, fastenings for bale 237, 270, 315, 317, 382 Banda for machinery, 363 Bank notes, photographic 140 Barrei, gun 220 Barrei R D D Desks, reading and writing 259, 316 Dirt-loading apparatus, 252 Distliling apparatus 77, 205 Digging machines 28, 93, 180, 203, 847, 349, 364, 395 Docr.fasteners 12, 332, 410 Doorplate, glass 364 Doors, showcase 299 Dovetailing machine 44, 409 Double-scaming machine 44, 409 Doraining and pipe-laying machine 45 Draining and pipe-laying machine 45 Draining 173, 317 Dredge, oyster 156 Dredge, oyster 156 Dredge, oyster 156 Dredge, oyster 156 Dredge, 39, 414, 189 Dumh.holl 380 E Л Cars, running gear for city failfor 300 Carriage seta 284 Carriage, steam 285 Carriages, top-prop for 28 Carpet-beater and cleaner 268, 365 Carpet-beater and cleaner 268, 365 Cart, coal 125 Cart, coal 125 Cart, coal 125 Cart, coal 26 Cart, coal 27 Cart, coal 28 C Quartz-crushing machinery, 169 Quicksilver or mercury, 41 Quicksilver or mercury, 41 **R** Railroad cars, fresh air in 37 Rwilroad collisions, 133 <u>Railroad 7</u> Railroads, Constant, 15-45 Railroads, English 80 Railroads for citles, suspended and su terranean 387 Grillastones, dicessing acc Guma, trenking waste 45 Gunpowder, manufacture of 28 Gun, toy 410 H Hair, machine for picking curled 379 Haiter, 317 Hamme hugs, 352, 410 Hammer, atmospheric 285 Hannmer, trip 268 Harvesters, 20, 109, 139, 140 (20), 157, 173, 219 (2), 221, 236 (3), 269 (5), 284, 307, 316, 353, 354, 346 349, 365, 395, 397 (2) Harvesters, corn and chane 186 (2), 252 Harvesters, 125, 189, 268 Hides, preparing 187 Hinges, 125, 288, 380 Hoest, 72, 188, 251 Hoisting and ventilating apparatuse, 45 Heating and ventilating apparatuse, 11, 93, 253, 300, 317, 346 Hoisting anchines or apparatuses, 11, 93, 253, 300, 317, 346 Hook (ares 353 Hooks, and eyes, 395 Hooks, corn 456 Hook, cares 353 Hooks, and eyes, 395 Hoops for cotton bales, metallic (see Bands) Horse-shoem anchine, 315 Horse-shoem anchine, 315 Horse-shoem anchine, 315 Horse-shoem anchine, 315 Horse-shoem anchine, 353 Horse-shoem anchin Bedeteads, 28 (2), 172 (3), 173, 221, 317, 395, 397 Bedetead, invalid 44, 141, 348 Beehrves, 22, 109, 140, 189, 300, 347 Bellowa, 125, 385 Bell-pull 173 Belting, coutchoue 12, 18, 28 (2), 44, 108, 109, 125, 204, 205, 253 Belting, trapezoidal 399 Belting, trapezoidal 399 Belting machine 109 Belting machines, metal 173, 188, 284 Bending machines, wood 125, 231 (2), 237, 318 Bill-of-fare, 353 Bilankets for printing, 11 Bleaching grain by sulphurous acid, 284 Billowers, 77, 108, 189 B ats, 44 Boats, surf life 188 Е terranean 387 Railroads in the United States, progress of 71 Railroads, magnitude of southern 310 Railroads, the value and usefulness of Case, for exhibiting stereoscopic pictures' 231 Case for exhibiting stereoscopic pictures' 231 Case, match 300 Cases, catch for spectacles 92 Cases, tacth for spectacles 92 Cases, tacth for spectacles 92 Cases, machine for making percussion oartridge 139 Casting for bollers, safety 173 Cask, metallic 301 Casting for bollers, safety 173 Cast, metallic 301 Casting for numbers 269 Casting for numbers 269 Casting for onumbers 269 Casting for doors, hook 384 Catch for doors, hook 384 Cattle, apparatus for breachy 348 Caten for doors, hook 384 Cattle, apparatus for breachy 348 Caten for doors, hook 384 Cattle, apparatus for breachy 348 Caten for doors, hook 384 Cattle, apparatus for breachy 348 Caten for cables 205, 397 Chair for timber-bending machines 204 Chair and cradle (combined) rocking 332 Chairs, rallroad 12, 329 (0, 203, 210, 349 Chairs, rallroad 12, 329 (0, 203, 210, 349 Chairs, relining or rocking 205, 220, 237, 332 E Edge-planes (see Boots and shoes) Egg-beaters, 94, 125, 294, 315 Egg-cup, 139 Emery cloth, substitute for 268 Electrodes, insulator for 348 Elevator, hog 188 Elevator, hog 184 Elevators, hay 284, 410 Elevators, vater (see Water-raisir Vices) 245 Report of the Commissioner of Pater annual 130 Report of the Postmaster-general, 20 Report of the Secretary of the Inter 19 -raising do 19 Report of the Secretary of the Treasury 20 Fingine and car, locomotive (combined) 109 Engine and car, locomotive (combined) 109 Engine, exhaust pipe for steam 109 Engine, hydraulic 189 Engine, paper rag 141 Engines, compressed air 285, 347 Engines, compressed air 285, 347 Engines for street care, steam 28 Engines, not-nir 76, 141 Engines, socialitating steam 77, 189 Engines, steam 44, 92, 188, 251, 268, 334 Engrave, mathematical for rollers, 350 Excapement lever, 13, 410 Evaporating panshie for rollers, 350 Excapement lever, 13, 410 Evaporating panshie for rollers, 350 Excapator, 12, 98 Excavator, 12, 98 Eyelet machines, 27, 285 20 Report of the Secretary of War, 19 Respiration, effect of food upon 106 Retorts, removal of carbon from 104, 320 Rotten-stone, 9 Ruins in the United States, ancient 307 Blocks, pulley 233 Blowers, 77, 108, 139 Bats, 44 Boats, supreding 379, 337 Boiler-places, riveting 77 Boilers, feed-water apparatus for 77, 172, 304, 322, 337, 353, 398, 300 (2), 349, 410 Boilers, feed-water apparatus for 77, 173, 304, 322, 337, 353, 398, 300 (2), 349, 410 Boilers, sediment collector for 349 Boilers, setam 45, 61 (2), 187, 303 (2), 285 (2), 301, 343, 409, 410 Boilt, door 12, 125, 363 Boit for car seats, 333 Boiting chest, 409 Boits, heading 285 Bone-black, apparatus for revivifying 204 Salt, Michigan 374 Salt, anow and dirt 167 Schooling, results of practical 38 Science, agricultural 283, 374 Science, the achievements of 313 Science, the achievements of 315 Ships, rule for measuring 258 Ships, rule for measuring 258 Shipsing, 116-saving agencies for 100 Shipping of the British Empire, 258 Shipping of the British Empire, 258 Shipping of the British Empire, 258 Shipping of the British Empire, 358 Chaira, reclining or rocking 205,220,237, 333 Chaik-holder for billiard tables 366 Chuck, drill 124 Chuck for outting disks of paper 268 Churns 76, 92, 106, 141 (2), 156, 172, 188, 904, 205, 220, 221 (2), 253,270, 284, 285, 332 (3), 333, 579, 381, 397, 410 Ciarp for bounet frames 318 Clamp for making clevis 108 Clamp for making clevis 108 Clamp for bustle hoops 77 Clasp for hitching straps 12 Claw-bar 409 Clocks, calendar 110, 397 Clocks, calendar 110, 397 Clock-winding apparatus, atmospheric 260 Excervators, 15, 25 Eyelet machines, 237, 225 Fabrics, manufacture of piled 257, 380 Fan, maguito 270 Fans, grain 60, 203 Fat, machine for cutting 333 Fat, machine for cutting 333 Fat, matters from residues, obtaining 61, 349 Faucets, 77, 410 Faucet, measuring 204, 251 Feather-renovating apparatus, 380 Feed-water apparates (see Boilers) Felty beaders (see Bending machines) Felty manufacturing sheathing 380 Fence, 156 Fence, making machine, picket 283 Ferrelizers, 18, 13, 109, 118, 381 Ferrelizing machine, 268, 383 Ferule, 379 Fibrous materials, reducing long-stapled 284 Figures, machine, 281 Files, paper and letter 178, 334, 366 Files, sharpening, 124 Files, apper and letter 178, 334, 366 Files, afterpening 124 Files, apper and letter 178, 334, 366 Files, sharpening 124 Files, apper and letter 178, 334, 366 Files, 191, 522, 522, 367, 970 Fire-arms, constructing 308 Hire-arms, nagazine 44 Fire-arms, name and 457 Fire-arms, magazine 44 Fire-arms, magazine 44 Fire-arms, name and 438 Sign 380, 386, 357, 30 Fire-dords (see Andirons) Fire-dords, 410 Fire-dords, 410 Fire-acons, 185, 384, 383 Fiasks, powder 318 Finest, aboomaker's 219, 349 Fioat, abcomaker's 219, 349 F Bolts, hesanus ---Bone-black, apparatus for reviviry..... 204 Bonnets, 316 Rookbinding, 331 Book-ruler, 304 Boot and shoes, etuiting vamps for 14 Boots and shoes, machines for attaching and finishing heels of 109 Boots and shoes, machines for attaching the eiges of the soles of 332 Boots and shoes, machine for skiving counters for 381 Boots and shoes, manufacture of 61 Boots and shoes, soles of 92, 189, 316 Boots and shoes, orshoes and 285 Boots and shoes, orshoes and 285 Boots and shoes, objecuting machines for 140, 173, 304 Boots and shoes, top for 364 Booting suparatus or implements, arto-skin well (see Well-Doring appara; us) Shipping of the United States, 253 Shipping, our 180 Signs of the United States, 253 Shipping, our 180 Signs of the times, 163 Silver from injured plated ware, remov-ing 85 Silver, saving nitrate of 229 Skating, the science of 3 Sport, novel and exciting 249 Stables at Paris, the imperial 102 Starch, manufacture and uses of 151,167, 181 Steam erpansively, working 217 Steam, the age of 345 Steamer "Adriatic," the 123 Steamer, Madride," the 123 Steamer, Madride, " the 123 Steamer, the Jayanese 260 Steamers in the Pacific, English 6 Steamer, the Jayanese 260 Steamers in the Pacific, English 6 Stearne, death of Hon. Charles 277 Steroscopes for amsteurs, 361 Substances, polishing 384 Sugar, 404 Sugar caness cattle feed, Chinese 52 Swindles, alleged Yankee 101 263 Cloth-drying machinery 353 Cloth, alastic 379 Cloth-holder, diah 157 Cloth-holder in needlework 28 Clothes-dryers, frames or racks 12, 45, 157, 248 Clothes-dryers, 926 252 259 Clothes-dryers, frames or racks 12, 44 45, 157, 348 Clothes-wringers 93, 236, 268, 333 Club, polleceman's 173 Coal-breaking machinery 142, 157, 221 Coal-distilling apparatus (see Retorts) Coal-streaking machine 45 Coal, preparing 188, 253 Coal-streak 11, 60, 61, 99, 204 Coating for metallic tubes, galvano plastic 2966 Coaks, operating stop 108, 189, 396 (2) Cocks, avide 333 Coffee-roaster 204 Coals, for 204 Coals, preparing 140 Cocks, 204 Coals, 379 Coin detector 140 Coke, desulphurizing 381 Coller, horse 60 Surposcopes for anisteurs, 361 Substances, pollshing 384 Sugar, 40 L Ice-critter, 109 Implement, pruning 204 Indicator, price 1199 Indicator, railrost time 109 Indicator, station or sitest registering autorator, station or these registering 123 Inkstands, 44, 60, 109, 156 Incoulating apparatus, 410 Instruments, musical 172, 358, 584 Instruments, telegraphic (see Telegraph ing apparatuse) Iron bars, constructing 140 Iron, restoring burnt 817 Irons, solidering 141 Irons, solidering 141 Irons table, 45 Coin accessor 120 Coke, desulphurizing 381 Collar, horse 60 Collars, apparatus for stuffing horse 44 Column, double cylinder fireproof 220 Compass, surveying 156 Composition for artificial stone 305, 221 Composition for artificial stone 305, 221 Composition for cleaning and silverin metals 208 Composition for etching on stone 300 woode n 301

© 1860 SCIENTIFIC AMERICAN, INC.

THE SCIENTIFIC AMERICAN.

J Jacks, 205, 347 Jacks, rairroad 348 Jack, rairroad 348 Jail, iron plate 13 Jewelry 44 Journal-boxes (see Boxes) Kettles ears for 333 He and calender, watch (combined) 6 Key-seats, mitchine for cutting 397 Kin, floor of mait 167 Kinfe-chargeners 189, 268, 316 Knitting machines 141, 204, 318, 348 (2) J Knitting machines 141, 204, 318, 348 (2) L Labels for mail bass 301 Ladders, extension 383, 301 Ladde for bullets 801 Lamp-lighting device 93 Lampe 60, 32 (2), 93, 140, 157, 205, 318, 333, 409, 410 (3) Lamper, vapor (see Vapor apparatus) Lantern. carrier 173 Lanterns 141, 173, 205, 237, 284, 285, 379 Lap-winding machinery 343 Lard-expresser 93 Last-bolder 157 Lasting machines 317 Latches for gates and sliding doors 60, 61, 285 Last-holder 137 Last-holder 137 Lasting machines 317 Lastings for gates and sliding doors 60, 61, 365 Lathes, back-rests for 109 (2) Lathes, operating feed nuts in 140 Lathes, turning 141, 205, 232, 349 Leather, goods, waterproof 173 leasther goods, waterproof 173 leasther, machines for stretching 348 Leaster, suit 300 Leres, strift 317 Level, surveyor's 60 Life-preserver 125 Lighting rode, insulating and support-ing 300 Light, vault 11 Lining fro boom jaws 597 Liquid for fluid gas-meters 397 Lock at 181 Lock at 181 Lock at 181 Lock at 44, 188, 172, 369, 382, 365, 410 Locks, carpet hag 34, 515 Locks, darpet bag 34, 515 Locks, darpet bag 34, 515 Locks, at 04, 172, 269, 382, 366, 410 Locks, gas, machine, 334, 844 Lubricathing compoundis 35, 220 **M** Magneto-electric machine 27 Manger 263 Mangie 264 Marbie, artificial 110 Marbie-carving machines (see Stone-sawing and dressing machines) Mast-carver 13 Mat, table -93 Matiress, ventilating spring 287 Measure, beer 61 Measure, beer 61 Measure apparatus for liquids 396, 410 Mestal-butters or choppers 61, 178, 881, 864 Metal-butters or choppers 61, 178, 881, 864 Metal-butters of chorpers 61, 178, 881, 864 Metal-butters for forming cornices of wheet 419 Metals, coloring 108 M Metal, machine for forming corni sheet 449 Metals, coloring 108 Metals, embossing designs on 205 Metals, rolling corrugated 29 Metallurgic operations 253 Metallurgic operations 253 Metallurgic operations 253 Metallurgic operations 253 Metalia, emiossing designs on 205 Metalia, rolling corrugated 29 Metaling coperations 253 Metaling coperations 253 Metrors, gas 231, 359 Mill, collecting toll from grist 221 Mill, annut 41 Mills, statching grinding surfaces to quartz 253 Mills, grinding 46, 62, 189, 141, 157 (3), 221, 233, 355, 403, 410 Mills, angar (see Cane-crushing ma-chines) Millstes for 364 Mills, augar (see Cane-crushing ma-chines) Millsteen, dressing 31, 353, 355, 403 Millstones, cementing 316 Millstones, dressing 30, 393, 535, 395 Millstones, dressing 30, 393, 535, 396 Millstones, dressing 30, 393, 535, 396 Millstones, dressing 30, 393, 535, 396 Millstones, dressing 31, 393 Moldbard machine for plows 330 Molds for casting, blackwashing 304, 396 Molds for larg 537 Mold for larg castings, 348 Molding for hanging pictures 333 Molding for large castings, 348 Molding for large castings, 349 Molding for large castings, 349 Molding for large 301 Mop and scrubber (combin d) 188 Mortiaing machines for cutaing 61, 183, 300, 330 Motion, machines for changing 45, 125, 173, 253, 655 Moor, hydraulie 349 Movement, mechanical 549 Movem

Notes, manufacture of bank 269 Nozzles, hose-pipe 109 Nut-crackers 92, 349 Nut-crackers 12, 349 O Odom eter 231 Oil, a pparatus for distilling coal 173, 222, 267, 360, 347, 363, 379 (3) Oil, cotton seed 77 Oil, siccative 38 Ordnance, breech-loading 380 Ore-washer 204 Ore-heating apparatus 301 Orthography, apparatus for teaching 156 Overn, 818 Overshoes (see Boots and shoes) Ox-shoe 338 Ox-yokc fastening 364 **P** ٥ P Padlock 284 Pad, harnees 300 Pad, medicated45 Paint-mixing machines 349, 396 Paper-cruting machine 13 Paper-feeding apparatus 60 Paper for bookbinders, mode of folding 141 Paper puln, meners the start for Presses, printing 18, 60, 76, 77, 109, 156, 300 Presses, tobacco 226, 294, 865 Projectiles for fire-arms 92, 140, 157, 316 Propellers, applying steam to 353 Prussian blue, manufacture of 252, 409 Prulley, ciring 396 Pulley, facing machine 61 Pulley for gates 331 Pulley for steam engines, air 334 Pump 45, 125, 140, 173, 221, 224, 285, 300 (2), 317, 331, 335, 365 (2), 366, 397 (2), 409, 410 Pumps, steam 203, 238 Punches 33, 268 Quartz-crushers (see Pulverizers) Ruaruz-crushers (see Pulverizers) Rack for cigars, hat 301 Rack for cigars, hat 301 Rack for milk pans 45 Racks, pen 45, 172 Radiator, hent 335, 410 Rafts, life-preserving 76, 531 Rails and wheels, testing the wear o railroad 284 Rails for railroads 13, 304, 300, 316 Rakers, horse hay 22, 103, 183, 189, 267, 300 S05 Ranges. (see Store Sm Rakes, horse hay 28, 103, 188, 189, 893 Ranges, (see Stoves, cooking) Reatan machine 380 Reaping and mowing machin bined) 109, 134, 230, 236, 348 Reed, musical 316 Reed, fishing 173 Reed, eilk or thread 340 Refrectors, night lift 259, 284 Refrigerators, 48, 157, 251 Register, hot-air 204 Register, portable 39 Register, rolread ear 28, 237 Register, rolread ear 28, 237 Regulator, gate 287, 410 Regulator, gate 287, 410 Regulator, steam and fire 189 Regins, bridle 305

Reservoir for pens, ink 884 Resin, manufacture of 398, 287 Retorts, coal 46, 220 Retorts, gas 140, 204, 220, 865, 531 Road-actraper 45 Roller for sugar mills, crushing 370 Roller for working caouchouc and allied gums, 141 Roofing, board 270 Roofing, board 270 Roofing, board 270 Roofing, board 270 Rofors, laying slate 268 Rope-making machines 77, 92 Rubber acods, finishing felt 45, 865 Rubber, restoring waste vulcanized 369 Rudders 108, 140 Rudders 108, 140 Ruffe 334 Rig for r fing fore-and-aft sails 60, 77, 80 Rivet and bolt machine 157 380 Rivet and bolt machine 157 Rule for pointers, perforating 316 Ruling machine 46 8 Saddies 236, 252, 259 Safes 230, 300, 379 Safe, match 44, 77 Safe, match 44, 77 Sail bonnets 73 Sail cringles 187 Sail cringles 187 Sails, couring reef points of 896 Saliss of fore-and-aft vessels, main 364 Salis, securing reef points of 896 Salis, manufacture of common 890 Sat, manufacture of common 990 Sat, sec Filing devices) Saw There see Filing devices Saw There reseing 126 Saw blades, device for allowing for con-traction or expansion of 157 Saw handles, fastening 173, 183 Saw logs, rossing 126 Saw mills or sawing machines 29, 60,109, 110, 125, 300 Saw-set 347 Saws, construction of 220, 235, 268, 380, 386 Saddles 236, 252, 269 305 306 307 Saws, hanging reciprocating 76, 333 Scabbards, bayonet 332, 348 Scabbards, bayonet 332, 348 Scabbards, Bayonet 332, 348 Scabbards, Bayonet 332, 349, 348, 396 Scales, platform 12 (2) Scissor 34, 453, 363 Scissor 34, 353, 353 Scissor 34, 35 Sorrew and nut, anti-friction (combined) 897 Screw-cutting machine 140 Screw, wood 12 Screws, tobacco (see Presses, tobacco) Screens, coal (see Coal-sifters) Screens, coal (see Coal-sifters) Screens, window 205 Seat and cane (combined) 43 Seed-sowers or seeding machines 27, 29 (2), 45, 60, 141, 172, 173, 188 (2),235 287 (2), 353, 263 (3), 267, 270, 299, 331, 333, 363 (2), 364, 354, 396 Scparators, gold 61, 124 South and the set of th 237 (2), 253, 253 (3), 257, 27(9, 275, 504, 333, 335 (3), 364, 380, 336 Separators, gold 61, 124 Jonantors, gold 61, 124 Source machines 12, 18 (3), 27, 28, 20 (2) 301, 315, 409 Sewing machines 12, 18 (3), 27, 28, 29, 45, 62, 93, 125 (3), 140, 141, 156 (2), 157, 172, 169 (2), 220, 221 (2), 322, 253, 270, 381, 397 (3), 409 Sewing-stand, embroidery 315 Sextant 284 Shackle for wagon shafts 317 Shackle, second anchor 44 Shade fixture 76 Shaft, counter 385 Shavings, machine for cutting 61 Shavings, fasting 77 Ships, construction of 172, 173 Shired gods 44 Shoce-wiper 397 Shoes and gaiters 19 Shoelate 333 Shovel 349 Shovel and tongs (combined) 548 Shutter, fasteners and operators 108,183, 204, 220 Shiles apparation of soluble 351 (2) Shiles 33 Shovel 349 Shutter, metallic 125, 348 Sincal apparation 50 Sillesters, preparation of soluble 351 (2) Sillesters, metallic 126, 348 Sincal apparation 50 Sillesters, metallic 126, 548 Sillesters, preparation of soluble 351 (2) Sinkas, fitting 220 Sinkates and skate fastenings 13 (2), 61, 92, 104, 143, 143, 145, 156, 157, 301, Sinks, fitting 220 Siphon 253 Skates and skate fastenings 13 (3), 61, 92, 109, 125, 140, 141, 142, 166, 157, 301, 830 (3) Skimmers, sugar juice 157 Skirts, skeleton 13, 77, 596 Slate, artificial 253 Slate, school 93 Slate, school 93 Slat, po table 141 Sliver machine 379 Sluices for mill races, floating 333 Smoke, apparatus for the combustion of 350 Smut machine 317 ut machine 317 Smut machine 317 Snow or ice, treatment of 349 Sopp, manufacture of 45, 77, 305, 223 Socket, cityar-heading 93 Soles and sole-cutting machines (Boots and sole-cutting machines (Boots and shoes) Spark-extinguisher 288 Spectacles 188 Spinal curvature, apparatus for reliev 29 Spectacles 188 Spinal curvature, apparatus for relieving SP Spindles, mill 108, 188 Spinalies, mill 108, 188 Spinning machinery 204 Spring, helical 94 Surings, caria, 92, 159,221, 534, 397, 410 Springs, machine for covering 204 Springs, machine for covering 204 Springs, machine for covering 204 Springs, tempering steel 397 Spur, heel 109 Stamp, post-office 142 Starving machinery 343 Starve machines 12, 60, 141, 236, 157, 251, 410 (2) Steam, apparatus for feworking waste Stam, apparatus for superheating 46, St am, apparatus for superheating 46, St am, apparatuses for superheating 46, 109

Steel, manufacture of 46, 110, 252 Steering apparatuee 44, 157, 172, 270 Stereoscopic apparatuees or instruments 13, 93 Stitches (sewing) 92, 286, 300 Stock, neck 410 Stock apparature and crushing machines 284, 201 Stone-sawing and dressing machines 61, 980 Stone-sawing and dressing machines 61, 369 Stool, camp 365 Stop-cocks (see Cocks) Stove, pas 223 Stoves 12, 29, 60, 93, 139, 205, 301, 333, 380, 381 Stoves and ranges.cooking 92, 124, 156(2) 189, 264, 219, 225, 216, 517, 409 Straw-oni, rs 27, 24, 24, 45, 76, 169, 141, 205, 252, 255, 316 Strap for securing th lis 125 Straps for securing the lis 125 Straps 10 doors, weather 320 Stuffing box for revolving rolls, steam 409 Stump extractors 12, 183, 284, 285 Stuffing box for revolving rolls, steam stump extractors 12, 188, 284, 285 Sugar-cutting or crushing apparatuses, loaf 140, 295, 383 Sugar-holder and distributor 252 Sugar-loader and distributor 252 Sugar-loader and distributor 252 Sugar-holder and oxyds of copper 29 Sulphures, treating (see Cane) Sulphures, treating metalliferous 28 Sulphures, treating metalliferous 28 Supporters, shirt 11, 12 Supporters, shirt 11, 12 Supporters, shirt 11, 12 Supporters, shift 14, 97, 124, 288, 285, 380 Suffaces for grinding or abrading, use of Franklinite pig metal in making 317 Switches, railroad 44, 93, 109, 125, 205 Syringes 222, 333 Table, secretary 140 Tanning processes or apparatuses 61, 108, 126, 126, 126, 220, 239 Tanning surverving 20, 237, 269 (2), 299 Tapper Supporters, 290, 259 Tapper Supporters, 290, 259 Tapper Supporters, 290, 259 Tapper Supporters, 290, 259 Supporters, 290, 259 Supporters, 290 Supporters, Table, secretary 140 Tanning processes or apparatuses 61, 108, 125, 140, 157, 220,237, 269 (2), 299 Tape, measuring 317 Tap, screw 12 Test, window curtain 221 Teetth, fastening artificial 261 Telegraphing apparatuses, electric 29, 109, 205, 548, 350 Telegraph, magnetic printing 257 Temple 301 Thermoster, air and mercurial 108 Theread and yarn, manufacture of 284 Thread-appoing machine 109 Trickets, printing railroad 219 Ties for ootion bales, iron (see Bands) Tile mechines, drain 61, 237, 315 Tiller, ship 44 Time-table for railroads 140 Tin-ware machine 77 Tobacco, preparations of 28 Tombstone, 501 Tool, coopers' 385 Tool for cutting and pulling thread 157 Tool for cutting and stretching carpets 499 Tool for onening the necks and orifices of glass bothes 178 Tool for cutting round tenons 63 Tool for complex barels 535 1001 for laying and stretching carpets 409 Tool for mitering printers' rule 379 Tool for opening barrels 353 Tooles, mortising 60, 268 Topical applications, apparatus for medi. Commests attaching wards to 564 265 a option applications, apparatus for medi-cal 44 Topmasta, attaching yards to 364, 365 Torches 385, 409 Trap, air 173 Trap, for water-closet 326 Trap, water 12 Traps, water 12 Traps, rat 12, 33, 125 Traps, rat and 32, 126, 254 Traps, failing 343 Troughs, machines for making cave 287, 364 Π Utensil, cooking 140 Valves for hydraulic mining 46 Valves for liquids, ventilating 157 Valves for pumpe 284 Valves, stop 368 Valves, and valve-gearing for steam engines 11, 44, 98, 109, 141, 173, 188 (2), 189, 204 (2), 253, 253, 267, 365, 316, 317 (2), 253, 247, 396, 397, 410 Valves for hydrants, 544 Valves for mater-closets 44, 220 Vapor apparatus, hydro-carbon 12, 43, 44, 521, 105, 255, 245, 456, 531, 347, 344, 251, 252, 255, 245, 456, 531, 347, 346, 251, 252, 255, 245, 456, 531, 347, 346, 251, 252, 253, 254, 256, 353, 360, 400 Vapor apparatus, medical 44 Varnishes 220, 259 Venciele-cutters 45 (2), 365 (2) Vehicle, locomotive traction 11 Vehicles, attaching thills or whiffletrees to 77, 53 (2), 125, 158, 221 (3), 258, 289 Ventilator for sinks 60 Ventilator for sinks 60 Ventilator for sinks 60 Ventilator, 108, 168, 169 Ventilator, 108, 168, 169 Ventilator, 108, 168, 169 Ventilator, 108, 160 Ventilator, hat 258, 600 Vescele see Shipe) Vise, engravers 157 Vise, bench 259, 364 V

Washboards 288 (3), 397 Washbords 288 (3), 397 Washbr 12 Washing machines 28, 46, 61, 109, 124, 107, 172, 188, 189, 230, 221, 257, 268, 269 (3), 271, 286, 189, 250, 251, 265, 269 (3), 271, 286, 189, 253, 248, 265, (3), wagon, dumping 333 Wagon, stone-loading 11 Wagons, top for 13 Walks, apparatus for building concrete 253, 259, 316 Ware, porcus 39 Warring apparatus for building concrete wate, porcus 39 Water-back for ranges 317 Water-expelling apparatus (ship) 140 Water-expelling 40 (ship) 280 Weel, lock 251 Weight, apparatus for moving heavy 125, 267, 368, 381, 363 Wheel, spinning 125 Wheel, spinning 12 ers) Y Yarn, manufacture of 109, 333, 333 Zinc, apparatus for manufacturing oxyd of 140 Of 140 EXTENSIONS. Boiler, steam 29 Comb-dressing machinery 13 Curry-comb 266 Dredging machine 398 Hat-body machinery 94 Kettles, tea 206 Lock, door 254 Mattress 46 Pran, sugar 366 Pressea, checking the momentum of printing 254 Register for stoves 270 Sawmill 254 Screw machinery for massferturing Wood 361 Stove, cooking 411 Telegraph, electro-magnetic 286 RE-185UES. Alarm for boiler 328 Alarma, burglar's 199, 396 EXTENSIONS. RE-155 UES. Alarm for boiler 338 Alarms, burglar's 190, 396 Bags, machines for contracting the cir-cumference of wrought from 34 (2) Bonnet, pessing machine 237 Bed bottons 77, 206 Belle barging 218 Bed botkons 77, 206 Bells, hanging 318 Carriage for sugar molds 381 Caster, table 29 Casting boxes for wheel hubs 318 Chain machine 206 Chair, railroad 190 Cocks, stop 13 Commonition for preventing incr Coffins 189 Composition for preventing incrustation of steam boilers 350 Corn-shusker 350 Corn-shuller 411 Coupling for cars, pole 188 Curtain fixtures 368 Function g paus or apparatus 18, 29 Excavator, manure 258 Finewood, machine for Pingines, steam not (v)
Persporting peaks or apparatus 13, 29
Evaporating peaks or apparatus 13, 29
Evaporating peaks or apparatus 13, 29
Evavest 188
Frame, honnet 350
Frame for ladies' dresses 126
Frog for railroads 158
Furnace, air-heating 237
Furnace, air-heating 237
Grass-cutting machines 398 (3)
Hair-brush handles, machine tor finishing 77
Harvester 46 (9), 228, 318 (2), 366, 398 (2)
Hata, ventilation of 205
Heating or cooking apparatus, gas 281; Horse-power 143
Hose piec, conting for 398
Kattlea, grinding the inner surfaces of 818
Knitting machines 189 (3), 206, 360
Lesther goods, waterproof 550
Life-preserver 136
Moldings, machine for enameling 254
Moldings, machine for enameling 254
Must machines 174
Pavement, cellular iron 318
Piles for wharves, staying 190
Planing machine 174
Realing and moving machines (commation 196)
Reating machine 174
Realing and moving machines (commation 196)
Reating and moving machines (commation 196)
Reating machine 154
Pavement, cellular iron 318
Piles for wharves, staying 190
Planing machine 174
Reening and moving machines (commation 195 (4), 396 (3)
Reflector, night-light 411
Regulator, gas 232
Roofs, machine for esaming sheet metal 94
Steerong apparatus 411
Steerong apparatus 411
Steerong apparatus 411 Regulator, gas 222 Roofs, machine for seaming sheet metal Steering apparatus 411 Stereoscopic pictures, apparatus for ex-hibiting 110 Stitch 174 ranges, cooking 29, 518 Stores, coal 270, 384 Straw-cutter 263 Sugar-cutting machine, loaf 318 Switches on railroads, dispensing with 254 Timeksepers, regulator for 126 Valves and valve gearing for steam engines 125, 130 Washing machine 77 Water.closet 411