
April 1981 \$2.95

THE MAGAZINE FOR RADIO AMATEURS



Ham Radio Goes Downhill!

remo does adal THE WORLD'S FIRST **440 MHz SYNTHESIZED** HAND HELD RADIO

Tempo was the first with a synthesized hand held for amateur use, first with a 220 MHz synthesized hand held, first with a 5 watt output synthesized hand held...and once again first in the 440 MHz range with the S-4, a fully synthesized hand held radio. Not only does Tempo offer the broadest line of synthesized hand helds, but its standards of reliability are unsurpassed ... reliability proven through millions of hours of operation. No other hand held has been so

thoroughly field tested, is so simple to operate or offers so much value. The Tempo S-4 offers the opportunity to get on 440 MHz from where ever you may be. With the addition of a touch tone pad and matching power amplifier its versatility is also unsurpassed.

The S-4...\$349.00

With 12 button touch tone pad...\$399.00 With 16 button touch tone pad...\$419.00 S-40 matching 40 watt output 13.8 VDC power amplifier...\$149.00



Tempo S-I

The first and most thoroughly field tested hand held synthesized radio available today. Many thousands are now in use and the letters of praise still pour in. The S-1 is the most simple radio to operate and is built to provide years of dependable service. Despite its light weight and small size it is built to withstand rough handling and hard use. Its heavy duty battery pack allows more operating time between charges and its new lower price makes it even more affordable.

Specifications:

Frequency Coverage: 440 to 449.995 MHz Channel Spacing: 25 KHz minimum Power Requirements: 9.8 VDC Current Drain: 17 ma-standby 400 ma-transmit (1 amp high power)

Tempo S-



Tempo S-5



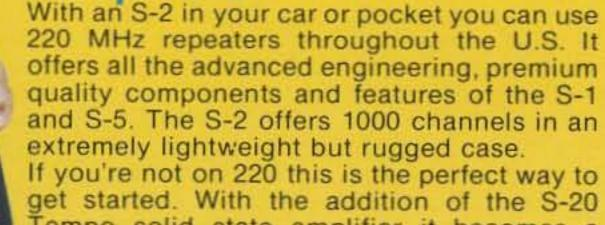
Offers the same field proven reliability, features and specifications as the S-1 except that the S-5 provides a big 5 watt output (or 1 watt low power operation). They both have external microphone capability and can be operated with matching solid state power amplifiers (30 watt or 80 watt output). Allows your hand held to double as a powerful mobile or base radio.

S-30...\$89.00*

S-80...\$149.00*

*For use with S-1 and S-5

Tempo S-2



Tempo solid state amplifier it becomes a powerful mobile or base station. If you have a

220 MHz station, the S-2 will add tremendous versatility. Price...\$349.00 (With touch tone pad installed...\$399.00) S-20...\$89.00

Please note, as of Dec. 1, 1980 we will occupy our new world headquarters building with a new Los Angeles address and phone number.

Antenna Impedance: 50 ohms

Sensitivity: Better than .5 microvolts nominal for 20 db Supplied Accessories: Rubber flex antenna 450 ma ni-cad battery pack, charger and earphone RF output Power: Nominal 3 watts high or 1 watt low power Repeater Offset: ±5 MHz

Optional Accessories for all models

12 button touch tone pad (not installed): \$39 • 16 button touch tone pad (not installed): \$48 . Tone burst generator: \$29.95 CTCSS sub-audible tone control: \$29.95
 Leather holster: \$20 • Cigarette lighter plug mobile charging unit: \$6

TEMPO VHF & UHF SOLID STATE POWER AMPLIFIERS

Boost your signal. . . give it the range and clarity of a high powered base station. VHF (135 to 175 MHz)

Drive Power	Output	Model No.	Price	
2W	130W	130A02	\$209	
10W	130W	130A10	\$189	
30W	130W	130A30	\$199	
2W	80W	80A02	\$169	
10W	80W	80A10	\$149	
30W	80W	80A30	\$159	
2W	50W	50A02	\$129	
2W	30W	30A02	\$ 89	

UHF (400 to 512 MHz) models, lower power and FCC type accepted models also available.



2050 S. Bundy Dr., Los Angeles, CA 90025 931 N. Euclid, Anaheim, CA 92801 Butler, Missouri 64730

(213) 820-1234 (714) 772-9200 (816) 679-3127

TOLL FREE ORDER NUMBER: (800) 421-6631 For all states except California. Calif. residents please call collect on our regular numbers. Prices subject to change without notice.

BEST PRICES, DELIVERIES FIVE STORE BUYING POWER!

SERVING HAMS BETTER. North...south...east...west.

Bob Ferrero,W6RJ/K6AHV, Jim Rafferty, N6RJ other well known hams give you courteous. personalized service.



CALIF. CUSTOMERS PLEASE CALL OR VISIT LISTED STORES



SHIPPING REGULARLY TO COUNTRIES ON ALL CONTINENTS



RADIO

ANAHEIM. CA 92801 2620 W. La Palma, (714) 761-3033 (213) 860-2040 1 mile east Knotts Berry Farm.

BURLINGAME, CA 94010 999 Howard Ave., (415) 342-5757 5 miles south on 101 from S.F. Airport.

OAKLAND, CA 94609 2811 Telegraph Ave., (415) 451-5757 Hwy 24 Downtown. Left 27th off-ramp.

SAN DIEGO, CA 92123 5375 Kearny Villa Road (714) 560-4900 Hwy 163 & Clairemont Mesa Blvd.

VAN NUYS, CA 91401 6265 Sepulveda Blvd., (213) 988-2212 -San Diego Fwy at Victory Blvd.

OVER-THE-COUNTER Mon. thru Sat. 10AM to 5:30PM

AEA+ALLIANCE+ALPHA+AMECO+AMPHENOL+ARRL+ASTRON +AVANTI+BENCHER+BERK-TEK+BIRD+B&W+CALLBOOK+CDE +COLLINS+CURTIS+CUSHCRAFT+DAIWA+DATONG+DENTRON +DRAKE+DX ENGINEERING+EIMAC+HUSTLER+HY-GAIN+ICOM +J W.MILLER+KENWOOD+KLM+LARSEN+LUNAR+METZ+MFJ +MICRO-LOG + MINI-PRODUCTS + MIRAGE+MOSLEY + NYE +PALOMAR+ROBOT+ROHN+SHURE+SWAN + TEMPO +TELEX +TELREX+TEN-TEC+TRISTAO +YAESU and many more! Freq. range: 144-148MHz • RF out:160W nom. (10W in). • RF power in: 5-15W • DC operating pwr: 13.6VDC @ 20-25A • Intermittent duty cycle • Built-in receiver pre-amp. Automatic internal or external relay keying.

REG. 279.95 \$249.95

FREE SHIPMENT (UPS Brown)

SIGNA//DNE CX-11A



- Dual VF0's. Transmit and receive on either.
- 150W out. Solid state no-tune final.
 All amatour bands
- All amateur bands.
 All amateur bands.
 1.8-30MHz plus new
 future bands.

Unequalled selectivity. 3 cascaded xtl filters • 6 digit LED freq. readout • Built-in power supply • Full breakin CW (vacuum relays) • 161/4"W, 71/2"H, 14"D, 40 lbs.

FREE SHIPMENT (our choice CONTINENTAL) on Signal/One and Alpha items.

KENWOOD CALL FOR YOUR SPECIAL PRICES ON ALL OF THESE OUTSTANDING ITEMS

(and other well known Kenwood ham products)



Prices, specs subject to change without notice



amp/spkr boosts audio more than 2W. Also current limited charger for TR-2400, 12VDC @ 4A. Socket for ext PTT mic.

watts drive. Built -in

FREE SHIPMENT (UPS Brown)









TS-130-S

FREE SHIPMENT (UPS Brown)

Calif. residents please add sales tax.

TR-2400

73 Magazine • April, 1981 3

INFO

Manuscripts

Contributions in the form of manuscripts with drawings and/or photographs are welcome and will be considered for possible publication. We can assume no responsibility for loss or damage to any material. Please enclose a stamped, self-addressed envelope with each submission. Payment for the use of any unsolicited material will be made upon acceptance. All contributions should be directed to the 73 editorial offices. "How to Write for 73" guidelines are available upon request.

Editorial Offices:

Pine Street Peterborough NH 03458 Phone: 603-924-3873, 924-3874

Advertising Offices:

Elm Street Peterborough NH 03458 Phone: 603-924-7138

Circulation Offices:

Elm Street Peterborough NH 03458 Phone: 603-924-7296

Subscription Rates

In the United States and Possessions: One Year (12 issues) \$25.00 Two Years (24 issues) \$38.00

1750 Meter XMTR



\$145.00

NEW!

This 160-190 KHz transmitter kit is easy to build. The power supply and exciter portions are factory wired and tested, the Litz wire coils are wound and complete instructions are supplied so you can build it in one evening. The main unit with control panel (shown above) installs at your operating position. The active antenna matching network mounts at the base of your vertical antenna. A 50' antenna is permitted. Shorter antennas can be used. Transmitter operates from 115-v AC. One watt input crystal controlled (crystal supplied). No license needed. Meets all FCC requirements. Not for use in Canada.

Enter the fascinating world of low frequency radio. Order your transmitter today! Free brochure on request.

Complete your 1750 meter station with:



VLF CONVERTER \$79.95

Three Years (36 issues) \$53.00

Elsewhere:

Canada-\$27.00/1 year only, U.S. funds. Foreign surface mail-\$35.00/1 year only, U.S. funds. Foreign air mail-\$62.00/1 year only, U.S. funds.

To subscribe, renew or change an address:

Write to 73 Magazine, Subscription Department, PO Box 931, Farmingdale NY 11737. For renewals and changes of address, include the address label from your most recent issue of 73. For gift subscriptions, include your name and address as well as those of gift recipients. Postmaster: Send form #3579 to 73 Magazine, Subscription Services, P.O. Box 931, Farmingdale, NY 11737.

Subscription problem or question:

Write to 73 Magazine, Subscription Department, PO Box 931, Farmingdale NY 11737. Please include an address label.

73 Magazine (ISSN 0098-9010) is published monthly by 73, Inc., 80 Pine Street, Peterborough NH 03458. Second class postage paid at Peterborough NH 03458 and at additional mailing offices. Copyright (c) 1981 by 73, Inc. All rights reserved. No part of this publication may be reprinted or otherwise reproduced without written permission from the publisher. Microfilm Edition—University Microfilm, Ann Arbor MI 48106. Converts the band 10-500 KHz to 3510-4000 KHz so you can hear it on

your short wave receiver. Stable crystal control. Sensitive IC mixer and RF stage. Covers the 1750 meter band, navigation radiobeacons, ship-to-shore, European low frequency broadcast band. Free brochure on request.



LOOP ANTENNA Amplifier . . . \$77.50 Plug-in Loops \$59.50

A low noise receiving antenna. Connects to your receiver or VLF converter. Plug-in loops cover 10 KHz to 15 MHz (VLF plug-in covers 150-550 KHz). Rotates 360°, tilts ±90° to null out interference. Manmade noise limits low frequency reception. The loop antenna helps! Free brochure on request.



Order today direct or from your favorite dealer. To order direct include \$3 shipping/handling. Add sales tax in Calif. Order today!

Palomar Engineers

Box 455, Escondido, CA. 92025 • Phone: [714] 747-3343

The History of Ham Radio	
-part XIIIW9CI	46
Build a Frequency	
Counter — That TALKS!	
-state-of-the-art for blind hams	
WAØOHO	52



Apples: Five Bits or Eight	
-Tired of "Space Invaders"? Then turn your Apple II on to	
RTTY!WB6MEP	66
Rotator Rescue Mission	
- prevents sudden stopsK4GOK	74
The Racer's Edge	
-it was ham communications at	
Derby days in AkronWD8JOI	84
Perfect Parabolas	
-use some solar technology on your	
next dish antennaW4UFT	90
Help for the HW-2036	
-hum mods for Heath-equipped hams	
	96



Derby Days-84

In the Stack

— R/Cers, don't be grounded by control channel congestion! Put your ship on six!WB3BQO	56
All the News that Fits	
-make your club newspaper a	
winner!N9YL	60
My Infernal Tower	
-tales of a flying fiascoKC7M	64

The Honeymoon is Over	
-hints and kinks for ham husbands 	98
CB to 10	
-part XXX:	
the Midland 13-866Grant	104
The Nicad Conditioner	
-help your nicads lose their memories	
W2KPE	106

Never Say Die – 6, Awards – 12, Contests – 14, FCC – 17, Corrections – 17, Leaky Lines – 18, RTTY Loop – 20, Letters – 24, Review – 26, Fun! – 34, New Products – 38, OSCAR Orbits – 42, Looking West – 45, Ham Help – 112, 116, 117, 119, 121, Social Events – 114, Dealer Directory – 146, Propagation – 146

Cover: Photo by Henry Ruminski WD8JOI, Cuyahoga Falls OH.

73 Magazine • April, 1981 5

W2NSD/1 NEVER SAY DIE editorial by Wayne Green

DOING SOMETHING ABOUT IT

There is one basic reason why the ham market has been soft during the last year and it has little to do with the job market, stagflation, or the recession. The main reason why hams have not been buying very much ham gear lately is that there have been far fewer new hams...and this means fewer enthusiastic newcomers looking for fun.

If amateur radio was growing at the rate of 11% as it did before the proposal of "Incentive Licensing," we would be welcoming about 75,000 new Novices a year. That would represent the 11% growth plus those needed to make up for the dropouts and silent keys. That represents a buying market of over \$100M. Even when you spread that amount around among about 200 ham stores, that represents another half million dollars in sales for each store. Tufts Electronics has moved things around in their store and set up a classroom for teaching the Novice course. It has been so successful that they are now planning for General and Advanced courses as well. They have been charging \$35 for the course, which runs for ten weeks, one night a week. Judging from the interest shown in the courses, Tufts is now estimating that they will be able to license about 50 new hams a month.

The money for the courses goes for some of the instruction materials, some for the instructor, and the rest for advertising and overhead. Clubs running Novice courses have found that the more a student has invested in a course, the more likely he is to complete it. That makes sense, when you think about it, but the anti-profit nuisance who turns up now and then wanting the classes to be free louses it up for everyone. Perhaps you can talk this over with your local ham supplier and get him to set up Novice courses. Remind him that each Novice historically buys about \$1,500 in ham gear and books, so it is well worth his while to see that we have as many newcomers as possible. We should also do all we can to get our clubs to have Novice classes

and try to empty out the high schools for prospects. Remember that about 80% of these teenage Novices will decide to make electronics their career ...and they just might be the answer to the loss of technology to Japan.


One more reminder: The 73 series of code tapes is the world's fastest way to learn the code...and the 73 theory course is the best one on the market because it stresses learning the theory rather than memorizing questions and answers. These are ideal teaching adjuncts to any Novice class. else maintaining speed until a car is detected ahead, at which time the radar would disable the cruise control automatically.

Speaking of radar, the car magazines all seem to be of the opinion that Reagan will be backing an end to the 55-mph speed limit, putting the responsibility for speed control back on the states. Many of the western states are not at all enthusiastic about the limit.

There seems to be convincing proof that our government agencies have been covering up the facts about the speed limit and have been supplying us with highly distorted reports on the supposed benefits. Rather than either saving lives or oil, the speed limit may have both increased traffic fatalities and saved hardly any oil. The major benefit has been to the makers and dealers selling radar units to the police...and detectors to the public. Cozy arrangement.

The other major benefactors of the speed limit have been the CB industry and the communities which have gotten the take from the speeding tickets...billions of dollars.

Some psychologists have pointed out that one of the results of making virtually everyone a criminal is to alienate the public from the police and thus encourage crime...and reduce the cooperation needed.



RADAR CRUISE CONTROL

One of the benefits of the recent interest in police radar and its detection has been a good deal of research on the use of radar for cars. RCA, in particular, has been working on the problems and has come up with a system which would enable a car to automatically follow the car ahead, keeping pace with it. This is a small radar unit which is connected to the cruise control of a car, either allowing the following of the car ahead or

Perhaps the bright spot of all this will be the developments we can see coming as a result of the radar research.

SAROC

Having been unable to locate anyone who attended, I'm going by reports from third parties: UGH.

Not only were there fewer than 1,000 in attendance, what few there were apparently were

TECH WIZARDS

We seem to be getting more and more technical questions whose answers require more and more of our time which we seem to have less and less of. We would like to revive the Technical Aid Group concept which appeared here 10 years ago.

Please, you wizards out there who *want* to help (without compensation), send us your qualifications (experience, degrees, area of expertise, if any, etc.) and complete address. Then when readers have questions they can talk to an expert.

Don't take this lightly—some questions are difficult and will require some digging. But if you can help, you might save someone a lot of grief.

Write to Editorial Offices, 73 Magazine, Pine Street, Peterborough NH 03458, attention: Tech Wizards.

TRAVELING HAMS

We believe that there are many interesting stories related to ham radio across this wide world that are begging to be told. When you do travel, keep that in mind. You may be the only outsider who is a ham to visit a hidden valley somewhere. Neither 73 nor any other amateur radio publication has the staff to do this adequately; we are depending on you.

When you have a trip coming up, let us know. We may have heard about something along your route that may be of interest to us all. You might even make a few dollars to put toward your next trip. So, put a note pad and pencil in your camera case and start thinking like a roving reporter.

If you are interested, send your travel plans to Editorial Offices, 73 Magazine, Pine Street, Peterborough NH 03458, attention: Traveling Hams.

Hand-shack.

KENWOOD TR-2400

ON AIR

Synthesized, big LCD, 10 memories, scanning, DTMF TR-2400

Put a ham shack in your hand. The TR-2400 is the ideal hand-held for 2 meters FM. It features a large LCD readout that can be read in direct sunlight or in the dark, 5-kHz-step PLL synthesized operation, 10-channel memory, scanning, and 16-button autopatch DTMF encoder.

TR 2400 FEATURES:

- Large LCD digital readout
 Readable in direct sunlight (better than LEDs). Readable in the dark (with lamp switch). Virtually no current drain (much less than LEDs) and display stays on. Rugged and dependable in hot or cold temperature ranges. Shows receive and transmit frequencies and memory channel.
- 5-kHz-step frequency selection

Activates subaudible tone encoder (not Kenwood-supplied).

 Extended operating time
 With LCD and overall low-current
 circuit design. Only draws about
 28 mA squelched receive and
 500 mA transmit (at 1.5 W RF output), for longer operating time
 between charges.

Two lock switches
 Prevent accidental frequency
 change and accidental transmission.

Microphone PT1 and audio terminals Charger terminal

Earphone Jack

- Reverse operation
 Push-button switch shifts receiver
 to transmit frequency and trans mitter to receive frequency.
- BNC antenna connector Easy to connect external antenna.
- LCD "arrow" indicators Show "ON AIR" "MR" (memory recall). "BATT" (battery status), and "LAMP" switch on.
- High-impact case and zinc diecast frame

 Extremely rugged with antenna counterpoise.

 External PTT microphone and earphone connectors

 Easily accessible on right side of transceiver.

 Compact and lightweight

 Only 2-13/16 inches wide, 7-9/16 inches high, and 1-7/8 inches deep. Weighs only 1.62 pounds (including antenna, battery, and hand strap).

PLL synthesized Reyboard channel selection system. No "5 up" switch needed. Selects from 144.000 to 147.995 MHz.



CONVENIENT TOP CONTROLS

• UP/DOWN manual scan

Single or fast continuous 5-kHz steps from 143.900 to 148.495 MHz for Amateur and MARS or CAP simplex or repeater operation.

• 10 memories

Retained with battery backup (only 2.0 mA). "M0" memory may be used to shift the transmit frequency any desired amount to operate on repeaters with nonstandard split frequencies.

- Built-in autopatch DTMF encoder All 16 buttons of keyboard provide telephone dual-tones while transmitting.
- Automatic memory scan
 Checks all 10 memory channels.
 Programmable to lock automatically
 on either BUSY (signal present)
 or OPEN (no signal) channels.
- Repeater or simplex operation Convenient mode switch shifts transmit frequency +600 kHz or -600 kHz or to the frequency stored in "M0" memory.



BATT

Optional accessories:

- ST-1 base stand (shown) which provides 1.5-hour quick (90%) charge, 4-pin connector for dynamic microphone, and SO-239 antenna connector.
- BC-5 DC quick (90%) charger (1.5 to 2.0 hours)
- SMC-24 speaker/microphone
- · LH-1 deluxe leather case (top-grain cowhide)
- · PB-24 extra battery pack with
- charger adapter
- BH-1 belt hook

Standard accessories included:

- Flexible rubberized antenna with BNC connector
- Heavy-duty (450-mAh) NiCd battery pack
- · External-standby (PTT) plug
- External-microphone plug
- AC charger Hand strap
- Earphone

More information on the TR-2400 is available from all authorized dealers of Trio-Kenwood Communications, Inc., 1111 West Walnut Street, Compton, California 90220.





Specifications and prices are subject to change without notice or obligation.

STAFF

PUBLISHER/EDITOR Wayne Green W2NSD/1 EXECUTIVE VICE PRESIDENT Sherry Smythe ASSISTANT PUBLISHER/EDITOR Jeff DeTray WB8BTH ASSOCIATE PUBLISHER/DIRECTOR OF PUBLICATIONS Edward Ferman WA1UFY

> MANAGING EDITOR John Burnett

ASST. MANAGING EDITOR Susan Philbrick

NEWS EDITOR Gene Smarte WB6TOV

EDITORIAL ASSISTANTS Nancy Noyd Richard Phenix

CONTRIBUTING EDITORS Chris Brown KA1D Alyson Grupp N1BEJ Paul Grupp KA1LR

ADMINISTRATIVE ASSISTANT Pat Graham ASSOCIATES Robert Baker WB2GFE Jim Cain K1TN Bill Gosney KE7C Sanger Green

Dave Ingram K4TWJ Larry Kahaner WB2NEL Joe Kasser G3ZCZ Dr. Marc Leavey WA3AJR Dave Mann K2AGZ Bill Pasternak WA6ITF John Schultz W4FA Peter Stark K2OAW

MANUFACTURING MANAGER Noel Self WB1ARP

PRODUCTION MANAGER/ PUBLICATIONS Nancy Salmon

ASST. PRODUCTION MANAGER/PUBLICATIONS Michael Murphy

> ART DIRECTOR Diana Shonk

siphoned off by a competing event put on by the local ham club, which has not been silent in its bitter feelings about the SAROC hamfest...an event put on mostly by one chap for profit...and supported almost solely by *Ham Radio* magazine.

The show did get a great review in *HR*'s Half Right Reports, thus preserving their record for objectivity. Will there be another debacle next year? It seems unlikely.

VEGAS

Though I didn't go to the SAROC mess this year, I did have to get out to Vegas for the Winter Consumer Electronics Show (CES) a couple of days later. The weather was perfect and the town was crowded with about 60,000 attending the CES. With the casinos vying with each other to provide low-cost eats, you can do very well in the town on about \$6 per day. Even the local people come to the strip to get in on the \$1.49 break-fast buffets.

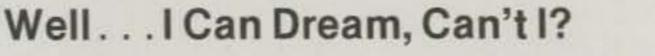
Other than that, most of the things in Vegas are so tacky that I really dislike the place. The casinos are packed most of the day and night with people pulling the levers of the slots. Are they having fun? I watched several hundred of them and I saw not one smile. Even when the jackpot would eventually dump on them they accepted it stoically and went back to seeing how fast they could get the coins back into the machine.

At the airport, while I was waiting for my plane, I watched a shabbily-dressed couple get \$100 in dollars and start feeding them into a slot machine. By the time I'd finished my ice cream, the \$100 was gone. I never saw one sign that either of them was enjoying the experience. They just stood there silently, as though hypnotized, sliding in the dollars, three at a time.

It is not really difficult to win in Vegas...at least until they get to know you...but you have to know what you are doing and spend some time learning how. I've written about this in one of my other magazines in more detail. Obviously, before you tackle the professionals, you want to have your system not only perfected, but very well practiced. This is where the computer comes in . . . affording you practice without having to pay for it. It is far better to learn for free and take your lumps than to try to get your gambling education at \$2 a throw.

Quite a number of people have come up to me at shows and tried to argue that you can't really win at gambling in Vegas. When I pry into their knowledge of the subject, I find that they know virtually nothing about it.

Continued on page 120



by Bandel Linn K4PP

ADVERTISING GRAPHICS MANAGER Robert Drew Steve Baldwin Bruce Hedin

PRODUCTION Joan Ahern William Anderson III Linda Drew Bob Dukette Kenneth Jackson Ross Kenyon KA1GAV Maryann Metevier Theresa Ostebo Dion Owens Jane Preston Patrice Scribner Susan Symonds Thomas Villeneuve

PHOTOGRAPHY William Heydolph Terrie Anderson Bill Suttenfield

TYPESETTING Barbara Latti Sara Bedell Mary Kinzel Karen McCarthy Michele DesRochers Linda Locke Luan Keddy

CORPORATE CONTROLLER Charles Garniss, Jr.

EXECUTIVE ASSISTANT Leatrice O'Neil

ACCOUNTING MANAGER Knud Keller KV4GG/1

CIRCULATION MANAGER Debra Boudrieau

> CIRCULATION Doris Day 603-924-7296 Pauline Johnstone

BULK SALES MANAGER Ginnie Boudrieau

ADVERTISING 603-924-7138 Jim Gray W1XU, Mgr. Nancy Ciampa, Asst. Mgr.



"Your 1/2-Watt QRP rig is putting in a bone-crushing signal here in central India...."

OSCAR AND ASJA (The Perfect Couple)

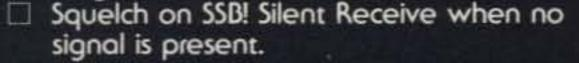
ICOM presents a multifunction multimode base station transceiver for use either as part of an OSCAR satelite link on mode B or J, or for use with your favorite 440MHz FM repeater. the IC451A incorporates features customers ask for most:

- 3 Memories with Memory Scan.
- Programmable Band Scan.

Variable Repeater Split.


Imagine programming 2 of your favorite SSB QSO frequencies as well as the OSCAR 8 mode J downlink beacon into memory, and silently scanning these frequencies while working other bands in your shack.


The IC451A may be ordered from your authorized ICOM Dealer in either 430-439.9999MHz or 440-449.9999MHz models.





All stated specifications are approximate and subject to change without notice or obligation. All ICOM radios significantly exceed FCC regulations limiting spurious emissions.





A fresh idea!

Our new crop of tone equipment is the freshest thing growing in the encoder/decoder field today. All tones are instantly programmable by setting a dip switch; no counter is required. Frequency accuracy is an astonishing $\pm .1$ Hz over all temperature extremes. Multiple tone frequency operation is a snap since the dip switch may be remoted. Our SS-32 encode only model is programmed for all 32 CTCSS tones or all test tones,

touch-tones and burst-tones. And, of course, there's no need to mention our 1 day delivery and 1 year warranty.

TS-32



SS-32

TS-32 Encoder-Decoder

- Size: 1.25" x 2.0" x .40"
- · High-pass tone filter included that may be muted
- Meets all new RS-220-A specifications
- Available in all 32 EIA standard CTCSS tones

SS-32 Encoder

- Size: .9" x 1.3" x .40"
- Available with either Group A or Group B tones

Frequencies Available:

Group A								
67.0 XZ	91.5 ZZ	118.8 2B	156.7 5A					
71.9 XA	94.8 ZA	123.0 3Z	162.2 5B					
74.4 WA	97.4 ZB	127.3 3A	167.9 6Z					
77.0 XB	100.0 1Z	131.8 3B	173.8 6A					
79.7 SP	103.5 1A	136.5 4Z	179.9 6B					
82.5 YZ	107.2 1B	141.3 4A	186.2 7Z					
85.4 YA	110.9 2Z	146.2 4B	192.8 7A					
88.5 YB	114.8 2A	151.4 5Z	203.5 MI					

• Frequency accuracy, ±.1 Hz maximum - 40°C to + 85°C

· Frequencies to 250 Hz available on special order

Continuous tone

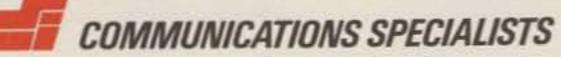
	(Group B	3			
TEST-TONES:	TOUCH	TONES:	B	URST-	TONE	S:
600 1000 1500 2175 2805	697 770 852 941	1209 1336 1477 1633	1600 1650 1700 1750 1800	1850 1900 1950 2000 2100	2150 2200 2250 2300 2350	2400 2450 2500 2550

• Frequency accuracy, ±1 Hz maximum - 40°C to + 85°C

 Tone length approximately 300 ms. May be lengthened, shortened or eliminated by changing value of resistor

Wired and tested: TS-32 \$59.95, SS-32 \$29.95

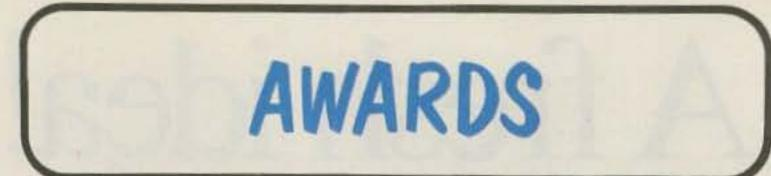




master charge

426 West Taft Avenue, Orange, California 92667 (800) 854-0547 / California: (714) 998-3021





Bill Gosney WB7BFK Micro-80, Inc. 2665 North Busby Road Oak Harbor WA 98277

I wish to thank the many readers who have supported the 73 Awards Program and this Awards column over the past year and a half. I've received letters from all over the world supporting both projects.

In answer to the many letters received recently, the 73 Awards Program is quite extensive. As you read through the September and October, 1980, editions of 73, you see featured nearly twenty individual awards being made available to licensed amateurs. We would like to cater to your many ideas for adding a few more awards to the program, but we have to limit our portfolio so that it is manageable by the staff. As we all know, 73 Magazine is only one function of the Peterborough crew!

Please, don't let my comment discourage you. You people have a lot of super ideas for different awards. Personally, I would recommend that you initiate and fund your award concept locally. What a great way for a radio club, for example, to gain international recognition! Take the Whidbey Island DX Club...with the founding of the International Island DX Award, we have seen applications made from even the rarest of countries

and stations. We've seen the popularity of the club and its DX Award grow significantly over the past three years to where now it is the center of attraction.

A radio club award can mean a way of strengthening the club's treasury. Those projects which previously were restricted due to finances now can become reality. The easiest part of it all, once you have your award program organized and can send your rules to me to publish in this column, is just standing by ... within a month you'll begin seeing letters of application pouring in.

The most important comment I can offer about a newly-founded award is that it has to be something different to be in demand. So, give your award idea some thought. Plan your requirements with the thought in mind that your award is not for everyone. Make the rules somewhat difficult, yet not too restrictive. Don't make the award so simple that you practically give it away. If an wrote and provided me with deoperator doesn't have to work towards a goal, the certificate on the wall won't be of any value to him or those who see it on display. Finally, I would like to see clubs getting involved with award programs on a larger scale. The majority of award sponsors seem to be major magazine publishers and national radio societies. Somewhere

along the line, most of the clubs lost their confidence and only a few have taken the initiative to design an award and offer a challenge to award seekers of the world.

Perhaps now clubs will recognize the significance award programs have to an active group. Why not form a committee and consider such an endeavor this week?

CQ AWARD

The CQ Radio Club of Torrington offers a certificate for contact with its club members. This is open to any amateur station on any band, any mode, at any time.

To qualify, amateurs within Connecticut must make 15 contacts with members; other stateside amateurs need to contact only 10 member stations; DX stations must establish 5 member contacts.

There are no charges for this award; however, donations to offset postage would be appreciated. Send your list of contacts to: Robert J. O'Neil W1FHP, Awards Manager, Hard Hill Road, Bethlehem CT 06751.

THE HEX AWARD

Paul Hilton N3BCZ recently tails of an award being sponsored by the Lancaster Radio Transmitting Society, Inc. The award is a beautiful hand-colored certificate, authenticated by the officers of the Lancaster organization. To qualify, applicants must make contact with at least thirteen Lancaster County radio operators. There are no mode restrictions, but contacts via repeater are not valid. To apply for the award, send your QSL confirmations to the club trustee. Be sure to enclose sufficient postage for the safe return of your cards. In his letter, Paul failed to mention if there was an award fee. It is assumed there is not. You may forward your application to: Robert Wenger, 402 S. State Street, Ephrata PA 17522.

available to applicants who can meet the requirements of any of the 12 award categories.

There is a category for each call district, and an applicant must work the required number of counties in that district to qualify.

1st call district-67 counties 2nd call district-83 counties 3rd call district-94 counties 4th call district-749 counties 5th call district-584 counties 6th call district-58 counties 7th call district-257 counties 8th call district-226 counties 9th call district-266 counties 10th call district-681 counties Alaskan call district-4 counties (judicial districts) Hawaiian call district-5 counties

When applying, you must state which call district you are applying for. Claiming all call districts requires 12 applications, and the recipient also will receive a nice trophy.

For each Call Area Award, there are three award classes. Class A-all counties in the call area worked; Class B-2/3 of the counties worked in the call area; and Class C-1/3 of the counties worked in the call area.

To apply for the USA County Award, prepare a list of claimed contacts in order by county within each call area. Be sure to list the usual logbook information, including the county and state of the contact. Do not send QSL cards! Have your list verified by at least two amateurs or a local radio club secretary. While there are no mode or band restrictions for this award, you may request endorsements and receive recognition at no additional charge if a request for such is made at the time of application. For each Call Area Award being applied for, enclose an award fee of \$1.00 and forward to: Ray Teeter N2RT, RD 2, Canaan Heights, Locke NY 13092.



If you are an active county hunter, which a heck of a lot of our readers are, you might take a hard look at four very challenging awards being offered by Ray Teeter N2RT.

THE UNITED STATES OF AMERICA COUNTY AWARD

The USA County Award is

CHN MOBILE ACHIEVEMENT AWARD

Also made available by Ray Teeter, the CHN Mobile Achievement Award is offered in three award categories.

To qualify, applicants must either (1) work mobiles in all the counties of any one state, (2) work the same mobile in all counties of any one state, or (3)

Continued on page 44

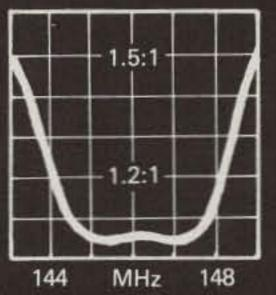
FULL BANDWIDTH FIREWORKS,

KLM'S DUAL-DRIVEN ELEMENTS DO IT AGAIN: SUPER-GAIN ACROSS THE WHOLE BAND for FM, SSB, DX, TROPO, EME, etc.

15.5 dBd

- No tuning or matching
- 1KW balun supplied
- Less weight and windload
- Strong 1½" boom/ no truss needed

VSWR CURVE




WORLDS ONLY WHOLE BAND/ALL MODE SUPER-GAIN ANTENNA KLM P. O. Box 816, Morgan Hill, CA 95037

NDEODIE WITO KNOW OILATIEW

PEOPLE WHO KNOW QUALITY AND NEED RELIABILITY Demand FOX-TANGO Filters





WANT TO KNOW WHY? Send for descriptive brochure and information FOX-TANGO OWNERS: JOIN FOX-TANGO CLUB

\$8.00 U.S. & CANADA-\$15.00 OVERSEAS

Dealer Inquiries Welcomed

Full FT Catalog \$1.00 Refundable

Chi i

INTERNATIONAL

FOX-TANGO CORPORATION

Box 15944S, West Palm Beach, Florida 33406

-323

Reader Service—see page 82

CONTESTS

Robert Baker WB2GFE 15 Windsor Dr. Atco NJ 08004

QRP ARCI ANNUAL QSO PARTY 2000 GMT April 18 to 0200 GMT April 20

The contest is open to all amateurs and all are eligible for the awards. Stations may be worked once per band for QSO and multiplier credits.

EXCHANGE:

Members-RST, state-province-country, and QRP number.

Non-Members-RST, stateprovince-country, power input.

SCORING:

Watts, ×1.5; 10-30 Watts, ×2; 3-10 Watts, ×4; 1-3 Watts, ×6; less than 1 Watt input, x 10.

Final score is total QSO points times total number of states-provinces-countries per band times the power multiplier.

FREQUENCIES:

Novice-3710, 7110, 21110, 28110.

SSB-1810, 3985, 7285, 14285, 21385, 28885, 50385.

CW-1810, 3560, 7040, 14060, 21060, 28060, 50360.

Try SSB on even hours, and don't forget Novice frequencies.

AWARDS:

Certificates to the highest scoring station in each state, province, or country with two or more entries. Other awards will be given depending on activity. One certificate to highest scoring Novice/Technican overall. One certificate for the station showing three skip contacts using the lowest power.

enclose a business-sized envelope with sufficient return postage. Logs must be received by May 20th to qualify. Send all logs and data to: QRP ARCI Contest Chairman, William W. Dickerson WA2JOC, 352 Crampton Drive, Monroe MI 48161.

YL ISSB QSO PARTY—PHONE 0001 GMT April 18 to

2359 GMT April 19 Two six-hour rest periods are required. Operating categories include: single operator, DX/WK teams, and YL/OM teams. All bands will be used, and the same station may be contacted on different bands for contact points but not as country multipliers. Two meters may be used, but contacts must be direct and not through repeaters.

EXCHANGE:

Name, RS, SSBer number, country, state, and partner's call. If no partner, leave blank. If non-member, send "No Number."

FREQUENCIES:

3925, 7290, 14332, 21373, 28673. Listen for DX on 3765 and 7090. Listen for VK on 3690 on 75-meter phone, as their top frequency is 3700. It is requested that stations spread out to relieve congestion on 14332. Use frequencies from 14280 to 14345. Remember the nets on 14313 and 14336. Also DX stations use 14160 to 14190 for contacts among themselves.

Score five points for each member contacted on any continent. Non-member contacts count one point. Only member station contacts count for multipliers. Multipliers are each state, country, and province. Also, each team contacted, but

Continued on page 117

RESULTS

1980 HELVETIA CONTEST

	Europe	
CT4MS	5	1,764
DK6ZG	i i	16,704
EA7AL	G	13,965
F9KP		18,972
G3ESF		10,455
GD4G	WQ	945
HAOK	A	17,940
HA7SC	2	7257
INSNJ	В	5,924
ISOOD	v	1,296
LA2GN	4	4,089
LZ2KK	z	13,650
OE1DS	5A/3	22,935
OHIN	v	15,147
OHSPI	В	13,572
OK3KI	FF	9,207
OK1A	VD	8,316
ON7Y	D	10,688
OZ1BI	.0	1,260
PASAR	FF	720
SM4C	GM	2,223
SP8AF	łY	1,938
SP1KF	łU	1,680
UK4PI	NZ	29,700
UA2E	0	792

22,680

21,504

4,617

35,787

1,599

7,200

3,306

8,880

5,520

9,360

UK5IBM

UK2WAF

UO50WC

UP2BAW

UQ2MF

RU2RCU

YO2BEO

YU2CRM

YUSAIJ

Y43ZN/A



Each member QSO counts 3 points. Non-member QSOs are 2 points, and stations other than W/VE count 4 points each. Multipliers are as follows: More than 100 Watts input, ×1; 30-100 LOGS AND ENTRIES:

Send full log data, including full name, address, and bands used, equipment, antennas, and power used. Entrants desiring results sheet and scores, please

SCORING:

		DX Stati	ons
-		EA9GT	3,61
RESL	ITC	JA1ADN	11,66
KENI		JT1AN	10
ILLAA	PIA	OA4ZP	39
	the second s	OD5LX	92
80 MICHIGAN	QSO PARTY	PY4KL	74
		UA9CAL	22,32
Michig	jan	UD6CN	2,16
W8PBO	98,600	UJ8JAS	57
KBRO	67,235	UL7QF	1,66
WA8VNZ	66,470	UM8MBA	54
W8YY	52,445	VE2WA	2,59
K8AQM	50,660	VE3HNO	35
WA8MAM	50,150	VE4MF	96
WA8QAF	42,948	VE5JQ	62
N8ADW/8	41,820	VO1AW	11,17
WB8AYW	40,885	VK3AEW	2,59
WB8ZJL	37,520	KA1EP	8,65
Out-of-S	State	N2UN	15,67
VE3DAP	17,784	W3ARK	10,70
K3NB	14,620	W40EL	20,53
W1AQE	8,244	W5EIJ	86
WA9BZW	7,440	W6UA	9,12
NØBNW	6,640	W7ULC	4,88
W3PYZ	5,740	W8DA	10,00
W7ULC	5,565	AE9X	21
WD8SBR	5,066	WOLHS	10
K9CW/2	4,536	HB9BAI/4X	20,3
N3AHA	2,938	9G1KL	2,30

C	A	L	E	N	D	A	R	
			-			-	-	

Apr	4-5	ARRL Open CD Party-Phone
Apr	8-9	DX/YL to NA/YL Contest-CW
Apr	11-12	ARRL Open CD Party-CW
	15-16	DX/YL to NA/YL Contest—Phone
Apr	18-19	YL ISSB QSO Party-Phone
Apr	18-20	QRP QSO Party
10000	25-26	Helvetia Contest
May	2-3	County Hunters SSB Contest
May	9-10	Rocky Mountain Division QSO Party
May		DARC Corona 10-Meter RTTY
	16-18	Michigan QSO Party
May	23-24	Europe and Africa Giant RTTY Flash
Jun	6-7	VK/ZL/Oceania RTTY DX Contest
Aug	8-9	European DX Contest-CW
Aug	15-16	SARTG Worldwide RTTY Contest
	12-13	European DX Contest—Phone
Sep	12-13	G-QRP-Club CW Activity Weekend
Sep	12-14	Washington State QSO Party
Sep	26	DARC Corona 10-Meter RTTY
Nov	8	DARC Corona 10-Meter RTTY
Nov	14-15	European DX Contest-RTTY
Dec	26-31	G-QRP-Club Winter Sports

Switch it... tune it... load it... measure it... send it...with Heathkit amateur gear





Low SWR and maximum radiation are yours with the SA-2040 2 kW Antenna Tuner.

Measure power and SWR with the HM-2141 Dual Meter VHF Wattmeter you build yourself.



No matter what you are doing to your signal, Heath has the amateur gear to help you do it better....and to save you money, too. Heath is your onestop headquarters for accessories, antennas and complete, build-it-yourself rigs. And they're all backed by the more than 200 hams at Heath. The new Heathkit Catalog describes one of the most complete selections of ham gear anywhere. You'll also find the latest in home computers, fine stereo components, color TV's, precision test instruments and innovative electronics for your home...all in easy-to-build, money-saving kits.

It's one catalog you don't want to be without. Write for your free copy today or pick one up at your nearest Heathkit Electronic Center. The easy-to-build Cantenna[™] Dummy Load reduces QRM during tune-up.

H RESISTOR



Send smooth, easy-to-read CW with the Heathkit HD-1410 Electronic Code Keyer.



- 303

SEND FOR FREE CATALOG

Heathkiť

Write to Heath Company, Dept. 011–764 Benton Harbor, MI 49022. In Canada, write Heath Co., 1480 Dundas Highway East, Mississauga, Ontario L4X 2R7.

VISIT YOUR HEATHKIT STORE

In the U.S. and Canada, visit your nearby Heathkit Electronic Center where Heathkit Products are displayed, sold and serviced. See the white pages of your phone book. In the U.S., Heathkit Electronic Centers are units of Veritechnology Electronics Corporation.



Switching antennas is easy with the low-priced SA-1480 Remote Coax Switch.

AM-410

Only TEN-TEC Offers A Money Back Guarantee.





See your nearest participating dealer for details on this new no-risk trial offer.

TEN-TEC PARTICIPATING DEALERS

Alabama

Alabama Treasure Hunter Huntsville

California

Ham Radio Outlet Anaheim

Ham Radio Outlet

Burlingame Ham Radio Outlet

Oakland

Ham Radio Outlet San Diego Ham Radio Outlet Van Nuys

Colorado

CW Electronics Denver

Connecticut Hatry Electronics

Hartford

Delaware

Delaware Amateur Supply New Castle

Amateur & Advance Communications Wilmington

Florida

Mike's Electronics Fort Lauderdale Hialeah Communications Hialeah Amateur Electronic Supply Orlando

Idaho

Custom Electronics

Nevada

Amateur Electronic Supply Las Vegas

New Jersey Radios Unlimited Somerset

New Mexico Pecos Valley Amateur Radio Roswell

New York

Grand Central Radio New York Ham Radio World Oriskany

North Carolina Bino Communications Greensboro

Ohio

Ken-Mar Industries North Canton Universal Amateur Radio Reynoldsburg Amateur Electronic Supply

Wickliffe

Oklahoma

Radio Incorporated Tulsa

Oregon

Eugene Radio Supply Eugene

Pennsylvania Supelco Inc. Bellefonte South Hills Electronics

TYPE-ACCEPTANCE REQUIREMENTS EXTENDED FOR EXTERNAL RADIO FREQUENCY POWER AMPLIFIERS (DOCKET NO. 21117)

FCC

The Commission has decided to extend for an indefinite period its type-acceptance requirements for external radio frequency power amplifiers of the kind used to amplify Citizens Band radio transmissions illegally.

The Commission instructed its staff to draft an order extending the type-acceptance and related technical requirements indefinitely. The requirements were adopted in 1978, effective for three years, to cope with the problem created by the large number of amplifiers being marketed and promoted for use in and around the CB frequencies. External amplifiers of the sort used to amplify CB signals illegally can cause serious interference to TV and radio reception. type units that can be manufactured in preparation for submission for type acceptance is limited to 10.

The requirements apply to all amplifiers and amplifier kits capable of operation below 144 MHz. They cover most amplifiers used in the Amateur Radio Service.

The Commission said numerous manufacturers and distributors of amplifiers designed for illegal operation have ceased manufacture and marketing since the requirements were adopted, though some are continuing.

The effectiveness of the typeacceptance requirements in halting promotion of amplifiers for illegal applications indicates that they should be continued, it said. Notice of the continuation was given in the order that originally implemented the type-acceptance requirement.

Boise Ross Distributing Co.

Preston

Illinois

Organs & Electronics Lockport

Indiana

Lakeland Electronic Supply Angola The Ham Shack Evansville

Electrocom Industries

South Bend

Iowa Hi Inc.

Council Bluffs

Massachusetts Tufts Radio Electronics Medford

Michigan

Omar Electronics Durand Radio Parts, Inc. Grand Rapids

Missouri

Henry Radio Butler Ham Radio Center, Inc. St. Louis Mid-Com Electronics St. Louis

Nebraska

Omaha Amateur Center Omaha Pittsburgh Carr Electronics Telford Ham Buerger Inc. Willow Grove

South Carolina G.I.S.M.O. Communications Rock Hill

South Dakota Burgharat Amateur Center Watertown

Tennessee

ARSON Madison Germantown Amateur Supply Memphis

J-Tron Springfield

Texas Texas Tower Plano

Virginia

Tuned Circuit Harrisonburg Radio Communications Co. Roanoke

Washington

Amateur Radio Supply Seattle C-COMM

Seattle

Wisconsin

Amateur Electronic Supply Milwaukee Type acceptance, in this case, requires submission of a sample of the model amplifier to the FCC for approval, along with technical data, before it is manufactured and placed on the market. The number of proto-

Action by the Commission, December 18, 1980, by Second Report and Order (FCC 80-750). Commissioners Ferris (Chairman), Lee, Washburn, Fogarty, and Brown.



In the January, 1981, Review section, the first two TS-820 mod kits (front end and balanced mixer) were incorrectly sourced to S-F Amateur Radio Services. These mods are, in fact, produced by W6TOG, and are available through authorized distributors (S-F is not one). All mail-order inquiries should be directed to the address given below. Both the QRO kit and the Magicom board are available still from S-F at the address given at the end of the review.


Jerome H. Ginsberg W6TOG TM Limited 6108 Hazelhurst Place, Suite 9 North Hollywood CA 91606 In "A Programmer's Potpourri" (September, 1980, p. 95), Program 11(a), please insert F = 0 at line 0225.

> Peter Stark K2OAW Mt. Kisco NY

In my January, 1981, article "Cheap and Simple," p. 51, an error can be found in the Parts List. Capacitors C1 and C2 should be switched. While this error exists in the Parts List, the text of the article is correct, C1 is 10 uF, 25 V, and C2 is 13,000 uF, 25 v.

> Vern A. Weiss WA9VLK Kankakee IL

LEAKY LINES



Dave Mann K2AGZ 3 Daniel Lane Kinnelon NJ 07405

Most of us thought that the world had learned its lesson about appeasement when Neville Chamberlain and Edouard Daladier engineered the Munich Pact, thus preparing the way for Adolf Hitler's rapacious appetite for territorial aggrandizement. We thought that appeasement had been thoroughly discredited as a bankrupt tactic, unworthy strategically and unworkable from a practical sense.

It appears that we have not learned that historical lesson, and we may be compelled to relearn it.

We show overweening leniency toward parasites and criminals; we extend the hand of friendship (generally prompted by either economic or political expediency) toward foreign nations which despise us: we lower academic standards so that unqualified boobs can occupy space in our universities, and, closer to home, we grant concessions to the undeserving in amateur radio. Two things happen when you appease. You sharpen the recipient's appetite for more, and you make it unnecessary for him to appreciate what he has, for he comes to the swift conclusion that he deserved to get it all the time. Giving something for nothing is a certain prelude to disaster. Through the years, we have witnessed a gradual fritteringaway of quality in favor of quantity, and nowhere is this more clearly evident than in ham radio. The implementation of the "mail order" license was a costly mistake. Likewise, the reinstitution of Incentive Licensing was a kick in the teeth, not only to the Amateur Service, but to every ham holding a General

class ticket, for it arbitrarily deprived him of privileges once fairly earned and rightfully enjoyed. At the same time, it fell far short of the intended mark, which was to encourage upgrading on a wide scale.

The sad fact is that only a small proportion pursued the golden goal of Extra class. They went as far as Advanced simply because their sole interest in upgrading was to continue operating on accustomed frequencies. I have asked literally thousands of hams why they upgraded, and most had not done it in order to improve skills or knowledge but merely in order to be able to work DX or avoid the congestion in the crowded General portions. Certainly the piddling few kilohertz of sequestered space in the CW portions and in 15- and 75-meter phone bands did not strike anyone as all that attractive, at least not when measured against the difficulty of learning Extra class theory and increasing the CW speed up to twenty words per minute. I cannot speak for all amateurs, of course, but as a DXer of long standing, I can state with conviction that to those who share that interest with me, there is little point in acquiring the Extra; it is meaningless in real terms. Newington, ever-obsessed with the idea of recruiting more and more members, has sold itself a delusion: that there is an unlimited pool of potential amateurs out there, and that any and all of them should be recruited through any means, even codefree licensing. Perhaps amateur radio has gained several good people who were at first unqualified, but it is even more likely that there is a huge army of lids who could never be anything but a detriment, no matter what was done for them. All that separates the deserving from the undeserving is the FCC examination. And for the ARRL to keep granting credence to the idea of an "entry level" code-free license (a cryptic term which means a giveaway) is an absolute abomination, a breach of faith with every League member. The major contributing

factor toward the mess on 27 MHz is that anyone can apply and get a license without lifting a finger to prove that he is qualified. The regulations may call for the CBer to possess a copy of the appropriate rules, but he is not required to read them or to be familiar with their provisions. He does not have to know anything, nor does he have to demonstrate his willingness to learn anything. All he needs to do is to buy a piece of equipment, hook it up to an antenna, plug it into the wall socket, and begin yammering into a microphone.

And now the powers that be are again proposing that the door be opened to more unqualified "space cadets," so that they can bring their ignorance into the Amateur Service. Pursuant to a request by FCC Chairman Ferris, and with the support of three "high level" officials on the Commission Staff, a Notice of Proposed Rulemaking is being drafted which is intended to implement a waiver of the code for amateur licenses.

That this ostensibly is aimed at bringing in those who are involved in computer science is altogether beside the point. Of course there is an important future in amateur radio for all sorts of applications of the new digital techniques. An editorial in QST for June, 1980, mentioned several areas: station control, contest logging, satellite applications, repeater "bookkeeping," orbital predictions, azimuth-elevation tables, signal processing, automatic error correction, antenna design computations, direction-finding techniques, and message handling. But, as I say, all this is beside the point. The fact is that the doorway to ham radio has never been closed. Anyone with a desire to become an amateur can acquire the necessary knowledge and skill. The only thing that ever stood in the way was an applicant's laziness and inertia.

high standards are set up as a deliberate bar to the entry of the broadest possible number, that difficult criteria are evidences of some desire to exclude, and are therefore undemocratic. And, instead of opposing this with all the strength at its command, we see our ARRL expressing uncertainty with respect to amateurs' feelings in the matter. I will wager anything that with the possible exception of a few isolated bubble-headed utopian idealists, the huge majority of U.S. amateurs firmly oppose the granting of any code-free license.

Some insist that because some, even most, have no use for CW, it ought to be abolished as a prerequisite. I say, bullfeathers! It may not be in general use by the majority; I won't argue the point. But to me, its chief purpose is to test the willingness of applicants to earn the license.

There are some individuals who can't qualify for driving and flying licenses. They are incapable of sufficient coordination, or their minds can't grasp the written material. But you don't see anyone proposing an "entry license" for them. You don't see bar associations endorsing an "entry level" so that incompetents can practice law, nor do you see a State Medical Board asking for changes that would permit the non-qualified to acquire "entry level" licenses to practice obstetrics or neurosurgery! Yet, this is precisely what proponents of such schemes are really driving at. Do you seriously believe that they do so because they are sincerely interested in the growth and future of amateur radio? Or is it somehow tenuously connected to a bonanza in the sales of equipment to new licensees? Not that I object to that; it is important to our free enterprise system. But, at the same time, nothing prevents anyone from buying the License Manual in order to qualify for a

But the FCC operates on the present-day assumption that

Continued on page 120


NO-CODE LICENSE?

Here's your chance to speak up! Send us a postcard with your Yes or No answer to this question:

Should there be any form of no-code license in the Amateur Service?

Mail your reply to Editorial Offices, 73 Magazine, Pine Street, Peterborough NH 03458.





Marc I. Leavey, M.D. WA3AJR 4006 Winlee Road Randallstown MD 21133

April may be the month for fools, but the biggest fool of all around here would be me if I ignored your letters and questions. So this month let's turn to the mailbag.

Some time back, I mentioned that Dave Lundquist WA2UWK was in need of information for the Lenkurt 25-A demodulator that he had acquired. Indications are that Dave got all the information that he asked for, and more. With the help of Sheldon Daitch WA4MZZ and Rich Strehlow KA0CSG, and who knows how many others, both Dave and I now have a bit more information on the Lenkurt.

This unit was (is?) in use by various wire services to distribute signals on slow-speed teleprinter channels. It is configured to allow tone pairs from around 300 Hz to 7 kHz, center frequency, to be used. Thus, several different signals could share the same line, using different audio tone frequencies, with the differentiation made by the receive filter in the Lenkurt unit. Hopefully, Dave will be able to adapt the thing to amateur RTTY. Good luck, Dave! There seems to be quite a bit of interest in connecting various teleprinters to low-level TTL circuits. A1C Randy L. Bray, stationed at Bergstrom AFB, Texas, writes that he tried to drive a compact Model 28-KSR Teletype® from a demodulator yielding a TTL-level output. A slight lack of drive there, no? Well, being the industrious serviceman that he is, Randy went on to devise the circuit shown in Fig. 1. This uses a matched pair of

4N25 optoisolators to convert the TTL level to a plus-minus sixvolt swing, suitable for driving the polar input of his printer. To take care of occasional upsidedown stations, he uses one section of a 7404 TTL hex inverter, which may be switched in to upside-up the upside-down renegade. Looks like a nice piece of work, Randy.

Along the lines of interfacing, Reginald Theriault, from Rimouski, Quebec, is currently using a Model 28-ASR Teletype and a HAL ST-5 demodulator on 60wpm, 5-level RTTY. He has recently come by a video terminal and wonders how to use it on RTTY. Reg, the terminal you describe is set up, as are most terminals, to use the eight-bit ASCII code, described in RTTY Loop a few months back. As a serial RS-232 output is available, the physical connection of the terminal to a demodulator such as the ST-5 should not be too hard. However, you will be running ASCII, not Baudot/Murray code. Although this is legal in the United States, I am not sure about Canada's viewpoint. Further, most RTTYers are still using Murray/Baudot (try to keep things fair!). There are two main ways to convert to five-level code, if you want to: a standalone hardware conversion or a computer. The hardware conversion would use a UART to input the serial data and convert it to parallel, a ROM and associated chips to look up and change code groups, and another UART to output the transformed code, perhaps at a different speed. This method is cheap, it works, and several schemes have been published in 73 through the years.

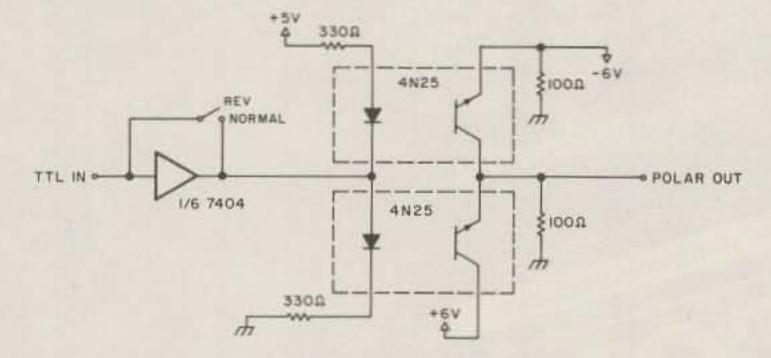
A computer may be programmed to do the same conversion, from one code to another and back again, and will do it just as well as a simple board, at many times the cost. But what you gain is some intelligence in the conversion. The computer can provide features such as message buffers, automatic identifiers, and other bells and whistles which make operating a real pleasure. Now, I don't think I would run out and buy a computer just to run RTTY, but once you have one you won't believe how many new uses you can find.

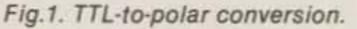
This leads us to another question: which computer? Well, from the RTTY point of view, I really don't think that matters much. My biases run toward the 6800 family, but that is because I have one and have written guite a bit of software for it. The TRS-80, by Radio Shack, is clearly one of the most popular microcomputers on the market, spawning accessory suppliers and even whole magazines (have you tried 80 Microcomputing yet?). A typical question comes from John. T. Gubernard K2LSX, of Bergenfield, New Jersey, who writes that he has a TRS-80 and is looking for ways to get on the air with it. Guess what else the mail brought? One of our 73 advertisers, Vic Frump K8EXJ, passes along information about his Bit-Byter RTTY system for the TRS-80. This system is designed for either a Level I or Level II computer and has quite a list of features, including split-screen operation, with received information scrolled in the bottom two-thirds of the screen and the transmit buffer in the top third, automatic RTTY and CW identification, single-key CQ, RY, or QBF, and 60- or 100-wpm operation. The unit keys the loop, so interfacing to most systems should be straightforward. Interested? Drop Vic a line at UHF Sales & Service Co., Route 1, Box 52A, Evans WV 25241. Be sure to mention RTTY Loop when you write, OK? Pictures on RTTY is always a good topic, but, unfortunately, one which has caused quite a bit of concern in these pages in months past. As I write this (in January), there still is no word on the ongoing saga of Teleprinter Art, Ltd. There are pictures out there, however, and you don't have to pay for them!

Russ Lawson K1MOU drops me a note that several active hams have reams of pictures they will gladly send to anyone, over the air. Ken WA4MNT, in St. James City, Florida, says that he has quite a few, and W. E. Symons K4IH passes along a similar list as long as your arm.

Most letters I get are questions or requests for this and that bit of information. I would like to acknowledge one this month that was just a nice note. can remember back a few years, when I was an intern, how tight my time was and how precious every spare moment became. This schedule only gets worse the further into the system you go, through residency and Fellowship. That is why this note, from Joseph R. Salvatore, M.D., now a Fellow at Roger Williams General Hospital in Providence, Rhode Island, means so much. Joe was one of my interns a few years ago, and I lost track of him when he left the area to further his education. I don't know what his callsign is now, but I am sure that he does not have much time to operate. Thanks for reading the magazine, Joe, and best of luck.

Our sister publication, Kilo-





baud Microcomputing, has been giving quite a bit of space to communicating over telephone lines. These Computer Bulletin Board Systems (CBBS) now form a viable means of getting information across the country without worrying about propagation conditions. Users of 6800 systems might be interested in an article in the February, 1981, issue which details the method I use to hook up to the CBBS locally. By the way, if you want to leave me a message, you might try the Baltimore Micro-Mail Service, at (301)-655-0393, calling only between the hours of 10 am and 10 pm, eastern time, or the Prodigy system, at (301)-337-8825, available 24 hours a day. Both of these systems are ringback, CP/M-based computers. To access, call the number, let the phone ring once, then hang up and dial again. The computer will answer when you call back in.

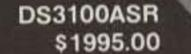
Going to look at another piece of equipment next month. What is it? You may not think you need it, but once you've bought one you wouldn't be without it. Curious? Don't miss next month's RTTY Loop!

NEWFROMHAL **ELECTRONIC MAILBOX FOR RTTY**

MSO-3100 Message Storage Option for DS3100 \$595.00

- DELETEF
- DIR
- ENDFILE
 PRINTON
- · EXIT
- FILEHELP
- HELP
- KY10N
- KY10FF
- KY2ON KY2OFF
- PRINTOFF
- · QBF
- READF
- · RYS
- WRITEF





The DS3100 Super Terminal is now even more versatile with the addition of the new MSO-3100.

The Message Storage Option (MSO) adds mass storage to the DS3100 so that relatively long messages may now be stored and replayed at will. For example, the MSO-3100 will provide more than 32,000 characters of additional storage-approximately 450 lines for messages. Messages are stored in variable length files with user-assigned file names and pass-words for file protection if desired.

The MSO feature may be accessed from either the DS3100 keyboard or by other users through the WRU feature of the ASR terminal. Thus, messages can be written, played, and relayed with either remote or local control.

Automatic TX/RX relay control, CW ID, and user help messages make the "electronic mailbox" easy for all to use. This factory installed option may also be used for bragtape and net bulletin preparation and storage. Write or call us for more details.

When our customers talk . . . we listen.


HAL COMMUNICATIONS CORP. Urbana, Illinois 61801 Box 365 217-367-7373

For our European customers, contact: Richter & Co. D 3000 Hannover 1 • Transradio SA, 6816 Bissone/ Lugano • Radio Shack, Ltd., London NW6 3AY >345

SCR1000VHF-SCR4000UHF

If You Want a Fantastic Repeater or Link System-Go With the Finest

Go With Spec Comm!



If you plan to install a new Repeater or VHF/UHF Link System (with or w/o Autopatch), you'll find that you can't find better quality, more reliable equipment, with all of the features and options you want at anywhere near our prices—if you can find it at all!

For many years now, we have specialized specifically in the field of VHF/UHF Repeaters, Links, Transceivers and all of the accessories to make up a complete system. We now have hundreds of repeater and link systems operating successfully all over the world!

When you buy Spec Comm gear, you get the benefit of all of these years of experience—you get the best! And, years from now, you'll still be glad you went with Spec Comm!

2 Mtr. 220 MHz 450 MHz

- 30W Output.
- Low Noise/Wide Dynamic Range Front End for Excellent Sensitivity & IM Rejection.
- Sensitivity: 0.3uV Typ.
- 12 Pole IF Filter, & 8 Pole Front End Filter.
- Full Metering, Lighted Status Indicators/Control Push-buttons, Btry. Power Input, AC Pwr. Supply, CW IDer, etc., etc.

SCR1000 & SCR4000 ARE FCC TYPE ACCEPTED for Commercial Services

> Available just the way you want it various repeater functions; "PL Duplexers, Cabinets, Antennas, G Reps. Get your order in A.S.A.P.1

Commercial Business Radio Dealer Inquiries Invited

180 Day Warranty Call or write today and get the details! Shown in Optional Cabinet

30 or 70 WATTS on 2 Mtrs.!

Made In U.S.A.

10M Repeater now the works"!

SPECTRUM

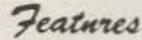
It Fall Actop to the Brand Land Line Control; Touch Tone Control of More Englished Burn Various Tone & Timer Units, etc. PLUS—the finest ro, atc. Our Repeaters are sold factory direct only, or through Foreign Sales



Export Orders – Contact our International Dept. 1055 W. Germantown Pk., Dept. S4

COMMERCIAL MOBILE & **BASE TRANSCEIVERS** " Spec Comm "Professional Communications Line"

136-174 MHz



- 6 channels.
- 0.35 uV Rovr.
- 8 Pole Crystal & 4 Pole Ceramic IF Fitrs.
- Beautiful Audio—RX + TX.
- Provision for CTCSS.
- Very Reasonable Price!

PCL250 40 Wt. **Mobile Unit**

 "Super Rugged" Housing Solid 1/8" Thk. Aircraft Aluminum! 220-240 MHZ (Commercial Export and Amateur) Very attractive woodgrain housing.

 Built-in AC Power Supply Front Panel Status Indicator Lights

PCL300 40 Wt. **Base Station**

("AC PWR.", Transmit," "RX BUSY") Optional Rcvr Scanning Function Available

FCC TYPE ACCEPTED - PARTS 21, 81, 90


SPEC COMM REPEATER BOARDS & SUB-ASSEMBLIES

These are Professional "Commercial Grade" Units—Designed for Extreme Environments (- 30 to + 60° C). All equipment assembled & tested. For 2M, 220 MHz & New 450 MHz!

SCR450 BOARD

SCR100 VHF Receiver Board

Wide dynamic range! Reduces overload de



FL-6 Rcvr. Front-End Preselector 6 Hi Q Resonators with Lo-Noise Transistor Amp (2M or 200MHz).

SCT410 XMTR. ASSY.

SCT110 VHF Xmtr/Exciter Board

- sense', and IM
- Sens. 0.3 uV/12dB SINAD typ.
- Sel 6dB @ ± 6.5 KHz, 110dB @ ± 30KHz, (8) Pole Crystal Fitr.)
- 'S Meter' Output.
- Exc. audio quality! Fast squeich! w/0.0005% Crystal,


SCR100 Receiver Assembly

- SCR100 mounted in shielded housing
- Same as used on SCR1000
- Completely asmbid. w/F.T. caps. SO239 conn... AF GAIN POT, etc.

SCR450 UHF Receiver Bd. or Assy.

- Similar to SCR100, except with 12 Pole IF Fitr. & 8 Resonator Front End Fitr.!
- Discriminator & Deviation Mtr. Outputs
- Totally New Advanced Design!





SCAP Autopatch Board

- Provides all basic autopatch functions
- 3 Digit Access: 1 Aux On/Off function, Audio AGC, Built-in Timers; etc.
- 0/1 Inhibit bd. also available.
- Write/call for details and a data sheet

RPCM Board

- Used w/SCAP board to provide "Reverse Patch" and Land-Line Control of Repeater
- Includes land line "answering" circuitry

- · Provides tremendous rejection of "out-of-band" signals w/out the usual loss! Can often be used instead of large. expensive cavity filters.
- Extremely helpful at sites with many nearby VHF transmiters to "filter-out" these 'out-of-band' signals.

CTC100 Rptr. COR Timer/Control Bd.

- · Complete solid state control for rptr. COR, "Hang" Timer, "Time-Out" Timer, TX Shutdown/Reset, etc.
- Includes Inputs & Outputs for panel controls & lamps

Repeater Tone & Control Bds.-For SCR1000/4000 & CTC1000/ID250 only

TRA-1 "Courtesy Tone Beeper" Board

- Puts out a tone beep apx. 1 sec. after RX sig. drops-thus allowing time for breakers
- Resets T.O. Timer after "beep"

TMR-1 "Kerchunker Killer" or "Time Out Warning Tone" Bd.

- For One of above 2 functions
- "Kerchunker Killer" provides adj. delay (0-10) sec.) for initial rptr. access. Auto-Reset at end of QSO.
- •T.O. Warning Tone provides alerting "warble tone" apx. 10 sec. before "time out."

PSM-1 Repeater Power Supply Mod Kit

- For SCR-1000 or SCR-4000
- Replaces Darlington Pass Tr.-for improved reliability
- Includes new overvoltage "Crowbar" shutdown circuit.
- Complete kit, w/assembled PC board. \$19.50 + \$2.50 SH.

ID250 CW ID & Audio Mixer Board

- Adjustable ID tone, speed, level, timing cycle.
- 4 Input AF Mixer & Local Mic amp.
- COR input & xmtr. hold circuits.
- CMOS logic: PROM memory—250 bits/channel.
- Up to 4 different ID channels!
- Many other features Factory Programmed

- 7 or 10 Wts: Output: 100⁻¹ Duty Cycle¹
- Infinite VSWR proof
- True FM for exc. audio quality
- New Design—specifically for continuous rptr. service
- Very low in white noise
- Spurious 70 dB Harmonics 60 dB.
- With 0005% xtal
- BA-10 30 Wt. Amp board & Heat Sink, 3 sec. L.P. Filter & rel pwr. sensor

SCT110 Transmitter Assembly

- SCT110 mounted in shielded housing.
- Same as used on SCR1000
- Completely assmbid. w/F.T. caps, SO239 conn.
- 7, 10 or 30 Wt. unit.

SCT410 UHF Transmitter Bd. or Assy.

- Similar to SCT110 8-10 Wts.
- Avail. w/ or w/o OS-18 Super High Stability Crystal Osc./Oven.
- BA-40 30W. min. UHF Amp. Bd. & Heat Sink.

TTC100 Touchtone

Control Board

- 3 digit ON, 3 digit OFF control of a single repeater function. Or. (optional) 2 functions (2 digits ON/OFF each).
- Can be used to pull in a relay, trigger logic, etc.
- Typically used for Rptr. ON/OFF, HI/LO Pwr. PL ON/OFF, Patch Inhibit/Reset, etc.
- Stable, anti-falsing design 5s Limit on access.
- For Add'I Function(s)—Add a "Partial TTC" Board.

COMMUNICATIONS CORP. Send for Data Sheets! V 68

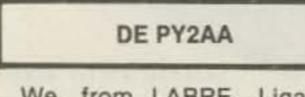
Norristown, PA 19401 • (215) 631-1710

LETTERS

AMATEUR RADIO DAY

About 40 amateurs live in this northwest area of Arkansas, around Rogers. We have secured through the Official Centennial Commission, Saturday, May 9, to be set aside as Amateur Radio Day, as part of the events during the summer. Please help us celebrate that day by working one of the Official Centennial Amateur Radio Stations. The K5BP call letters will be used on about 7,283 kHz LSB or 21,363 kHz USB from 1400 UTC to 2200 UTC. Send confirming QSL card with a #10 SASE to K5BP, Dept. 1881, General Delivery, Rogers AR 72756 to receive an Official Centennial Certificate.

> Glenn E. Webster W5VIX Rogers AR



We, from LABRE-Liga de Amadores Brasileiros de Radio about Dick's publications. We find we are being put on the spot by some of our customers after seeing Skip's editorial, and I am trying to feel out some of the more prominent members of the amateur fraternity to determine what their thoughts are on this whole issue.

Warren L. Spindler K2IXN Ham-Radio World, Inc. Oriskany NY

Yes, Warren, I have some thoughts on the Bash cheat books. I am not aware of ever having been enthusiastic about them. Indeed, I have refused from the first to allow Bash to advertise in 73, for which we are paying with the loss of about \$1,000 per month. I'd say that we are putting our money where my mouth is.

The editorial in HR about the Bash books was read with entertainment by many. If you will look back in the April, May, and June, 1980, issues of HR (and some in HRH), you'll find that their Ham Radio Bookstore advertised and sold the book they are now being righteous about. I refused to carry ads for the book or to handle it in our Radio Bookshop. As I understand it, HR was enthusiastic about the Bash books up until they got a call from the FCC. The FCC has been very uptight over the books and I have heard that they called Tenney of HR and put it on the line: If he wanted any more FCC information for his Half Right Reports, he should stop advertising for Bash. The ads stopped and the info to HRR continued. The Bash books are not much worse than the old ARRL Q & A manual in that they strongly encourage the memorization of answers rather than the understanding of theory. I feel that this is bad for those who suck in on this easy way to their first license. This is why my license manuals emphasize learning the theory rather than memorizing answers. Memory quickly fails...and any change of questions quickly confuses applicants. If the theory is understood, not only is any test simple but the foundation for going

ahead to higher classes of license has been laid.

The memory route leaves the Novice with no real comprehension of radio theory, so he is then committed to ever more difficult memorization as he goes for the General and Advanced licenses. His ignorance will immediately be perceived by anyone he talks with over the air, making the use of his license less than fun. You can't fool people into thinking you really are a ham when you aren't. They see through the sham.

The really sad part of all this is that there is nothing complicated about understanding the theory. We've had kids four years old able to comprehend it and pass the test. Yes, it takes a bit of time and thinking. You know, it is incredible how much effort people will devote to not having to think! You might get the idea that it is painful to think instead of it being one of the most exciting of human experiences.

Now, to answer your question ... if I were in your position, I would not sell the Bash books. —Wayne.

AN UNBIASED VIEW

less telephone" terminology and achievements were lost to the world by the stroke of a writer's pen, confusing knowledgeable men of both that time and even now! Luckily, Murrayites such as Hortin, Johnson, and many others, who know the real story, still exist.

It would appear that those two radio shack jocks, Riley Ray and William Call (also known as W4LMF and KJ4W respectively), should have known that "wireless telephone" is radio, no matter how you look at it, feel it, broadcast it, or just plain hear it, before tattling Murray's local gossip to the world.

Troy Cory Stubblefield, Grandson of N. B. Stubblefield, and son of Oliver Stubblefield Universal City CA

73 METHODS WORK

I've never written a letter to any magazine before, but I feel I must this time.

I have no technical background or training whatsoever that is electronics or radiorelated. In fact, until 1979 I didn't even know how to use a soldering iron! Using your 73 code tapes and theory courses, I have progressed from Novice to Extra class since July of 1979 (just passed Extra class exams January 7, 1981). That's a period of a little over 1½ years, and there is no way I could have done it without the help of your code tapes and study guides.

Emissao—are glad to announce that there has been set up a beacon, here in Sao Paulo—SP—on the six-meter band, for propagation research purposes.

The beacon is on 50.055 MHz and has an output power of 25 Watts. The antenna is an omnidirectional ground plane which is about 25 feet above the ground level, on the top of the League building.

The format transmitted is a long dash, along with "de" and the call: - de PY2AA.

We would very much appreciate any kind of report; they can be sent directly to PY2AA— Beacon Project, PO Box 22, 01000—Sao Paulo—SP, Brazil.

We will keep you informed on all free local beacon activity.

Hugo Adelino da Silva PY2DSQ Sao Paulo-SP-Brazil

AND WAYNE SAYS

There seems to be quite a controversy over Dick Bash's publications, and the fire was recently fueled by Skip Tenney's editorial. If I remember correctly, you were quite enthusiastic Just finished reading Larry Kahaner's excellent article, "Who Really Invented Radio?," but found it to be a "floppy copy" of hundreds of other writings, with the exception of a few new names with numbers identifying the modern-day authority of early radio.

Like many others, I also agree that America's N. B. Stubblefield invented, manufactured, and demonstrated a wireless device that transmitted and received both music and voice before anyone on this planet, and, like L. H. Hortin, I am tired of explaining that today's radio, as we know it, is Stubblefield's "wireless telephone" transmitter/receiver, and not Signor Marconi's dot and dash performer, or even Tesla's electrostatic transmitter.

Furthermore, English scientific publications such as yours really invented the word "radio" —several years after Stubblefield's famous broadcast demonstrations—to describe any and all sources of energy that radiated and/or created heat. The truth of the matter is that Stubblefield's scientific "wireI can't thank you enough for all that your organization has to offer. Your training and teaching aids are second to none. Keep up the good work and you'll make a lot of newcomers, like myself, very pleased.

Bob Burdick KA1DOS Ayer MA


PEKING TRAVELS


I read your article in this January's 73 and I thought I should mention that I was in China in December, 1979, and at that time I saw several allband radios in the communes.

In Shanghai, at the Children's Palace (for bright kids), there was a room where the students were assembling transistor radio kits.

I stayed at the Peking Hotel in

Continued on page 123





.

What's so new about the 902?

WARC Bands Factory Installed! Your FT-902DM won't be "obsoleted" when the new bands become available.

True Reading Frequency Counter! No need to recalibrate when changing bands or modes.

- Diode Ring Receiver Front End! The industry-standard dynamic range of the FT-901DM is now better than ever.
- Curtis 8044 IC Keyer! Full dot and dash memory are now provided on the built-in keyer.

What's more, the FT-902DM retains these great features of the '901:

- * Variable IF Bandwidth
- Built-in memory system
- * Audio peak CW filter
- * IF rejection tuning
- * SSB, CW, AM, FM and FSK

- * Digital plus analog readout
- * RF speech processor
- * Highly stable PLL local oscillator
- * Plug-in modular construction
- * AC and DC operation built in

The FT-902DM . . . designed to give you the competitive edge!

Price And Specifications Subject To Change Without Notice Or Obligation



YAESU ELECTRONICS CORP. 6851 Walthall Way, Paramount, CA 90723 • (213) 633-4007 Eastern Service Ctr., 9812 Princeton-Glendale Rd., Cincinnati, OH 45246 • (513) 874-3100



KENWOOD TR-7800

I have operated a lot of different two-meter rigs in my short life, and I am picky. When I first saw the Kenwood TR-7800 twometer FM transceiver at a show last year, I made several unkind remarks about the rig to my companions. "Ha!" I said. "Look at that ridiculous keyboard entry system. That won't work in the car!"

I now wipe the egg off my face and present my sincerest apologies to my friends, not to mention the poor tortured soul in the booth. This is one of the best two-meter rigs I have ever used! Kenwood has designed this rig to be at home in both base and mobile applications, which is no minor undertaking.

In a way, my first impression was right—the keyboard is not easy to use while driving. What I missed was that it is rarely necessary to use that keyboard at all. This rig is equipped with an extremely flexible memory system, which allows 15 frequencies and their transmitter offsets to be stored in memory and recalled with the push of a button on the microphone. The memories are maintained even when the power switch is off.

Add four AA nicads and the rig will remember your favorite frequencies when there isn't a 12-volt power supply for miles around. No more peering at a washed-out display while fighting rush-hour traffic. No more calling a friend feverishly while your rig is on the wrong offset. Groping for the MHz switch or the 5-kHz button also have been mercifully banished from the two-meter experience. In short, this rig offers just about everything the dedicated FMer could ask for—either in a mobile installation or as a base station.

Basic Performance

It's no use having all these sophisticated features if the basic performance isn't up to snuff. Before we go any further, let's examine the 7800's performance characteristics.


The 7800 is very compact, measuring only 6-7/8" wide, 2-1/2" high, and 8-1/16" deep. Electronic performance is excellent. Actually, the design of the receiver and transmitter sections of the 7800 is very similar to that of its older brother, the TR-7625. Many improvements have been made, but the basic design is a tried and proven one. There appears to be some additional filtering in the receiver to increase selectivity, and more reliable finals were used in the transmitter output stage.

Southern New Hampshire is not what could be considered an rf saturated area, so the fact that we never encountered any intermod problems doesn't mean too much. Still, all indications are that the 7800 should handle intermod at least as well as any other top-quality synthesized rig. Squelch action was very sensitive and sharp, more so than other popular rigs we have tested. The squeich control can be set barely above the noise threshold, and weak signals will open the squeich, but noise won't. Received audio is excellent, both through an external speaker and through the larger-than-usual built-in speaker. Since the built-in speaker is top firing, you won't have any problems if you mount the rig on a shelf or the transmission hump of a car. Transmitter deviation was set perfectly, as was the output of the DTMP encoder. The 73 repeater uses a digital tone decoder, and if the tone levels on a pad are set too high, the decoder rejects them. The TR-7800 has one of the few pads we have seen that doesn't need some adjustment to work properly. Transmitter output is rated at 25 Watts on high power. Our sample put out over 30 Watts throughout the entire 144-147-MHz range. Low-power output is internally adjustable and we set it at 2.5 Watts. The transmitter's final stage is protected against high swr by sampling reflected

power. As swr climbs, transmitter drive is reduced. I left the rig key-down with no load for over a minute, and the only thing that failed was my nerve. I figure that if anyone transmits for more than a minute without any antenna connected, it won't be Kenwood's fault if the finals blow!

Squelched receive current consumption was 0.4 A and maximum current required was 6 A in the high-power transmit mode. The rig draws about 3 mA even when the power switch is off to maintain the frequency and offset memories. Four AA nicad batteries can be installed inside the case to maintain the memories when the rig is completely disconnected from a power source. The nicads will maintain the memories for several days at a time and are automatically charged at 30 mA whenever the transceiver is on.

In short, the TR-7800 functions so well that its basic performance characteristics can safely be taken for granted. There is nothing temperamental about this rig, so you are free to enjoy its sophisticated bells and whistles. With no further ado, let's take a good look at those bells and whistles.




TR-7800 (front view) with Bird Ham-Mate® Thruline® Wattmeter.

Frequency Agility

The front panel is fairly simple and the controls are easy to understand. There are several methods of selecting an operating frequency on the 7800. The first is by entering the last four digits of the desired frequency on the keypad. 146.52 MHz would be entered as 6520. If operation other than simplex is desired, the offset also is entered via the keypad.

The second method of frequency selection is to scan through the band using the up/ down switches located on the microphone. The band can be scanned in 5- or 10-kHz steps, with an audio tone accompanying each step.

A third way to change frequencies is by depressing the SC button on the front panel. Don't ask me what SC means—I haven't a clue! What it does is automatically scan the band looking for signals. When it finds a signal, it pauses for about five seconds and then continues its scan. If you want the 7800 to come to a complete stop, you can press the transmit switch, the C button on the tone



Top view of TR-7800.

pad, or one of the scan buttons on the microphone.

Each time you change frequencies using one of the above methods, the 7800 reverts to the simplex mode. Let's suppose that you are operating on 146.76, with the transmitter offset set to - 600 kHz. If you scan up to 146.85, the rig will revert to simplex, and you'll have to punch the negative-offset button again. This would be annoying if there weren't yet a fourth method of frequency selection. This fourth method of tuning is one of the features that makes the TR-7800 a truly outstanding two-meter rig, and it deserves close examination. There are fifteen memories available to the 7800's operator and they hold the offset as well as the frequency. Memories 1 through 13 are programmed by entering the receive frequency and a standard offset (+,-, or simplex). Memories 0 and 14 allow the receive frequency and any transmit frequency to be entered separately, so you can operate on any repeater split. Memories are selectable from the scan switches on the microphone, the SC switch on the keypad, or rotary knob on the front of the rig. The large LED readout always displays the frequency of operation, and the smaller two-digit display tells which memory has been selected. The memories really enhance my enjoyment of two-meter activities. The ability to scan through 15 memories from the microphone makes this rig as safe in mobile use as a crystalcontrolled rig, yet it offers almost unlimited frequency options. Since the rig beeps every time it steps through a frequency, you can go from repeater to

repeater without even looking at the rig, much less touching it. The little keyboard also works fine, even with my large fingers, but the keyboard is a little too small to be used safely by the driver of a vehicle in motion.

The 15 memories also can be automatically scanned. When you use any rig in the bandscanning mode, it is always stopping on something that you don't want to hear. The 7800's memory scan feature allows you to be very selective about what you listen to.

More Features

English language. I would en- are v courage Kenwood to have their a sin manuals proofed and edited by than

a native speaker of English in

the future! A separate service

manual is also available, but it

wasn't ordered in time for review. Compulsive input checkers will be pleased with the momentary-contact "reverse" switch, which allows one to listen on the input frequency and transmit on the output frequency of a repeater. Priority channel operation is also available. When the priority Alert switch is depressed, the 7800 scans whatever frequency is programmed in channel 0 for activity every five seconds. If there is activity, the rig beeps to let you know. You can switch over to the priority channel by pushing the priority Operate switch. Handy, eh what! Also on the front panel is a tone switch. Activation of this switch supplies power to a usersupplied CTCSS encoder. Connections are provided inside the rig for ground, post-filter audio input, and +8V dc. The +8V dc is supplied only during transmit. The setup is tailor-made for a Communications Specialists encoder, but something could be home-brewed to fit in the space fairly easily. To those of you concerned that all of this flexibility may be unreliable, relax. I remember a radio (which shall remain nameless) that came out a few years ago offering most of the features of the TR-7800. This disaster was filled with acres of mechanical switches and TTL chips. Naturally, it ran extremely hot and was unreliable. The features of this rig and the TR-7800 may be similar, but the designs

Bottom view of TR-7800.

are worlds apart. The 7800 uses a single microprocessor rather than discrete logic chips, and its schematic positively reeks of conservative design. It's not at all unreasonable to expect the TR-7800 to stand up to the rigors of daily use and abuse better than more conventional synthesized rigs.

There are a lot of other details that quickly endear the TR-7800 to the jaded two-meter operator. Ever scratched up a rig when you stack your two-meter rig on top of other equipment in the ham shack? Kenwood thoughtfully included four rubber feet that screw into the bottom of the rig. The slide-in mounting bracket included with the rig is one of the slickest acts in town.

I already can hear the screams of protest from all you old codgers who were weaned on big Motorola microphones. Yes, the microphone is small, but it seems to have been carefully designed. Even my massive paws handle it with ease. There is a very good reason for Kenwood's little microphone—stickshift cars.

Ever try to jam 'er down into third with a big clunky microphone in your hand? Hard to do. You'll have no trouble shifting while holding on to the little Kenwood mike. Clearly, small microphones have arrived!

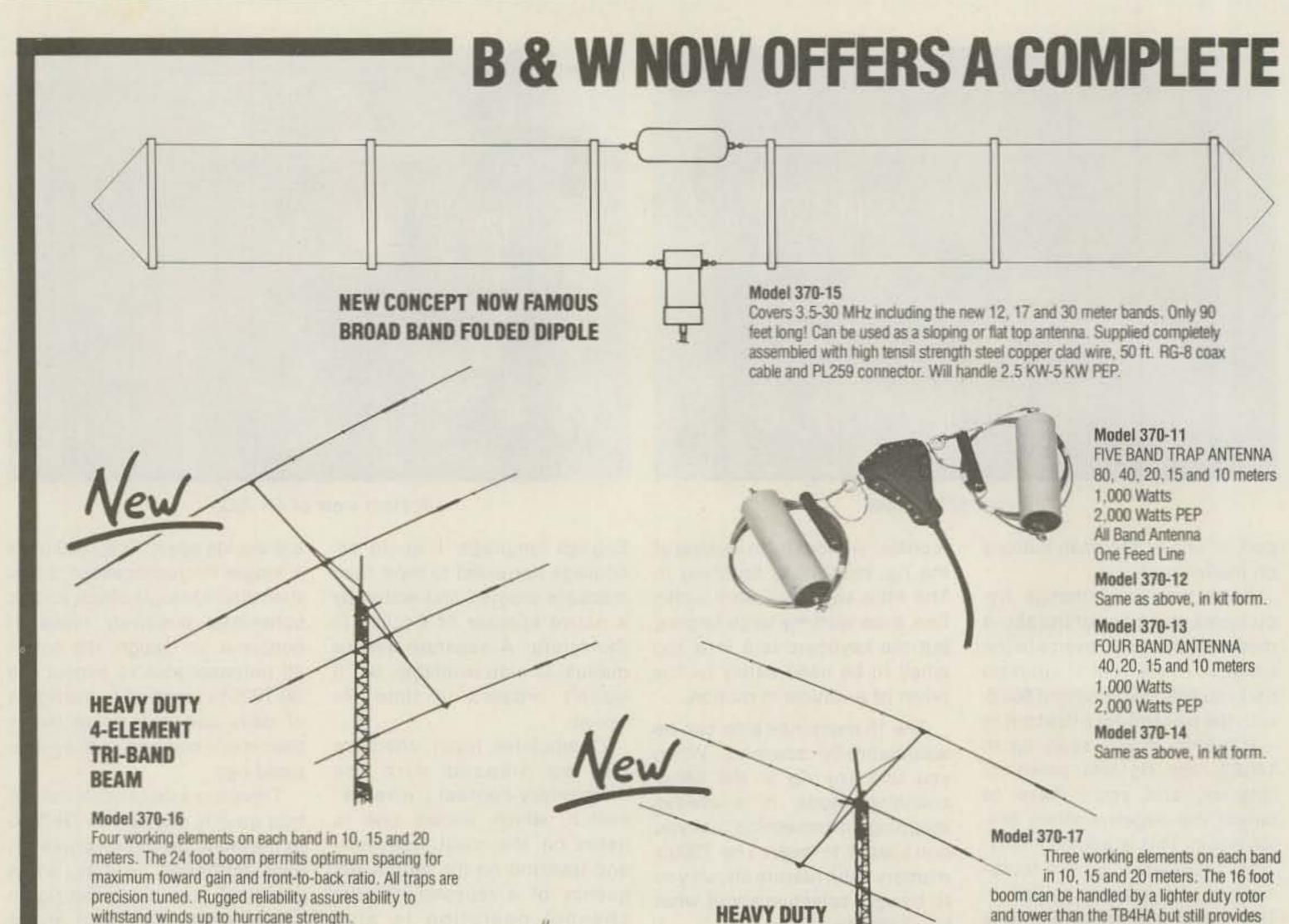
I have one complaint about the Kenwood microphone: It isn't equipped with a standard hang-up lug. It does have some kind of hook arrangement that is apparently popular in Japan, but since no mating hang-up clip is provided with the radio, you'll have to home-brew your own.

The instruction manual does a fairly good job of explaining how to connect and use the rig, and it contains a good schematic and block diagram. The manual would be a lot more effective if it made better use of the Many rigs have a front-panel layout that makes them difficult to operate in the dark. The knobs and switches on the TR-7800 are carefully shaped and placed for ease of use.

The microphone would need five pins to connect the ground, audio, scanning, and PTT lines to the rig, but the TR-7800 has six pins in its mike connector, leaving a spare for the inventive ham. One possible application that immediately comes to mind is the power connection for a touchtoneTM mike or an autodialer. Just connect 12 volts to the spare terminal in the mike connector and you're in business!

Conclusion

The TR-7800 is one of the most carefully thought out rigs I have ever used. Unlike many other synthesized rigs, the fancy features don't substitute for good performance. This rig's basic characteristics are beyond reproach, and I could explain



HEAVY DUTY 3-ELEMENT

and tower than the TB4HA but still provides excellent performance characteristics. Precision tuned traps are combined with

FOR COAXIAL-CABLE FEED

Waterproof, mechanically strong connection between a

coaxial feed line and the center of a dipole antenna.



Models 370-6, 370-7 ANTENNA WIRE No. 14 AWG (17/22)

370-6, 70' coil-370-7, 140' coil

50 ft. RG 8 Type coax cable.

73 Magazine · April, 1981 28

ANTENNA PRODUCT LINE

VERTICAL ANTENNAS

Model 370-30

Four band trap vertical for operation 40, 20, 15 and 10 meter band. 2000 PEP. Does not require counterpoise radials when using a standard eight foot ground rod (not supplied). VSWR not more than 1.5:1 at resonance. Includes slimline traps for use as a "flag pole". Overall length is 21 feet

ECONOMICAL 2-ELEMENT **TRI-BAND BEAM**

Model 370-18

Two working elements on each band in 10, 15 and 20 meters. The 6.5 foot aluminum boom can be easily raised on an inexpensive mast and operated with a standard TV rota-tor. Withstands winds up to 80 mph.

COAX SWITCHES

I	"flag pole". O	verall length is 21 feet.	Power		2 KW PEP	moderoro	oingie i oic	grounding of all unused positions.
10000	Model 370-3		Impeda VSWR		up to 150 MHz			Sixth switch
	10-80 meters	nd 370-32 Verticals on . All necessary wire and	Model 593	Single Pole	3 Position with grounding of all			position grounds all outputs. Radial mounted
		or 10-80 meter band.		Dimensions	unused positions 1-3/4" high, 5" wide, 3" deep	Model 550A	Single Pole	connectors. 5 position switch.
	Model 370-3			Mount	Wall or desk			Radial mounted connector.
	omnidirection	erformance with this al, low radiation angle,	Model 594	2 Pole 2 Position	1.0.000	Model 551A	2 Pole	2 position. Radial mounted
		ntenna. Requires small ace for either roof or		Dimensions	1-3/4" high, 5" wide, 3" deep	Model 550A-2	Single Pole	2 position switch.
		Hardware is included. ision set at the factory	Model 595	Mount Single Pole	Wall or desk 6 Position with		onigio i olo	Radial mounted
	for maximum	radiation efficiency on h low VSWR. Heavy duty	model 355	Single rule	grounding of all unused positions			connectors
	construction v	withstands winds up to		Dimensions	8-1/2" x 3-1/2" x	R. F. COAXIAL		TH BNC
I share the	100 mph.			Mount	Wall or desk	CONNECTORS		
	0-33 & 370-34 DD-ON Kit for model	s 370-	Model 375	Single Pole	6 position with grounding of all	Model 596	Single Pole	3 position with grounding of all
	-32 antennas.				unused positions		Dimensions	unused positions
4.					Axial mounted connectors.		Dimensions	1-3/4" high, 5" wide, 3" deep
PECEN	ING BALUNS	0	Model 590	Single pole	5 position, non-	Model 597	Mount Single Pole	Wall or desk 6 position with
					grounding type switch. Axial	110001 001	Sulfae Loio	grounding of all
RA		Freq. Range			mounted		Dimensions	unused positions 8-1/2" x 3-1/2" x
RC-781 70 ohms bai	to 90 ohms unbal 3.5	5-30 MHz	Model 590G	Single Pole	5 position with			2"
AC-783 200 ohms bal	to 50 ohms unbal 3.5	Construction and Construction of Construction			grounding of all unused positions.	allen -	Mount	Wall or desk
RC-785 600 ohms bal	to 50 ohms unbal 3.5	The second sec			Axial mounted		(PA)	375
BC-791 70 ohms bai	to 70 ohms unbal 3.1 to 70 ohms unbal 3.1	5-30 MHz	Model 592	Single Pole	2 position switch,	- Alter		_ 89
RC-793 200 ohms bal	to 70 ofirms unbal 3 5	the second s			non-grounding.	593	590G	8
	to 70 ohms unbal 3.5 to 70 ohms unbal 3.5				Axial mounted connectors.		-	E.
		in presented				55		595
				SMITTING		C22	9	Å
			Powe	r 2.5KW actors	-5KW PEP S0-239	551A	594	376
		Ċ.			Freq.	550A 11	2	U
	BALUNS		the second se	lard Impedance P ns bal to 50 ohms	the local sector of the lo	Fax	James &	550A-2
Comm	nercial & Indust		BC-2 50 ohm BC-3 50 ohm	is bal to 200 ohms is bal to 300 ohms	unbal 1 8-30 MHz	20k		- All
	MODELS AVAILABL		BC-4 50 ohm	ts bal to 600 ohms	unbal 3.5-30 MHz	U	4/33	
Sector and the sector of the s		IANCE					11	-03
B&W MODEL NO. (I HET-1K/50U/7008)	unbalanced) (balar 700	otims CAPACITY	17100 CT1-00				Ne P	
HFT-1K/50U/600B HFT-1K/50U/300B	50 ohms 600 300	ohms { 11KW Average 2KW PEP		E.		1 H		
HFT-1K/50U/2008 HFT-1K/70U/As Abovs	70 ohms as a	ohms J bove	BAR	KER &	WILLIAM	SON P11	D	TTT
HFT-5K-50U-7008 HFT-5K-50U-6008	600 i	ohms 7			AL STREET		(B	W)
HFT-5K/50U 3008	3001	ohms SKW Average 10KW PEP	in the polasi		L, PA 19007			
DE L'OU DOU LOUD	A REAL PROPERTY AND A REAL							
HFT-5K 70U As Above		bove			2, 111 10007	PROFE	SSIONAL QU	UALITY SINCE 1932



RADIO FREQUENCY FILTERS

Model Number	Intended Use	Power Capacity (Watts)	Impedance (Ohms)
423	6 Meter	100	- 50
427	Amateur Radio	1000	50
424	Amateur Radio	100	50
425	TVI Filter	1000	50
426		1000	70
422-15	Amateur 15 Meter	100	50
431-15	Radio Harmohic	1000	50
421-20	Amateur 20 Meter	100	50
430-20	Radio Harmonic	1000	50
420-40	Amateur 40 meter	100	50
429-40	Radio Harmonic	1000	50
419-80	Amateur 80 Meter	100	-50
428-80	Radio Harmonic	1000	50
422-2	Amateur 2 Meter Bandpass Filter	350	50

Model 376	Single Pole	5 position with grounding of all unused position Sixth switch position ground all outputs. Rad mounted connectors.
Model 550A	Single Pole	5 position switch Radial mounted connector.
Model 551A	2 Pole	2 position. Radia mounted connectors
Model 550A-2	Single Pole	2 position switch Radial mounted connectors

Reader Service—see page 82

every function to another ham in less than three minutes. I rarely see a piece of equipment that doesn't have some peculiar flaw that really aggravates me. The 7800 is one of the few that doesn't. If you are about to exchange some of your hardearned dollars for a two-meter rig, the Kenwood TR-7800 deserves your serious consideration.

For more information, contact Trio-Kenwood Communications, Inc., 1111 West Walnut, Compton CA 90220.

> Paul Grupp KA1LR 73 Staff

KANTRONICS MINI-READER

The age of functional miniaturization is upon us. Kantronics, well established for their reputation in amateur license training tapes and accessories, has released an ultra-compact version of their famous Field Day RTTY/Morse reader.

The Mini-Reader still possesses all of the features of its larger predecessor, but has been reduced to the approximate size of a standard calculator. Measuring only 5-3/4" W × 3-5/8" H \times 1-1/4"D, the Mini-Reader features 10 brilliant fluorescent characters. The display moves from right to left, Times-Square style, as the message writes across the full range of alphanumeric characters. The primary mode is its RTTY/CW reading capability. The Mini-Reader will follow the mark signal at 60, 66, 75, and 100 wpm-any shift. A sharp audio bandpass filter rejects cochannel interference and heterodynes, assuring accurate copy. For CW reception, the Morse function will automatically track 3-80 wpm, self-adjusting

to speed. Two of the characters may be used to display the Morse speed.

The Mini-Reader can be used as a code-practice display, assisting the user to develop a perfect fist. If your "v"s look like "e e e t" you have some work to do!

A built-in digital clock shows hours, minutes, and seconds, and may be used as a 24-hour timer as well. And for audio circuit design around the shack, the Mini-Reader can double as a frequency counter from dc to 79 kHz! Computer buffs will find the 100- and 300-baud ASCII a little fast to read, but isolated data sets can be stored and displayed.

We decided to give the Mini-Reader a thorough workout by coupling it to a Kenwood R-1000 general-coverage receiver and seeing how it would perform throughout the shortwave bands. One of the most pleasing observations was made right at the start: no RFI! The Mini-Reader switching circuitry was totally inaudible in the adjacent receiver, meaning that the days of RFI from RTTY demodulators have been relegated to the past, and they won't be missed!

In actual use, the Mini-Reader is simply affixed to an appropriate ac adapter (12 V dc at 240 mA) and plugged into the speaker or earphone jack of the receiver or transceiver. Frontpanel push-button selection allows the user to select the functions of his choice.

model-\$314.95!

We were told by Kantronics that the small size of the Mini-Reader was made possible by abandoning the pure digital circuitry of the earlier Field Day products and programming a microprocessor for control.

The Mini-Reader portends a new breed of microprocessor applications, and amateur radio will benefit from the wave of products.

For more information, contact Kantronics, 1202 E. 23 Street, Lawrence KS 66044. Reader Service number 479.

Robert Grove WA4PYQ Brasstown NC

THE UNIVERSAL COMMUNICATIONS 2300-MHZ DOWNCONVERTER KITS

Coffee cans, snow scooters, and stop-sign-shaped PC boards in every direction. That was the general situation when a group of friends and I recently purchased a number of the 2100-MHz downconverter kits from Universal Communications. These MDS, or pay-TV, converter kits were advertised in 73, and they seemed like an ideal way to try the rapidly growing frontier of microwave TV. We were not sure exactly what we were getting into, but the enticement of unique movies was definitely an incentive! I won't elaborate on our phone-order difficulties, but it soon became apparent that we were in a pileup with the rest of the U.S. in trying to place our order. Fortunately, we got through on the third day of trying. The downconverter kits arrived COD three days later. Fast! The Universal Communications kit consists of the PC board, all associated board parts, a short length of hardline coax which is used for the antenna, and very good instructions/information on microwave techniques. Construction began (immediately!) by winding three rf chokes on supplied resistors, then mounting all the components on the PC board. The board was then tack-soldered onto the back (bottom) of a onepound coffee can, with the hardline coax routed through a small hole into a whip antenna. This arrangement provided an approximate 11-dB gain over the basic whip, and perfectly mated the PC board to the coffee can. This one particular trademark,

we later learned, is what sets Universal Communications' boards apart from its competitors'.

Finally, the local oscillator's stripline was trimmed to the desired frequency range (a cutting chart was included) and a coax output cable was connected. (This single line feeds dc voltage to the converter while also feeding converter output to the TV set. Varying the voltage remote-controls downconverter tuning.) All six of us sequentially used a borrowed 0-to-16-volt power supply for checkout, and five converters worked the first time. The sixth unit was cleared soon thereafter, with simple soldering techniques being at fault. Each of us then modified existing 12-volt regulated power supplies using information supplied in the Universal Communications packet.

A day later, we were into studying microwave systems, components, and gain-improving techniques for fringe-area setups. Several nearby residents mysteriously lost their shiny, new garbage can lids around this time, then we found a local source of "snow scooters" and gain flourished. The "snow scooter," or "snow coaster," is an approximately three-foot, parabolicly-shaped dish which, when fitted with struts to support the coffee-can setup, provides approximately 18 dB of gain-and relatively good picture reception compared to the basic coffee-can or garbage-can-lid setup. Our personal observations revealed that previous pictures with sustantial snow were improved to almost snow-free quality, and each additional improvement of approximately one dB made further substantially noticeable improvements.

We found the brilliant fluorescent characters even easier to read than the LEDs of the larger and more expensive Field Day model. And even happier, the price of the Mini-Reader is \$150 less than the Field Day II SWL



Kantronics' Mini-Reader.

Gain improvement at these microwave frequencies, however, is-slow in happening: A larger dish helps; a higher-gain rf amplifier also helps. (Universal Communications also sells these transistors for \$15, and they are definitely worth it, unless one can wrangle a very high-gain/low-noise 50- or 75-dollar equivalent.) We also found that adding extra lengths of parallel conductors to the Universal Communications PC board capacitors and using lownoise microwave diodes provid-

30 73 Magazine • April, 1981

A superb frequency counter is frequently not counted-just because it doesn't have a high price-tag.




The truth is, our 8000B 1Gigahertz is an excellent counter. In fact, it's preferred by many engineers, technicians, and electronic enthusiasts. Not a single competitor on the market today can surpass our price/ performance ratio.

Three selectable gate times provide the measurement speed you need — and greater resolution. The resolution is further enhanced by our counter's 9-digit display.

BRIEF SPECIFICATIONS: Frequency Range: 10 Hz to 1 GHz (Model 8000B), 10 Hz to 600 MHz (Model 8610B); Timebase: Frequency: 10 MHz, Stability: ± 1 ppm (20 to 40C°.), Aging Rate: <1ppm/year; Sensitivity (adjustable): Input A < 15 mV to 100 MHz, Input B < 30 mV, 100 MHz to 1 GHz (Model 8000B), < 30 mV, 100 MHz to 600 MHz (Model 8610B); Gate Times: .1 sec., 1 sec., 10 sec.; Resolution: 0.1 Hz to 10MHz, 1 Hz to 100 MHz, 10 Hz to 1 GHz; Display: 9-digit LED 0.4"; Power Requirements: 4.5 to 6.5 VDC (4 C-cells) or optional AC adapter; Dimensions: 8" wide X 6.5" deep X 3" high (203 X 165 X 76 mm), 1.3 pounds (590 g) excluding battery.

And we've deliberately kept our prices down. First, we've refused to join everybody else in their high mark ups. Instead of "charge what the market will bear," for us it's "charge a fair price." Second, we sell what we manufacture, directly to <u>you</u>. So extra costs of extra steps are automatically eliminated. Third, we have to build a lot of frequency counters to meet the demand. Because we do sell so many, we don't have to charge a high price to make a profit.

And about quality Sabtronics frequency counters always have the most innovative features available. For example, our 8000B 1 Gigahertz Frequency Counter has a 10 Megahertz precision crystal timebase. But most important, the 8000B, using the most advanced LSI circuitry, has a guaranteed sensitivity of 30 millivolts up to 1 Gigahertz, with 20 millivolts typical. The three-stage differential amplifier IC makes this possible. Altogether, the 8000B uses only 6 IC's, making the chance of failure virtually nonexistent.



Like the 8000B, Sabtronics' 8610B is a high-quality precision frequency counter. It features only 4 IC's, and offers a frequency range up to 600 Megahertz.

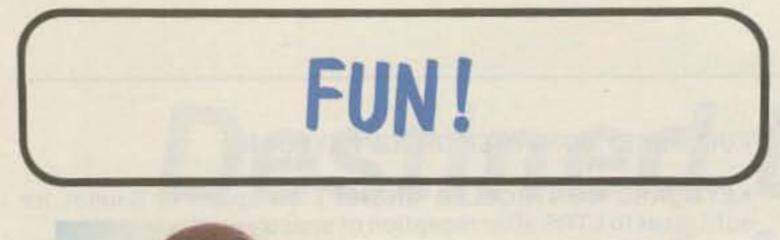
The cases of both counters are high strength impact-resistant ABS plastic. Elegant but very rugged. Sabtronics doesn't believe in skimping on the high quality construction that brings excellent performance. But we're not about to charge a high price just because we could get it!

Send in the coupon and order your new frequency counter now. Credit card holders may call.

Making Performance Affordable



Sabtronics International, Inc	., 5709 N. 50th Street, Tam	npa, FL 33610, (81	3) 623-2631.
Please send me the following:			
Model 8000B 1 GHz Frequen	ncy Counter(s), Assembled @ \$19	99.00 each	. \$
Model 8610B 600 MHz Frequ	ency Counter(s), Assembled @	\$149.00 each	. \$
Shipping and handling, \$6.0	0 per unit*		\$
10% deposit for C.O.D. order	rs		5
Florida residents add 4% Sa	les Tax		. \$
l enclose 🗆 check 🔲 money order	. (Allow two to three weeks for pe	ersonal checks to clea	ur.)
Charge: Visa Master Charge			
Account No.		Exp. Date	
Name			
Address			and the second second
City	State	ZIP	
U.S. only. Canada \$7.50; overseas			





John Edwards KI2U 78-56 86th Street Glendale NY 11385

Shortwave listening? Why not! While SWLing may not be a part of amateur radio, there's no denying the very close relationship between the two hobbies. While CBing may have usurped SWLing as the main gateway to ham radio, thousands still get their first taste of hobby radio by listening to the international shortwave giants on a portable radio. In any event, it's a well-known fact that many hams are closet SWLs. As a matter of fact, more than one prominent DXer has been known to guard his top shortwave QSLs as jealously as many of his most-prized ham pasteboards.

So, whether the closest you get to shortwave listening is fighting the BBC World Service on 40, or if you regularly scan 41, 19, and 13 meters more often then 40, 20, and 15, the world of SWLing is something we should all know a little more about.

ELEMENT 1—CROSSWORD PUZZLE (Illustration 1)

- Belonging to RAI 3
- 4 Below shortwave
- Former clandestine island 5
- Tenth month (abbr.) 6
- HCJB's continent 7
- Sudanese prefix 9
- Immediately 11
- Return postage requested 16 (abbr.)
- Telegraphic regret 18
- Broadcast outlet (abbr.) 19
- Radiotelegraphic code 22 (abbr.)
- Logging stations can be 23 hard
- Old boy (abbr.) 25
- To desire QSL 26
- Morse "good night" 29

ELEMENT 2—MATCHING

While not "shortwave" in a strict technical sense, listening to distant broadcast-band stations is an activity stretching back over 60 years. Here, match the call of the station to its QTH. All stations listed run 50 kW and operate 24 hours a day. All have been licensed since the earliest days of broadcasting.

Co	lumn A		Column B
1)	KDKA	A)	Atlanta GA
2)	WOR	B)	Nashville TN
3)	WWL	C)	Portland OR
4)	KGO	D)	Denver CO
5)	KSL	E)	Spokane WA
6)	KNX	F)	San Francisco CA
7)	WBT	G)	Des Moines IA
8)	WJR	H)	Rochester NY
9)	WSB	1)	Los Angeles CA
10)	WGN	J)	Pittsburgh PA
11)	WLW	K)	Ann Arbor MI
12)	WSM	L)	Philadelphia PA
13)	КОВ	M)	Salt Lake City UT
14)	KOA	N)	Cincinnati OH
15)	KYW	0)	Albuquerque NM


Across

- Belonging to a famous Soviet station
- 8 Typical shortwave mode 24 (abbr.)
- Announced 9
- Skyhook (abbr.) 10
- Shortwave "boundaries" 12 30 (abbr.)
- 31 Signal skipping zone (abbr.) 13
- Not me, but 14
- SWL's bible (abbr.) 15
- Signal attenuation 17
- DX signals usually travel 20 over this
- Radio interference (abbr.) 21

- VOA's Delano transmitter's 22 state (abbr.)
- Time station 23
- High antenna location
- Receiver (abbr.) 27
- British radio organiza-28 tion-not BBC (abbr.)
- Greek (abbr.) 29
 - 23 across' state (abbr.)
 - VOA's IS-"
 - Doodle"
- Amateur roundtable (abbr.)

Down

- U.S. propaganda station
- Morning (abbr.) 2



16)	WHO	
17)	WBZ	
18)	KXL	
19)	KGA	
20)	WHAM	

1)

2)

3)

4)

5)

New Orleans LA P) Boston MA

- Q)
- Detroit MI R)
- New York NY S)
- Chicago IL T)
- Charlotte NC U)

ELEMENT 3—SCRAMBLED WORDS

Unscramble these words dealing with shortwave listening:

catsodrab tandlicense titieslui plisrotac dabn tisecmod letnis gropram sucim losegiuri tarlveni gaugelan tenrenvomg granpopada renegein servosae breactila nefgoir arlye tactis

ELEMENT 4-TRUE-FALSE

	True	False
Israel radio has broadcast in the slow-scan television		
mode. Radio Moscow regularly		
broadcasts on 40-meters a show about amateur radio.		
Private interests aren't al-		
lowed to operate shortwave broadcast stations in the U.S.		
Utility stations are owned by		
public utilities such as power and water companies.		
The planet Jupiter can be		
heard daily on 18, 22, and 27 MHz.		

Illustration 1.

Mar AZDEN® PCS 3000 BLAZING THE FRONTIER OF MICROCOMPUTER COMMUNICATIONS



2-METER FM TRANSCEIVER



INTRODUCTORY PRICE

COMPARE THESE FEATURES WITH ANY UNIT AT ANY PRICE

- 8 MHZ FREQUENCY COVERAGE, INCLUDING CAP/MARS BUILT IN: Receive and transmit 1 42.000 to 1 49.995 MHz in selectable steps of 5 or 10 kHz.
 COMPAREI
- SIZE: Unbelievable! Only 6¾" by 2¾" by 9¾". COMPARE!
- MICROCOMPUTER CONTROL: All frequency control is carried out by a microcomputer.
- MUSICAL TONE ACCOMPANIES KEYBOARD ENTRIES: When a key is pressed, a brief musical tone indicates positive entry into the microcomputer. COMPARE!
- PUSHBUTTON FREQUENCY CONTROL FROM MICROPHONE OR PANEL: Frequency is selected by buttons on the front panel or microphone.
- 8 CHANNEL MEMORY: Each memory channel is reprogrammable and stores the frequency and offset. Memory is backed up by a NICAD battery when power is removed.
- INSTANT MEMORY 1 RECALL: By pressing a button on the microphone or front panel, memory channel 1 may be accessed immediately.
- MEMORY SCAN: Memory channels may be continuously scanned for quick location of a busy or vacant frequency.
- PROGRAMMABLE BAND SCAN: Any section of the band may be scanned in steps of 5 or 10 kHz. Scan limits are easily reprogrammed.
- DISCRIMINATOR SCAN CONTROL (AZDEN EXCLUSIVE PATENT): The scanner stops by sensing the channel center, so the unit always lands on the correct frequency. COMPARE this with other units that claim to scan in 5-kHz steps!
- THREE SCAN MODES WITH AUTO RESUME: "Sampling" mode pauses at busy channels, then resumes. "Busy mode stops at a busy channel, then resumes shortly after frequency clears. "Vacant" mode stops at a vacant channel and resumes when signal appears. If desired, auto resume may be prevented by pressing one button. COMPARE!
- REMOTABLE HEAD: The control head may be located as much as 15 feet away from the main unit using the optional connecting cable. COMPAREI 5

- PL TONE OSCILLATOR BUILT IN: Frequency is adjustable to access PL repeaters.
- MICROPHONE VOLUME/FREQ. CONTROL: Both functions may be adjusted from either the microphone or front panel.
- NON-STANDARD OFFSETS: Three accessory offsets can be obtained for CAP/MARS or unusual repeater splits. CAP and Air Force MARS splits are BUILT IN! COMPARE!
- 25 WATTS OUTPUT: Also 5 watts low power to conserve batteries in portable use.
- GREEN FREQUENCY DISPLAY: Frequency numerals are green LEDs for superior visibility.
- RECEIVER OFFSET: A channel lock switch allows monitoring of the repeater input frequency. COMPAREI
- SUPERIOR RECEIVER: Sensitivity is better than 0.28 uV for 20-dB quieting and 0.19 uV for 12-dB SINAD. The squelch sensitivity is superb, requiring less than 0.1 uV to open. The receiver audio circuits are designed for maximum intelligibility and fidelity. COMPARE!
- ILLUMINATED KEYBOARD: Keyboard backlighting allows it to be seen at night.
- TRUE FM, NOT PHASE MODULATION: Transmitted audio quality is optimized by the same high standard of design and construction as is found in the receiver. The microphone amplifier and compression circuits offer intelligibility second to none.
- OTHER FEATURES: Dynamic microphone, built-in speaker, mobile mounting bracket, external remote speaker jack (head and radio) and much, much more. All cords, plugs, fuses, microphone hanger etc. included. Weight: 6 lbs.
- ACCESSORIES: CS-ECK 15-foot remote cable ... \$35.00. CS-6R 6-amp ac power supply ... \$59.95. CS-AS remote speaker ... \$18.00. CS-TTK touchtone* microphone kit (wired and tested) ... \$39.95.

AMATEUR-WHOLESALE ELECTRONICS ORDER NOW TOLL FREE 8817 S.W. 129th Terrace, Miami, Florida 33176 Telephone (305) 233-3631 • Telex: 80-3356 HOURS: 9 - 5 Monday thru Friday • U.S. DISTRIBUTOR • DEALER INQUIRIES INVITED

CREDIT CARD HOLDERS MAY USE OUR TOLL FREE ORDERING NUMBER.

When it comes to AMATEUR RADIO QSL's ...

it's the **ONLY BOOK! US or DX Listings**

1981 callboo **NOW READY!**

Here they are! The latest editions. Worldfamous Radio Amateur Callbooks, the most respected and complete listing of radio amateurs. Lists calls, license classes, address information. Loaded with special features such as call changes, prefixes of the world, standard time charts, worldwide QSL bureaus, and more. The U.S. Edition features over 400,000 listings, with over 100,000 changes from last year. The Foreign Edition has over 300,000 listings, over 90,000 changes. Place your order for the new 1981 Radio Amateur Callbooks, available now.



Morse Reception: 6-55 wpm standard (simple user adjustment for higher speeds). Automatic speed tracking & word space adjustment.

	Each	Shipping	Total
US Callbook	\$17.95	\$2.55	\$20.50
Callbook	\$16.95	\$2.55	\$19.50

Order both books at the same time for \$37.45 including shipping.

Order from your dealer or directly from the publisher. All direct orders add \$2.55 for shipping. Illinois residents add 5% sales tax.

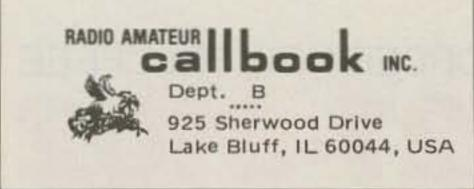


SPECIAL LIMITED OFFER! Amateur Radio **Emblem Patch** only \$2.50 postpaid

Pegasus on blue field, red lettering, 3" wide x 3" high. Great on jackets and caps. Sorry, no call letters.

ORDER TODAY!

V61



RTTY/ASCII Operation: Decodes RTTY (45, 50, 57, 74, 100 Baud) and ASCII (110 & 300 Baud), Auto CR/LF, automatic threshold control, selectable unshift on space, limiter is switch selectable, solid state tuning "meter". Demodulator has 3 fixed shifts and 1 tunable shift, user selectable printer outputs in ASCII or Baudot for all modes with crystal controlled baud rate generator. RS232, TTL & isolated loop outputs. User adjustable autostart. Price

Video Display Formats

(User Selectable)

16 lines x 32 characters, 16 lines x 72 characters, 25 lines x 32 characters, 25 lines x 72 characters 50 or 60 Hz operation. Cursor, on or off

Built-in 115/230v power supply

or See These Dealers

Cohoon Amateur Supply

Hopkinsville, Kentucky 42240

White Rock, B.C. Canada V4B1N8

Dialta Amateur Radio Supply

Rapid City, South Dakota 57701

Germantown Amateur Supply

×35

Memphis, Tennessee 38112

307 McLean Avenue

(502) 886-4534

(604) 535-3058

212 48th Street

(605) 343-6127

1-800-238-6168

3202 Summer Avenue

Colmay Products

14903 Beachview Ave.

Gilfer Associates, Inc. 52 Park Avenue Park Ridge, New Jersey 07656 (201) 391-7887

Global Communications 606 Cocoa Isles Blvd. Cocoa Beach, Florida 32931 (305) 783-3624

Ham Radio Center 8342 Olive Blvd. St. Louis, Missouri 63132 1-800-325-3636

Michigan Radio 38270 Mast Mt Clemens, Michigan 48045 (313) 469-4656



Manufactured by:

DIGITAL ELECTRONIC SYSTEMS, INC.

1633 Wisteria Court • Englewood, Florida 33533 • 813-474-9518

FOB factory



N & G Distributing 7285 NW 12th Street Miami, Florida 33126 (305) 592-9685, 763-8170

Radio World Terminal Building Oneida County Airport Oriskany, New York 13424 (315) 736-0470 1-800-448-9338

Ray's Amateur Radio 1590 U.S. Highway 19 South Clearwater, Florida 33516 (813) 535-1416

Universal Amateur Radio 1280 Aida Drive Reynoldsburg, Ohio 43068 (614) 866-4267



on *DRAKE *YAESU *DENTRON *COLLINS *ICOM ***TEN-TEC *INFO-TECH** *SWAN *TEMPO OUR PRICE S R G H **CALL TOLL - FREE** -800-325-363MAMRADIO CENTER - 32 master charge 8340-42 Olive Blvd. • P.O. Box 28271 • St. Louis, MO 63132

GOODD

Reader Service—see page 82

73 Magazine • April, 1981 37



NEW MFJ KEYBOARD

The all-new MFJ Keyboard Keyer, model MFJ-494, is a fullfledged keyboard that sends CW, Baudot, and ASCII, with 50-character text buffer, 30-character programmable message memory, 4 automatic messages, 2 random-code practice modes, speed and buffer metering, back-space delete function, and buffer memory hold function; just plug it in your paddle and it's a full-function keyer.

Simple one- or two-keystroke combinations execute all commands.

The 50-character text buffer can be filled prior to sending (preprogrammed) or it can be filled at any given speed if you type faster than the code is being sent. When the buffer approaches full, the sidetone pitch changes and a red LED comes on to warn you to slow down to prevent buffer overflow.

The 30 characters of programmable memory provide enough memory for contester or DXer when used in conjunction with the 4 automatic messages contained in the keyboard. The 4 automatic messages let you call CQ, CQ TEST, QRZ, and ID without using all of your programmable memory.

Two code-practice modes let you work on your code proficiency. The first mode is pure random code with random-length groups. The second mode is 5-letter groups with 8 separate repeatable lists (with answers) to check your learning progress. Space between letters may be expanded to improve recognition in both modes, and in the second mode you may select alphabet only or alphanumeric plus punctuation.

A meter tells you your sending speed (speed may be set be-



The MFJ-494 Keyboard Keyer.

fore sending begins), or you may just push a button and the meter tells you how much buffer you have used and how much you have left.

The model 494 will forgive you for making errors while the buffer is in use. To correct an error, simply backspace over the error and resume typing.

A buffer memory-hold function lets you hold the buffer memory or pause without losing the buffer. You can send with paddles while the buffer is being held; this makes possible operating full break-in.

A push-button lets you key your rig continously for tuning and testing, and a 2-keystroke combination gives you continuous dits for tuning and testing that extends the life of your finals.

The keyboard is also a fullfunction keyer. Just plug in your

Continued on page 122

GET READY FOR PHASE III with KLM We've got the whole package!

The time to prepare is NOW. Whether you're already serious about satellite communications, or considering the new Phase III worldwide DX opportunities for the first time, KLM has what you'll need. A prime example is our 420 - 450 MHz 18 element Circular Polarized antenna. Designed for optimized communications through OSCAR 9, the 420-450-18C puts the lid on flutter and multi-path fading. And, with it's typical KLM broadband response, the 18C also meets the critical needs of DX'ers, ATV'ers, and the 440-450 FM group. Totally new engineering and construction techniques put the KLM 420-450-18C head and shoulders above any competition. The optional CS-2 circularity switcher delivers fingertip control of circularity (RHC-LHC) right to your shack!

We didn't stop with the 18C. There's our Echo 70 transceiver, PA15-110CL linear power amplifier, 144-150-16C circular antenna and switcher, elevation and azimuth rotators, preamps and converters, "Great Little Towers," and more. <u>YOUR</u> SATELLITE STATION IS AS CLOSE AS YOUR KLM DEALER. Give him a call. For complete information contact:

KLM P. O. Box 816, Morgan Hill, CA 95037

KLM's 420-450-18C

DAIWA Communications Essentials

SWR & POWER METERS

Simultaneous SWR/Forward & Reflected Power Readings

Tolerance: ±10% full scale Input/output Impedance: 50 Ohms Connectors: SO-239

Model CN-620B (New 2 Kw Scale)



Frequency Range: 1.8—150 MHz SWR Detection Sensitivity: 5 Watts min. Power: 3 Ranges (Forward, 20/200/2000 Watts) (Reflected, 4/40/400 Watts) Dimensions: 165 x 75 x 97 mm; 6.5 x 3 x 4 in.

Model CN-720B (New 2 Kw Scale)



Frequency Range: 1.8—150 MHz SWR Detection Sensitivity: 5 Watts min. Power: 3 Ranges (Forward, 20/200/2000 Watts) (Reflected, 4/40/400 Watts) Dimensions: 180 x 120 x 130 mm; 7 x 4.75 x 5 in.

Model CN-630



Frequency Range: 140—450 MHz SWR Detection Sensitivity: 5 Watts min. Power: 2 Ranges (Forward, 20/200 Watts) (Reflected, 4/40 Watts) Dimensions: 180 x 85 x 120 mm; 7.12 x 3.37 x 4.75 in.





A.A. Trading to the state of th

Frequency Range: 3.5—30 MHz (Including WARC Bands) Power Rating: 500 Watts PEP Internal Dummy Load: 50 Watts/1 Minute Impedance Matching: 15-250 Ohms to 50 Ohms Resistive Input Power Required for Automatic Tune: 1, 5 or 10 Watts (Set by rear panel switch)

Tune-up Time: 45 Seconds Max. Power Requirement: 13.8 VDC/.2 Amp

RF Speech Processor Model RF-440



Talk Power: Better than 6 dB Clipping Threshold: Less than 2 mV at 1 kHz Panel Meter indicates clipping level Bandwidth: 2200 Hz at 6 dB down Frequency Response: 300-3000 Hz at 12 dB down Distortion Less than 3% at 1 kHz, 20 dB clipping Output Level: More than 50 mV at 1 kHz Coaxial Switches

Power Rating: 2.5 kW PEP, 1 kW CW Impedance: 50 Ohms Insertion Loss: Less than .2 dB VSWR: 1:1.2 Maximum Frequency: 500 MHz Isolation: Better than 50 dB at 300 MHz; better than 45 dB at 450 MHz; adjacent terminal Unused terminals grounded Connectors: SO-239

4 Position/Model CS-401



2 Position/Model CS-201



Exclusive USA agent for these units; inquiries invited.

Write for literature.



J. W. Miller Division BELL INDUSTRIES -308

19070 REYES AVE. P.O. BOX 5825 COMPTON, CALIFORNIA 90224

Phone: (213) 537-5200

CUBIC'S ALL BAND ASTRO-103

A new name, a new look, and a new standard of performance in ham radio!

(and you don't have to be a computer expert to use it!)

ALL BANDS INST AND OPERATING 160 thru 10 including WARC b	<u>;</u> !	DUAL ultra stable PTO's	Fast break-in (QSK)	RTTY VOX	Jack for separate receive antenna	Fully variable AGC decay	Dual 8-pole filters. 1.4:1 shape factor -6 to -100dB	True Passband Tuning with width and position indicators
Built-in VSWR meter	CW out pulse st — hard	haping I	Sophisticated Noise Blanker	Speech Processor	Noise Flo	nal Dynamics oor -132dBm intercept +15dBr	RF/IF Gain Controls m	Optional CW Narrow Crystal Filter







ASTRO-103 — The Professional Ham Rig.

The Cubic ASTRO-103 expands on the highly acclaimed ASTRO-102BXA with the addition of the most asked for features — RTTY, an input connector for a separate receive antenna, and of course, ALL BAND coverage from 160 through 10 meters, including the new bands at 10, 18, and 24.5 MHz. All bands are operating *now*, nothing to buy later, and of course WWV is covered.

With the optional 400Hz crystal filter installed, which cascades with one of the 8-pole I.F. filters and can be moved through the passband, along with QSK provisions, the ASTRO-103 is the CW operator's dream!

Performance under high cross mod conditions found in todays' crowded bands is second to none. With dual independent high stability PTO's for split band DX and all its other features, the ASTRO-103 is the result of American Technology and American Quality combined to bring the best to the American Amateur.

CUBIC — Success Built on Excellence

Cubic Corporation with over 3,500 employees world-wide, including more than 1200 scientists, engineers and technicians, has more than one million square feet under roof.

Established in 1951 the company has grown and expanded in high technology fields, including computer based automatic fare collection systems, electronic countermeasures, supersonic pilot training and other defense and space systems, electronic positioning devices and, of course, communications. New Cubic Amateur products reflect this heritage of excellence and is your assurance of the strength and resources to support your purchase in the years to come.



Another member of the ASTRO family, the ASTRO-150, has been highly acclaimed as the ideal Mobile/Base station. With microprocessor control, VRS tuning and microphone scanning, the ASTRO-150A led the way for competitive radios now appearing on the market.



The ASTRO-102BXA provides basically all the fine performance of the ASTRO-103 at a lower cost, but less the WARC bands, which of course may be added later if desired.

CUBIC -70 COMMUNICATIONS,INC.

305 Airport Road, Oceanside, CA 92054 (714) 757-7525

Yesterday you could admire all-band digital tuning in a short wave receiver.* Today you can afford it.



Tune in the Panasonic Command Series™ top-of-the-line RF-4900. Everything you want in short wave at a surprisingly affordable price. Like fluorescent all-band readout with a five-digit

frequency display. It's so accurate (within 1 kHz, to be exact), you can tune in a station even before it's broadcasting. And with the RF-4900's eight short wave bands, you can choose any broadcast between 1.6 and 31 MHz. That's all short wave bands. That's Panasonic.



RF-2900

And what you see on the outside is just a small part of what Panasonic gives you inside. There's a double superheterodyne system for sharp reception stability and selectivity as well as image rejection. An input-tuned RF amplifier with a 3-ganged variable tuning capacitor for excellent sensitivity and frequency linearity. Ladder-type ceramic filters to reduce frequency interference. And even an antenna trimmer that changes the front-end capacitance for reception of weak broadcast signals.

To help you control all that sophisticated circuitry, Panasonic's RF-4900 gives you all these sophisticated controls. Like an all-gear-drive tuning control to prevent "backlash." Separate wide/narrow bandwidth selectors for crisp reception even in crowded conditions. Adjustable calibration for easy tuning to exact frequencies. A BFO pitch

> control. RF-gain control for improved reception in strong signal areas. An ANL switch. Even separate bass and treble controls.

And if all that short wave isn't enough. There's more. Like SSB (single sideband) amateur radio. All 40 CB channels. Ship to shore. Even Morse communications. AC/DC operation. And with

Panasonic's 4" full-range speaker, the big sound of AM and FM will really sound big. There's also the Panasonic RF-2900. It has most of the features of the RF-4900, but it costs a lot less.

The Command Series from Panasonic. If you had short wave receivers as good. You wouldn't still be reading. You'd be listening.

"Short wave reception will vary with antenna, weather conditions, operator's geographic location and other factors. An outside antenna may be required for maximum short wave reception.





Courtesy of AMSAT

The OSCAR satellites are subject to atmospheric drag, of course, and the present period of intense solar activity has accentuated the problem. During this period, our sun has been expelling huge numbers of charged particles, some of which find their way into the Earth's upper atmosphere, increasing the density (and thus the drag) there. It is through this region that the OSCARs must pass. OSCAR 8, in a lower orbit than OSCAR 7, is the more seriously affected of the two.

If the drag factor is not considered when OSCAR calculations are performed, long-range orbital projections will be in error. For example, by the end of 1979, OSCAR 8 was more than 20 minutes ahead of some published schedules. The nature of orbital mechanics is such that extra drag on a satellite causes it to move into a lower orbit, resulting in a shorter orbital period. Thus, the satellite arrives above a given Earthbound location earlier than predicted.

Using data supplied to us by Dr. Thomas A. Clark W3IWI of AM-SAT, the equatorial crossing tables shown here were generated with the aid of a TRS-80TM microcomputer. The tables take into account the effects of atmospheric drag and should be in error by a few seconds at most.

The listed data tells you the time and place that OSCAR 7 and OSCAR 8 cross the equator in an ascending orbit for the first time each day. To calculate successive OSCAR 7 orbits, make a list of the first orbit number and the next twelve orbits for that day. List the time of the first orbit. Each successive orbit is 115 minutes later (two hours less five minutes). The chart gives the longitude of the day's first ascending (northbound) equatorial crossing. Add 29° for each succeeding orbit. When OSCAR is ascending on the other side of the world from you, it will descend over you. To find the equatorial descending longitude, subtract 166° from the ascending longitude. To find the time OSCAR 7 passes the North Pole, add 29 minutes to the time it passes the equator. You should be able to hear OSCAR 7 when it is within 45 degrees of you. The easiest way to determine if OSCAR is above the horizon (and thus within range) at your location is to take a globe and draw a circle with a radius of 2450 miles (4000 kilometers) from your QTH. If OSCAR passes above that circle, you should be able to hear it. If it passes right overhead, you should hear it for about 24 minutes total. OSCAR 7 will pass an imaginary line drawn from San Francisco to Norfolk about 12 minutes after passing the equator. Add about a minute for each 200 miles that you live north of this line. If OSCAR passes 15° east or west of you, add another minute; at 30°, three minutes; at 45°, ten minutes. Mode A: 145.85-.95 MHz uplink, 29.4-29.5 MHz downlink, beacon at 29.502 MHz. Mode B: 432.125-.175 MHz uplink, 145.975-.925 MHz downlink, beacon at 145.972 MHz.

At press time, OSCAR 7 was scheduled to be in Mode A on odd numbered days of the year and in Mode B on even numbered days. Monday is QRP day on OSCAR 7, while Wednesdays are set aside for experiments and are not available for use.


OSCAR 8 calculations are similar to those for OSCAR 7, with some important exceptions. Instead of making 13 orbits each day, OSCAR 8 makes 14 orbits during each 24-hour period. The orbital period of OSCAR 8 is therefore somewhat shorter: 103 minutes.

To calculate successive OSCAR 8 orbits, make a list of the first orbit number (from the OSCAR 8 chart) and the next thirteen orbits for that day. List the time of the first orbit. Each successive orbit is then 103 minutes later. The chart gives the longitude of the day's first ascending equatorial crossing. Add 26° for each succeeding orbit. To find the time OSCAR 8 passes the North Pole, add 26 minutes to the time it crosses the equator. OSCAR 8 will cross the imaginary San Francisco-to-Norfolk line about 11 minutes after crossing the equator. Mode A: 145.85-.95 MHz uplink, 29.4-29.50 MHz downlink, beacon at 29.40 MHz. Mode J: 145.90-146.00 MHz uplink, 435.20-435.10 MHz downlink, beacon on 435.090 MHz.

OSCAR 8 is in Mode A on Mondays and Thursdays, Mode J on Saturdays and Sundays, and both modes simultaneously on Tuesdays and Fridays. As with OSCAR 7, Wednesdays are reserved for experiments.

exernation of the		an application	FOR APRIL	Contra la la		an one and a lot	FOR APRIL	OSCAR 7 OF		IFORMATION		OSCAR 8 OI		a summerse	a series and
RBIT .	DATE	TIME (GMT)	EQ. CROSSING (DEGREES WEST)	ORBIT .	DATE	TIME (GMT)	EQ. CROSSING (DEGREES WEST)	ORBIT .	DATE	TIME (GMT)	EQ. CROSSING (DEGREES WEST)	ORBIT .	DATE	TIME (GRT)	EQ. CROSSING (DEGREES WEST
29169	1	8032:20	85.4	15658	1	#122:17	78.8	29545	1	8858132	90.7	16076	1	@@18:55	63.5
29182	2	0126:35	99.8	15672	2	8127:83	88.8	29558	2	8144:47	104.3	1689#	2	0023:41	64.7
9194	- 3	0025:53	83.9	15686	3	0131:50	81.2	29578	3	8844185	89.1	16184	3	0028:26	65.9
9287	4	0128:08	97.5	15700	4	8136:36	82.4	29583	4	0138:19	102.7	16118	4	8033:12	67.1
9219	5	8819:26	82.3	15714	5	0141:22	83.7	29595	5	0037:38	87.5	16132	5	8837:58	58.3
9232	6	8113:41	95.9	15727	6	8002:57	59.1	29688	6	0131:52	101.1	16146	6	0042:43	69.5
9244	7	0012:59	88.7	15741	2	0087:43	60.3	29628	7	0831:11	86.0	16160	7	0847:29	70.7
9257		0107:14	94.3	15755	*	8812:29	61.5	29633	8	0125:25	99.6	16174		0052:15	71.9
9269	ō.	8886:32	79.2	15769	ä	0017:15	62.7	29645	9	0024144	84.4	16188	9	0057:00	73.1
9282	18	0108:47	92.8	15783	10	0822:01	63.9	29658	10	0118:58	98.0	16202	10	0101:46	74.3
9294	11	0000:05	77.6	15797	11	8826:48	65.1	29678	11	8818:17	82.8	16216	11	0105:31	75.5
9387	12	0054:20	91.2	15811	12	8931:34	66.3	29683	12	0112:31	96.4	16230	12	0111:17	76.7
9320	12	0148:35	104.8	15825	13	0036:20	67.5	29695	13	0011:50	81.3	16244	13	0116:02	77.9
29332	14	8847:53	89.6	15839	14	0041:06	68.7	29708	14	0106:04	94.9	16258	14	0120:48	79.2
9345	15	0142:08	103.2	15853	15	8845:52	69.9	29728	îs	0005:23	79.7	16272	15	0125:33	80.4
29357	16	0041:26	88.1	15867	16	8858:38	71.2	29733	16	0059:37	93.3	16286	16	0130:19	81.6
29370	17	0135:41	101.6	15881	17	0055:24	72.4	29746	17	0153:52	106.9	16300	17	8135:84	82.8
9382	1.0	0834:59	86.5	15895	18	0100:10	73.6	29758	18	0053:10	91.7	16314	18	8139:58	84.0
29395	19	0129:14	190.1	15909	19	8184:56	74.8	29771	19	0147:25	185.3	16327	19	0001:23	59.4
		0028:32			28	8189:42	76.0	29783	20	0846:43	98.2	16341	20	0006:09	68.6
29407	20	0122:47	84.9 98.5	15923 15937	20	0114:28	77.2	29796	21	0140:58	103.7	16355	21	0010:54	61.8
19428	21	0022:05			22	8119:14	78.4	29888	22	0040:16	88.6	16369	22	8815:39	63.8
29432	22		83.4	15951	23	0124:00	79.6	29821	23	8134:31	102.2	16383	23	0020:25	64.2
29445	23	0116:28	96.9	15965		8128:46	80.8	29833	24	0033:49	87.8				
29457	24	0015:38	81.8	15979	24		82.8	29846	25	0128:04	100.6	16397	24	0025:18	65.4
29470	25	#1#9:53	95.4	15993	25	#133:32			26	0027:22	85.4	16411	25	0029:55	66.6
29482	26	8889:11	80.2	16887	26	0138:18	83.2	29858 29871	27	0121:36		16425	26	0034:41	67.8
29495	27	0103:26	93.8	16821	27	0143:03	84.4	29883			99.8	16439	27	8839:26	69.0
29587	28	0002:44	78.7	16834	28	0004:37	59.9		28	8828:55	83.9	16453	28	8844:11	78.2
2952#	29	0056:59	92.2	16848	29	8889:23	61.1	29896	29	0115:09	97.5	16467	29	##48:56	-71,4
29533	38	0151:14	1#5.8	16862	38	8814:89	62.3	29908	38	0014:27	82.3	16481	38	8853:41	72.6
								29921	31	8188:42	95.9	16495	31	##5B:27	73.8





KLM's KT-34A . . Broadbanded, efficient, compact!

Thanks for your interest in our KT-34A. We're glad to have tickled your curiosity. The KT-34A is a very special antenna, representing the first significant step forward for tribander design in 20 or more years. It is made for the amateur and the equipment of today, and advanced enough to meet the challenges of the future.

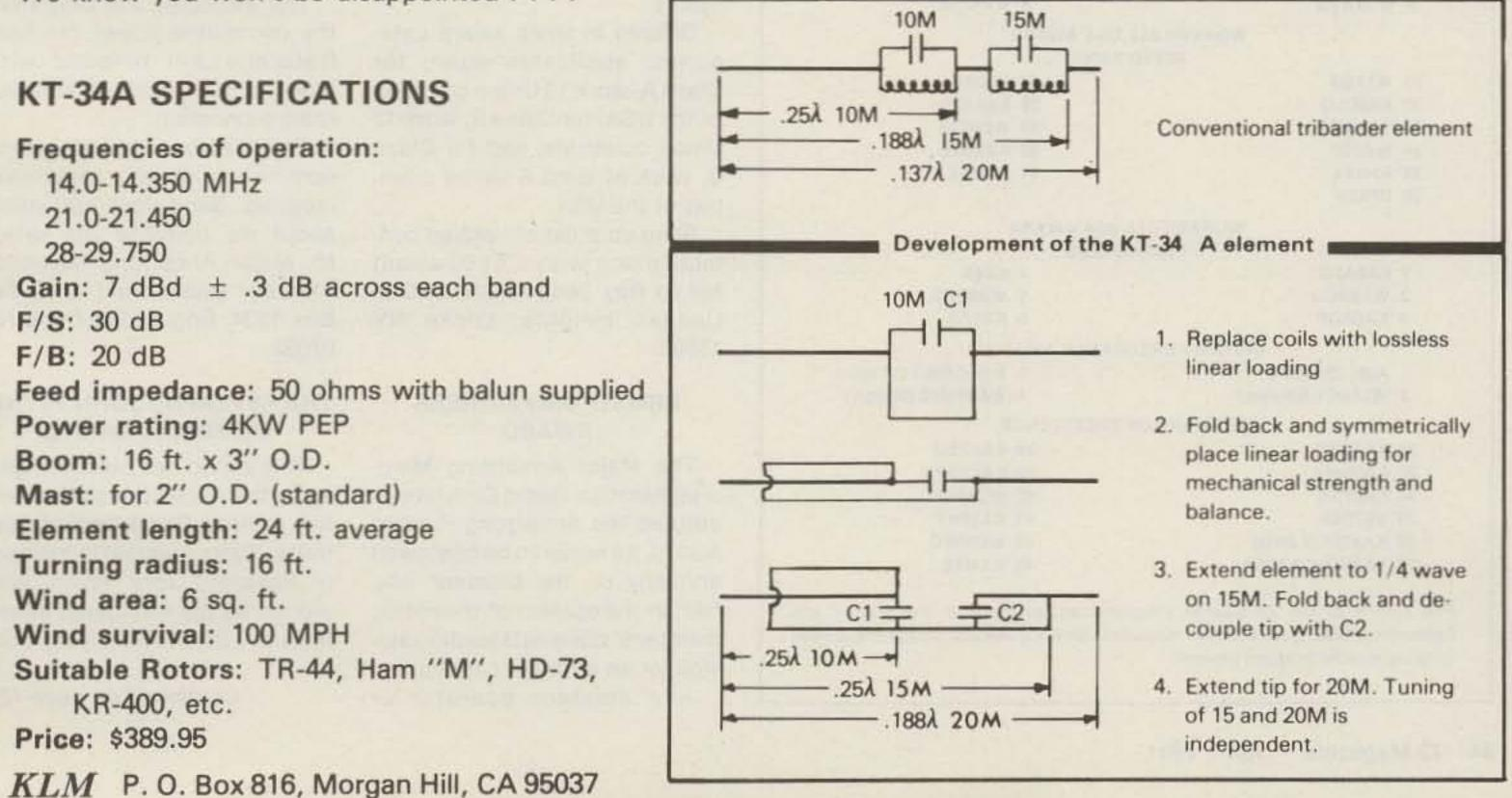
What makes the KT-34A so different from a conventional tribander? Basically, the traps, coils, and capacitors have been discarded in favor of lossless linear-loading and Hi-Q air capacitors, all composed of aluminum tubing! These allow the KT-34A to handle 4KW PEP at an unusually high level of **efficiency**. The linear loading also makes full 1/4-wave elements possible on 10 and 15 meters, and brings 20 meters much closer to the desireable 1/4-wave than any conventional tribander (the sketch below shows the remarkable metamorphosis of the KT-34A design).

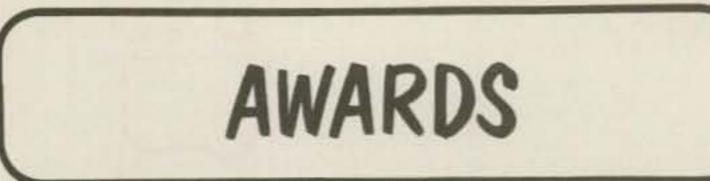
Two driven elements are employed to make the KT-34A unusually broadbanded (a concept applied to most KLM antennas). VSWR and performance remain nearly constant across each of the three bands (see the VSWR charts). A KLM balun is supplied to allow direct feed from your 50 ohm coax.

Structurally, the KT-34A is built tough. No boom support is required. All the aluminum, including the boom, is strong weather resistant 6063-T832 alloy. All the hardware is stainless steel except for the mounting U-bolts. Virtually indestructable Lexan insulators support the elements and insulate them from the boom. Rotation is possible by most any ham rotor. Wind balance and wind survival are excellent. Boom length is only 16 feet.

To meet your future needs, the KT-34A is easily expandable. The KT-34XA Upgrade Kit, which adds two new elements and doubles the boom length, produces substantial increases in performance. Your KT-34A cannot become obsolete!

A great deal of thought and care has gone into the design of this antenna. It's not just another "me too" tribander, but one developed from modern techniques, materials and engineering. We hope you will give it a try. We know you won't be disappointed





from page 12

be a mobile station yourself, giving out contacts in all the counties of any one state. As you can see, there are 50 state awards for each category listed above. A potential of 150 individual awards if you mastered them all! Whew! You may work any band or mode.

As with the other awards, do

		73 AWARDS PROGRAM	
		WORK THE WORLD AWARD	
72	K2AIO	74 9V1UK	
73	N7AKQ	75 VK2VUQ	
		NORTH AMERICAN CONTINENT AWARD	
109	K2AIO	112 VK2VUQ	
110	N7AKQ	113 WD8KXT	
111	9V1UK		
		SOUTH AMERICAN CONTINENT AWARD	
98	K2AIO	101 WB2FFY	
99	N7AKQ	102 VK2VUQ	
100	9V1UK		
		EUROPEAN CONTINENT AWARD	
125	K2AIO	128 VK2VUQ	
126	N7AKQ	129 N3BCZ	
127	9V1UK	130 WD8KXT	
		OCEANIC CONTINENT AWARD	
81	K2AIO	83 9V1UK	
82	N7AKQ	84 VK2VUQ	
		AFRICAN CONTINENT AWARD	
84	K2AIO	87 9V1UK	
85	N7AKQ	88 VK2VUQ	
86	WD4LYA		
		ASIAN CONTINENT AWARD	
79	K2AIO	82 VK2VUQ	
80	N7AKQ	83 WB2FFY	
04	NULLIN		

not send QSL cards! Have your contacts verified by at least two amateurs and forward this list and a \$1.00 award fee to Ray Teeter N2RT, RD 2, Canaan Heights, Locke NY 13092.

BONANZA AWARD

The Bonanza award is probably the most demanding of all the awards being offered by Ray.

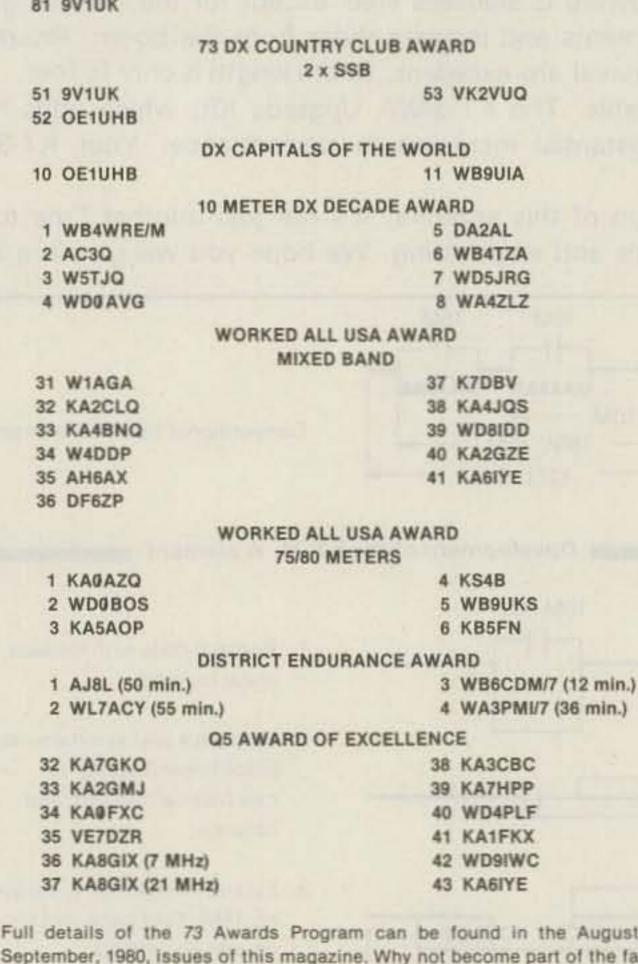
To qualify, applicants must work the same mobile in the various counties of a single state. There are three categories in which to apply. Class Aworking the same mobile in all counties of a single state; Class B-working the same mobile in 2/3 of the counties within a single state; and Class Cworking the same mobile in at least 1/3 of the counties of a single state.

Both the applicant and the mobile contact will get awards for their efforts. To apply, prepare your list of contact dates and times, band and mode of operation, county and state of operation, and last and most important, the mobile contacted in each case.

Have your list of contacts verified by at least two amateurs or a local radio club secretary. Send a \$1.00 award fee and your application to: Ray Teeter N2RT, RD 2, Canaan Heights, Locke NY 13092.

group of amateurs may nominate a ham whom they feel meets the criteria listed below. Nominations opened November, 1979, and will be accepted for as long as the award program exists. Members of the Major Armstrong Memorial ARC will review each year's nominations every spring, determining by vote the amateur who, in the spirit of Major Edwin H. Armstrong, inventor of Frequency Modulation, has contributed the most to amateur radio through pioneering efforts.

The following criteria should be observed when considering an amateur for nomination: (1) the nominee should be a licensed amateur or group of amateurs; (2) the nominee should have made a significant contribution to ham radio by experimentation and development in new or little-used bands or modes (examples: development of equipment for SSTV, OSCAR, RTTY, EME; revival of neglected modes like facsimile; technical developments that help populate little-used bands, etc.); or (3) the nominee should have made a significant contribution to ham radio by promoting the use of such bands or modes (examples: efforts to keep 10 meters during sunspot minima via nets, clubs, beacons, etc.; efforts to increase activity on 1296 MHz and microwave bands; efforts to keep AM or other obsolete modes alive via nets, contests, etc.; efforts to promote the concept of amateur radio in countries where it is not permitted, etc.).



Full details of the 73 Awards Program can be found in the August and September, 1980, issues of this magazine. Why not become part of the fastest growing awards program around!

UNION COUNTY AWARD

Here is an historical award being offered by Ray which requires the applicant to work Union counties of the United States.

Offered in three award categories, applicants must, for Class A, work 18 Union counties of the USA; for Class B, work 12 Union countries; and for Class C, work at least 6 Union counties of the USA.

Send your list of verified contacts along with a \$1.00 award fee to Ray Teeter N2RT, RD 2, Canaan Heights, Locke NY 13092.

ARMSTRONG PIONEER AWARD

The Major Armstrong Memorial Amateur Radio Club has instituted the Armstrong Pioneer Award, an honor to be bestowed annually on the amateur who has, in the opinion of the voting members, done outstanding service for an amateur community.

Any amateur operator or

The examples are only that; the committee hopes the ham fraternity will respond with news of any kind of amateur radio pioneering.

Talk about this award nomination at your next club meeting. Send your statement about the nominee you select to: Major Armstrong Memorial Amateur Radio Club, Inc., PO Box 1234, Englewood Cliffs NJ 07632.

THE REVEREND JOHN FLYNN MEMORIAL AWARD

This award has been instigated by the Alice Springs Community College Radio Club of Australia. It was founded in memory of Reverend John Flynn, who pioneered the Australian Inland Mission, the Royal Flying Doc-

Continued on page 120

LOOKING WEST

Bill Pasternak WA6ITF c/o The Westlink Radio Network Suite 718 7046 Hollywood Blvd. Hollywood CA 90028

THE SIX-METER READER REACTION DEPARTMENT:

Though it's taken some time, we are now really getting input and ideas concerning amateur radio's repopulation of the sixmeter band. One of the most interesting letters received came from Lew Collins W1GXT, and it reads:

I read your September, 1980, column, Looking West, with much interest since I have been working on the development of a six-meter bandplan for a number of years. In addition, I have been a user of the band during all those years, and thus feel I am qualified to offer some insights into the six-meter problem that are not available to a passive observer such as you. I am hopeful that the comments that I am offering, which may on the surface sound a bit negative, will be received by you in the constructive spirit in which they are intended. In my opinion, three factors led to the demise of six meters as you remember it: 1) The growth of two-meter FM/repeater operation, 2) The ever-present TVI problem on six, and 3) The decrease in solar activity. Probably item 1), as correctly observed in your article, was the major factor. I claim that the bulk of six-meter activity was of the low-power, rag-chewing local nature that you remember, with a little DX sprinkled in for excitement. The six-meter station with a pair of 4-400s and sixover-six yagis was the exception, rather than the rule. TVI has always been a serious problem for the six-meter operator, particularly in those areas with channel 2 (Boston, New York, Los Angeles, etc.). The consumer electronic equipment of the 70s not only exists in unprecedented quantity, but the interference rejection properties in general are poorer as manufacturers strive to remain competitive. Many six-meter operators who went QRT because of

TVI discovered they could have as good or better local communication without the TVI hassles by getting on the local twometer repeater. Unknown to you, the diehards with the big rigs and big antennas sat quietly by waiting for the DX openings of 1979-80. Just read a few issues of K5ZMS's newsletter if you don't believe me!

I must take exception with your statement that none of the existing input-output spacings is workable. (Otherwise, why would so many different standards flourish?) I could list numerous counter examples to your claim, but perhaps the most striking is the repeater located on the WCAU-TV tower in Philadelphia which uses 120-kHz input-output separation! This repeater has wide-area coverage and hundreds of users.

The basic parameter in designing a duplex transmission system, such as an amateur

your article. While it is true that the greater the input-output separation, the easier it is to make a repeater work, that is not necessarily true for the system consisting of one repeater plus a number of mobile users. Specifically, many of the amateurs who operate six-meter FM use high-quality transceivers which were originally manufactured for the land-mobile market by Motorola, General Electric, RCA, etc. These are not the old vacuum-tube boat anchors you remember from your early days of amateur FM, but are frequently solid-state or hybrid designs offering the state-ofthe-art in mobile transceiver performance.

In order to produce a quality transceiver, the front-end as well as the transmitter exciter stages are fairly narrowband to minimize spurious output and responses. Consequently, there is a definite upper limit imposed upon a repeater's input-output separation by the user's radio, assuming that the user desires to have the capability of simplex as well as repeater operation. (It is my observation that most sixmeter FMers desire to maintain

"... I believe you do not take the amateur radio

have indicated. Although I happen to agree with your position on this matter, others have argued loud and long for the other way around.

Unfortunately, I believe you do not take the amateur radio control enthusiasts seriously enough, and if you have not heard from them by now, it is merely because they have not read your proposal. In my experience, they view 53.1, 53.2, 53.3, 53.4, and 53.5 MHz as their private domain, and they will not QSY without a fight. Space does not permit going into this complex issue here.

There have been numerous attempts over the past ten years to move the national simplex channel from 52.525 MHz to something else, such as 52.520, with no success. There are hundreds (maybe thousands) of sixmeter FMers in the less densely populated areas who operate 52.525 MHz exclusively, and, consequently, there is a great deal of resistance to change. I believe that any realistic bandplan will have to accommodate this long-established frequency, even if it doesn't make sense logically.

Your proposed use of 50.00 to 50.25 MHz is slightly at variance with accepted practice there, and needs slight revision. SMIRK, the Central States VHF Society, and other well-known VHF DX groups should be consulted on this point. In summary, I am in complete support of your appeal for a national six-meter bandplan. However, I believe your proposal has some major flaws which must be corrected if it is to gain acceptance. Otherwise, we will just progress from having N different six-meter plans to having N+1 such plans. In addition, I would like to see you propose a plan based on the FCC regulations as they now exist, so that it could be put into effect sooner rather than later.

control enthusiasts seriously enough...they will not QSY without a fight. I would like to see you propose a plan based on FCC regulations as they now exist...so that it could be put into effect sooner rather than later."

repeater, is not the number of kilohertz separation between the transmitter and receiver frequencies, but rather the percentage separation. Thus, if we are to adopt 220-MHz standards for use on six meters, the optimum input-output separation is: 1.6/223.5 = 0.0072, which works out to be 380 kHz at 53 MHz. Interesting enough, North Shore RF Technology, who pioneered the notch-type duplexer for the amateur market, produced a sixmeter duplexer for 400-kHz spacing.

The 220-kHz separation used in southern California and the 200-kHz value used in eastern New England were both derived the same way, but starting with the now universal 600-kHz separation used on two meters. 0.600/147.0 = 0.0041, which gives 216 kHz at 53 MHz.

There is another side to this input-output separation issue which you totally neglected in a simplex capability. In fact, one of the major advantages of six over two is that the simplex working range is greater. That is why I originally got on six meters.)

I must also point out that you have made an error in using and interpreting Carson's Rule. Carson's Rule does not say that the bandwidth of an FM signal is infinite, although an exact mathematical analysis of an FM signal does lead to that conclusion. What Carson's Rule does say is that an FM signal does not have appreciable sideband energy outside of the band B = 2f + 2W. All Carson's Rule says is that an FM signal occupies more bandwidth than does AM; practically speaking, both have finite bandwidth.

The issue of whether the repeater or user transmitter should be closer to TV channel 2 is a bit more complex than you Keep up the good work.

Best regards, Lewis D. Collins W1GXT

As you can see, Lew spent quite a bit of time in preparing his commentary. There is much with which I agree, and points on which I disagree. The important thing is that he took the time to write. Next month, I'll answer Lew's letter. In the meantime, keep your thinking caps on. Eric Shalkhauser W9CI 527 Spring Creek Road Washington IL 61571

The History of Ham Radio

- part XIII

Reprinted from QCC News, a publication of the Chicago Area Chapter of the QCWA.

On the lighter side of amateur radio, during the long winter nights, there evolved within the fraternity a new phase of activity. It had its inception in the many curious, humorous, and indescribable stories under the pen name of



who now, through the lapse of time, has become a hallowed legend. The legend is now permanently memorialized in the Wouff Hong Story.

According to research, the ever-present references to the fabulous wouff hong came about like this: In the days when amateur radio was in swaddling clothes, way back in about 1914, there emerged a personality known as the Old Man. this individual was, as all amateurs were and are to this day, afflicted with the sad but ever-present problem of raucous disturbances, be they man-made, nature-made, or even fabricated right within the shack of the beholder. This perpetual problem was known in the days of yore as "Rotten QRM." But to go on with the research. days of wireless communication with such interference, driving sane but determined listeners (wishing to remain that way) to distraction, especially when the headphones were securely clamped over both ears, listening intently for what the Morse dots and dashes were meant to convey, there emerged the following effusive but clear and loud verbiage into print [the Old Man exclaiming]: "Fellows, [all excited and boiling over] fellows, this QRM business is getting my nanny-here it is midnight – I have smoked myself into a state of funk - the floor is covered with burnt matches - I am losing a perfectly good temper-there is no sign this will not continue all night long ... How long do the radio bugs sit up at night anyway? - What are we going to do about

As reality would have it,

Plagued in the very early

8 QST January, 1917 Rotten QRM By "The Old Man."

Say, fellows, here's the old man again This time he's all excited and boiling over, In fact he's so wild about some "Rotten" subject that he has fallen back to some queer dialect and shouts about "woulf hong's", "rettysnitches", and some disorder known to the trade as "ugerumf". What do all these mean? Better read the article and see, --Editor.



Smoked himself into a state of funk.



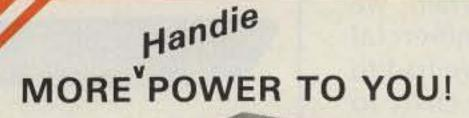


Poor girl in Ill. who hasn't heard from her fellow in 24 hours.

Rubber band-Commercial tone,

Get your
TEN-TEC
money-back
guarantee
guarantee
guarantee
guarantee
guarantee
guarantee
guarantee
guarantee
guarantee
guarantee
guarantee
guarantee
guarantee
guarantee
guarantee
guarantee
guarantee
guarantee
guarantee
guarantee
guarantee
guarantee
guarantee
guarantee
guarantee
guarantee
guarantee
guarantee
guarantee
guarantee
guarantee
guarantee
guarantee
guarantee
guarantee
guarantee
guarantee
guarantee
guarantee
guarantee
guarantee
guarantee
guarantee
guarantee
guarantee
guarantee
guarantee
guarantee
guarantee
guarantee
guarantee
guarantee
guarantee
guarantee
guarantee
guarantee
guarantee
guarantee
guarantee
guarantee
guarantee
guarantee
guarantee
guarantee
guarantee
guarantee
guarantee
guarantee
guarantee
guarantee
guarantee
guarantee
guarantee
guarantee
guarantee
guarantee
guarantee
guarantee
guarantee
guarantee
guarantee
guarantee
guarantee
guarantee
guarantee
guarantee
guarantee
guarantee
guarantee
guarantee
guarantee
guarantee
guarantee
guarantee
guarantee
guarantee
guarantee
guarantee
guarantee
guarantee
guarantee
guarantee
guarantee
guarantee
guarantee
guarantee
guarantee
guarantee
guarantee
guarantee
guarantee
guarantee
guarantee
guarantee
guarantee
guarantee
guarantee
guarantee
guarantee
guarantee
guarantee
guarantee
guarantee
guarantee
guarantee
guarantee
guarantee
guarantee
guarantee
guarantee
guarantee
guarantee
guarantee
guarantee
guarantee
guarantee
guarantee
guarantee
guarantee
guarantee
guarantee
guarantee
gu

Wickliffe, OH 44092; 28940 Euclid Ave. (216) 585-7388; OH Wats 1-800-362-0290 Orlando, FL 32803; 621 Commonwealth Ave. (305) 894-3238; FL Wats 1-800-432-9424 Las Vegas, NV 89106; 1072 N. Rancho Dr. (702) 647-3114; Outside NV 1-800-634-6227





KLM's NEW MA-35BL Power Amplifier

35W out, Preamp, Nicad Charger!

KLM, P. O. Box 816, Morgan Hill, CA 95037

Handful

Give your low-power 2-meter rig real punch by delivering a potent 25-watt signal with only two watts of drive (also available set up for 200 milliwatts drive). Compact and convenient to mount, VoCom's Model 2C025 is ideal for car, boat or anywhere you've got a 12 VDC source. At only \$84.95 (\$99.95 for 200 mW drive), it's the perfect companion for your Drake, Encomm, Henry, Icom, Kenwood, Motorola, Standard, Wilson, Yaesu or other 2-meter FM portable!



- 2 or 2 watt nominal drive (specify)
 2 watt model delivers 15, 20 watts with the second s
- 2 watt model delivers 15-20 watts with only one watt of drive
- 10 MHz bandwidth for CAP or MARS
- Meets all applicable FCC specifications
- 200 mW drive model permits operating Icom

144 REPEATERS'220

Now with courtesy beep and beacon capability. New and Improved Receiver and Transmitter

OPTIONS Duplexers Basic auto patch Matching cabinet .0005% High stability crystals



144 or 220 MHz \$999.00



COR Identifier: All on one board, programmable, fully adjustable, time out (.5-7 min.), hang time (0-1 min.), identifier (1-10 min.), tone, speed, volume, L.E.D. outputs, low current drain, CMOS logic, plugs for easy installation and removal plus much more.

\$109.95


Basic Repeater \$799.00

2M 130-175 MH/Basic Repeater for 2 meters with all the features of the Hi Pro Mk1 less the power supply and front panel controls and accessories.

PA residents please add 6% tax.

Maggiore Electronic Laboratory

845 WESTTOWN RD. 246 WEST GHESTER, PA. 19380 PHONE 215 436-6051



IC-2A or Yaesu FT-207R on their battery-saving low-power mode

Only \$84.95 (\$99.95 for 200 mW drive)

Even More POWER

Give your 2-meter hand-held 50 watts of punch with the Model 2C050, or 100 watts with the Model 2C100 amplifiers. Or use the Model 2C100 with your 25-watt output 2-meter rig, by plugging in the appropriate drive-programming module.

Compact and reliable, all VoCom power amplifiers feature front-panel on-off switching for convenient shut down when they're not needed for short hauls, plus an LED status indicator.

See your dealer or contact VoCom today for a copy of our detailed four-page catalog.

ANTENNAS for 2-meter Hand-Helds

5/8-Wave Gain Antenna

Provides nearly 10-dB gain over a rubber ducky when extended to its full 47", yet telescopes to only 8" for listening or carrying. Works with any BNC equipped radio... Only \$24.95

NEW! Short, Compact "UGLY DUCKLING"

Only 4¹/₈" short, yet performs like a "full size" ducky. Available for either BNC or threaded mounts.

Only \$14.95 (BNC), \$12.95 (threaded)

Available now from your local amateur radio dealer or order direct:

65 East Palatine Road, Suite 111, Prospect Heights, IL 60070 S CORPORATION (312) 459-3680 this business?—When we heard some commercial station say QRM we had to look it up on the chart to see what it meant...Later we began talking to the fellow over on the other side of town, and then was born our amateur QRM.

"But when we have a fellow who has not written to his girl for a full twenty-four hours, and who positively must get the message to her over in Illinois, it becomes a serious matter to have someone else getting gay with the ether, especially when the latter has no conception of the existence of the word 'brevity.' The trouble is, the young squirts don't stop to think. Willy with his sputtering spark coil discharge sends out this hogwash-now listen to this

" 'Yes yes jst wyd glucky wait a mt muddy wouff hong bliftsky monkey motor.' We assume from this message that Glucky is being asked to wait a minute while Bliftsky seeks a wouff hong with which to wallop a monkey the next time the latter faces towards the motor. I do not think I know just exactly what a wouff hong is. Probably some piece of apparatus used in the southern states to beat monkeys with. "It is this form of uninteresting 'conversation' which clutters up the air with QRM. Of what moment is it to the rest of the world that this fellow Bliftsky is going to smear somebody's monkey with a wouff hong? When anybody relapses into such a mental slop as to want to operate with a thing named a wouff hong, he ought to keep his trouble to himself and not compel all of us respectable amateurs to listen to his drool. To slave and slobber a lot of foolish twaddle like this when that poor girl in Illinois has not had a letter since yesterday is plain wicked.



look at this:

"'Biirgrmph bru rotary ge ge ugerumf om with my set rettysnitch spitty tone hit in potimus?' Now what do you suppose the poor gink was trying to say when he unreeled that? You have to guess a lot in wireless, and how would you guess this? Something is wrong with this fellow's biirgrmph, his rotary also has a bad case of the ugerumf and somebody around the place must have spit on his rettysnitch, because his tone was so rotten it hit him on his potimus. Sounds bad to me. Why will some people send such personal matter by wireless when the whole country can overhear? It isn't decent, and it makes the QRM more rotten than ever, and just think of the way it makes a perfectly good logbook appear. "I spent the better part of an hour trying to make out what ailed the poor fellow's biirgrmph, but had to give it up. What we ought to do is to organize an Anti-QRM Association. Then let us elect for Chairman the worst plug-ugly we can find in these U.S.A. Then let us chip in a little money and hire a clerk with a bad disposition who will write letters threatening the life of everybody whom the members report as causing needless QRM. Let us rise, fellow bugs-down with the fellow with the scratchy spark coil-down with the fellow, the unspeakable skunk who calls somebody and sends a long relay message repeating each word three times when the station to which he is sending is sending one



WELL! WELL! WELL! LOOK WHO'S HERE. A picture of THE OLD MAN. It came in the mail, just like all his stories,

"Or just cast a lingering

thing at a time himself.

"There, by heck, I have that stuff off my back and chest. Now you over there in Illinois, get this call—let everybody stand back from now on—I'm tired and sleepy and cross—and I don't care who I QRM, until I get that pin cleared off"

That was the way the Wouff Hong was brought into being, and it will continue to dominate the cold and blustery nights at ham gatherings to perpetuity— Believe it or not!!



Three Wouff Hongs decorate a ham shack.



DAYTON

- ★ Technical Forums
- * ARRL and FCC Forums
- * GIANT 3-Day Flea Market
- ★ New Products and Exhibits
- * Grand Banquet
- ★ Women's Activities
- * Special Group Meetings
- * Microprocessor Forum
- * YL Forum
- ★ Hundreds of Prizes
- * Amateur of Year Award
- * Special Achievement Awards

April 24, 25, 26, 1981 Hara Arena and Exhibition Center - Dayton, Ohio

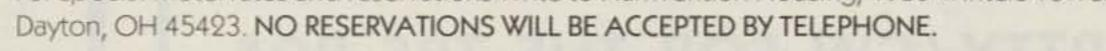
Meet your amateur radio friends from all over the world at the internationally famous Dayton HAMVENTION.

Seating will be limited for Grand Banquet and Entertainment on Saturday evening so please make reservations early.

If you have registered within the last 3 years you will receive a brochure in late February. If not write Box 44, Dayton, OH 45401.

Nominations are requested for Radio Amateur of the Year and Special Achievement Awards. Nomination forms are available from Awards Chairman, Box 44, Dayton, OH 45401.

For special motel rates and reservations write to Hamvention Housing, 1980 Winters Tower,



All other inquiries write Box 44, Dayton, OH 45401 or phone (513) 296-1165 - 5-10 P.M. EST.



Rates for ALL 3 Days: Admission: \$6 in advance, \$7 at door. Banquet: \$12 in advance, \$14 at door. Flea Market Space: \$12 in advance, \$14 at gate.

Make checks payable to Dayton HAMVENTION, Box 33, Dayton, OH 45405. Bring your family and enjoy a great weekend in Dayton.

Sponsored by the Dayton Amateur Radio Association, Inc.



WE'RE ROLIN IN CRYSTALS! 2 Meter Crystals - \$3.95 each

(10 or More - \$3.50 each)

We Stock Crystals For:

Clegg Kenwood Standard Drake Icom Midland Regency Wilson Yaesu P.O. Box 436 Department 7 Dunellen, N.J. 08812 201-469-1219

Rolin Distributors

(We Also Accept Orders For Custom Crystals.)







MODELS 31 and 32*


Our portable Models 31 and 32 feature the same state-of-the-art technology that is incorporated in their Big Brother, the Model 30. Never again will you have to bother with SWR "calibrate" controls and switches! Signalcrafters' custom integrated circuit makes power and SWR measurement a "handsoff" operation by automatically computing SWR. The result is unparalleled accuracy and ease of operation.

FEATURES:

 CUSTOM IC—Computes SWR from the level sensed on the transmission line independent of the power level. This analog computer operates over a range of only one watt to the full scale of the meter with unequaled accuracy.

RTTY/CW FOR THE TRS-80*





FEATURING:

- ASCII-BAUDOT-CW
- SPLIT-SCREEN VIDEO
- · REAL TIME CLOCK


PLUS:

- Word-wrapping
- Two serial ports 45.45 to 9600 Baud



- Serial ports use USARTS
- Automatic CW/ID
- Program status continuously displayed
- Instantly change: program status Baud rates ASCII/Baudot modes
- Transmitter under program control
- Self tracking CW speed
- LLIST & LPRINT usable on any serial printer
- All software easily transferred to disk
- Requires LEVEL II 16K RAM Model I or Model III, external terminal unit
- Includes pc board, cabinet, software & manual
- Unconditionally guaranteed for 30 days
- Limited parts & labor warranty for 90 days

ASSEMBLED & TESTED \$325
 Washington residents add 5.3% sales tax



- RUGGED TAUT-BAND METERS— Provide accuracy and readability that must be seen to be appreciated.
- HEAVY DUTY CABINETS—Handsome heavy duty metal cabinets complement virtually every transceiver on the market today.
- TWO MODES—PEAK OR AVER-AGE—The amateur may choose between either peak or average power readings.
- POWER REQUIREMENTS—Due to the advanced low current design, battery life is truly outstanding, making this meter a natural for portable or field day operation. Uses standard 9 volt battery or 120V AC with optional AC adaptor.
- ATTRACTIVE
 AFFORDABLE PRICING
 *Model 31A (0 to 200w)
 31B (0 to 20w)

Model 32A (0 to 200w, 0 to 2000w) 32B (0 to 20w, 0 to 200w)

.....only \$169.00

SIGNALCRAFTERS, INC. 5460 BUENA VISTA DRIVE SHAWNEE MISSION, KANSAS 66205 913/262-6565; TELEX 42-4171

All Signalcrafters products are designed, engineered, and produced in the U.S.A. Prices include shipping to all U.S.A. VISA and Master Charge accepted. Kansas Residents please add 3½ percent.



MFJ Super Keyboard

For \$279.95 you get: CW, Baudot, ASCII, buffer, programmable and automatic messages. Morse code practice, full featured keyer, human engineering.

The buffer, programmable and automatic messages, backspace delete and PTT control (keys your rig) are included.

The ASCII mode includes all the features of baudot. Transmission speed is 110 baud. Both upper and lower case are generated.

MORSE CODE PRACTICE

There are two Morse code practice modes. Mode 1: random length groups of random characters. Mode 2: pseudo random 5 character groups in 8 separate repeatable list. With answer list.

Insert space between characters and groups to form high speed characters at slower speed for easy character recognition.

Select alphabetic only or alphanumeric plus punctuation. Pause function lets you stop and then resume.

IT'S A KEYER, TOO

Plug in a paddle to use it as a deluxe full feature keyer with automatic and programmable memories, iambic operation, dot-dash memories, and all the features of the CW mode.

MORE FEATURES

Tune switch with LED keys transmitter for tuning. Tune key provides continuous dots to save finals. Built-in sidetone and speaker.

PTT (push-to-talk) output keys transmitter for Baudot and ASCII modes.

Reliable solid state keying for CW: grid block, cathode, solid state transmitters (-300 V, 10 ma. Max, + 300 V, 100 ma. Max). TTL and open collector outputs for RTTY and ASCII.

Fully shielded. RF proof. All aluminum cabinet. Black bottom, eggshell white top. 12"D x 7"W x $1\frac{1}{4}$ "H (front) x $3\frac{1}{2}$ "H (back).

9-12 VDC or 110 VAC with optional adapter.

OPTIONS

MFJ-53 AFSK PLUG-IN MODULE. 170 and 850 Hz shift. Output plugs into mic or phone patch jack for FSK with SSB rigs and AFSK with FM or

Sending CW has always been a task, especially when you get a little tired. Electronic keyers help, but it's still too much work.

Now MFJ has a Super Keyboard that makes sending perfect CW effortless. It also sends Baudot RTTY and ASCII.

"Big deal" you say. "What's so special about that. There are lots of keyboards." Yes, but this one is different.

HUMAN ENGINEERED

A lot of thought has gone into human engineering the MFJ-494 Super Keyboard.

For example, you press only a one or two key sequence to execute any command.

All controls and keys are positioned logically and labeled clearly for instant recognition.

Pots are used for speed, volume, tone, and weight because they are more human oriented than keystroke sequences and they remember your settings.

A meter gives continuous readout of buffer memory and speed. Two characters before full, the meter lights up red and the sidetone changes pitch.

PROGRAMMABLE, AUTOMATIC MESSAGES

Four automatic messages and two programmable message memories (A and B) are provided. Messages A and B can be a total of 30 characters. B starts where A ends.

When recalled, each message takes only one character of the buffer. They may be chained and/or repeated via the buffer.

"Well," you say, "that sure is not much memory." But it's more than it seems because of the built-in automatic messages. For example, type your call into message A. Then by pressing the CO button you send CO CO DE (message A). Press twice to send twice, etc.

The other automatic messages work the same way: CQ TEST DE (message A), DE (message A), QRZ (message A).

Special keys for KN, SK, BT, AS, AA, and AR.

TEXT BUFFER

The 50 character text buffer sends smooth perfect code even if you "hunt and peck."

Since each automatic or programmable message takes only one buffer character, this gives a far larger effective buffer.

You can preload a message into the buffer. Then when you are ready to transmit press the control key.

You can hold the buffer by pressing the shift key and space bar.

With the buffer in hold, you can send a comment with an external paddle as a keyer. To resume sending buffer, press the control key.

Simply backspace to delete errors.

RTTY: BAUDOT, ASCII

5 level Baudot is transmitted at 60 WPM. RTTY and CW ID are provided via message A.

Carriage return, line feed, and "LTRS" are sent automatically on the first space after 63 characters on a line. After 70 characters the function is initiated without a space. This gives unbroken words at the receiving end and frees you from sending the carriage return.

All up and down shift is done automatically. A downshift occurs on every space to quickly clear any garbles in reception. AM rigs. \$39.95 (+\$3).

MFJ-54 LOOP KEYING PLUG-IN MODULE. 300 V, 60 ma. loop keying circuit drives your RTTY printer. Opto-isolated. TTL input for your computer to drive your printer. \$29.95 (+\$3).

BENCHER IAMBIC PADDLE. \$42.95 (+\$4). 110 VAC ADAPTER. \$7.95 (+\$3).

A PERSONAL TEST

Give the MFJ-494 Super Keyboard a personal test right in your own ham shack.

Order one from MFJ and try it — no obligation. See how easy it is to operate and how much more enjoyable CW and RTTY can be. If not delighted, return it within 30 days for refund (less shipping). One year unconditional guarantee.

To order, call toll free 800-647-1800. Charge VISA, MC or mail check or money order for **\$279.95** for MFJ-494 Super Keyboard, **\$39.95** for MFJ-53 AFSK module, **\$29.95** for the MFJ-54 loop keying module, **\$42.95** for Bencher Paddle, and **\$7.95** for the 110 VAC adapter. Include **\$5.00** shipping and handling per order or as indicated in parentheses if items are ordered separately.

Why not really enjoy CW and RTTY? Order your MFJ Super Keyboard at no obligation today.

TO ORDER OR FOR YOUR NEAREST DEALER CALL TOLL FREE 800-647-1800

Call 601-323-5869 for technical information, order/repair status. Also call 601-323-5869 outside continental USA and in Mississippi.

Write for FREE catalog, over 60 products



Robert A. Nickels WAØOHO 802 S. Myrtle St. Kimball NE 69145

Build a Frequency Counter — That TALKS! — state-of-the-art for blind hams

The availability of lowcost speech synthesizer technology has opened many doors for the sightless

amateur. The introduction of a "talking calculator" several years ago was the first and most affordable example of synthesized speech instruments which are useful to the visuallyhandicapped amateur.

Through the courtesy of the manufacturer, Telesensory Systems, Inc., of Palo Alto, California, the heart (or, more appropriately, the voicebox) of the Speech Plus Calculator recently has been made available at a reasonable price. Since that time, several efforts have been made to interface this module to available amateur equipment. Most have been relatively complicated, requiring from 10 to 30 or more IC packages. Thanks to the forethought of the designers, a simple and very easy to duplicate interface is possible, eliminating a major barrier to more widespread use of synthesized speech in digital equipment. The model C-700 frequency counter, manufactured by DSI Instruments of San Diego, California, is based upon the LSI Computer Systems LS 7031 counter IC, which is ideal for this application. Other test equipment may be connected to the synthesizer module in a similar manner. The only




Photo A. There is little evidence that this DSI Model C-700 frequency counter has a voice of its own. The push-button in the left-hand corner of the cabinet top triggers an 8-digit readout. Volume and audio-visual controls are on rear panel.

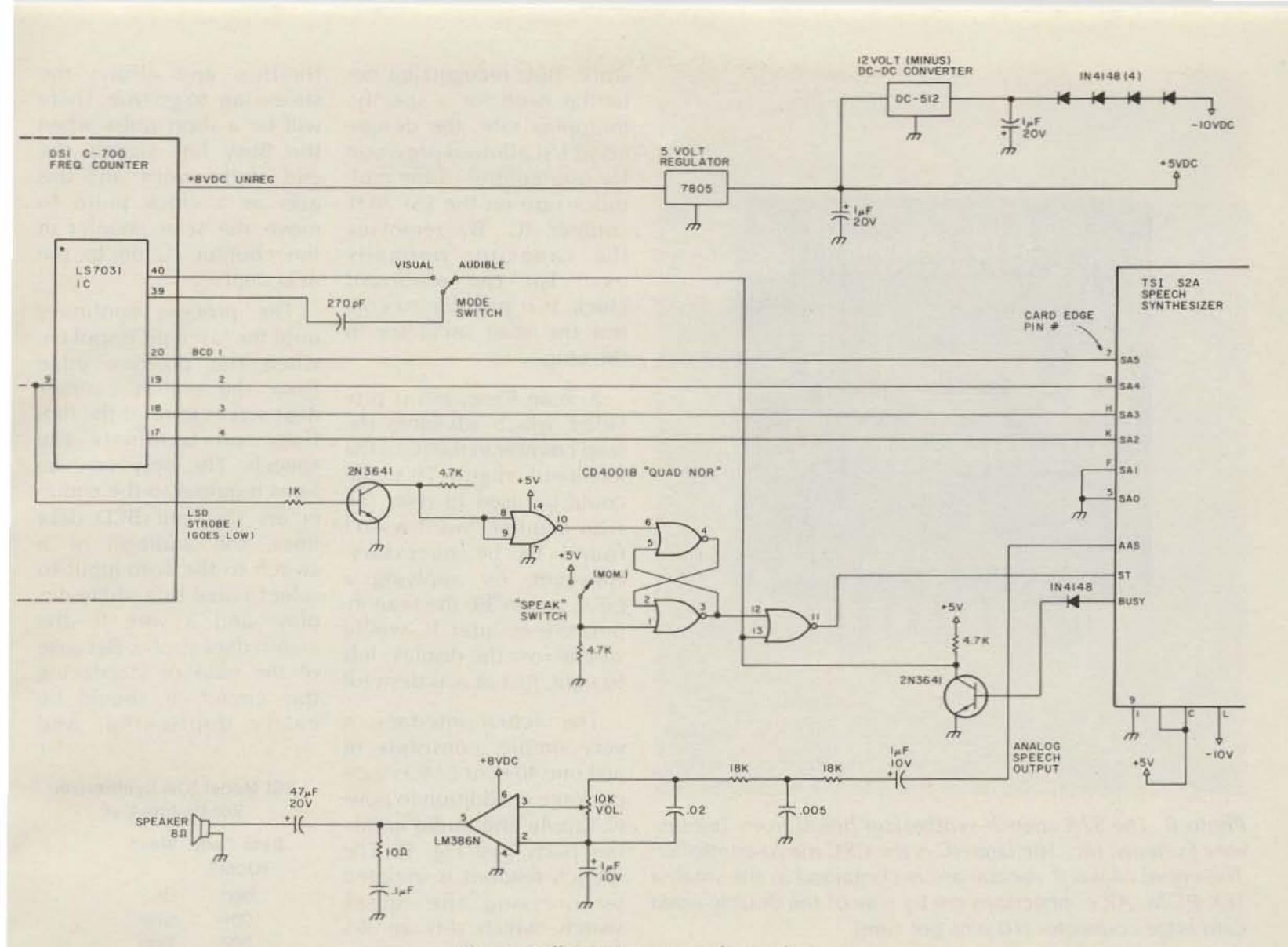


Fig. 1. Talking Counter schematic.

requirement is access to the display multiplexer clock circuit, as will be explained later.

The Telesensory Systems (TSI) model S2A synthesizer module was selected for the Talking Counter. This module provides all ten numerals, plus a few common math and calculatortype words in its 24-word vocabulary (see Table 1). Larger, 64-word models are available, but their higher cost and added features weren't necessary for this application.

The TSI module is easily interfaced to TTL levels using a negative bias voltage which can be easily obtained by use of a small and inexpensive dc/dc converter in systems where a source of minus voltage is not available. In a year of playing with the synthesizer

module, it has proven to be quite rugged and resistant to handling and breadboard accidents. So, perish the thought of ruining a \$95 board!

TSI provides application notes which offer suggestions on appropriate filtering to eliminate excessive noise and hiss from the digitized audio signal. Since a non-standard audio amplifier was used in the prototype, some changes were made. The filter shown on the schematic is recommended by TSI for the common LM386 audio amplifier IC. Some conditioning is required to make the "Busy" line TTL compatible, but all inputs can be driven directly by TTL or CMOS circuitry.

To make speech, the appropriate BCD code is set up on the S2A input and the Start line is pulsed. Speech will begin on the negative edge of the strobe signal. Also, once speech has begun, the S2A will signal this by means of the Busy line. This pin will go active when the module is "talking," returning to the off state when finished. By simple gating, it is easy to make the speech board say complete words, without "stuttering" or interrupting itself.

In order to make a typical digital display "speak," it will be necessary to start at the left-hand side and step across the display from left to right, "saying" each digit along the way. Some designs choose to latch every digit or to try to get in sync while the display is operating. Neither approach is easy, and neither is necessary, because of what started out as a shortcut for the chip designer.

With a limited number of pins on an IC, it is impractical to dedicate an individual set of digit and segment pins to each digit in a multidigit display. So, nearly every display designer relies on multiplexed displays, where four common BCD data lines are shared by all digits. Then, each individual digit is turned-on or "strobed" when its data is valid. Since the digit strobes occur pretty often (usually every millisecond or so), persistence of vision makes it appear that each display is lit up all the time. The multiplexing clock runs fast, to avoid flicker, but isn't critical.

It is so non-critical that the chip designer often relies on a simple RC time delay to make the oscillator




Photo B. The S2A speech synthesizer board from Telesensory Systems, Inc. The large IC is the CRC micro-controller. The entire 24-word vocabulary is contained in the smaller 16K ROM. All connections are by way of the double-sided card edge connector (10 pins per side). work. But, recognizing potential need for a specific multiplex rate, the designers at LSI allowed provision for user control of the multiplex rate on the LSI 7031 counter IC. By removing the capacitor normally used for the on-board clock, it is possible to control the scan oscillator in the chip.

A Scan Reset pin is provided, which advances the scan counter in the IC to the left-hand digit. This pin could be used to reset the scan counter, but it wasn't found to be necessary. However, by applying a pulse to pin 39, the scan input, the counter IC would step across the display, left to right, just as was desired!

The actual interface is very simple, consisting of just one 40-cent CMOS gate package in addition to power supply and audio amplifier parts (see Fig. 1). The speech readout is initiated by pressing the Speak switch, which sets an R-S flip-flop and allows the strobe line to go true. There will be a short pulse when the Busy line signals the end of the word, and this acts as a clock pulse to move the scan counter in the counter IC on to the next digit.

The process continues until the last digit is spoken, when the positive edge from the eighth counter digit serves to reset the flipflop and terminate the speech. The only connections required to the counter are the four BCD data lines, the addition of a switch to the scan input to select visual or audible display, and a wire to the eighth digit strobe. Because of the ease of interfacing this circuit, it should be easily duplicated, and

TSI Model S2A Synthesizer Vocabulary List Data Code Word

(Octal)	
000	Oh
001	One
	1000 / 12 / 12 / 12 / 12 / 12 / 12 / 12




Photo C. Inside the counter. The speech board is visible on the left and the power supply and amplifier-interface circuit board are on the right. Note DIP-plug connections to counter mainframe. Large module at right is dc/dc converter that generates -10 volts for synthesizer. Speaker is mounted to top cover.

002	Two
003	Three
004	Four
005	Five
006	Six
007	Seven
010	Eight
011	Nine
012	Times-Minus
013	Equals
014	Percent
015	Not used
016	Low
017	Over
020	Root
021	Em
022	Times
023	Point
024	Overflow
025	Minus
026	Plus
027	Clear
030	Swap

Table 1. The "voice" of the S2A is that of Dr. Forrest Mozer, inventor of the speech-generation algorithm used by the LSI controller. The speech synthesizer is a static-sensitive device and normal MOS handling precautions should be observed.



Organize your shack with a CLUTTERFREE MODULAR CONSOLE \$179.95

- Large, 42" H x 57" W x 29"D
- Strong groove-construction
- Mar-resistant wood grain finish
- Options, drawers & face plate
- · For ham or home computer
- Visa and Master Charge



P.O. Box 5103 Tacoma, WA 98405 (206) 759-1611 - 89

NEW MFJ <u>ALL BAND</u> **XCVR PRESELECTOR** Copy weak, barely readable signals. Reject images, out-ofband signals. 1.8 to 54 MHz. Up to 20 db gain. Automatic bypass. PTT. 20 db attenuator. Use 2 ant., 2 rigs.

Copy weak, barely readable signals. Automatic XCVR bypass.



NEW MFJ-1040 transceiver/receiver preselector lets you copy weak, barely readable signals.

Rejects out-of-band signals, images.

Strong signal ability reduces cross mod, overloading. Excellent signal-to-noise ratio.

Continuous 1.8 to 54 MHz: all HF amateur, shortwave bands. Up to 20 db gain. Gain control. Dual gate MOSFET, bipolar transistors for low noise, high gain, strong signal ability.

Push button switches for 20 db attenuator, ON/OFF BYPASS, 2 antennas, 2 receivers.

Dual coax and phono jacks for antennas, receivers. RF sensing relay automatically bypasses preselector when transmitting up to 350 watts input. Delay control. Jack for push-to-talk.

LED. 9-18 VDC or 110 VAC. 8x2x6 inches.

MFJ-1045, \$69.95. Same as MFJ-1040, less attenuator, xcvr auto bypass, delay control, PTT.

Use 1 ant., 1 rcvr. 5x2x6 in. 9 V bat., 9-18 VDC or 110 VAC with optional AC adapter, \$7.95.

Order from MFJ and try it - no obligation. If not delighted, return it within 30 days for refund (less shipping). One year limited warranty by MFJ.

Order today. Call toll free 800-647-1800. Charge VISA, MC or mail check, money order for \$99.95 for MFJ-1040 or \$69.95 for MFJ-1045 plus \$4.00 shipping and handling.

Don't wait any longer to pull out weak, rare DX.

CALL TOLL FREE ... 800-647-1800

Call 601-323-5869 for technical information, order/repair status. Also call 601-323-5869 outside continental USA and in Mississippi. 47



possibly adaptable to other equipment.

A glance at the databook reveals that several popular A/D chips commonly used in digital multimeters and some clock ICs provide similar access to the multiplex scan clock. In fact, just about any device with a multiplexed display would be a good candidate for an artificial voice implant!

Construction is non-critical, and inside the metal DSI case, no problems with rf have been encountered. Removal of the lead-acid battery pack provided plenty of space for the TSI module and the interface/amplifier board. Connections are merely tack-soldered to the counter PC board, with plug-in DIP cables to the added board. Power can easily be robbed from the counter, with a 7805 regulator and the dc/dc converter

used to power the synthesizer. Minus 10 volts is needed, but since a minus 12-volt converter was available, a few diodes were used to drop the voltage a bit. Some experimentation may be needed to fine tune the audio filtering for a specific amplifier-speaker configuration. Use of a goodsized speaker helps intelligibility, as does tweaking the clock pot on the S2A board.

Further enhancements could include leading-zero suppression and automatic "point" insertion for locating the decimal. But the added complexity and circuitry required may offset any possible advantage. After a few minutes use, one becomes quite adept at reading frequencies, and frills aren't missed while enjoying the "Cylon-like" sound of the counter! One idea worth exploring, though, is to separate the "talker" by itself, making it easier to use one synthesizer on several instruments. But in a few years, advances in speech technology will decrease costs enough that one won't mind having a dedicated voicebox in every instrument. In fact, applications for artificial-speech devices are by no means limited to aids for the

It is quite handy to check frequency without crawling underneath a dash-mounted radio, or to be able to get a frequency report right from the repeater's mouth. At least one repeater uses the TSI modules for ID and telemetry, and more applications for this versatile and affordable module just await the experimenter's imagination!

handicapped.

A Talking Counter is a valuable tool for the blind ham or technician. The marriage of the DSI counter and the TSI synthesizer is a natural and, hopefully, will open the door for more useful and inexpensive applications of modern artificial speech synthesis techniques.


References

1. Model S2A speech synthesizer is available from Telesensory Systems, Inc., 3408 Hillview Ave., PO Box 10099, Palo Alto CA 94304.

2. Information on the LS 7031 counter IC is available from LSI Computer Systems, Inc., 1235 Walt Whitman Rd., Melville NY 11746.

3. The DC-512 dc/dc converter is available for \$9.95 each from The Megavision Corporation, PO Box 122, Columbus NE 68601. Peter Carr WB3BQO 329 Little Avenue Ridgway PA 15853

In the Stack – R/Cers, don't be grounded by control channel congestion! Put your ship on six!



The model airplane ter way. While there are oncontest is under way. ly seven channels for R/C Over a hundred pilots and operation in the 72-MHz their planes are gathered in band for non-hams, there the open meadow. At the are five channels from pilots' briefing, your radio 50.100 to 50.500 MHz in the control frequency is ansix-meter band. While these nounced as being the most are not exclusively for R/C crowded. This means that operation, the ARRL and instead of selecting the most ham groups throughtime to fly when conditions out the world have agreed are best, you must wait to to reserve them for radiobe called to the flight line control purposes. At a typto fly. Only one R/C rig can ical contest, there may be be in operation at one time, four or five hams flying, so or the resulting interference the crowding on any particwill cause the model to ular frequency will be very crash. light. Now, instead of hav-With ten or more pilots ing to wait to be called up on the same frequency as to fly, you can pick the best you, the rotation of the time and choose the right roster means a long wait conditions, not being bound between flights, and being by the frequency roster. hurried when your name is While there are several called. The additional presfactory-built radios on the sure of being on a crowded six-meter band, most hams frequency on top of the usual "first flight nerves" is prefer to put together a kit. The best known of these is unsettling and will not help from Heathkit®, and this your scores. There ought to brand is always well reprebe a better way! For hams, there is a betsented at the flying field.

Photo A. Transmitter case open with encoder board at bottom and battery-charging jack at right. Four penlight cells of the flight pack are at left, with the decoder at center and receiver at right. Eight-cell transmitter pack at upper left is held to the rear panel of the case with silicone rubber. Switches at the top of the transmitter case are sixth- and seventh-channel controls. They are for dropping bombs or parachutes, operating retractable landing gear, or anything that does not need to be proportionally controlled. Ace R/C, Inc., of Higginsville, Missouri, and Royal Electronics of Denver, Colorado, also make radio kits for the six-meter band. While all three firms offer some flexibility in the choice of styles in components, Ace seemed to have the widest variety of gear at lower prices than the others.

Since most R/C rigs operate on the same basic principle, the choice of gear comes down to the specific use to which the rig will be put. For small three-footwingspan models flown in small spaces such as school vards, the smallest and lightest rig is best. For quarter-scale monsters weighing twenty-five pounds and spanning nine or ten feet, the size and weight of the rig don't mean a thing. It takes very powerful servos powered by large capacity batteries to move the ailerons or elevator on these biggies.

The radio in the photos is the seven-channel kit from Ace R/C, with the transmitter housed in a Royal Electronics case. In operation, the rig controls the plane like this: The pilot's thumbs rest on the two control sticks on the transmitter. Each stick moves both forward and back as well as from side to side. The right stick controls the ailerons (left/right) and the elevator (forward/back). The left stick controls the rudder (left/right) and the motor speed (forward/back). The remaining controls are operated from switches and levers on the front and top of the case-bomb-drop, landing-gear retract, and wing flaps. Each stick moves a potentiometer which varies the width of a digital pulse that becomes part of a pulse train. The pulse train has a clock pulse and seven data pulses, one for each control. The transmit carrier is turned on and off by

the pulse width (A1 emission) set by the pulse train. In the aircraft, demodulated pulses come from the receiver, which is of standard superhet design, to the decoder board. Here, the clock pulse enables the circuitry to route the first pulse after the clock to the elevator, the next pulse to the ailerons, and so on, until all seven data pulses are distributed to the proper servos.

A servo is an electronically-controlled electric motor. It moves an arm that is mechanically connected to whatever control on the plane you wish to control. When the data pulse enters the servo, it is compared to an on-board pulse-generator output which is controlled by a pot, physically positioned by the servo output arm. The on-board pulse is determined by where the arm is currently, while the data pulse from the ground indicates where the pilot wants the arm to be positioned. A difference between these two pulses produces an error, which causes the servo motor to rotate in the proper direction to move the arm/pot combination to reduce the error. At zero error, the motor stops and the servo idles, waiting for a new position indication to be sent up from the ground via the pulse train. While the transmission method is digital pulse, the net effect on the plane is smooth control, since the pulse-recurrence frequency is high enough to preclude stepping of the controls. In actual use, all this highbrow theory is not important to the pilot and his plane. As the pilot thinks "let's do an axial right roll," his thumb moves the transmitter's right stick to the right, and as the plane halfrolls to inverted, he pushes the stick forward for down elevator, holding the nose up as the second half of the


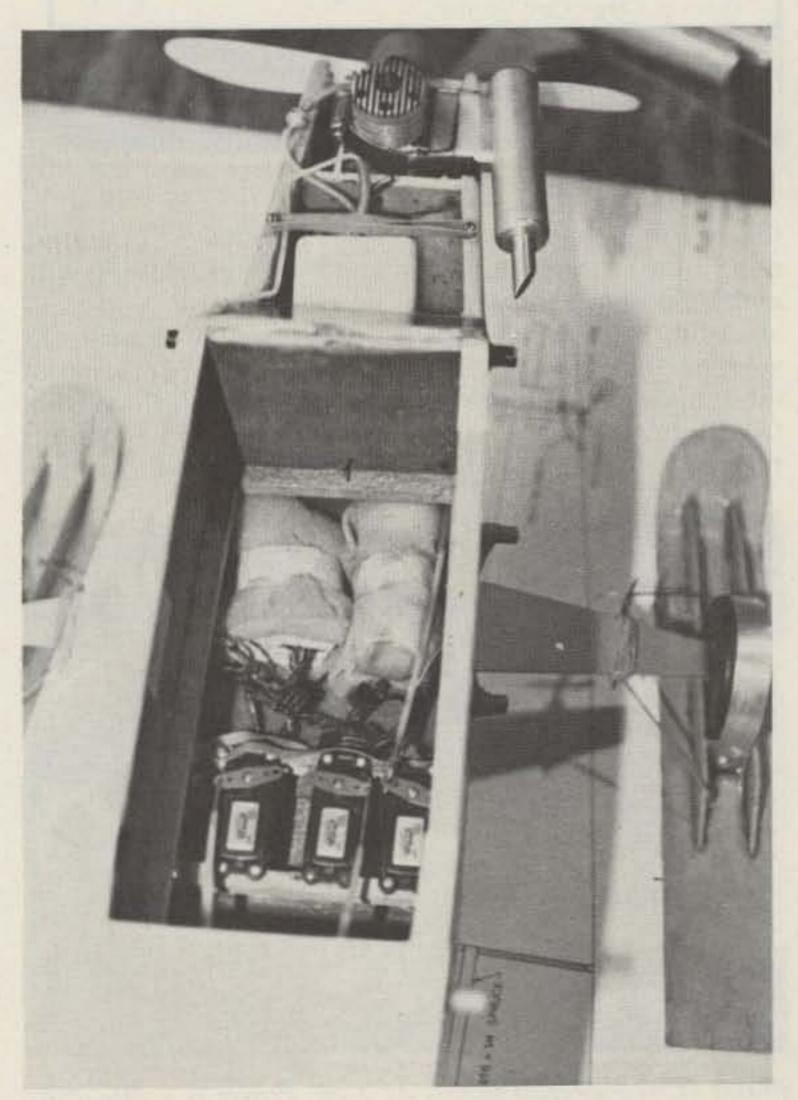


Photo B. The system buttoned up and ready to install in the aircraft. A 6PDT switch (not shown) turns the airborne unit on and off. The receiver/decoder case is covered with thin foam rubber for protection. The servo at lower center is one of four in the basic system.




Rhoto C. The radio room of a typical powered aircraft. Receiver/decoder and battery are both wrapped in one-inch foam to dampen vibration from the engine. The three servos control rudder, elevator, and motor speed.

FAST SCAN ATV

WHY GET ON FAST SCAN ATV?


- You can send broadcast quality video of home movies, video tapes, computer games, etc, at a cost that is less than sloscan.
- Really improves public service communications for parades, RACES, CAP searches, weather watch, etc.
- DX is about the same as 2 meter simplex 15 to 100 miles.

ALL IN ONE BOX



TC-1 Transmitter/Converter Plug in camera, ant., mic, and TV and you are on the air. Contains AC supply, T/R sw, 4 Modules below\$ 399 ppd

PUT YOUR OWN SYSTEM TOGETHER



TXA5 ATV Exciter contains video modulator and xtal on 434 or 439.25 mHz. All modules wired and tested \$ 89 ppd

TVC-2 Downconverter tunes 420 to 450 mHz. Outputs TV ch 2 or 3. Contains low noise MRF901 preamp.....\$55 ppd

PACKAGE SPECIAL all four modules \$ 239 ppd

SEND SELF-ADDRESSED STAMPED ENVELOPE FOR OUR LATEST CATALOG INCLUDING:

Info on how to best get on ATV, modules for the builder, complete units, b&w and color cameras, antennas, monitors, etc. and more. 20 years experience in ATV.

Credit card orders call (213) 447-4565. Check, Money Order or Credit Card by mail.



left to chance. The many illustrations make parts placement easy. While the whole system is complex, the sequence of assembly and attention to the smallest detail make it one of the easiest kits to build.

Unlike most amateur gear, this radio operates in a very hostile environment. In powered planes, the engine is a single-cylinder unit and not very well balanced. This 20,000-rpm massage will loosen a poor solder joint in short order. Any metal-to-metal contact produces static noise which can jam the incoming data stream to the receiver. If severe enough, the noise will effectively lengthen the pulses, making the servos all run to one extreme, which could result in a spiral dive into the ground.

Nicad batteries in the transmitter and airborne system have their own requirements of care and feeding and dislike vibration as much as the circuitry does. By using heatshrink tubing over connector/wire junctions, taping batteries together solidly, and wrapping the receiver and battery pack in foam rubber, the effects of vibration will be greatly lessened. Ongoing maintenance is the only way to keep the radio from having trouble. To help with this, a monitoring system was built into the transmitter to check on vital voltages. At the top right corner of the transmitter case, a small LED is mounted in a grommet. The LED will not light on less than 8.9 volts and is wired across the string of eight AA cells, which are 9.6 volts at full charge. When the LED goes out, very little time remains for the pilot to land the plane, or gravity will do it for him. The transmitter encoder uses about 6.0 volts from the battery. A bad cell would not put out the LED, but may tear up the pulse

train at the encoder board. For this reason, the meter at the lower center of the transmitter case monitors encoder current and is much easier to see than the LED in full daylight.

Tests of the airborne battery are made using a Heathkit expanded-scale voltmeter, Model GD-1188. It costs about \$17.00 and reads the battery under simulated load. Using a mating plug, the meter is connected to the battery through the charging jack at the onoff switch. This tests the cells, all the wiring, and the switch itself, so items most likely to cause trouble are tested as a unit. This is the last check made before the plane is closed up for the day's flying.

The model airplane version of Murphy's Law states that your radio will become inoperative only on the day before the big contest. With a factory-built rig, the only option is to return the radio for service and miss the fun. With kits, all the prints and schematics are on hand, and by knowing how the radio went together originally, the chances of beating Murphy and fixing the problem are very good. No matter what type of plane your rig ends up controlling-be it a highly-detailed scale fighter or a simple glider-there is no feeling quite like the one you get from flying a plane and radio that you built yourself. And come contest day, when it's time to hand in your transmitter at the impound desk, it will feel great to be able to say to the official that your rig is the custom job on six meters.

roll is completed. The system allows the pilot to make the plane behave realistically, as if under the guidance of a miniature pilot. It allows the pilot to fly famous historical aircraft in the same way that the full-

size aircraft were operated, and to try new designs with no personal risk.

The instructions for building the kit are laid out in the same fashion that Heathkit uses. Each step is checked off, with nothing





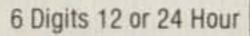
Photo D. The aircraft minus its wing. Power is a .40-cubicinch engine with 10-inch diameter propeller. The fuel tank (just behind the engine) carries 13 ounces of model engine fuel. The skis are required for operation in that "flakey sunshine" so common to winter in the northeast. R/C Kit Manufacturers Ace R/C, Inc. Box 511E Higginsville MO 64037 Royal Electronics, Inc. 3535 South Irving St. Englewood CO 80110 Heath Co. Benton Harbor MI 49022



The DEB-TED Rapid Mobile Charger is a constant voltage charger that will charge your batteries off a 12 Volt source in 4-6 hours. You may use the charger at all times, this includes transmit and receive periods. It is equipped with a cigarette lighter plug on the input side and the appropriate charging plug on the output side. Models available now for the Kenwood TR2400, Yaesu 207R, Tempo S1, S2, S5, the Wilson Mark II and IV, and the Santec HT-1200. Other models available also please call or write for info ...\$34.95

COMING SOON THE NEW AC VERSION

"SEE THE WORKS" CLOCK OUR EASIEST CLOCK TO ASSEMBLE!





This MFJ RF Noise Bridge

lets you adjust your antenna quickly for maximum performance. Measure resonant frequency, radiation resistance and reactance. Exclusive range extender and expanded capacitance range gives you much extended measuring range.



This new MFJ-202 RF Noise Bridge lets you quickly adjust your single or multiband dipole, inverted Vee, beam, vertical, mobile whip or random system for maximum performance.

Tells resonant frequency and whether to shorten or lengthen your antenna for minimum SWR over any portion of a band.

MFJ's exclusive range extender, expanded capacitance range (±150 pf) gives unparalleled impedance measurements, 1 to 100 MHz. Simple to use. Comprehensive computer proven manual.

Works with any receiver or transceiver. S0-239 connectors. 2 x 3 x 4 inches. 9 volt battery.

Other uses: tune transmatch: adjust tuned circuits; measure inductance, RF impedance of amplifiers, baluns, transformers; electrical length, velocity factor, impedance of coax; synthesize RF impedances with transmatch and dummy load.

 Exclusive range extender
 Expanded capacitance range • Series Bridge



Order from MFJ and try it - no obligation. If not delighted, return it within 30 days for a refund (less shipping). This bridge is unconditionally guaranteed for one year.

To order, simply call us toll free 800-647-1800 and charge it on your VISA or MasterCharge or mail us a check or money order for \$54.95 plus \$3.00 for shipping and handling.

Don't wait any longer to enjoy maximum antenna performance. Order today.

CALL TOLL FREE ... 800-647-1800

Call 601-323-5869 for technical information, order/repair status. Also call 601-323-5869 outside continental USA and in Mississippi. 117

ENTERPRISES, INU BOX 494, MISSISSIPPI STATE, MS 39762

Format Clock rests between two pieces of clear plexiglas A



GREAT CONVERSATION PIECE! Kit is
complete including top quality PC board,
all components, pre-cut and drilled plex-
iglas and all hardware\$29.95
Wired and Tested \$39.95

VEHICLE INTRUSION ALARM

An easy to assemble and install kit that offers options not normally found in other alarm systems. Hidden switch mounts under the dash. Kit has provisions for sensors and remote control switch. Programmable time delays for exit, entry and alarm periods. Basic hook-up utilizes dome light circuit activating when doors are opened. The alarm will drive a siren or pulse horn at a 1HZ rate. Not prone to false alarm due to reliable CMOS circuitry. No external switch required! Complete kit with easy to follow instructions and diagrams\$12.95 Wired and Tested \$19.95

P.O. BOX 9169 CINCINNATI, OHIO 45209 Phone:(513)531-4499

- * Add 5% Shipping for U.S. & Canada
- * All foreign orders add 10%
- * COD orders add \$1.25
- Master Charge and Visa Welcome
- Orders under \$20.00 add \$1.00 handling
- Ohio residents add 4½% Tax

Dealer Inquiries Invited -330 CALL OR WRITE FOR CATALOG.



request a detailed brochure describing these transceivers and related power supplies, antennas, amplifiers and other accessories.

*Special quantity pricing is available on the MARK 3 and FM-76 transceivers. Get your group together and call for a quote on your requirements.

Prices subject to change without notice.

Communications Corp.

911 Old Homestead Lane Greenfield Industrial Park East Lancaster, PA 17601

73 Magazine • April, 1981 59

Reader Service—see page 82

Janice Shillington N9YL 49 Jacobsen Avenue Glendale Heights IL 60137

All the News that Fits — make your club newspaper a winner!

Wouldn't it be neat if...! It would be a great idea to have our own...! What great editorials I could write...!

Have you had these ideas in your mind lately, only to be stymied by the logistics involved? Do you have newsprint in your veins? Were you captivated, as a child, by the miniature print set you received from Santa Claus? (I never did get the knack of setting the type correctly with my super duper mini-print shop.) Have you mentioned the idea of having your own newspaper at a club meeting only to open the floodgates to who, what, where, why, and, more to the point, how?

in the early dawn to fish out the newspaper from the bushes to read what we heard about the night before. Newpapers give substance to the news. We can learn more when we read (and reread). When the facts are clearly stated in black and white, then we learn at leisure. We read newspapers to find out what's happening, to catch up on what we missed, and to learn more details about the events we're interested in-to be in the know. Club newspapers do all this and more. More, because it's a local paper giving tidbits of information about people we know and things we ourselves are involved with. The club newspaper is a uniting factor, keeping everyone up to date and making members more active. Even inactive members feel more a part of the club when they read their club newspaper. Although club activities are important to club members, most things are not national news to be printed in QST or other amateur journals. So, members have a

chance to see their name in print, to be congratulated in upgrading or to be congratulated (or consoled) on their recent marriage, or birth of a new baby or grandchild, or anniversary-things that are important to us as people. (Much to the amazement of many, hams are people, too!) The club newspaper unites members on a social basis. A ham is more likely to communicate about his latest antenna than to mention on the air that he is a newlywed or that the new baby is keeping him up nights. Getting to know one another on a social basis as well as on the air is a good way of keeping a club active and growing. We feel more like friends than just radio comrades. Club newspapers are more than just club newspapers. That's right, club newspapers are publicity or public relations for amateur radio. The best public relations are not necessarily the biggest, flashiest commercials with catchy tunes behind them. The best public relations is everyday personal contact.

Ask a doctor or dentist what his best source of advertising is. He will probably tell you he doesn't advertise, that his patients are referred from other patients (word of mouth). Even with regard to a movie or a show or a restaurant, we tend to value our friends' opinions and recommendations. Their personal comments will sway us. If Tom said the restaurant had terrific food, Dick might try it. If he doesn't like the food, he'll think Tom has terrible taste. But he tries it; he looks into it because his friend suggested it. With hundreds of thousands of amateurs around, amateur radio has its best publicity potential in its own people. This tells us all to be amateur radio conscious. Mention it in conversations; wear "I Am a Ham" T-shirts. T-shirt slogans are the rage. Everyone wears them. How about "Ride the Radio Waves with Amateur Radio"? Think of something creative and wear it! Wear your handheld radio on your belt. (Don't forget the ham radio belt buckle.) When people ask you if you're a police-

Let's investigate the possibilities.

Why have a club newspaper? Amateur radio is communication. Most news is spread via the radio on club nets. So why have a newspaper? The same argument could be applied to television news. Most of us watch the up-to-the-minute local and international news on our favorite TV channel, but many of us also grope man, say, "No. This is amateur radio." Pull out a copy of your club newsletter and hand it to them.

You see, your club newsletter makes amateur radio a more tangible thing. People can look at it, read it, and perhaps become curious about "these crazy people." (I have wondered in the past if it is a requirement that a person be crazy to become a ham.) One way or another, the whole world is crazy, so we're all susceptible to the magic of amateur radio. All amateur radio needs is exposure.

Take extra copies of your newsletter with you in your car and pass them around. Leave them in your employee cafeteria for others to see. Give beginning amateur radio books and kits for Christmas presents. Start a ham station where you work. In amateur radio publicity, it's the little things that count. If everyone does a little, amateur radio will have a lot.

In our investigation of

ceives the newspaper within a respectable amount of time. I have received bulk mail as much as two weeks after the proposed event even though the senders felt they mailed it early.

Most club newspapers that I have seen use one 15-cent stamp and sometimes have double issues with 28 cents in stamps. If standard 81/2" × 11" paper with a sub weight of 20 is used, one stamp will cover six sheets (12 pages) if no envelope is used. Just fold over the newsletter and address the bottom half of the last page and staple. Or five sheets (10 pages) can be sent in a standard size envelope with one stamp. (Warning: The post office is always changing its rates and rules, so keep abreast of the latest with your local post office.)

A club newsletter, first of all, contains club news: the date, time, and place of the next meeting and a description of the program for the meeting. Lists of activities such as foxhunting, Field Day, radio calibrating day, club picnic, a Christmas party, or anything that the club is currently involved in, can be put into the club paper. Next, include congratulations to the members on upgrading and any personal notes that you can dig up during the month. Then, depending on the amount of space left, you can fill in with amateur-related articles such as: comments on amateur radio news at large, regulations, FCC changes, antennas, etc. Anything and everything that the editor and members can think of can be put in the club newsletter, except politics. The club newspaper is a written account of club activities and members' interests. Who? is always the 64thousand-dollar guestion. Be assured, if you bring up the idea, you will be the first one considered for the job of editor. Experience is

useful in any case, but not a real consideration. The real consideration is the willingness to do the job. Some clubs just make it the responsibility of one of the officers, such as a vice-president, for a one-year term. Somehow it's not so bad to know that you only have to do 11 issues. (You get one issue off for summer vacation)

No matter who is the editor or responsible person for the newsletter, he/she will need the cooperation of the whole club. There is nothing more frustrating for an editor than to be at deadline and not have the necessary information. An editor is not an investigative reporter who has to sift through all the scuttlebutt and info to find the true facts. An editor reports the news as given to him.

Where does all this news come from? The members! If someone is a little too modest to report an upgrade such as passing the Extra exam when all he was trying for was his Novice license, then one of his friends should report it. It is up to the members to keep the newsletter interesting. Too many members think, "Oh, they'll hear about it." Or, "That's not important enough." Anything concerning the members is of interest in a club newspaper. It is the responsibility of the editor to correlate all of the various items and to lay out the material on the pages. The editor cannot manufacture news. Since this is a volunteer, non-paying, do-it-in-your-free-timewhen-you-could-be-DXing job, the editor does not have the time to search out stories. The more people who contribute to the newsletter, the more of a club newspaper it is, instead of just a one-man show. One thing I have found: Don't just ask in general for people to contribute information or articles. An editor must impose upon his

friends. "I heard about your new antenna, Bill. Would you please write something up on it? Anything at all, Bill, that you want to tell us about your new antenna." You must ask directly on a specific topic. The more people you ask, the better your chances are of getting any copy back in return. Many members are surprised that you are even interested in their projects and are happy to comply with your request. (Maybe not happy, but they grit their teeth and do it.)

An editor's job is to plan. After relevant club news, any other articles or info of interest to amateur radio in general can be included, depending upon the amount of space available. This is why it's so important to have a specific deadline. When the deadline comes, the editor gathers all the information submitted to him during the past month and figures out how much space different articles need and what looks good

"why" an amateur radio club newsletter, we have delved into the "what." A club newspaper can be anything from a one-page edition to a twelve-page paper (or more).

Where does the money come from? Most clubs are their own publishers and take the funds from the club treasury. Usually, the treasury is supplied from club dues, hamfests that were held, or even raffle money. It is evident that in most clubs the treasury is not an unlimited source of supply.

Cost is a relevant factor in the type of newspaper your club will have—the kind of paper, printing, number of pages, etc. One big expense is postage. Check to see if your club qualifies for nonprofit bulk mailing privileges with the post office. However, going first class does have its advantages. The main advantage is that the member rewhere.

Don't despair. It's not really hard and the more you do it, the easier it becomes. But let me repeat there is nothing more frustrating for an editor than to be at deadline and not to have the information needed. A joy of an editor's life is having too much material! Then he can plan what will go into the next issue and be that much ahead of the game.

It's just too easy to let the other guy do it. If a newspaper is to be successful, the members must cooperate. The beauty of it is that the members really don't have to do very much. Each gives a little and the news comes flowing in. Letters to the editor are always interesting. Members can send in their public service reports such as calling in traffic accidents and other related public service info. The local ARES EC can submit material to the editor about

ARES activites or even just give pep talks via the newsletter. But the vehicle of the newsletter must be used or it will die or atrophy. If the members don't care enough to send in the material, after a while the editor will feel that he is wasting his time.

The form in which the material for the newsletter is sent depends upon the individual club. The varying factors are many. Some editors (or a club typist) type up the entire newsletter and send it to the printer. Others give out specifications on, for example, margins and ask that the individuals hand in the material already typed. The editor then pastes up the various articles, using rubber cement. Many editors are just happy to receive the material and ask only that the handwriting be legible!

Keep in mind credit lines. It's wrong just to copy someone else's work word for word and pass it on as your own. If it's copyrighted, then write to the party involved to get permission to reprint. This is very simple to do and most people are glad to give a nonprofit organization cooperation. If your source is another newsletter, just be sure to give a credit line to the author of the article and the newsletter in which you found it. The Golden Rule is certainly applicable in this situation. One great source of extra information (filler) is the National Aeronautics and Space Administration's publication, Tech Briefs. This is a collection of the various research and development projects carried on by NASA. Tech Briefs applies space technology to Earth problems. It's an impressive publication, sent out quarterly. There is usually something of interest to hams in the publication. When I wrote for permission to reprint, the reply, from Louis Mogavero, Director, Technology Utilization Office, was:

"NASA Tech Briefs, once published, are considered to be in the public domain. They may be reprinted by anyone, without permission from NASA."

If you're interested in receiving a copy, just write to: Director, Technology Utilization Office, PO Box 8757, Baltimore/Washington International Airport MD 21240.

Another good source that gives permission for reprinting is *HR* Report. *HR* Report is an up-to-the-minute newsletter published weekly, reporting happenings in amateur radio across the country. It makes great filler copy. All they ask is that a proper credit line be given. If you're interested in receiving it, write: *HR* Report, Greenville NH 03048.

Worldradio News is an amateur newspaper published monthly concerning radio news in the world. They say, "Worldradio is an international conversation. You are invited to take part. ten terrific response. I always send them a copy of the newsletter with their story, written in their own words, with their byline. This is a good way for amateurs to create international goodwill. Not only that, it's educational for us to learn about how others in the world operate and live. Communication between people is the only hope for world peace.

How to get your paper printed is a goodie as far as problems go. The best thing is to find a ham who is also a printer, and use your power of persuasion to have him print up the newsletter. If you have the president of a large company like Xerox[®] in your club, persuade him to volunteer, and you're in like Flynn!

Lee Knirko W9MOL is editor of QCC News, the publication of the Chicago Area Chapter of the Quarter Century Wireless Association; also, he was president of the Amateur Radio News Service. Lee suggests:

"There are generally three ways to produce a paper. Offset press, photo process (Xerox or other electrostatic copier), and duplicator. Each has its advantages and disadvantages, including the cost per page. Generally, though, clubs usually use what is available. Particularly when it is free or cheap! Finding a ham printer using offset is the best of all worlds because of the flexibility and low cost per page, particularly if a fairly large quantity is printed, say over 200-300 copies. If fewer than, say, 25 copies are distributed, offset is expensive and one of the other methods is more favorable." Xerox is a popular process used with club newspapers. Lee says: "Many, but not all, tricks available to offset reproduction can be done with Xerox. You can reduce $(8-1/2" \times 11)$ from 11"×14" is the most favorable), print two sides,

and automatically collate. The quality is not as good as offset, particularly for photos (screening helps), large black areas, or material previously Xeroxed. We now pay about \$75 an issue for 250 copies including photos and other graphics at my local ham printer."

Club finances, of course, influence the number of pages and type of printing done for the newsletter. There is only one way to find out the best method for you and your club: trial and error (which also is known as "Research and Development"). As Lee W9MOL says, "Bear in mind that reproduction quality is not the most important element in a club paper. If the content is there for your readers, they won't care how it's reproduced."

One nice thing about editing a club paper is that you get very few complaints. (I wonder why...?)

Eeks!! What do I say? You simply report the news in your own words. Everyone has his own style of writing. Keep in mind to have the five Ws-who, what, where, why, and when; you won't go too far wrong. Lee W9MOL has more advice: "Before starting on an issue, you need to make a list of everything you might put into your paper. Then you need to type the material or get someone else to type it for you. You then pick and choose, expand or contract, to fit space needs. The first sentence is the 'grabber' designed to catch the readers' attention so they'll read on. Get some sample newsletters and study them for help in developing your own style." Also have a standby dictionary. It's amazing how simple words don't "look" right when you know it's going to be printed hundreds of times. See if you can coerce someone to proofread for you. When you're familiar with the content and

"Our goal is to be a valuable resource of ideas and experiences beneficial to the amateur radio community. We publicize and support the efforts of those who bring the flame of vitality into this avocation."

Editors of club newspapers may exchange their newsletter for a copy of *Worldradio News*. They also automatically grant permission to reprint. If you're interested, write: Worldradio, Inc., 2120 28th Street, Sacramento CA 95818.

Another interesting untapped source of information is your own collection of amateur radio contacts. Along with my QSL cards to foreign lands, I enclose a note with a copy of the newsletter, asking for stories about amateur radio in their countries or just information on themselves. Everything considered, I've gotwriting, it's very hard to find your own mistakes until after it's printed. Then every error sticks out like a sore thumb.

Another help for editors is the Amateur Radio News Service: a volunteer organization dedicated to helping anyone involved with PR work or newspapers. Once a month, ideas are pooled from editors and PR people from all over the country and are printed in the Bulletin. They also have a booklet that is sent to new members entitled The Club Paper, which goes into detail as to the mechanical aspects of printing. If you're interested, write to Fran Norrick WB9WPS, Secretary, ARNS, Route 6, Box 239, Kankakee IL 60901.

Be an administrative editor. This is your chance to be an executive! As Lee says, "Consider the administrative editor who persuades his or her club's officers and members to submit good material, finds someone who likes to draw cartoons, recruits some volunteer typists, locates a ham printer, organizes a circulation committee, and oversees to see that they have the finest paper for the club."

The more reporters you can assign, the more columnists you can draft, the more fun your newsletter can be for the club members.

If you know of any ham who is into computers, draft him to do the address labels. Appoint a committee to be responsible for collating (putting the pages in order), stapling, addressing, and mailing. Don't forget the stamps!

Make your next club project your club newsletter. Participation is the key to success. Cooperation is the byword.

Do it! Be it! Say it! Amateur radio news — write it today.

Model 173B Station Clock

• 24 hour military time for proper logging

- quartz crystal accuracy
- Iarge, easy to read LCD display
- push button back lighting for night operation
- one year operation from single penlight cell; no inconvenient and unsightly line cord
- no resetting after power failure
- attractive aircraft instrument styling
- front mounted controls with hold switch that permits precise setting to time standard

Model 173B only \$34.95 plus \$3 shipping from your favorite dealer or



Benjamin Michael Andustrius 65 East Palatine Rd., Suite 105, Prospect Heights, IL 60070 (312) 459-5760

new!



NEW MFJ VHF Converter lets you **HEAR POLICE/FIRE CALLS** and more on 2 meter rigs. Receive 154-158 MHz. Direct freq. readout on synthesized, VFO 144-148 MHz FM rig. Covers nearly all FCC allocated police/fire VHF-hi frequencies.



Hear exciting police/fire calls and more on your 2 meter rig.

Scanning rigs become police/fire scanner. This ingenious MFJ VHF Converter turns your synthesized or VFO 144-148 MHz FM rig into a hot police/fire receiver (154-158 MHz) with direct frequency readout on your rig.

Enjoy all benefits of your rig such as squelch, excellent sensitivity, selectivity, stability, limiting. AM rejection. For handhelds, too.

Two MOSFETS (tuned RF amp, mixer), bipolar crystal oscillator gives excellent performance.

Bypass/off switch allows transmitting. Won't burn out if you transmit (up to 25 watts) with converter on. Low insertion SWR.

"On" LED. SO-239 coax connectors. 9 to 18 VDC. Mobile mounting brackets. 3x4x1 inches. Direct freq. readout on synthesized and VFO rigs.

Scanning rigs become police/fire scanner.



Aluminum cabinet. Black and eggshell white

Order from MFJ and try it - no obligation. If not delighted, return it within 30 days for refund (less shipping). One year unconditional guarantee.

Order today. Call toll free 800-647-1800. Charge VISA, MC or mail check, money order for \$49.95 plus \$4.00 shipping/handling for MFJ-311.

Don't wait any longer to enjoy exciting police and fire calls, order now. Call MFJ or see dealer.

CALL TOLL FREE ... 800-647-1800

Call 601-323-5869 for technical information. order/repair status. Also call 601-323-5869 outside continental USA and in Mississippi.



Glenn Jacobs KC7M Poverty Flat AZ 85925

My Infernal Tower - tales of a flying fiasco

p! The higher the better! My Novice antenna was barely high enough to walk under. The next one wasn't much above the roof. Higher! Tie sawmill scraps together with coathangers. Guy them to the fence and the woodshed with baling wire. Get that droopy dipole up there!

Good enough? No. Crooked as a dog's leg, and

and hauled up that loaner. Aha! Forty meters is mine!

But even the top of the thing is lower than the highlines. Nothing would do but a tower. But towers seem to start at a month's wages. And they have no upper limit. Besides, it seemed sinful to spend anything on a hobby as long as I still owed on the homestead mortgage. ("Mort" is Latin for "dead." "Gage" is Latin for speaking." "pay-'til-you-are.")

"Yes, sir. We'll have it all cleaned out and the lights on by tomorrow noon."

"Lights?"

"Naturally."

"On a thirty-foot tower?" "Tower?"

"Yes, ma'am. Tower. Maybe I have a wrong number. Excuse me."

I hung up and dialed again.

"Raunchy Realty. Betty

stiff enough, braced that way.

Well, this was what I came for. George showed up and I paid him with money I had borrowed on my credit card. We went home, and the thing laid out behind the house for an unconscionably long time.

The most obvious thing to do was to dig a big hole next to the peak of the roof, stand the bottom section in it, and fill the excavation with wet cement. I could bolt on the other sections after the concrete cured and brace it to the house. No. That was the only direction we could ever hope to build onto our house. By-n-by, I traded a fairly good swivel chair (that only needed a little welding and only had a small rip in the cushion) for three unequal lengths of nearly straight one-inch pipe with only a little surface rust. They would not fit into the tower legs. After two hours of hard filing, they were still a smidgen too big. I took them to the welder. He told me what it would cost to turn them down on his lathe. Too much. Inspiration struck. I took the pipes to the hardware store. For a buck, the nice man threaded the first four inches on each one. That reduced the diameter a little and they fit into the tower legs just fine.

ugly besides. And with all the effort, it isn't as high as the electric wires to the east. And there is still 200 feet of rock to the west. Signals coming in all the way from Hawaii are not tough enough to penetrate much rock. Maybe there isn't such a thing as "good enough." Maybe "good enough" is just an illusion.

A man came to my store and traded a nice TV antenna and mast for some used duffel bags. Before the sun went down, that hardware was all standing on end. TV reception was better, even if the programs weren't. The FM station from fifty miles over the mountains came in perfectly. We could listen to beautiful music. And 1 had a taller skyhook. That was the real motive.

W7KJM lent me an inverted vee and an NCX-3. I tied a dead padlock to a length of nylon line and slung it over the TV antenna

The Final Solution

Anyway, one fine day we made a last back-breaking payment and the mortgage company sent us our title. And a few days after that an ad appeared:

> COLOR TV \$75. Waterbed \$100. 30' aluminum twoer [sic] \$90. Trash-trailer \$250. 537-XXXX

Now, a "twoer" thirty feet long might be a boatbut not for \$90. Then, again, it might be a tower. It was a long-distance call, but I dialed during daylight.

"Роророророр. Роророр. Popopopopopo pop," etc. "B-r-r-r-r-r-r-r. B-r-r-r-r-r-r-r," etc.

"Raunchy Realty. Betty speaking. May I help you?"

"You advertised a tower for ninety dollars?"

"Yes, sir. Would you like to look at it?"

"Yes, ma'am. Could you tell me ...?"

"Uh, this is me again. Is somebody in the office selling a tower?"

"Wait. I don't know. Uh, I thought you wanted to rent that garage for ninety dollars. Fred. Ff-rr-ee-dd! Somebody wants a tower."

"Tower? Oh, yeah," I heard in the background, along with a typewriter. "George has one he wants to get rid of. It's that pile of scrap iron in the alley."

It was fifty miles away. We were there very shortly. George was not there but his tower was. It looked so pitiful lying in three pieces by the garbage cans. It didn't look like it would even reach the eaves, much less the high-lines. I picked up a section in each hand. It was not aluminum, but steel. Even so, it didn't weigh much. I had really expected something much, much heavier. On the other hand, the sections seemed

I dug a hole and calculated the amount of concrete to fill it up. Fifty bucks?! No way!

I bought ten bucks worth of instant-mix concrete and gathered about a ton of rocks. I joined the pipes to the bottom of a tower section and stood it up in the bottom of the hole and plumbed it with a carpenter's level. The carpenter was using some other tool at the time and didn't mind a bit.

By choosing the rocks carefully, there was not a lot of space between them. A layer of rocks and a pour of soupy cement poked down with a stick; another layer of chunks and more liquid stone. The pre-mix and the stones and the hole came out remarkably even. I smoothed it off immediately and again an hour later. At sundown, I carved a date in it and covered it with dirt so it wouldn't dry

out before it had a chance to cure. (Contrary to common belief, concrete does not harden by drying out. It actually combines with the water and becomes a different sort of substance.)

There stood my stub of a tower for a long time. It began to look like the situation described in Luke 14:28-30. I climbed up, balancing the second section on end, and tried to fit it on top of the first. Maybe it can be done. Maybe a suicidal maniac will accomplish such a thing, someday. I won't try it again. Ever.

Success By Committee

W7KJM promised me a crew for an antenna-raising party if I would put the whole thing together. So, I got all the bolts, insulators, guy wire, and turnbuckles I thought I needed. I set the guy anchor posts deep in the ground and tamped buckets of rocks around them. I

took that lonesome section off its makeshift base and put the whole tower together and attached the guys.

Exactly at the appointed hour, Ed, Ray, Paddy, Bob, Randy, and Dick drove up in a convoy.

One minute later they were all driving away again. The tower was up and guyed. They barely stopped for the sandwiches and Kool-Aid my wife brought out to the "party." They wouldn't accept pay or thanks.

"That's what ham buddies are for, Glenn."

That was guite a while back. I admire the tower every day. (What else is it good for? I don't have an antenna to put on it.) I climb it sometimes for the superb view from the top. I made a brace for the base because those three pipes go eye-high out of the ground before the tower even begins.

Today I bought nine feet of 11/4-inch pipe for a mast. It was a foot too long to go into the tower from the side. No way was I going to carry it up to the top and try to stuff it into the socket from above. At the price I paid, I sure didn't want to saw off a foot of it. Finally, I dug a hole in the ground and shoved the mast into the tower from below ground.

It is night. As I write this, my tower and mast rise way above the electric wires. Maybe I will have an antenna soon. There's this guy down in Phoenix with a 20m beam for sale. If he'll just wait until the garage-man finishes putting a new motor in my pickup, I'll borrow some money on my credit card again and go buy it. It's only a five-hundred-mile round trip, and I want to take my children to visit their grandparents, anyway.

DEAL WITH #1!

CARLOAD INVENTORIES • ROCK BOTTOM PRICES 24-HOUR SERVICE

LINES:

ALPHA AFA AVANTI BEARCAT BIRD ASTRON BENCHER ALLIANCE

CUSHCRAFT COLLINS CDE DRAKE

DENTRON KLM HY GAIN KENWOOD HUSTLER MICROLOG ICOM

MOR GAIN MIRAGE MFJ MINI-PRODUCTS NYE

PALOMAR ENG. REGENCY SWAN TEN TEC

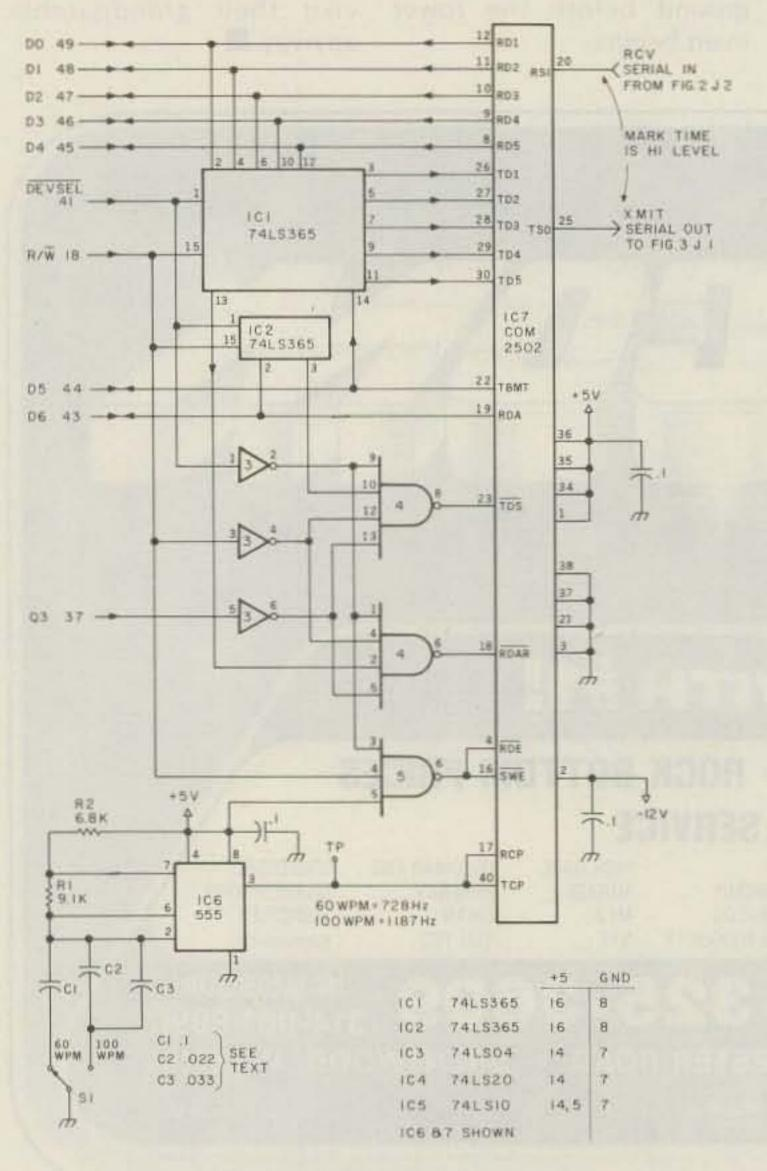
UNIVERSAL UNARCO-ROHN VIBROPLEX Kantronics

CALL TOLL FREE 1-800-325-3609 IN MISSOURI 314-961-9990 MID-COM ELECTRONICS • 8516 MANCHESTER ROAD • BRENTWOOD, MO 63144 WeisterCard

- 52

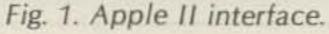
Apples: Five Bits or Eight — tired of "Space Invaders"? Then turn your Apple II on to RTTY!

Carl Jensen WB6MEP 9842 Palais Road Anaheim CA 92804 f you have run out of things to do with your Apple 11 lately, you might



like to try this project. It will get you operating on 5-bit RTTY and, with a little rewiring, 8-bit ASCII also. For 8-bit ASCII, you will have to rewrite the program. The Apple II interface in Fig. 1 is built around the COM 2502 UART. The AY5-1013 is an exact replacement and may be used. The system can be used with any SSB or FM transceiver.

bit 5 high, it puts the next character to be transmitted on data-bus bits 0 through 4 and sets bit 6 high also. Bit 6 high is TDS and enters the character into the UART at TD1 through TD5. The UART then clocks the character out serially at TSO. One start bit and two stop bits are added by the UART.




How It Works

See Fig. 1. During receive, the UART accepts serial data at pin 20, RSI. When one complete character has been received, it is available in parallel form at RD1 through RD5. We know this character is ready when RDA goes high. RDA is tied to the Apple's databus bit 6 which we test in the program. The character is processed and printed on your TV monitor. Next, the Apple sends RDAR on bit 5, which resets RDA to low so that we can tell when the next character comes in.


During transmit, the UART tells us it is ready to transmit the next character by bringing TBMT high. TBMT is tied to data-bus bit 5. When the Apple detects Enabling RDE and SWE puts the received data and status bits on the data bus. When not enabled, these outputs are at a high impedance and will not disturb Apple operation. IC6 is the $16 \times$ clock generator. Provision is made for either 60- or 100-wpm operation.

Fig. 2 is the demodulator. Receiver audio is fed into J1 from your receiver headphone jack. The speaker is handy for listening to incoming signals. The audio bandpass filter is not necessary but can help with QRM and QRN. Also, the output of the filter can be fed to a scope for use as a tuning indicator of sorts. More on this later. I used an Autek filter. You can use any kind of filter you wish, or none at all. During FSK, when the demodulator senses a 2295-Hz tone, it puts out a high level at J2. When a 2125-Hz




AUTOMATIC SWR & PEAK READING HF POWER METER MODEL APM-1H \$99.95

Frequency Coverage:	1.8 - 60 MHz
Input Impedance:	50 - 52 ohms
Power Range:	0 - 200, 1000, 2000W
SWR Range:	1:1 - 10:1
Power Modes:	Average & PEP
Accuracy:	±10%
Power Requirements:	117 VAC 60 Hz




AUTOMATIC SWR & PEAK READING VHF POWER METER MODEL APM-1V \$99.95

Frequency Coverage:	50 - 150 MHz
Input Impedance:	50 - 52 ohms
Power Range:	0 - 20, 200W
SWR Range:	1:1 - 10:1
Power Modes:	Average & PEP
Accuracy:	±10%
Power Requirements:	117 VAC 60 Hz



SWR & POWER METER FOR HF/VHF MODEL PM-3HV \$54.95

Frequency Coverage: 3 - 150 MHzInput Impedance: 50 - 52 ohmsPower Range: 0 - 20, 200, 1000WSWR Range: 1:1 - 5:1Accuracy: $\pm 10\%$ Power Requirements: 12 VDCIlluminated meters for mobile operator






SWR & POWER METER FOR HF/VHF
MODEL PM-4HV\$44.95Frequency Coverage:3 - 150 MHzInput Impedance:50 - 52 ohmsPower Range:0 - 20, 200, 1000WSWR Range:1:1 - 3:1Accuracy:±10%Power Requirements:None

Velcro for mobile mounting




MIKE COMPRESSOR WITH LINEAR AMPLIFIER MODEL MCLA-1 \$89.95 Compressor Section Frequency Range: 100 – 10000 Hz Distortion: Within 0.4% Linear Amplifier Section Frequency Range: 300 – 10000 Hz Gain: 25 dB (12V) Power Requirements: 9 VDC



FLAT RESPONSE SWR & POWER METER FOR HF MODEL PM-2H \$89.95

MODELIMENT	400,00	
Frequency Coverage:	1.8 - 60 MHz	
Input Impedance:	50 - 52 ohms	
Power Range:	0-200, 1000, 2000W	
SWR Range:	1:1 - 3:1	
Accuracy:	±10%	
Power Requirements:	None	



R

FLAT RESPONSE SV FOR VHF	WR & POWER METE
MODEL PM-2V	\$89.95
Frequency Coverage:	50 - 150 MHz
Input Impedance:	50 - 52 ohms
Power Range:	0 - 20, 200W
SWR Range:	1:1 - 3:1
Accuracy:	±10%
Power Requirements:	None

Manufactured By: AKIGAWA ELECTRONICS CORPORATION

AIK

Distributed Exclusively By: MACAW ELECTRONICS INCORPORATED P.O. Box 66, Carlsbad, Calif, 92008 Phone (714) - 434-1078 Telex 181743 MACAW CSBD



SWR & POWER MET	ER FOR MOBILE
MODEL PM-5H (HF)	\$49.95
MODEL PM-5V (VH	
Frequency Coverage:	1.8 - 30 MHz (PM-5H) 50 - 150 MHz (PM-5V)
Input Impedance:	50 - 52 ohms
Power Range:	0 - 20, 200 W ±10%
Power Requirements:	12V DC
Complete with direction	onal coupler unit



ACTIVE AUDIO FIL	TER
MODEL AAF-1	\$89.95
Filters:	Band Pass+Notch
Center Frequency	
Shift Width:	200 - 2500 Hz
Input Impedance:	8 - 600 ohms
Output Impedance:	8 ohms
Output Power:	1W max.
Power Requirements:	9 VDC 150 mA



PRESELECTOR MODEL PR-1	\$109.95
Frequency Coverage: Gain:	3 – 30 MHz 20 dB at 7 MHz, Variable
RF Attenuation: Input/Output	-20 dB & -10 dB
Impedance: Relay Power	50 - 75 ohms
Capability: Power Requirements:	200W CW 117 VAC 60 Hz

(Prices are suggested list and are subject to change without notice.)

tone comes in, it puts out a low level. In FSK (10 meters and below), 2295 Hz is used as the mark time; 2125 Hz is used as the space. This gives a downward shift of 170 Hz. In AFSK (6 meters and above), the tones are reversed. S1 selects FSK or AFSK and will be labeled during alignment.

Fig. 3 is the modulator. The input at J1 is from the serial output of the UART. For a high input, we get a 2295-Hz tone at J2. A low input gives us 2125 Hz out. The output of the XR210 is made into a sine wave by the low-pass filter so that our transmit signal will not be too wide. The filter cutoff is about 3 kHz. S1 allows you to identify in CW. S2 is wired in at the mike jack the same way as a PTT switch. S3 selects FSK or AFSK.

Construction

The interface is built on an Apple hobby/prototype board, Apple part number A2B0001X. This board is made to plug into the I/O slots at the back of the Apple. S1 is brought out in back of the Apple so that you can get at it. No layout is included with this project because nothing is critical. You should have no trouble if good general construction practice is used. Capacitors C1, C2, and C3 must be of good quality, like mylarTM or polystyrene. It is a good idea to construct the IC6 circuit on an experimental basis first and trim C1, C2, and C3 to get the clock frequency within 1%. A frequency counter is the only good way to do this. At 60 wpm, the frequency at IC6, pin 3, should be 728 Hz plus or minus 7 Hz. At 100 wpm, it will be 1187 Hz plus or minus 10 Hz. This trimming can be done with small value mica or ceramic capacitors. After you have built the circuit on the Apple board, check the clocks

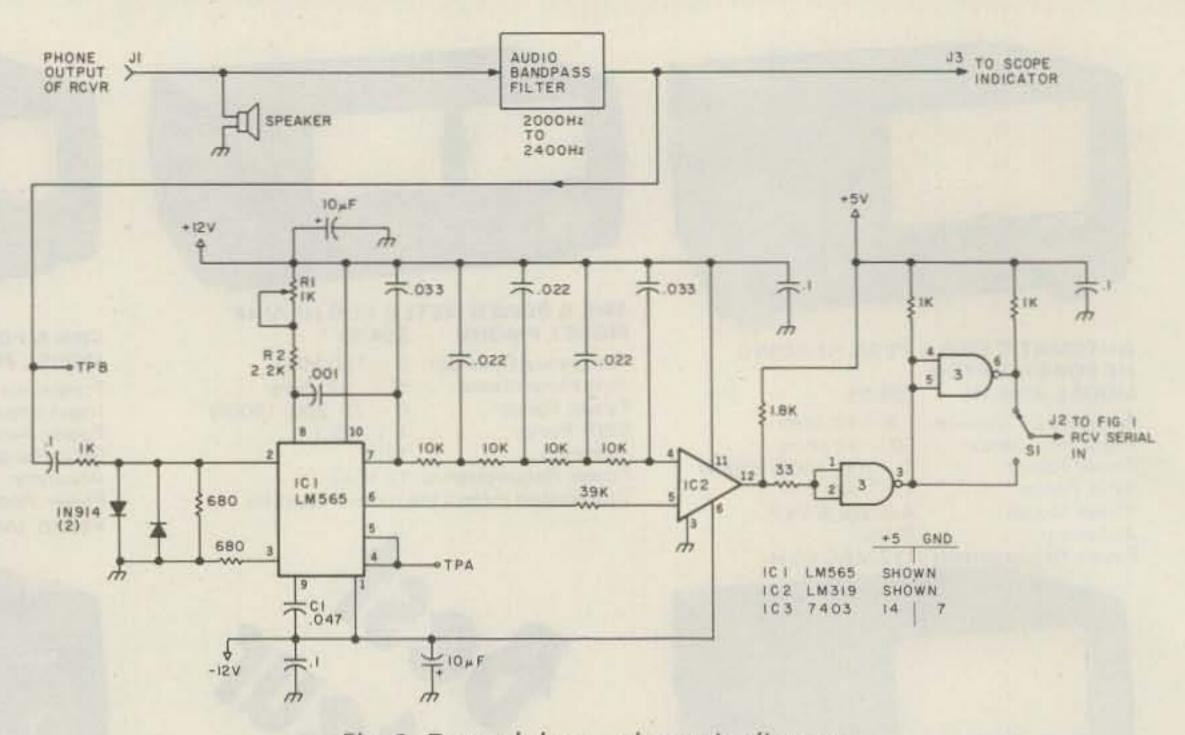


Fig. 2. Demodulator schematic diagram.

again. They may need a little more trimming.

My SSB phone-jack output is 8 Ohms, so a speaker at J1 works fine (see Fig. 2). If yours has a higher impedance, you may need a transformer to match to the speaker. The power supply for Figs. 2 and 3 is separate from the Apple. If you wish, you could use power from the Apple for these circuits also. C1 should be a good quality capacitor. S1 is brought out to the front panel. 3) should be of good quality. S1, S2, and S3 are brought out to the front panel. The chokes are the common 88-mH variety or equivalent. In all circuits, resistors are quarter- or half-Watt 5%. All capacitors not mentioned may be of any type.

in the second second

frequency counter. Now hook the frequency counter to J2. Put S3 to FSK and short J1 to ground. Adjust R2 for 2125 Hz. If you can't get 2125 Hz, adjust both R1 and R2 for 2125 Hz. Put S3 to AFSK and adjust R1 for 2295 Hz. These controls are interacting, so go back and forth several times until you have the correct tones. The tones are very stable and will stay within 1% drift easily. Now verify the conditions listed in Table 1.

C1 in the modulator (Fig.

Alignment

First do the modulator. With S1 in normal, hook the scope to J2 and make sure you have an audio sine wave. Adjust R3 for about 1 volt or enough to run your

The output at J2 should be a nice-looking sine wave.

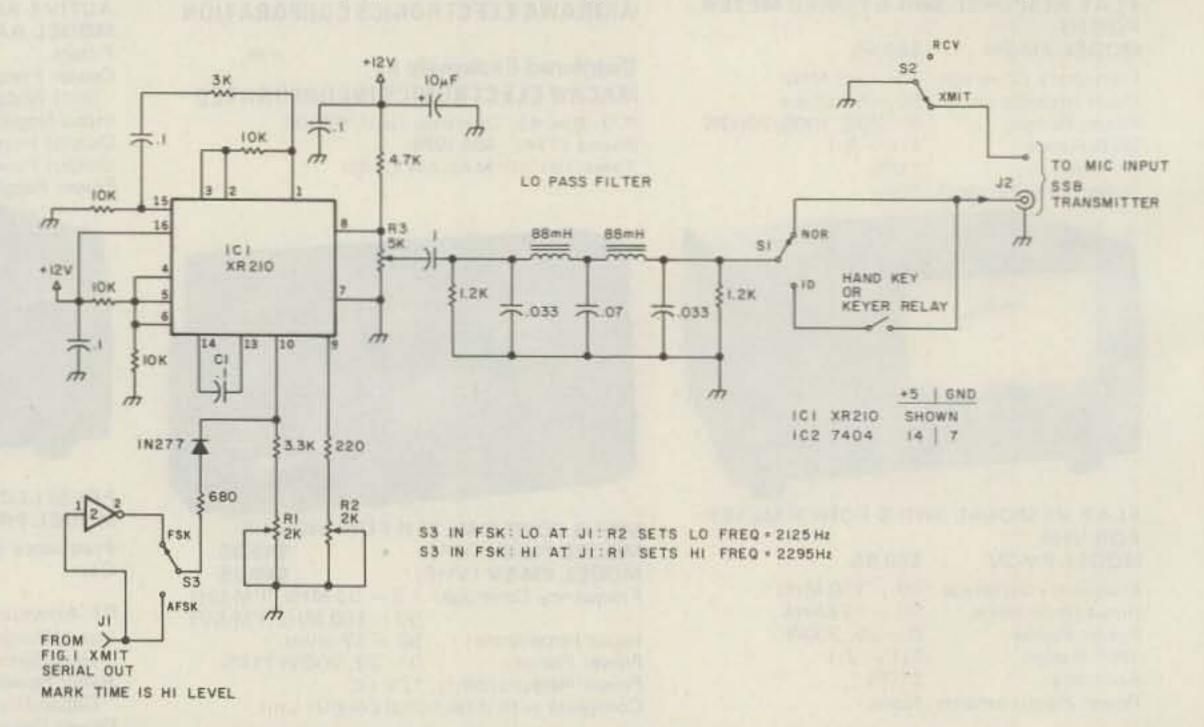


Fig. 3. Modulator. Output in FSK: mark time = 2295 Hz; space = 2125 Hz. Output in AFSK (tones are reversed): mark time = 2125 Hz; space = 2295 Hz.



FOK OUK SPECIAL PRICE CALL

- * Priority channel.
- * Auto-scan entire band or memories only.
- * 2.5 watts (Hi) or 200 Mw. (Lo) output.
- * Keyboard entry doubles as TTP on Xmit.
- * Supplied with Ni-Cad battery, wall charger, flex ant. & mini earphone.

TOLL FREE 415 IAM RADIO CENTER ister charc 8340-42 Olive Blvd.
 P.O. Box 28271
 St. Louis, MO 63132

Program	listing.	Ø8BØ D6 Ø Ø8B1 D7 1 Ø8D2 4A R Ø8D3 45 S
Data Table #8## A# Blank #8#2 8A Line Feed #8#2 8A Line Feed #8#3 C1 A #8#4 A# Space #8#5 D3 S #8#6 C9 I #8#7 D5 U #8#8 8D Carriage Return #8#9 C4 D #8#8 CA J #8#0 C6 F #8#0 C8 K #81# D4 T #811 DA Z #812 CC L #813 D7 W #814 C8 H #815 D9 Y #816 D# F #817 D1 Q #818 CF O #818 CF O #819 C2 B #818 AA * #810 D8 X #810 D8 X	<pre>\$\$38 B9 9 \$839 BF ? \$\$30 A6 & \$\$30 AF / \$\$30 AF / \$\$30 AF / \$\$31 AA * \$\$837 AA * \$\$837 AA * \$\$887 AA * \$\$883 AA * \$\$881 AA * \$\$881 AA * \$\$882 AA * \$\$885 AA * \$\$885 AA * \$\$885 AA * \$\$886 AA * \$\$886 AA * \$\$886 AA * \$\$886 AA * \$\$887 C5 Bell (CTRL G) \$\$888 42 Line Feed \$\$889 AA * \$\$888 AA * \$\$880 AA * \$\$88</pre>	Ø8B1 D7 1 Ø8D3 45 S Ø8B2 D3 2 Ø8D4 50 T Ø8B3 C1 3 Ø8D5 47 U Ø8B4 CA 4 Ø8D5 50 T Ø8B5 DØ 5 Ø8D7 53 W Ø8B6 D5 6 Ø8D7 53 W Ø8B6 D5 6 Ø8D7 53 W Ø8B6 D5 6 Ø8D7 53 W Ø8B7 C7 7 Ø8D8 50 X Ø8B7 C7 7 Ø8D8 A * Ø8B8 C6 8 Ø8D8 A * Ø8B8 DE : Ø8D7 AA * Ø8B8 DA * Ø8D8 AA * Ø8B8 DA * Ø8D7 AA * Ø8B7 No Data. This address is for character counter. for character counter. Ø8C3 4E C </td
Ø81E D6 V Ø81F AA * Ø82Ø AØ Blank Ø821 B3 3 Ø822 8A Line Feed Ø823 AD - Ø824 AØ Space Ø825 87 Bell Ø826 B8 8 Ø827 B7 7 Ø828 8D Carriage Return Ø829 A4 \$ Ø828 A7 * Ø828 A7 * Ø828 A7 * Ø828 A7 * Ø828 A4 \$ Ø828 A7 * Ø828 A4 \$ Ø828 A5 5 Ø831 A2 * Ø833 B5 5 Ø831 A2 * Ø833 B2 2 Ø834 A3 #	Ø896 AA * Ø897 AA * Ø898 AA * Ø898 AA * Ø899 AA * Ø898 AA * Ø884 GP \$ Ø883 D4 # Ø884 G9 \$ Ø884 G9 \$ Ø885 AA * Ø885 AA * Ø886 DA & Ø887 GB * Ø888 GF (Ø889 D2) Ø83A A5 * Ø888 A5 A3 *	TmitØ9ØØA9F5LDALtrs to AØ9Ø220B4Ø9JSRSend LtrsØ9Ø5A9ØØLDAØ9Ø78DEØØ8STASet flag to LtrsØ9Ø78DEØØ8STASet character counter to ØØØ9Ø02CØØCØBITIs key down?Ø91010FBBPLLoop if notØ912ADØØCØBITClear keyboardØ918CDE2Ø8CMPIs it CTRL R?Ø918CDE2Ø8CMPIs it CTRL A?Ø920FØCABEQYes so go to Ø8E9Ø910CDE4Ø8CMPØ9217CDE6Ø8CMPØ922CDE5Ø8CMPØ923FØCABEQYes so go to Ø8E0Ø924FØC6BEQYes so go to Ø8E7Ø925FØC6BEQYes so go to Ø8E7Ø926CDE7Ø8CMPØ927DDE6Ø8CMPØ928FØC6BEQYes so go to Ø872Ø927DDE6Ø8CMPØ928FØC6BEQYes so go to Ø872Ø9297DDE6Ø8CMPØ926FØBNNot a linefeed so go to Ø930Ø93120Ø8LDAØ934A98ALDAØ934<

B6 6 2Ø 40 Ø835 ØSAD C3 -Ø936 ED FD JSR Print linefeed Ø9 ØD Ø836 BØ Ø Ø8AE DC Ø939 JMP Do again Ø8AF DD ø8 \$4 Ø837 B1 1 CD Ø93C CMP Is it a space?

If not, the low-pass filter is not working correctly. Both tones at J2 should be the same amplitude within plus or minus 10%.

Now align the demodulator. With no input at J1, hook the frequency counter to test point A at IC1, pin 4. You should be able to adjust R1 to 2200 Hz. If not, something is wrong with R1, R2, or C1. For the next alignment, we are going to use the modulator. Also, you will need a TTL symmetrical square-wave generator at about 50 Hz. The circuit of Fig. 4 gives you some tips on how to make one. Hook the output of your TTL symmetrical square-wave generator to the modulator, J1. Modulator S3 can be in either position. Modulator S1 should be in normal. Open the circuit at demodulator TP B and connect modulator J2 to the input of IC1 at TP B. Now hook the scope to demodulator J2. You should get a square wave. The crossover points will be jittery. This is normal. Now adjust demodulator R1 for a symmetrical square wave. Exactly half the square wave should be

S3 to FSK S3 to FSK	J1 grounded J1 to +5 V	output is 2125 Hz output is 2295 Hz	spac
GEORET ROOMSHELL	and the second second	and a second s	
S3 to AFSK	J1 to +5 V	output is 2125 Hz	mark
S3 to AFSK	J1 grounded	output is 2295 Hz	space

low and the other half should be high. Make sure of the following conditions: Ground modulator J1. With modulator S3 in FSK, you should have a low level at demodulator J2. If not, flip demodulator S1 to the other position. Label this position FSK. Label the opposite position AFSK. Now, with demodulator S1 in FSK, connect +5 V to modulator J1. You should get a high level at demodulator J2.

Now let's check out your SSB transceiver. For starters, the output of modulator J2 should be about 50 mV. Set R3 for this value. If this is not enough to drive your transmitter, then increase the level as needed. Connect modulator J2 to the mike input. Put modulator S3 to FSK, S1 to normal, +5 V to J1, transceiver mode to SSB, and mike gain off. Throw modulator S2 to XMIT; advance mike gain.

Caution! Use only enough mike gain to run your transmitter at about 40% to 50% of its rated dc plate input power on CW.

Next, you must make sure your transceiver is in USB so that the frequency shift will be downward. A good way to do this is to check transmitter frequency with your counter or listen to it on another receiver tuned to USB.

Example in FSK and USB

Your vfo equals 3620000 Hz + 2295 Hz = 3622295 Hz. This is the mark time frequency. Now connect modulator J1 to ground. Vfo equals 3620000 Hz + 2125 Hz = 3622125 Hz. This is the space frequency. Your transmitter shifted 170 Hz lower.

Ø93F Ø941	DØ 2Ø	19 ED	FD	BNE JSR	Not a space so go to Ø95A Print	Ø9DA / Ø9DC 8
Ø944 Ø947	2Ø EE	B4 E1	ø9 ø8	JSR INC	Send Add 1 to character counter	Ø9DF 2 Ø9E2 1
Ø94A	A9	43		LDA		Ø9E4 A
Ø94C Ø94F	CD FØ	E1 Ø3	ø8	CMP BEQ	Is character counter = to 67? Yes so go to \$954	Ø9E7 2 Ø9EA 0
Ø951	4C	ØD	Ø9	JMP	Counter not 67 yet so do again	Ø9ED F
Ø954 Ø957	2Ø 40	3A ØD	FF Ø9	JSR JMP	Ring bell Do again	Ø9EF 0 Ø9F2 F
Ø95A	CD	ØD Ø8	Ø9 Ø8	CMP	Is it carriage return?	Ø9F4 0
Ø95D Ø95F	DØ 2Ø	ØB	FD	BNE	Not a carriage return so go to Ø96A Print carriage return	Ø9F7 F Ø9F9 0
\$962	20	B4	Ø9	JSR	Send	Ø9FC F
Ø965 Ø967	A9 2ø	ØØ	ø9	LDA JMP	Do again	Ø9FE A
Ø96A	AA	1		TAX	A to X	ØAØ1 A ØAØ2 2
Ø96B Ø96E	BD CD	ØØ 1B	Ø8 Ø8	LDA CMP	Get RTTY character Is it = to AA?	ØAØ4 H ØAØ6 8
Ø971	Dø	\$3	po,	BNE	Not AA so go to \$976	ØAØ7 2
Ø973	40	36	\$9	JMP	It is AA so print	ØAØ9 0
Ø976 Ø979	2D 3Ø	E8 17	ø8	AND BMI	Is it a letter? Not a letter so go to \$992	BADC D
Ø97B	20	EØ	ø8	BIT	Is flag = to letters?	ØAØE A ØA1Ø 8
Ø97E	30	¢4		BMI	Flag not = to letters so go to \$984	ØA13 4
Ø98Ø Ø981	8A 4C	41	Ø9	TXA	Flag is = to letters so Print and send	ØA16 0 ØA19 D
Ø984	A9	øø		LDA		ØA1B 4
Ø986 Ø989	8D A9	EØ F5	ø8	STA	Set flag to letters Address of letters to A	ØA1E Ø ØA21 A
Ø988	20	84	\$9	JSR	Send	ØA22 B ØA25 2
Ø98E	8A	1.4	de	TXA	Get character back	
Ø98F Ø992	4C 2C	41 EØ	Ø9 Ø8	JMP BIT	Print and send It is a figure so is flag = to figures?	ØA28 4
\$995	10	\$4		BPL	Flag not = to figures so go to \$99B	Send Co
Ø997 Ø998	8A 4C	41	ø9	TXA	Flag is = to figures so Print and send	ØA2C A
\$99B	A9	80	100	IDA	It is a figure so	ØA2E E
Ø99D		EØ	ø8	STA	Set flag to figures	ØA31 0 ØA33 F
Ø9AØ Ø9A2	A9 2Ø	F6 B4	Ø9	LDA JSR	Address of figures to A Send figures	ØA35 2
Ø9A5	40	8E	ø9	JMP	Send character	ØA2C A ØA2E E ØA31 0 ØA33 F ØA35 2 ØA38 E ØA39 4
Send	the second s	outi	ne			ØA3C 4
Ø9B4 Ø9B5	A8 AD	вø	cd	LDA	A to Y Get UART status	CO abar
Ø988	29	20	CØ	AND	Is TBMT up?	CQ char ØA4Ø F
Ø9BA	FØ	F9	40	BEQ	No do again	ØA49 F
Ø9BC Ø9BF	89 8D	øø Bø	ø8 Cø	LDA STA	RTTY character to A Send	ØA49 F ØA52 C ØA5B C ØA64 D
Ø902	6ø			RTS	Do again	ØA64 D
Rev						ØA6D A ØA76 A
Ø9C6	4C	øø	Ø9	JMP	Go to Tmit	ØA7F A
Ø909	4C	20	ØA		Go to send CQ	ØA88 F
Ø900 Ø90F			sses.		r define. r define.	ØA91 0 ØA9A 0
and and a	The second		Server al	21200		ØAA3 D

Ø9DA	49	20		LDA								
Ø9DC	8D	Bø	CØ	STA	R	eset	RDA	-				
Ø9DF	20	øø	CØ				y do					
Ø9E2	10	1A		BPL					Ø9FE			
Ø9E4	AD	ØØ 1Ø	CØ	LDA			tey c					
Ø9E7	20	1Ø	CØ	BIT			· key		'd			
Ø9EA	CD	E3	¢8	CMP			CTR					
Ø9ED	Fø	D7		BEQ	Y	es s	o go	to	Ø9C6			
Ø9EF	CD	E4	ø8	CMP			CTR					
Ø9F2	Fø	DS		BEQ	Y	es s	o go	to	Ø909			
Ø9F4	CD	E5	ø8	CMP			CTR					
Ø9F7	FØ	E5 D36	de	BEQ					ø9cc			
Ø9F9	CD	E6	ø8	CMP			CTR					
Ø9FC	FØ	D1	ad	BEQ					Ø9CF			
Ø9FE	AD	Вø	CØ	LDA	G	et U	ART	stat	us			
ØAØ1 ØAØ2	AA	Sec.		TAX	-		11	-				
ØAØZ	29	40		AND			A up		lane			
ØAØ4	FØ	D9		BEQ			go		9DF			
ØAØ6	A8	1.12		TXA			s up			1 54	**	
ØAØ7 ØAØ9	29 CD	1F F8	ø8	AND					ntro	T PT	La	
ØAØC	DØ	Ø8	po	CMP BNE			fig			80	ro to	ØA16
ØAØE	A9	20		LDA					igur		50 00	price
ØAIØ	8D	ĒØ	ø8	STA	-		- ab		10 at			
ØA13	4C	DA	Ø9	JMP	D	o ag	ain					
ØA16	CD	F7	øs	CMP			let	ters	?			
ØA19	DØ	Ø3 D5	-	BNE						SO I	go to	ØA1E
ØA1B	4C	D5	Ø9	JMP						100000		
ØAIE	ØD	EØ	ØB	ORA	G	et t	he a	ddre	SS			
ØA21	AA.			TAX								
ØA22	BD	øø	ø8	LDA		and the second second		hara	cter			
ØA25	20	ED	FD	JSR		rint						
ØA28	4C	DA	ø9	JMP	D	o ag	ain					
Send ØA2C	00	id			-	100		-				
ØA2C ØA2E	AZ	40	de	LDX			add					
DAZE dia 21	BD	øø	ØA	LDA					fro		Die	
ØA31 ØA33	C9	AA		CMP BEQ					#A3C	er		
da 35	FØ 2Ø	Ø7 B4	\$9	JSR		es s end	o Bo		page			
ØA 38	E8	Pit	10	INX		ena						
ØA 39	4C	2E	ØA	JMP	E	o ag	ain					
ØA35 ØA38 ØA39 ØA30	4C	D5	ø9	JMP-		o Re						
CQ ch	arac	ter	tabl	e								
CQ ch ØA4Ø	F5	F5	C4		ø	D7	C2	F6	B6			
ØA49	F5	CD	C5	DØ A	ø	AØ	C3	DI	AØ			
ØA 52	C3	D1	AØ		01	AØ	C3	D1	AØ			
ØA5B	03	D1	AØ	C3 I	01	AØ	C4	C5	AØ			
ØA64	D7	C2	F6	B6 H	15	CD	C5	DØ	AØ			
ØA6D	AØ	C3	D1	AØ C	3	DI	AØ	C3	D1			
ØA76	AØ	03	DI	AØ C	38	DI	AØ	03	D1 P6			
ØA7F ØA88	AØ	C4 CD	05			D7	C2	F6 D1	B6			
ØA91	F5 C3	DI	C5		10	AØ	C3	DI	AØ			
dAOA	62	DI	AØ		14	AØ	03	DE	AØ			

05

AØ

Ø9D5 A9 ØØ LDA Ø9D7 8D EØ Ø8 STA Set flag to letters

Operation

For the program to work as is, you must put the Apple II interface into slot number 3. Operating in transmit is easy. The return key transmits a carriage return. The left arrow key transmits a line feed. Any characters you type on the Apple keyboard that are not compatible with RTTY will print a * and nothing will be sent. You do not have to worry about letters and figures keys. The Apple automatically sends these.

On a standard RTTY printer, 72 characters may be typed before you must type line feed and carriage return. This is hard to keep track of in your head, so the Apple keeps track of how many characters you have typed after the last carriage return, and when the total is 67, the bell rings to let you know you are near the end of a line.

If you are in transmit, you type CTRL R to get to receive. If you are in receive, you type CTRL T to get to transmit. If you want to call CQ, you type CTRL C. Provision is made for special messages or character handling. CTRL A and B are provided in the program for these. Entering the program at \$0900 starts you at transmit.

In receive, tune your receiver until you get good copy on the TV screen. The tones will sound highpitched when you get good copy; with a little practice you can tune this way, but a tuning indicator is better. If you used a low-pass filter in the demodulator, you can hook a scope to J3 and tune by maximum signal on the scope. This will get you very close. The idea is to tune your receiver until the received-signal mark frequency produces a tone of 2295 Hz from your receiver. Then the space tone will be 2125 Hz, if the other fellow is using a shift of 170 Hz—which is the case about 99% of the time.

03

F6

AA

C2

CB

D7

CB

ØAAC

ØAB5

AØ

AØ

D1

C2 F6 B6 F5 CD C5 DØ AØ

AØ

C4

B6 F5 CD C5 DØ

If you are going to operate on 6 or 2 meters, put all switches in AFSK. AFSK on FM is easier because there is no tuning to do if you are using a synthesized or crystal rig.

When you are trying to tune in a signal, there may be times when you just can't get good print even if the signal is strong. If this happens, try flipping demodulator S1 to the other position. The other fellow may be transmitting upside down.

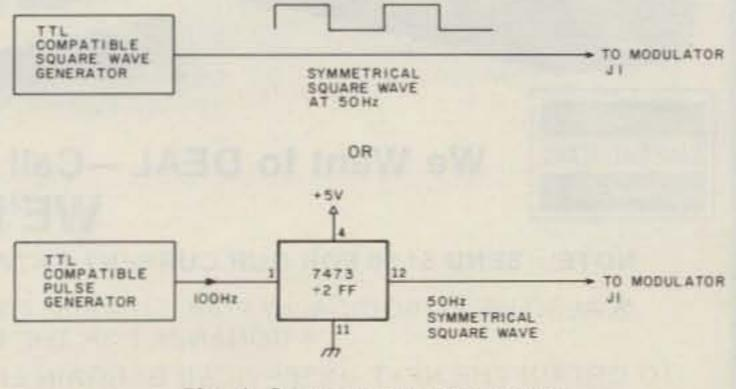


Fig. 4. Square-wave generator.



0A40	F5	letters
0A41	F5	letters
0A42	C4	D
0A43	C5	E
0A44	A0	Space
0A45	D7	W
0A46	C2	В
0A47	F6	figures
0A48	B6	6

0A49	F5	letters
0A4A	CD	Μ
0A4B	C5	E
0A4C	D0	Р
0A4D	A0	Space
0A4E	A0	Space
Etc.		

Only address low is used. The high order (08) is left

Any addresses not listed are "don't care," and you may use them for expansion. If you want to use CTRL A or B for special messages or character handling, you must load the starting addresses of your program at \$08EF for CTRL A and 08F2 for CTRL B if you are in transmit. The same starting addresses will be at 09CC for CTRL A and 09CF for CTRL B when in

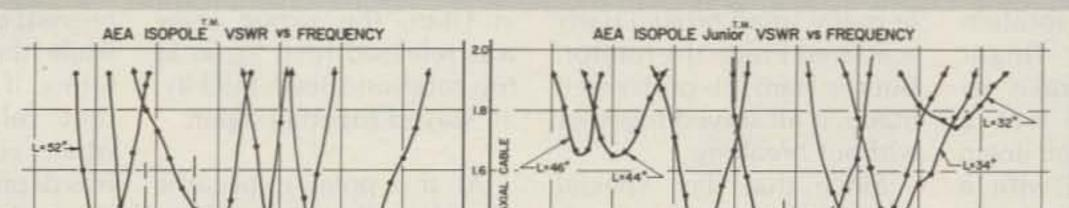
1. RTTY Handbook, Tab Books, No. 597, Edited by Wayne Green. 2. Specialized Communications

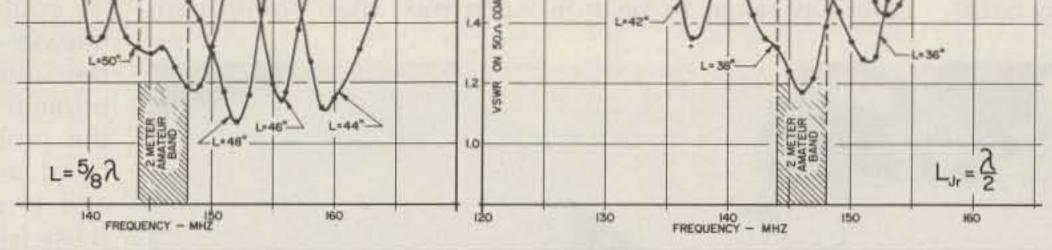
72 73 Magazine • April, 1981

MORE PERFORMANCE FOR YOUR DOLLAR! COMPETITORS KNOW ABOUT THE **ISOPOLE** DO YOU? STUDY THE FACTS ...

The IsoPole is building a strong reputation for quality in design and superior performance. The IsoPole's acceptance has already compelled another large antenna producer to make a major design modification to his most popular VHF Base Station antenna. Innovative IsoPole conical sleeve decouplers (pat. pend.) offer many **new** design advantages.

All IsoPole antennas yield the **maximum gain attainable** for their respective lengths and a zero degree angle of radiation. Exceptional decoupling results in simple tuning and a significant reduction in TVI potential. Cones offer greater efficiency over obsolete radials which radiate in the horizontal plane and present an unsightly bird's roost with an inevitable "fallout zone" below. The IsoPoles have the broadest frequency coverage of any comparable VHF base station antenna. This means no loss of power output from one end of the band to the other, when used with SWR protected solid state transceivers. **Typical SWR is 1.4 to 1 or better across the entire band!**





Outstanding mechanical design makes the IsoPole the only logical choice for a VHF base station antenna. A standard 50 Ohm SO-239 connector is recessed within the base sleeve (fully weather protected). With the IsoPole, you will not experience aggravating deviation in SWR with changes in weather. The impedance matching network is weather sealed and designed for maximum legal power. The insulating material offers superb strength and dielectric properties plus excellent long-term ultra-violet resistance. All mounting hardware is stainless steel. The decoupling cones and radiating elements are made of corrosion resistant aluminum alloys. The aerodynamic cones are the only appreciable wind load and are attached directly to the support (a standard TV mast which is **not supplied**)

Operating on MARS or CAP? The IsoPole and IsoPole Jr. antennas will typically operate at least \pm 2 MHz outside the respective ham band without re-tuning. However, by simple length adjustment, the IsoPoles can be tuned over a wider range outside the ham bands.

Our competitors have reacted to the IsoPole, maybe you should too! Order your IsoPole or IsoPole Jr. today from your favorite Amateur Radio Distributor. For more information on other exciting AEA products, contact

ISOPOLE 144 \$49.95 ISOPOLE 220 \$44.95 MAST NOT SUPPLIED

ISOP

Advanced Electronic Applications, Inc., P.O. Box 2160, Lynnwood, WA 98036. Call 206/775-7373



PRICES AND SPECIFICATIONS SUBJECT TO CHANGE WITHOUT NOTICE OR OBLIGATION.



ISOPOLE 144JR ISOPOLE 220JR \$39.95 MAST NOT SUPPLIED Marion D. Kitchens K4GOK 7100 Mercury Ave. Haymarket VA 22069

Rotator Rescue Mission - prevents sudden stops

t was not too long after installing the new antenna and the Ham II rotator that it happened: The tribander and two-meter beams were at top rotation speed when my finger slipped off the brake release lever. There was a loud noise that came down the tower, rippled with a

bone, and finally settled in my hip (wallet) pocket. Maybe omitting those torsion bars on the guy wires was a mistake. I had visions of many small broken parts scattered inside the rotator. But the Ham II is pretty well made; it all stayed together without breaking.

Since that day, special

that the antenna was at a complete stop before releasing the brake lever. Then in the heat of trying to catch that six-meter station in Utah, the wrong lever was released first, again at top rotation speed. Luckily, all stayed together again.

At this point it became

might come along who did not know how to operate this equipment and could cause substantial damage! Protection was needed to prevent release of the brake while the antenna was rotating. If a relay was added that released the brake when either rotate lever was depressed, this same relay could be made to delay release of the brake until the antenna had stopped turning. This approach to the problem was incorporated in a Ham II rotator and is presented here for those who would like to do the same. Note that singlelever (instead of two) operation is achieved with this arrangement. This addition to the Ham Il is a very simple circuit. It uses easy-to-find parts and readily accepts substitutes from your junk box. Normal operation of the rotator is not affected; you can still use the brake and rotate levers as the factory intended. On gusty, windy days, it is convenient to use the manual brake release until the antenna has stopped being blown about. Wait for the direction indicator to show a lull, and then release the brake lever. The brake release time delay can be adjusted to suit your particular antenna installa-

chill up and down my back- care was taken to be sure obvious that some ham




Photo A. Added relay with components on perfboard cemented to case.

74 73 Magazine • April, 1981

tion. A two-color LED can be used to show when the brake is engaged or released, but can be omitted if you want a "no holes" installation. I understand that the Ham III rotator circuit is the same as the Ham II, so this addition should operate that rotator as well.

The Circuit

The circuit uses two microswitches above the rotate-control levers to supply power to the brake-release relay and to a capacitor for the time-delay function. The schematic is shown in Fig. 1. When either of the two microswitches is closed (by depressing a rotation-control lever), power is supplied through the resistor string to the base of the transistor, turning on the relay.

One set of the relay contacts is wired across the existing brake release microswitch. Thus, the brake is released any time a rotation control lever is depressed. Note that closing either one of the two new microswitches also charges the 47-uF capacitor through the 100-Ohm resistor. The resistor limits the charge rate and prevents the direction indicator from changing due to the otherwise sudden heavy current draw




Photo B. Details of microswitch mounting.

voltage (depending on the relay position) through the 1k resistor to the two-color LED. The LED is green when the brake is engaged and is red when disengaged. Power for the circuit is taken from the Ham II direction indicator (meter) circuit. Portions of that circuit are shown in Fig. 1 for reference.

Perfboard is the easiest

way to build the circuit be-

cause of its simplicity.

Point-to-point wiring using

component leads is recom-

mended. Fig 2 shows a sug-

gested parts arrangement.

The diode for inductive

kick suppression is mount-

ed directly on the relay sol-

der lugs. The two diodes

and 1k resistor for the two-

color LED also are mounted

The perfboard should be

wired and checked out first;

then connect the relay, be-

ing sure to observe the cor-

rect polarity on the suppres-

sor diode, and substitute a

on the relay lugs.

Construction

clip lead for the microswitch to test the unit. The relay should close when the lease of the rotation control, so the 100k pot was set to give a 3-1/2- second delay. The 100k pot can be measured and replaced with a fixed resistor as was done on the unit shown in the photos. The perfboard of my unit was then glued to the plastic relay enclosure on 1/8-inch stand-off strips as shown in Photo A.

When the microswitch is opened (the rotation control lever is released), the capacitor discharges through the resistor string and base of the transistor, keeping the relay energized until the capacitor discharges. This delay allows the antenna to come to a stop before the brake is reengaged. The delay time is set by adjusting the 100k pot. A diode across the relay coil suppresses high voltage spikes generated by the relay's inductive kick.

Ac voltage is applied between points A and C. The two diodes across the second set of relay contacts provide positive or negative clip-lead "switch" is closed and should stay closed for several seconds after the "switch" is opened. The time required for your antenna to stop should be measured and the 100k pot adjusted for that time plus about 1 or 2 seconds more. My antenna required 2-1/2

seconds to stop after re-

A standard $1-3/8'' \times 1-3/8'' \times 2''$ plastic-enclosed

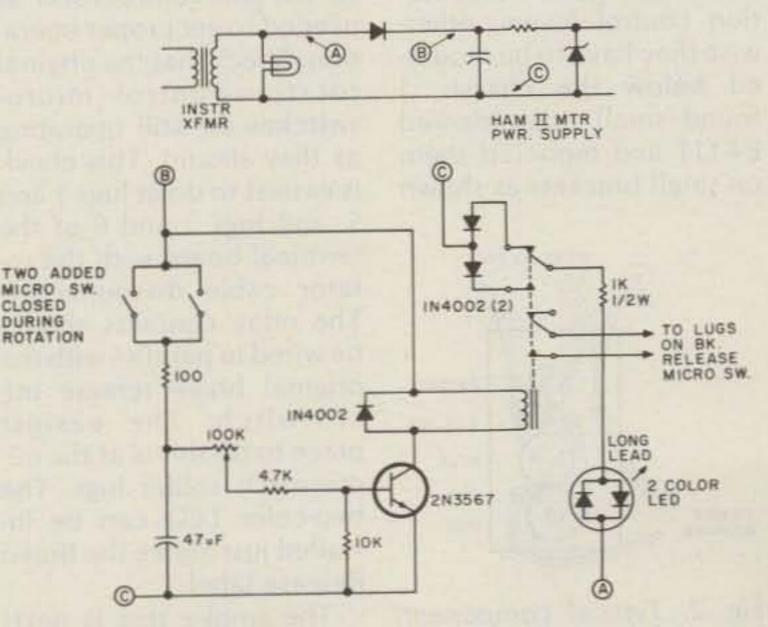


Fig. 1. Delayed-brake modification schematic.



relay will fit underneath the Ham II chassis if desired. Mine was glued to the top of the chassis just behind the meter and next to the large transformer.

The new microswitches should be mounted next. It is easiest if DPDT microswitches are used. They can be mounted above the rotation control levers, otherwise they have to be mounted below the chassis. I found small ones marked E4-111 and mounted them on small brackets as shown

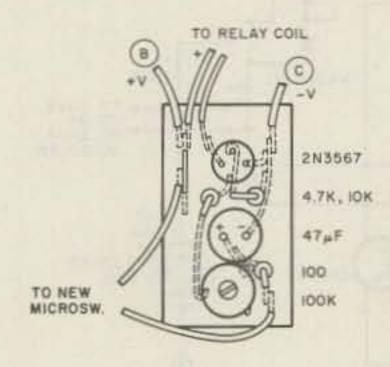


Fig. 2. Typical component arrangement.

in Photo B. Make sure of the clearance around the on-off switch and calibration controls if you mount them on top of the chassis. Check that the new microswitches are operating properly. Add shims between the microswitch and chassis or between the switch and control lever as needed to get proper operation. Check that the original rotation-control microswitches are still operating as they should. This check is easiest to do at lugs 1 and 5 and lugs 2 and 6 of the terminal board with the rotator cable disconnected. The relay contacts should be wired in parallel with the original brake release microswitch: The easiest place to do this is at the microswitch solder lugs. The two-color LED can be installed just above the Brake Release label.

The smoke test is next! With the rotator cable disconnected, apply power and check that the relay operates as it should when the control levers are depressed. Check that the time delay is OK and that the LED works correctly. Check that the manual brake release still works OK. Note that the LED does not respond to the manual brake release control. Now connect the rotator cable and you are in business!!

Substitutions

There is nothing critical about the circuit. Resistors of any value near those shown will produce good results. Capacitors in the range of 33 uF to 68 uF should work well. The transistor can be any good-quality NPN type, but it must have a voltage rating of 40 volts or better and reasonably good current gain (i.e., 50 to 100). The relay should be capable of operating on 12 to 20 V dc and its contacts must be able to handle the 110 V ac to the transformer.

My relay was a "hamfest special" marked 20 V dc with a 400-Ohm dc coil resistance. Its contacts looked as though they could handle 5 to 10 Amps; they were about 1/8 inch in diameter. Here is a place to use those relays that do not work very well on 12 V dc.

Diodes should be silicon and have a piv of at least 100 V. The two-color LED can be replaced with two individual ones or a single red one can be used to indicate that the brake is released.

Many thanks to Paul WA2VMS/3 for discussions of ideas about this addition to the Ham II rotator and for describing a similar circuit installed in his Ham III. All of Paul's good ideas were, er, — confiscated (yes, that is the right word!) and used in this article.

AEA Brings you the breakthroughs! MODEL MM-1 MORSEMATIC COMPUTERIZED KEYER GREAT FOR CONTESTING, DX OR CODE PRACTICE. \$199.95

CK-1 CONTEST KEYER \$129.95 MK-1 STANDARD KEYER \$79.95 MT-1 MORSE TRAINER \$99.95 KT-1 MORSE KEYER/TRAINER \$129.95 ME-1 MEMORY EXPANSION

SEE YOU IN DAYTON

HAL 2304 MHz Downconverters (frequency range: 2000 MHz/2500 MHz) 2304 Model #1 kit: \$69.95, 2304 Model #2 kit (with preamp): \$79.95, 2304 Model #3 kit (with high-gain preamp): \$89.95. All of the above kits come with coax fittings IN and OUT, and with weatherproofed diecast housing. All of above: Factory wired and tested: \$50 additional. Power supply kit: \$19.95

FREQUENCY COUNTERS

COMPLETE KITS: CONSISTING OF EVERY ESSENTIAL PART NEEDED TO MAKE YOUR COUNTER COMPLETE HAL-600A 7-DIGIT COUNTER WITH FRE-QUENCY RANGE OF ZERO TO 600 MHz FEATURES TWO INPUTS ONE FOR LOW FREQUENCY AND ONE FOR HIGH FREQUENCY. AUTOMATIC ZERO SUPPRESSION TIME BASE IS 1.0 SEC OR 1 SEC GATE WITH OPTIONAL 10 SEC GATE AVAILABLE ACCURACY ± 001%, UTILIZES 10-MHz CRYSTAL 5 PPM.

HAL-50A B-DIGIT COUNTER WITH FREQUENCY RANGE OF ZERO TO 50 MHZ OR BETTER AUTOMATIC DECIMAL POINT, ZERO SUPPRESSION UPON DEMAND FEATURES TWO INPUTS ONE FOR LOW FREQUENCY INPUT, AND ONE ON PANEL FOR USE WITH ANY INTERNALLY MOUNTED HALTRONIX PRE-SCALER FOR WHICH PROVISIONS HAVE ALREADY BEEN MADE 1.0 SEC AND 1 SEC TIME GATES ACCURACY ± 001% UTILIZES 10-MHZ CRYSTAL 5 PPM

COMPLETE KIT \$109

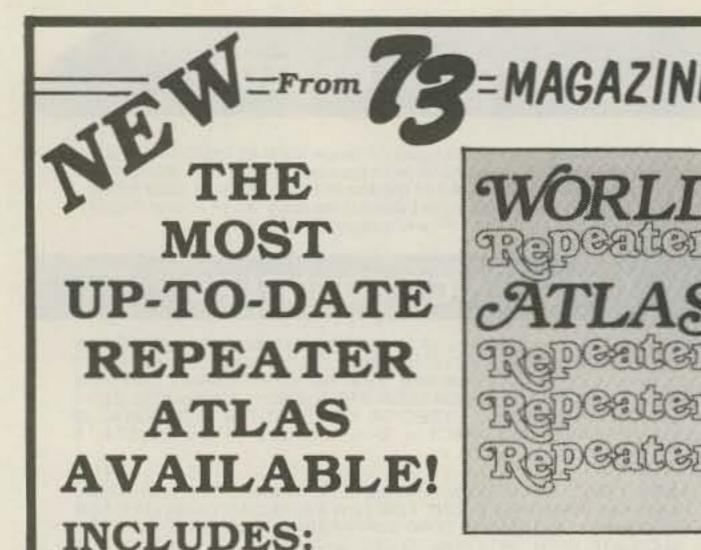
PRE-SCALER KITS

HAL 300 PRE	\$14.95
(Pre-drilled G10 board and all components) HAL 300 A/PRE	\$24.95
HAL 600 PRE. (Pre-drilled G10 board and all components)	\$29.95
HAL 600 A/PRE	\$39.95
TOUCH TONE DECODER KIT	

HIGHLY STABLE DECODER KIT. COMES WITH 2 SIDED, PLATED THRU AND SOLDER FLOWED G-10 PC BOARD, 7-567'S, 2-7402, AND ALL ELECTRONIC COMPONENTS. BOARD MEASURES 31/2 x 51/2 INCHES. HAS 12 LINES OUT. ONLY \$39.95

DELUXE 12-BUTTON TOUCHTONE ENCODER KIT utilizing the new ICM 7206 chip Provides both VISUAL AND AUDIO indications! Comes with its own two tone anodized aluminum cabinet. Measures only 2 3/4 × 3 3/4". Complete with Touch-Tone pad, board, crystal, chip and all necessary components to finish.

ME-1 MEMORY EXPANSION BOARD FOR MM-1 KEYER \$59.95 AC-1 600 Ma. A.C. SUPPLY FOR MM-1 KEYER \$14.95 AC-2 350 Ma. A.C. SUPPLY FOR ALL OTHER KEYERS \$9.95	Touch-Tone pad, board, crystal, chip and all necessary components to finish the kit PRICED AT
WRITE FOR COMPLETE SPECIFICATIONS WE STOCK KENWOOD, ICOM AND YAESU, WRITE FOR COMPLETE CATALOG HAND HELD TRANSCEIVERS: YAESU FT-207R YAESU FT-207R 2 METER \$269.95 ICOM IC-2AT ICOM IC-2AT 2 METER \$242.50 KENWOOD TR-2400 KENWOOD TR-2400 2 METER \$375.00 TEMPO SIT ISOPOLE-144 JR. BASE ANTENNA \$39.95 ISOPOLE-144 BASE ANTENNA \$49.95 No Sales Tax In Montana. Finally — a property decoupled an- tenna with superior performance at a reasonable cost. Raise more repeat- ers or increase your simplex distance!	<text><text><section-header><text><text><text><text><text></text></text></text></text></text></section-header></text></text>
CALL TODAY 406-259-9554 CONLEY RADIO SUPPLY 318 N. 16th St. Billings, Montana 59101	"HAL" HAROLD C. NOWLAND WBZXH



LISTINGS BY STATE AND COUNTRY LISTINGS BY FREQUENCY • MAPS FOR EACH STATE • 28 MHZ THROUGH 1296 MHZ PERFECT FOR MOBILING

•WORLD REPEATER ATLAS-BK7315-Completely updated, over 230 pages of repeater listings are in-dexed by location and frequency. More than 50 maps pinpoint 2000 repeater locations throughout the USA. Foreign listings include Europe, the Middle East, South America and Africa. S4.95.

IN STOCK AND READY TO SHIP

*Use the order card in the back of this magazine or itemize your order on a separate piece of paper and mail to: 73 Radio Bookshop *Peterborough NH 03458. Be sure to include check or detailed credit card information. No C.O.D. orders accepted. Add \$1.00 handling charge. Questions regarding your order? Please write to Customer Service at the above address. Please allow 4-6 weeks for delivery.

FOR TOLL FREE ORDERING CALL 1-800-258-5473





Selling 73 Magazine, the ham radio magazine at offers quality and quantity, brings the im into your store. Once through the door ou can sell him anything.

	· · · · · · · · · · · · · · · · · · ·	ed and print nev	2010.0223
label whenever	provided. Also in you write conce s serve you prom	rning your subs	
73 mag	azine	cription Departm P.O. Box 931 mingdale NY 117	
Address change		Payment enclose	d
 Extend subscrip Enter new subs 1 year \$25.00 		Bill me later	i
If you have no	label handy, prin	t OLD address he	re.
n you nave no			
Name		Call	
Name		Call	
Name			
Name Address City		Zip	
Address City	State	Zip	
Address	State	Zip	


ur dealers are telling us that "73" outsells em all...so call today and join the dealers no make money with 73 Magazine.

information on selling 73 Magazine II 603-924-7296 and speak with Ginnie oudrieau, our Bulk Sales Manager. Or write her af:



RADIO BOOKSHOP

FOR THE NOVICE-



NEW, UPDATED EDITIONS OF OUR FAMOUS NOVICE CLASS STUDY GUIDE AND NOVICE THEORY TAPES

 NOVICE STUDY GUIDE—SG7357—Here is a completely new study guide and reference book for the potential ham. This is not a question/answer memorization course. Electronic and radio fundamentals are presented and explained in an easy-to-understand fashion, preparing the beginner for the Novice exam. Includes the latest FCC amateur regulations, as well as application forms. Easily the best path into the exciting world of ham radio! \$4.95.*

• NOVICE THEORY TAPES—CT7300—Startling Learning Breakthrough. You'll be astounded at how really simple the theory is when you hear it explained on these tapes. Three tapes of theory and one of questions and answers from the latest Novice exams give you the edge you need to breeze through your exam. 73 is interested in helping get more amateurs, so we're giving you the complete set of our tapes for the incredibly low price of ONLY \$15.95.*

Scientists have proven that you learn faster by listening than by reading because you can play a cassette tape over and over in your spare time—even while you're driving! You get more and more info each time you hear it. You can't progress without solid fundamentals. These four hour-long tapes give you all the basics you'll need to pass the Novice exam easily. You'll have an understanding of the basics which will be invaluable to you for the rest of your life! Can you afford to take your Novice exam without first listening to these tapes? Set of 4—\$15.95.*

SPECIAL OFFER! Both Novice Class Study Guide and Novice Theory Tapes \$20.00 Order NP7300.

73 CODE TAPES ANY FOUR TAPES FOR \$15.95! \$4.95 EACH

"GENESIS"

5 WPM—CT7305—This is the beginning tape for people who do not know the code at all. It takes them through the 26 letters, 10 numbers and necessary punctuation, complete with practice every step of the way using the newest blitz teaching techniques. It is almost miraculous! In one hour many people—including kids of ten are able to master the code. The ease of learning gives confidence to beginners who might otherwise drop out.

"THE STICKLER"

6+ WPM—CT7306—This is the practice tape for the Novice and Technician licenses. It is made up of one solid hour of code, sent at the official FCC standard (no other tape we've heard uses these standards, so many people flunk the code when they are suddenly—under pressure—faced with characters sent at 13 wpm and spaced for 5 wpm). This tape is not memorizable, unlike the zany 5 wpm tape, since the code groups are entirely random characters sent in groups of five.

"BACK BREAKER"

13 + WPM—CT7313—Code groups again, at a brisk 13 per so you will be at ease when you sit down in front of the steely-eyed government inspector and he starts sending you plain language at only 13 per. You need this extra margin to overcome the panic which is universal in the test situations. When you've spent your money and time to take the test, you'll thank heavens you had this back-breaking tape.

"COURAGEOUS"

20 + WPM—CT7320—Code is what gets you when you go for the Extra class license. It is so embarrassing to panic out just because you didn't prepare yourself with this tape. Though this is only one word faster, the code groups are so difficult that you'll almost fall asleep copying the FCC stuff by comparison. Users report that they can't believe how easy 20 per really is with this fantastic one hour tape.

OTHER STUDY GUIDES

• EXTRA CLASS LICENSE STUDY GUIDE—SG1080— Before going for your 1 x 2 call, it pays to be a master of the Extra class electronics theory. This study guide is the logical extension of the 73 theory course. All the theory necessary to pass the exam is presented. Antennas, transmission lines, swr are discussed, as well as noise, propagation, and specialized communication techniques. This book is not a classroom lecture or memorization guide, but rather a logical presentation of the material that must be understood before attempting the Extra exam. Save yourself a return trip to the FCC and try the 73 method first! \$5.95.* • ADVANCED CLASS LICENSE STUDY GUIDE— SG1081—Ready to upgrade your license? To prevent retaking the FCC theory exam, you need the 73 Advanced theory guide. SSB, antenna theory, transmitters, and electronics measuring techniques are covered in detail in this easy-to-follow study guide. Special modes and techniques, such as RTTY, are also treated. An engineering degree is *not* necessary to master the Advanced theory—try this book before visiting the examiner's office! \$6.95.* (Published by TAB Books previous to recent changes in FCC exam material.)

"OUTRAGEOUS"

25 + WPM—CT7325—This is the tape for that small group of overachieving hams who wouldn't be content to simply satisfy the code requirements of the Extra Class license. It's the toughest tape we've got and we keep a permanent file of hams who have mastered it. Let us know when you're up to speed and we'll inscribe your name in 73's CW "Hall of Fame."

-SSTV TAPE-

 SLOW SCAN TELEVISION TAPE—CT7350—Prizewinning programs from the 73 SSTV contest. Excellent

BACK ISSUES

 BACK ISSUES—Complete your collection; many are prime collectables now, classics in the field! A full col-

lection is an invaluable compendium of radio and elec-

ST0000-Single back issue before July 1980-\$3.00

ST0250-Single back issue after July 1980-\$3.50

for Demo! \$5.95.*

tronics knowledge!

ST0500-5 your choice-\$8.75

ST1000-10 your choice-\$14.00

ST2501-25 your choice-\$25.00

ST2500-25 our choice-\$12.00

—FOR YOUR HAMSHACK—

• QSL CARDS—73 turns out a fantastic series of QSL cards at about half the cost of having them done elsewhere because they are run as a fill-in between printing books and other items in the 73 Print Shop. 250 Style W—QW0250—for \$8.95*; 500 Style W—QW0500—for \$13.95*; 250 Style X—QX0250—for \$8.95*; 500 Style X—QX0500; 250 Style Y—QY0250—for \$8.95*; 500 Style Y—QY0500—for \$13.95.* Allow 6-12 wks. for delivery.

• LIBRARY SHELF BOXES—These sturdy white, corrugated, dirt-resistant boxes each hold a full year of 73, *Kilobaud Microcomputing or 80 Microcomputing*. With your order, request self-sticking labels for any of the following: 73, *Kilobaud Microcomputing*, 80 Microcomputing, CQ, QST, Ham Radio, Personal Computing, Radio Electronics, Interface Age, and Byte. Order 1— BX1000—for \$2.00°; order 2-7—BX2002—for \$1.50 each*; order 8 or more—BX1002—for \$1.25 each*.





 Preserve and protect your collection for a lifetime! Order these handsome red binders with gold lettering.
 \$7.50 for 1, 3 for \$21.75, 6 for \$42.00. (Postpaid within USA, please add \$2.50 per order outside USA.) Check or money orders only, no phone or C.O.D. orders. 73
 Binders, P.O. Box 5120, Philadelphia, PA 19141. • FREE BACK ISSUE CATALOGS are yours for the asking...specify 73 Magazine, Kilobaud Microcomputing, and/or 80 Microcomputing back issue catalog when you send your name and address to us on a postcard.


*NOTE-Above address for Binders only.

*Use the order card in the back of this magazine or itemize your order on a separate piece of paper and mail to: 73 Radio Bookshop * Peterborough NH 03458. Be sure to include check or detailed credit card information. No C.O.D. orders accepted. All orders add \$1.00 handling. Please allow 4.6 weeks for delivery. Questions regarding your order? Please write to Customer Service at the above address. (Prices subject to change on books not published by 73 Magazine.)

FOR TOLL FREE ORDERING CALL 1-800-258-5473

RADIO BOOKSHOP

THE 73 TECHNICAL LIBRARY



 BEHIND THE DIAL—BK7307—By Bob Grove. Get more fun out of shortwave listening with this interesting guide to receivers, antennas, frequencies and interference. \$4.95.*

 THE CHALLENGE OF 160—BK7309—is the newest book in the 73 technical library, dedicated to 160 meter operating. Si Dunn provides all necessary information to get started on this unique band. The all-important antenna and ground systems are described in detail. The introduction contains interesting photos of Stew Perry's (the King of 160) shack. This reference is a must for new and experienced "Top Band" operators. Price: \$4.95.*

 SSB...THE MISUNDERSTOOD MODE—BK7351—by James B. Wilson. Single Sideband Transmission... thousands of us use it every day, yet it remains one of the least understood facets of amateur radio. J. B. Wilson presents several methods of sideband generation, amply illustrated with charts and schematics, which will enable the ambitious reader to construct his own sideband generator. A must for the technically-serious hams. \$5.50.*

• PROPAGATION WIZARD'S HANDBOOK—BK7302 by J. H. Nelson. When sunspots riddled the worldwide communications networks of the 1940's, John Henry Nelson looked to the planets for an answer. The result was a theory of propagation forecasting based upon interplanetary alignment that made the author the most reliable forecaster in America today. The book provides an enlightened look at communications past, present, and future, as well as teaching the art of propagation forecasting. \$6.95." THE NEW RTTY HANDBOOK — BK7347 — is a new edition and the only up-to-date RTTY book available. The state of the art has been changing radically and had made all previous RTTY books obsolete. It has the latest circuits, great for the newcomer and expert alike. \$5.95.*



HANDBOOKS FOR THE HAMSHACK

 THE TEN METER FM HANDBOOK — BK1190 — by Bob Heil K9EID. This handbook has been published to help the ten meter enthusiast learn more about the many methods of conversions and tricks that are used to make existing units work better. Join the great "tinkerers" of the world on ten FM and enjoy the fantastic amount of fun in communicating with amateur stations worldwide on ten meter FM. \$4.95.*

• THE PRACTICAL HANDBOOK OF AMATEUR RADIO FM REPEATERS—BK1185—by Bill Pasternak WA6ITF (author of 73 Magazines monthly column "Looking West") This is the book for the VHF/UHF FMer, compiled from material submitted by over a hundred individuals, clubs, organizations and equipment manufacturers. A "must have" for your ham shack shelf. \$9.95.

_____The 73_____

Test Equipment

Library

TEST

FOL

LIBR

IC TI

•TOOLS & TECHNIQUES FOR ELECTRONICS— BK7348—by A. A. Wicks is an easy-to-understand book written for the beginning kit builder as well as the experienced hobbyist. It has numerous pictures and descriptions of the safe and correct ways to use basic and specialized tools for electronic projects as well as specialized metal working tools and the chemical aids which are used in repair shops. \$4.95.*



• THE CONTEST COOKBOOK—BK7308—reveals the secrets of the contest winners (Domestic, DX and specialty contests), complete with photos and diagrams of equipment used by the top scorers. Find out how to make 150 contacts in one hour. \$5.95.*


• WEATHER SATELLITE HANDBOOK—BK7370—By Dr. Ralph E. Taggart WB8DQT. Valuable information in this edition will not be included in the newest edition of the Weather Satellite Handbook (available in Spring 1981). Chapters such as "How to Build an Electronic Timer for Satellite Tracking" and "Building an Automatic Control for the Satellite Receiving Station" will no longer be available when this edition is out of print. This is a good entry level text for those discovering the exciting new use of weather satellites. Regularly \$4.95, SPECIAL SALE PRICE \$2.50.

• MASTER HANDBOOK OF HAM RADIO CIRCUITS— BK1033— This is an encyclopedia of amateur radio circuits, gleaned from past issues of 73 Magazine and carefully selected according to application. You'll find many you've never seen before, some new twists on the tried and true, and several that have been long forgotten but are well worth remembering. Where your interest ranges from ragchewing to EME, from CW to slow-scan TV, from DX to county nets, this handbook will be a welcome addition to your shack. \$8.95.*

• OWNER REPAIR OF RADIO EQUIPMENT—BK7310— Frank Glass K6RQ shares over 40 years of operating, servicing, and design experience in this book which ranges from the elementary to the highly technical written for the top engineers in the field. It is written in narrative style on the subjects of electronic servicing, how components work, and how they are combined to provide communication equipment. This book will help you understand the concepts required to service your own station equipment. \$7.95.*

● IC OP-AMP COOKBOOK—BK1028—by Walter G. Jung. Covers not only the basic theory of the IC op amp in great detail, but also includes over 250 practical circuit applications, liberally illustrated. 592 pages, 5½ × 8½, softbound. \$14.95.*

• THE POWER SUPPLY HANDBOOK—BK7305— Need a power supply for a gadget you're building? In the POWER SUPPLY HANDBOOK there are dozens ready-to-build, plus detailed steps for designing your own. There are circuits and parts lists for all kinds of supplies, ranging from simple DC types to highly stable regulated versions. If you need a circuit to convert a DC voltage to a higher or lower voltage, turn DC into AC, or AC to DC—then this is the book you need. With more than 400 pages, you should be able to find just the circuit you need. Without a doubt one of the best power supply source books available, compiled by the editors of 73. \$9.95.*



• VOL. I COMPONENT TESTERS—LB7359—...how to build transistor testers (8), diode testers (3), IC testers (3), voltmeters and VTVMs (9), ohmmeters (8 different kinds), inductance (3), capacity (9), Q measurement, crystal checking (6), temperature (2), aural meters for the blind (3) and all sorts of miscellaneous data on meters...using them, making them more versatile, making standards. Invaluable book. \$4.95.*

• VOL. II AUDIO FREQUENCY TESTERS—LB7360— ...jam packed with all kinds of audio frequency test equipment. If you're into SSB, RTTY, SSTV, etc., this book is a must for you...a good book for hi-fi addicts and experimenters, too! \$4.95.*

• VOL III RADIO FREQUENCY TESTERS—LB7361— Radio frequency waves, the common denominator of Amateur Radio. Such items as SWR, antenna impedance, line impedance, rf output and field strength; detailed instructions on testing these items includes sections on signal generators, crystal calibrators, grid dip oscillators, noise generators, dummy loads and much more. \$4.95.*

 VOL. IV IC TEST EQUIPMENT—LB7362—Become a troubleshooting wizard! In this fourth volume of the 73 TEST EQUIPMENT LIBRARY are 42 home construction projects for building test equipment to work with your ham station and in servicing digital equipment. Plus a cumulative index for all four volumes for the 73 TEST EQUIPMENT LIBRARY. \$4.95."

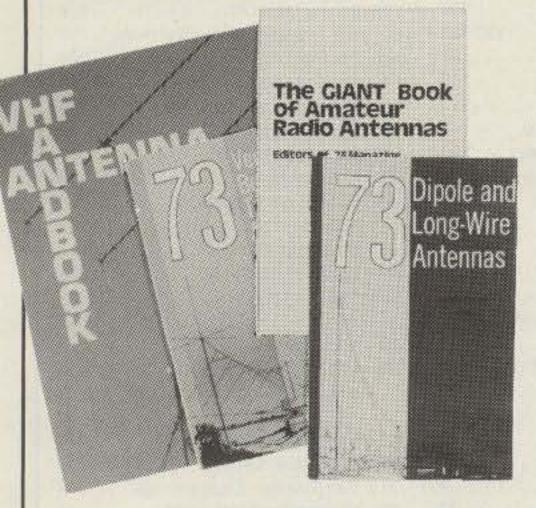
• RF AND DIGITAL TEST EQUIPMENT YOU CAN BUILD—BK1044—Rf burst, function, square wave generators, variable length pulse generators—100 kHz marker, i-f and rf sweep generators, audio osc, af/rf signal injector, 146 MHz synthesizer, digital readouts for counters, several counters, prescaler, microwave meter, etc. 252 pages. \$5.95.*

*Use the order card in the back of this magazine or itemize your order on a separate piece of paper and mail to: 73 Radio Bookshop • Peterborough NH 03458. Be sure to include check or detailed credit card information. No C.O.D. orders accepted. All orders add \$1.00 handling. Please allow 4.6 weeks for delivery. Questions regarding your order? Please write to Customer Service at the above address. (Prices subject to change on books not published by 73 Magazine.)

FOR TOLL FREE ORDERING CALL 1-800-258-5473

RADIO BOOKSHOP

ANTENNA BOOKS



• VHF ANTENNA HANDBOOK—BK7368—The NEW VHF Antenna Handbook details the theory, design and construction of hundreds of different VHF and UHF antennas...A practical book written for the average amateur who takes joy in building, not full of complex formulas for the design engineer. Packed with fabulous antenna projects you can build. \$5.95.*

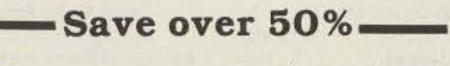
• THE GIANT BOOK OF AMATEUR RADIO ANTENNAS —With the GIANT Book of Amateur Radio Antennas— BK1104—by your side, antennas will become the least of your worries. Over 450 pages of design ideas, theory and reference data make this book live up to its title. The 7 chapters cover everything from basic antenna theory through designs for DIY accessories, as well as dozens of antenna designs. Whether planning to build or buy, design or admire, test or enjoy a ham antenna—this is the book for you. From the editors of 73; published by Tab Books. Hardcover \$12.95.* • PRACTICAL ANTENNAS FOR THE RADIO AMATEUR —BK1015—A manual describing how to equip a ham station with a suitable antenna. A wide range of antenna topics, systems, and accessories are presented giving the reader some food for thought and practical data for construction. Designed to aid the experienced ham and novice as well. Only \$9.95.*

COOK BOOKS

•TTL COOKBOOK—BK1063—by Donald Lancaster. Explains what TTL is, how it works, and how to use it. Discusses practical applications, such as a digital counter and display system, events counter, electronic stopwatch, digital voltmeter and a digital tachometer. \$9.50.

• CMOS COOKBOOK—BK1011—by Don Lancaster. Details the application of CMOS, the low power logic family suitable for most applications presently dominated by TTL. Required reading for every serious digital experimenter! \$10.50.*

•TVT COOKBOOK—BK1064—by Don Lancaster. Describes the use of a standard television receiver as a microprocessor CRT terminal. Explains and describes character generation, cursor control and interface information in typical, easy-to-understand Lancaster style. \$9.95.*



-SALE PRICE \$3.00-

• RTL COOKBOOK—BK1059—by Donald Lancaster. Explains the how and why of RTL (Resistor-Transistor Logic) and gives design information that can be put to practical use. Gives a multitude of digital applications ranging from the basic switch to the sophisticated counter. 240 pages; Regular price \$6.50, Sale price \$3.00!



WORLD REPEATER ATLAS—BK7315—Completely updated, over 230 pages of repeater listings are indexed by location and frequency. More than 50 maps pinpoint 2000 repeater locations throughout the USA. Foreign listings include Europe, the Middle East, South American and Africa. \$4.95.

•THE MAGIC OF HAM RADIO—BK7312—by Jerrold Swank, W8HXR begins with a brief history of amateur radio and of Jerry's involvement in it. Part 2 details many of ham radio's heroic moments. Hamdom's close ties with the continent of Antarctica are the subject of Part 3.

• 73 DIPOLE AND LONG-WIRE ANTENNAS—BK1016 —by Edward M. Noll W3FQJ. This is the first collection of virtually every type of wire antenna used by amateurs. Includes dimensions, configurations, and detailed construction data for 73 different antenna types. Appendices describe the construction of noise bridges, line tuners, and data on measuring resonant frequency, velocity factor, and swr. \$5.50.*

• 73 VERTICAL, BEAM AND TRIANGLE ANTENNAS— BK1069—by Edward M. Noll W3FQJ. Describes 73 different antennas for amateurs. Each design is the result of the author's own experiments covering the construction of noise bridges and antenna line tuners, as well as methods for measuring resonant frequency, velocity factor, and standing-wave ratios. 160 pages. \$5.50*

SPECIAL OFFER Chart of UNITED STATES AMATEUR RADIO PRIVILEGES

by class of license, emission type, and frequency from 160 thru 2 meters, including provision for the new 30, 17, and 12 meter bands. This 22 x 28 in, twelve-color chart is the first of its kind to be both informative and decorative. \$3.00 value, only \$1.95 with the purchase of 1 or more books from the Radio Bookshop. (Supplies limited, order now.) CH7300 \$1.95. In Part 4 the strange and humorous sides of ham life get their due. And what of the future? Part 5 peers into the crystal ball. \$4.95.*

•A GUIDE TO HAM RADIO—BK7321—by Larry Kahaner WB2NEL. What's Amateur Radio all about? You can learn the basics of this fascinating hobby with this excellent beginner's guide. It answers the most frequently asked questions in an easy-going manner, and it shows the best way to go about getting an FCC license. A Guide to Ham Radio is an ideal introduction to a hobby enjoyed by people around the world. \$4.95.*

• WORLD RADIO TV HANDBOOK 1981, 35TH EDITION —BK1184—This book is the bible of international broadcasters, providing the only authoritative source of exact information about broadcasting and TV stations world wide. This 1981 edition is completely revised, giving comprehensive coverage of short, medium and long wave, 560 pages of vital aspects of world listening. \$16.50.

MICRO COMPUTER BOOKS FROM 73-



• SOME OF THE BEST FROM KILOBAUD/MICROCOM-PUTING—BK7311—A collection of the best articles that have recently appeared in Kilobaud/ MICROCOMPUT-ING. Included is material on the TRS-80 and PET systems, CP/M, the 8080/8085/Z80 chips, the ASR-33 terminal. Data base management, word processing, text editors and file structures are covered too. Programming techniques and hardcore hardware construction projects for modems, high speed cassette interfaces and TVTs are also included in this large format, 200 plus page edition. \$10.95.*

• UNDERSTANDING AND PROGRAMMING MICRO-COMPUTERS—BK7382—A valuable addition to your computing library. This two-part text includes the best articles that have appeared in 73 and Kilobaud Microcomputing magazines on the hardware and software aspects of microcomputing. Well-known authors and well-structured text helps the reader get involved. \$10.95*

• HOBBY COMPUTERS ARE HERE!—BK7322—If you want to come up to speed on how computers work... hardware and software...this is an excellent book. It starts with fundamentals and explains the circuits, and the basics of programming, along with a couple of TVT construction projects, ASCII-Baudot, etc. This book has the highest recommendations as a teaching aid. \$4.95.* • 40 COMPUTER GAMES—BK7381—Forty games in all in nine different categories. Games for large and small systems, and even a section on calculator games. Many versions of BASIC used and a wide variety of systems represented. A must for the serious computer gamesman. \$7.95*

• HOW TO BUILD A MICROCOMPUTER—AND REALLY UNDERSTAND IT—BK7325—by Sam Creason. The electronics hobbyist who wants to build his own microcomputer system now has a practical "How-To" guidebook. This book is a combination technical manual and programming guide that takes the hobbyist step-by-step through the design, construction, testing and debugging of a complete microcomputer system. Must reading for anyone desiring a true understanding of small computer systems. \$9.95.*

•THE NEW HOBBY COMPUTERS—BK7340—This book takes it from where "HOBBY COMPUTERS ARE HERE!" leaves off, with chapters on Large Scale Integration, how to choose a microprocessor chip, an introduction to programming, low cost I/O for a computer, computer arithmetic, checking memory boards...and much, much more! Don't miss this tremendous value! Only \$4.95.*

*Use the order card in the back of this magazine or itemize your order on a separate piece of paper and mail to: 73 Radio Bookshop • Peterborough NH 03458. Be sure to include check or detailed credit card information. No C.O.D. orders accepted. All orders add \$1.00 handling. Please allow 4.6 weeks for delivery. Questions regarding your order? Please write to Customer Service at the above address. (Prices subject to change on books not published by 73 Magazine.)

FOR TOLL FREE ORDERING CALL 1-800-258-5473

List of Advertisers

*Please contact these advertisers directly.

401

418

374

376

333

65 408

64 ۰.

66

367

360 309

*

68

399

403 .

76

37

.

422

311

373 90

79

80

82

83

*

To receive full information from our advertisers please complete the following postage-paid card.

R.S. N	lo. Page	
•	AEA/Advanced Elect. Applica., Inc.	
406	Alaska Microwave Labs93	
479	Aluma Tower	
•	A.R.P	
•	Amateur Electronic Supply/Ten-Tec	
5	Amateur-Wholesale Electronics	
7	American Crystal Supply95	
	Appli. & Equipment Co., Inc 113	
	Associated Radio72	
10	Avanti Comm72	
402	BNF Enterprises	
11	Barker & Williamson	
476	Beckman	
420	Benjamin Michael Industries63	
13	Clegg	
89	Clutterfree Modular Consoles 55	
332	Commerce Tours95	
	Comm. Concepts, Inc	
3//	Communications Electronics	
10		
15	Comm. Specialists 10, 11	
	Conley Radio Supply	
70	Crown Micro Products	
70	Cubic Comm40	
411	Debco Electronics	
482	DGM Electronics, Inc 100 Desco Industries	
346	Data Service	
	Dayton Hamvention '81 49, 102	
416	· 영상에 참 전에 안전 나는 것 같아요. 이 바람이 가지 않는 것 같아요. 이 나는 것 같아요.	
*	Digital Research Parts	
	80 Microcomputing	
419		
486		
100	meeterie eperioneren internet	

R.S. No. Page 400 Engineering Consulting Service 413 Equipment Exchange. 113 * Ericks 323 Fox-Ta 27 G.I.S.M 410 G&T S 405 Gener • Globa 393 H.M. 417 Gotha 352 Grove 345 Hal C 31 Hal-Tr 32 Ham 415 Ham Electr • Ham 33 Hamt 303 Heath 34 Henry 481 Henry Hustl 483 Hy-Ga ***** ICOM 35 Info-T 414 Inotel 36 Intern 409 JDR 38 Jame 39 Jan C ۰. KLM I 423 KW C Kantr

Equipment Exchange	4.
Erickson Comm93	4
Fox-Tango Corp13	48
G.I.S.M.O	4
G&T Service Co 128	48
General Peripherals	5
Global Electronics	4
H.M. Goodwin129	4
Gotham Antenna113	4
Grove Enterprises	4
Hal Comm	3
Hal-Tronix77	5
Ham Radio Center	3
Ham Radio Center/Yaesu	3
Electronics	5
Ham Radio Outlet3	5
Hamtronics, NY 137	3
Heath Co 15	
Henry RadioCov. II	3
Henry Radio	4
Hustler, Inc	
Hy-Gain Div. of Telex Comm., Inc.	4
	•
ICOM9, 19	*
Info-Tech, Inc	3
Inotek Engineering128	4
International Crystal Mfg, Co.	•
JDR Microdevices103	6
Jameco Electronics145	6
Jan Crystals63	4
KLM Electronics 13, 38, 43, 47	3
KW Control Systems, Inc76	3
Kantronics	6
KB Microcomputing	*

R.S. No.

*	KenwoodCov. IV, 7, 26
424	LCC Engineering 114
43	Lunar Electronics 105
47	MFJ Enterprises 51, 55, 59, 63
480	MFJ Enterprises
484	MFJ Enterprises122
48	MHz Electronics 130-133
56	Macaw Electronics
44	Macrotronics 109
45	Madison Electronics111
46	Maggiore Electronic Lab 47
49	Micro Control Specialties 100
313	Micro Management Systems 42
50	Microcraft Corp 113
395	Microverter, Inc
383	Micro-80, Inc
51	Microlog Corp
52	MidCom Electronics, Inc65
308	J.W. Miller Division Bell Industries
318	National Comm. Group Co 102
412	Nemal Electronics
*	Orbit Magazine100
404	P.B. Radio Service
*	P.C. Electronics
*	Palomar Engineers4
380	Panasonic
421	Phillips Tech. Electronics 128
*	Pecos Valley Amateur Radio
	Supply 110
60	Quest Electronics
61	Radio Amateur Callbook, Inc 36
477	
381	the state of the second s
397	
62	Ramsey Electronics 136, 143
.*:	Rochester Hamfest

D.		D
P.S	ige	R.:

S.	No. Page
01	Rogo Computer Products 128
18	Rolin Distributors
74	SK Electronics128
76	SMP
	Sabtronics International, Inc31
33	Sentry Mfg. Co 105
5	S-F Amateur Radio Services 50
80	Securitron
4	Semiconductors Surplus 138-140
	73 Magazine 78-82, 94, 129, 146
6	Signalcrafters
67	Slep Electronics112
60	Soundpower
09	Spacecoast Research129
	Spectronics 141
8	Spectrum Comm
99	Spencer Products111
03	Stewart Quads
	Ten-Tec, Inc
6	Trac Electronics
7	UPI Comm. Systems, Inc 99
	Universal Communications
22	Valor Enterprises115
11	Vanguard Labs111
73	Van Gorden Engineering 108
0	VoCom Products Corp 47
9	Wacom Products 103
0	Western Electronics113
2	Xitex Corp95
3	Yaesu Electronics Corp.
OE	Vacau Electropics Com 122

485	Ya	aesu	Elec	tronics	s Cor	0	0.00	122
336	Z	Ass	ociat	es				111



Books	S.ETC	
		•

.

Catalog #	Item	Price
BK1016	73 DIPOLE & LONG WIRE ANTENNA	AS
		\$ 5.50
ST0000	73 BACK ISSUE	\$ 3.00
ST2500	73 BACK ISSUES-25 OUR CHOICE.	
ST0500	73 BACK ISSUES-5 YOUR CHOICE.	\$ 8.75
ST1000	73 BACK ISSUES-10 YOUR CHOIC	E
		\$14.00
ST2501	73 BACK ISSUES-25 YOUR CHOIC	E
		\$25.00
BK7307	BEHIND THE DIAL	\$ 4.95
BK7309	CHALLENGE OF 160	\$ 4.95
CT7305	CODE TAPE-5 WPM	
CT7306	CODE TAPE-6+ WPM	\$ 4.95
CT7313	CODE TAPE-13+ WPM	\$ 4.95
CT7320	CODE TAPE-20 + WPM	\$ 4.95
CT7325	CODE TAPE-25 + WPM	\$ 4.95
CT7394	CODE TAPES (ANY FOUR ABOVE)	\$15.95
BK7308	THE CONTEST COOKBOOK	\$ 5.95
BK7381	40 COMPUTER GAMES	\$ 7.95
BK7304	GIANT BOOK OF AMATEUR RADIO	
	ANTENNAS	\$12.95
BK7321	A GUIDE TO HAM RADIO	\$ 4.95
BK7322	HOBBY COMPUTERS ARE HERE	\$ 4.95
BK7325	HOW TO BUILD A MICROCOMPUTE	R &
	REALLY UNDERSTAND IT	\$ 9.95
BK1028	IC OP AMP COOKBOOK	\$12.95

To order, complete the following postage-paid card, or itemize your order including detailed credit card information or check and mail to: 73 Magazine/Mail Order Dept./Peterborough NH 03458.

Catalog #	Item Price	
BK7312	MAGIC OF HAM RADIO	
BK1033	MASTER HANDBOOK OF HAM RADIO CIR-	
	CUITS\$ 8.95	
BK7340	THE NEW HOBBY COMPUTERS\$ 4.95	
CT7300	NOVICE THEORY TAPES\$15.95	
BK7310	OWNER REPAIR OF RADIO EQUIPMENT	
	\$ 7.95	
BK7305	POWER SUPPLY HANDBOOK	
BK1015	PRACTICAL ANTENNAS FOR THE RADIO	
	AMATEUR\$ 9.95	
BK1185	THE PRACTICAL HANDBOOK OF FM	
	REPEATERS\$ 9.95	
BK7302	PROPAGATION WIZARD'S HANDBOOK	
	\$ 6.95	
QW0250	QSL CARDS-STYLE W-250 \$ 8.95	ŧ s
QW0500	QSL CARDS-STYLE W-500 \$13.95	
QX0250	QSL CARDS-STYLE X-250 \$ 8.95	
QX0500	QSL CARDS-STYLE X-500\$13.95	
QY0250	QSL CARDS-STYLE Y-250 \$ 8.95	
QY0500	QSL CARDS-STYLE Y-500\$13.95	
BK1044	RF & DIGITAL TEST EQUIPMENT\$ 5.95	
BK7347	RTTY HANDBOOK\$ 5.95	l l
BK1059	RTL COOKBOOK\$ 6.50	ļ j
BX1000	SHELF BOX-1\$ 2.00	
BX1001	SHELF BOXES-2-7\$1.50 each	
BX1002	SHELF BOXES-8 AND UP\$1.25 each	

Catalog #	Item	Pr	ice
a state from the state	SOME OF THE BEST FROM KILOBA	U	D
	***********************************	\$1	0.95
BK7351	SSB THE MISUNDERSTOOD MODE	\$	5.50
CT7350	SSTV TAPE	\$	5.95
SG1081	STUDY GUIDE-ADV, CLASS	\$	6.95
SG1080	STUDY GUIDE-EXTRA CLASS		
SG7357	STUDY GUIDE-NOVICE CLASS	\$	4.95
LB7359	TEST EQUIP LIB V1-COMPONENT		
	TESTERS	\$	4.95
LB7360	TEST EQUIP LIB V2-AUDIO TESTE	RS	5
		\$	4.95
LB7361	TEST EQUIP LIB V3-RADIO EQUIP.	\$	4.95
LB7362	TEST EQUIP LIB V4-IC TEST EQ	\$	4.95
BK7348	TOOLS & TECHNIQUES	\$	4.95
BK1063	TTL COOKBOOK	\$	9.50
BK1064	TVT COOKBOOK		
BK7382	UNDERSTANDING & PROGRAMMIN	IG	
	MICROCOMPUTERS	\$1	0.95
BK1069	VERTICAL BEAM & TRIANGLE ANT	NS	3
		\$	5.50
BK7368	VHFANTENNA HANDBOOK	.\$	5.95
BK7370	WEATHER SATELLITE HANDBOOK	.\$	2.50
BK1184	WORLD RADIO TV HANDBOOK	.\$1	6.50
BK7315	WORLD REPEATER ATLAS	.\$	4.95

Hustler Tribander 3-TBA


The Rugged, Reliable 10, 15, and 20-Meter Yagi You've Been Waiting for Is Now Available.

This exciting new tribander sets the pace for dependable performance with its two in one trap design — and the solid construction you've come to expect from Hustler. In fact, its durable design is partially based on concepts used in the time-tested and world-renowned Hustler 4-Band Trap Vertical.

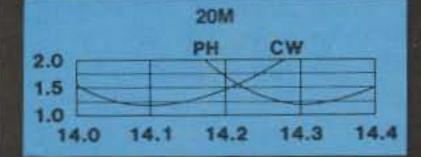
The 3-TBA is the smallest full-featured tribander available today. It offers excellent front to back ratio and SWR at resonance. Plus, it is engineered to provide the widest possible bandwidths with superior power handling capacity.

A special heavy-duty saddle prevents mechanical distortion. Although light enough to ship UPS, and enable use of smaller, less expensive rotors, the 3-TBA can manage windloads up to 100 MPH! Its turning radius is only 14 feet.

All in all, you can't surpass the Hustler 3-TBA for top triband quality: Hustler — still the standard of performance.



		15M
2.0	PH	CW
1.5		
1.0	1.0 21.1	21.2 21.3 21.4 21.5



For more information on this and other fine Hustler amateur radio products, contact:



3275 North "B" Avenue Kissimmee, Florida 32741

An ARMAIRON Company

The Racer's Edge — it was ham communications at Derby days in Akron

Henry Ruminski WD8JO1 2053 16th Street Cuyahoga Falls OH 44223 hen Dan Purol of Fair Oak, California, crossed the finish line to win the 43rd All-American

Soap Box Derby, August 16, in Akron, Ohio, it was doubly appropriate that the checkered flag was waved by Jim Ott.

Given that honor as president of Novar Electronics, the chief sponsor of the All-American Derby, Jim Ott is KB8CT, and he was quick to praise fellow amateur operators who had provided communications for the week-long Derby activities. "I don't know how we could have run the Derby without the hams. They provided the instant communications which made it possible to deal with any situation quickly," he said.

both 2-meter and 220-MHz handhelds for both simplex and repeater operation. Gail had one of the more active roles since Alley had to handle many questions immediately during Derby week activities and the race.

Assignments for Derby communications were handled by Tim McCleod, operations officer for the Community Amateur Radio Service (CARS) and an Akron school teacher. Communications activity was centered on the CARS .04/.64 repeater which provided excellent coverage throughout the Akron area with the handhelds most operators were using. The club station, WB8DJP, served as net control for Derby activities on the repeater, with routine traffic and rag chewing moving to other repeaters in the Akron area. Tim's real work began on Monday when the volunteers provided communications for the welcoming of the champs at the Orangerie Plaza in downtown Akron. Since the champs were to assemble at the parking deck of the University of Akron dorms following breakfasts with their families, it was impossible to schedule their arrivals in



Derby Downs lies against a natural hill on the eastern edge of Akron Municipal Airport. It has been the scene of the All-American Soap Box Derby for 40 of the event's 43 years.

Wayne Alley, general manager for the All-American Derby, agreed that amateur radio made his job a lot easier.

"We spend 51 weeks preparing for this one week. Without the radio operators, it would be a lot harder. I can be anywhere I'm needed and still have immediate contact with my staff and other officials. That's especially important when I'm traveling between downtown activities and the track."

Alley's "shadow" throughout the week was Gail Wands WB8VNO, who had



WB8YNX assists a parade official during the downtown parade on Friday evening. A second parade was held at Derby Downs immediately preceding the race on Saturday morning.

advance. Eighty-two senior champs had come to the city to try for the college scholarships, totaling \$10,000, which went to the top three finishers. The 89 junior division champs were vying for power tools, and the top nine finishers in both classes were to receive trophies. Derby officials wanted to announce the hometown of and to give greetings to each champ on his or her arrival at the plaza. To do this, Tim arranged for operators to be on duty at the pickup point, at strategic corners downtown, and at the plaza to pass on the needed information. Each champ was correctly introduced as he arrived with a police escort. While Gail WB8VNO was providing communications for the Derby manager, her husband, Ted Wands WD8CVH, was helping with the arrival of the champs. Another husband and wife team, the Musgraves (Scotty K8UCN, and Barb WD8DAI), were working at the pickup point with the champs.

prepared for their run down the hill. The pair handled the post during the trial run which each contestant had on Wednesday and during the race itself. Carl Hanson WD8OCH and Audrey KA8DRT provided radio contact at the starting line on race day.

These couples were just a few of the amateurs who provided communication between the Derby Hall of Fame in the Convention Center downtown and the track throughout the week as entrants were weighed, took trial runs, and participated in the activities planned for the champs. Alley and other officials were particularly impressed with the phone patch capability of the repeater. "My secretary could find me whenever she needed me no matter where I was, simply by dialing the phone! It made my job easier and saved a lot of time. It helped things run more smoothly," Alley said. Derby officials were quick to point out the service of Jim McCrory WD8RDW, who was home on vacation from the Ohio State School for the Blind in Columbus. Jim spent most of the week manning 2-meter and 220-MHz rigs in Derby headquarters, located under the grandstands at




Workers carefully align each car at the starting line. WD8OCH and his XYL, KA8DRT, provide radio support in the booth in the background.

the track in southeast Akron. Jim, who has his General license, became a ham in 1978; he said he enjoys operating the 2-meter rig he has on loan from the Goodyear Amateur Radio Club and hopes to acquire his own rig when finances permit.


Though the activities which Jim and others helped with during the for Derby officals and the communications team for the big day. Saturday, August 16, when a parade down the track, a skydiving exhibition, and 91 heats would all have to take place.

Amateur radio helped to ensure that this year's race went like clockwork. That has not always been the case. Alley recalled one in-


Two other husband and wife teams assisted in the Derby communications effort. Larry Wilson WD8POL and Peggy WD8PZO assisted at "topside," the area where the cars were stored, weighed, inspected, and week were important, they cident which, while it had were just more preparation no serious consequences,




WD8POL and XYL, WD8PZO, work at the topside control booth during Wednesday's trial runs.



WB8VNO provided communication for Derby general manager, Wayne Alley, seen here talking to one of the deputies at the track.





WB8CBO (left) and WD8CVH operate CARS station WB8DJP on race day from the bridge across the race track. WB8VNO provided communication while Derby officals discussed the race with Kazumi Hotai (right) of Tokyo Television, who taped segments for a special on children of the world.

was embarrassing to the people involved.

Two years ago, a skydiving team was to exit the plane, free fall, and land on the Derby track at the conclusion of the parade. A smoke grenade set off at the tower was to signal the team to jump, and the track announcer was to call the crowd's attention to the team. Unfortunately, a cannon was set off to signal the start of the parade. The smoke from the cannon apparently looked like a smoke grenade from 12,000 feet, and the skydivers arrived considerably ahead of schedule.

Since this year's Derby included another skydiving exhibition, Bruce Bechtol K8VAK flew with the team and provided both 2-meter and 220-MHz communication with Jeff Brown WD8MMN, at trackside. Jeff was to keep Bruce informed about the timing of the jump.

When Bruce arrived at the airport, the jump team and the pilot expressed some concern about the cloud cover and the wind. After a discussion, they decided to see how conditions were higher up and to make the decision then.

The wind and clouds did present a problem, and Bruce was able to inform officials on the ground of the situation. The track announcer was able to point out to the crowd that the team would be jumping from about 5000 feet with no free fall because of the conditions. In addition, radio communication also allowed the announcer to re-



WD8DAI provided radio communication for the VIP booth WI



WD8POL, his XYL, WD8PZO, and N8AHJ take a break at

on race day. Immediately behind her is KB8CT, president of Novar Electronics, chief sponsor of the All-American Soap Box Derby.

assure the crowd quickly that one skydiver, who had been blown into a fence while landing, was not injured. The team said there would have been confusion on the ground if they had not been able to communicate the change in plans to the announcer.

With the parade and skydiving completed, the race became the important event. There were two classes, junior, for boys and girls 10 to 12, and senior, for entrants 12 to 15. A 12-yearold could choose either division, and this year's senior winner was 12.

For each heat, two or three cars, depending on the pairings, were placed on the starting blocks, the blocks were dropped, and the cars rolled down the 953-foot racing strip to the finish line where the first car across tripped an electronic timer — and a camera shutter, to provide photos for the judges in races which were too close to call with the naked eye.

After crossing the finish line, the cars had a 1,200-foot runout area in which to slow to a stop. Since each car had a brake, most stopped near the stand, about halfway through the runout area. At that point, if a winner had already been declared over the public address system, Derby volunteers consoled the "losers." (The term loser is never heard at the Derby. Officials throughout the day call each entrant, "champ," since each got to Akron by being the champ of some local derby.)

The winner then waited

the control booth during a lull in the heats on race day.

until two other winners were available and the three drew for lanes in the next heat. K8UCN handled the lane assignment chores since enough other volunteers were available for radio duties. After drawing lanes, the winners and the cars were returned topside, where they waited for their next run.

If the Derby were to run smoothly, action had to take place simultaneously at topside, the starting line, the finish line, and the runout area. Safety was the first concern, and an amateur radio operator was stationed at each location. They were coordinated by WB8DJP, operated by WD8CVH and WB8CBO. The control station was located on the second level of the bridge at the finish line and just behind the announcer so that information could be passed on to the crowd quickly.

In addition, a telephone line connected each station, and, leaving nothing to chance, another heat was not run until each point had given the okay. In addition to radio and telephone communications, a system of red and green lights and red and green flags was used. No car could leave the starting line until a verbal go ahead had been given and both the green light and green flag were visible.


Fortunately, this year there was no serious emergency to test communications capabilities. The few entrants who brushed the wall walked away and shed tears more from the agony of defeat than from any injury. The Akron Fire Department Emergency Medical Team and a US Army Reserve medical team careful-





K8VAK, who provided aerial communication for the skydiv- K8UCN coordinated lane selections as each heat winner ar-

ing exhibition, has his chute adjusted. Bruce used both rived in the runout area. In the background is the Goodyear 2-meter and 220 handhelds. Air Dock, the largest building without interior supports.



WB8YNX and KB8CJ provided radio communication in the runout area.

ly examined the few champs who bumped the wall. The only damages were to the pride of the youngsters, some of whom had traveled many miles to represent their hometowns and countries. The race included champs from Germany, Venezuela, and Canada.

Other hams working Derby day included Clyde Lorenz WB8YNX, Jeff Ruoff N8BFU, and Tom Haynes KB8CJ (who were stationed in the runout area), Paul Banquer WD8MDG, who was at the finish line, and Bob Cronauer N8AHJ, Ken Langford WD8QWD, and WD8DAI, who provided communications for various Derby officials.

Bruce Rodenkirch WB8WFD shadowed the NBC crew which taped segments of the race for use during October on the new series ''Games People Play." Bill Hessler W8DXT provided communications for Kazumi Hotai and his Tokyo television crew which was shooting footage for a special program on children of the world.

Ken Slezak N8BYS, who was stationed halfway down the track, had the most uneventful post. His only action was to check on an entrant who had applied his brake and stopped in the middle of the track after a shroud on his car loosened and blocked his vision.

It's not possible to name all the hams who helped during the week with the Derby or who might have helped give directions on Derby day on the other repeaters in the Akron area. Nor is it possible to mention all the clubs which were represented by the people participating. But it is possible to tell a little more about the ham who helped make it all possible, Jim Ott KB8CT.

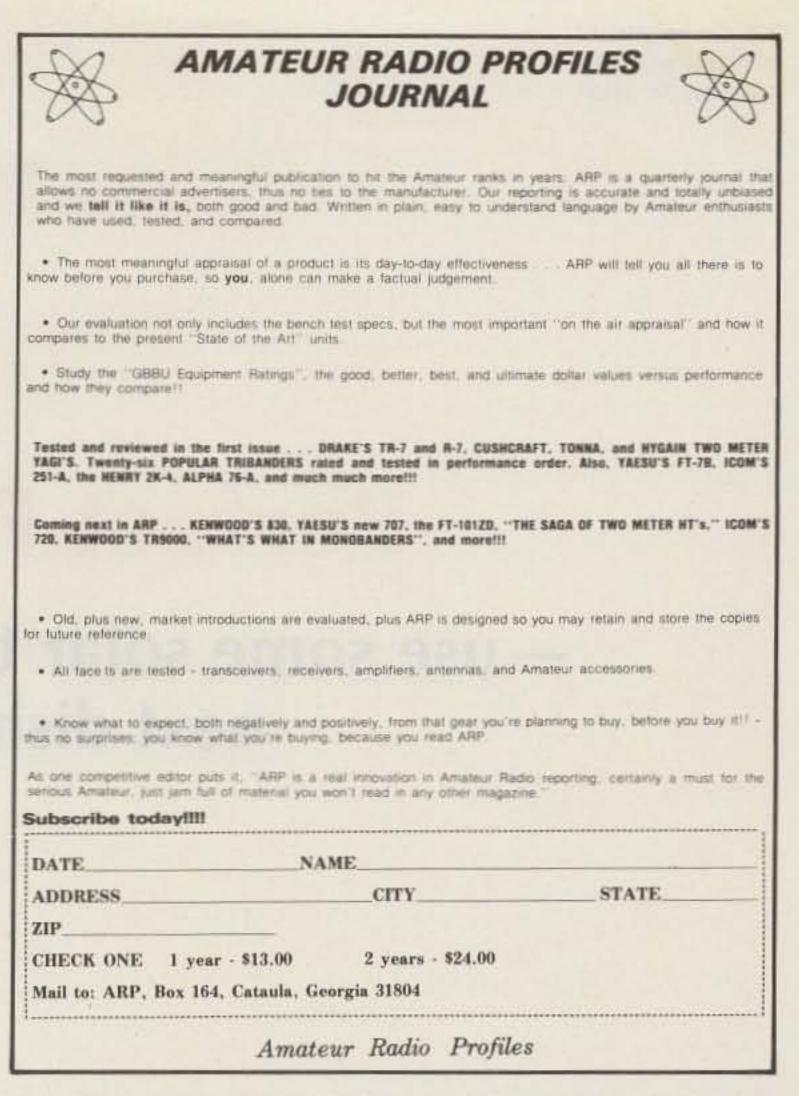
In the fall of 1972, Chevrolet officials (who had first sponsored the Derby in 1936) decided to withdraw their sponsorship. The Derby was sponsored by local groups until the fall of 1975 when another national sponsor was found. Novar Electronics of Barberton, an Akron suburb, pledged \$165,000 toward the next Derby, and has supported each Derby since.

Ott, who was first licensed in 1962 as K8CAA, founded Novar when he was 17. (Novar stands for Northern Ohio Video and Radio.) Ott had gone to Ohio State University to study electrical engineering. While working with a deaf student there, he developed the Whisperlite, a device which converts sounds into light. When commercial interest in the device developed, Ott quit school and founded his company which, today, is a recognized leader in security systems including a new identification system which uses the vibrations created by the human body.

Though the Novar name is prominent during Derby week, on T-shirts and other Derby promotional materials, Ott does not make commercial use of his sponsorship during the rest of the year.

On race day, he said, "It's fun to be here seeing the kids enjoying themselves. This is a great program and I'm happy to be able to contribute."

Jim said that his work doesn't give him as much time on the air as he would like, but if you do hear KB8CT, jump in and say hello to a ham who helped make August 16 an important day to 91 champs.





KB8CT waves home the final heat of the 1980 All-American Soap Box Derby. Dan Purol of California, in the red car, took home a \$5000 scholarship and a California Replicar kit in addition to the trophy.



KB8CT presents the senior division All-American Derby trophy to Dan Purol of Fair Oak, California.

R.L. Gruner W4UFT 3179 Boone St. Memphis TN 38127

Perfect Parabolas - use some solar technology on your next dish antenna

became interested in building an MDS TV converter after reading an article in the August, 1979, issue of 73 Magazine entitled "You Can Watch Those Secret TV Channels."

horn, I was concerned over the number of trees beI would need an antenna with more gain than that of be used to produce a parabolic curve.

After building the converter and coffee-can feedtween my location and that of the MDS transmitting station. A line-of-sight path is normally required at the frequencies used for MDS TV and trees greatly attenuate signals. I suspected that




Photo A. Front view of completed four-foot dish showing rib structure.

the "snow-saucer" type.

Whenever UHF or microwave frequencies are mentioned, I form a mental image of a parabolic dish. However, they are expensive and I knew nothing about designing or building them. So what do I do now?

Research

After a long and fruitless search through my limited library of radio publications, I was ready to give up when I spotted my Solar Energy Handbook. It contains information on collecting light waves with parabolic reflectors. Having read that the properties of high frequency radio waves and light waves are similar, I decided to design and build a parabolic reflector based upon the information in the book. This information is shown in Figs. 1(a), 1(b), and 1(c) and illustrates three approaches that can

Design materials needed are:

- Several sheets of linear graph paper
- Straightedge or ruler
- Compass for drawing circles
- Pencil
- Piece of wood $-1'' \times 6'' \times 24''$
- Approximately 5' of string
- 4' × 4' piece of plywood or heavy cardboard

Dimensions

Due to my limited knowledge, my choice of dimensions was based upon common sense and convenience. Choosing a diameter of four feet for high gain and a focal length of 26 inches so the feedhorn mounting tube could be short and rigid, I followed the instructions shown in Fig. 1(a). I let each square on the graph paper represent one inch (not shown for purposes of clarity).

After marking the graph, it is necessary to obtain a full scale graph. This is accomplished by drawing vertical and horizontal lines 1" apart for the full length and width of the $1'' \times 6'' \times 24''$ board. Having done this, observe the markings on your graph paper and mark the corresponding points on the 1" squares on the board. If you draw a line from point to point on the board, you will have a fullscale pattern on the board for forming the ribs of the dish. See Fig. 2.

Attach the 5' length of string to the center of the 4' \times 4' plywood and, holding the pencil tightly against the string, draw a four-foot diameter circle on the plywood. This is your "rim" pattern. A complete list of materials is provided in the Construction Materials box.

Construction Details

Cut eight 221/2" pieces of "Tee" metal and bend each of these so the flat surface will conform to the pattern on the wood graph. Be accurate because these 8 pieces are the ribs which establish the curvature of the dish. Refer to Fig. 3 for the following assembly steps. Position the most curved end of the ribs in 1" from the outer edge of the pipe flange. Attach these eight ribs so the flat side will be against the bottom of the flange and will radiate outwardly with equal spacing. This should form a hub with eight spokes. Keeping the flat side outward, carefully bend a length of the Tee metal around a large round object such as a 55-gallon oil drum and make a four-foot circle to match the circle on the plywood pattern. Using flat strap aluminum as a backing plate, attach the ends of this circle to form a 4' hoop or rim.

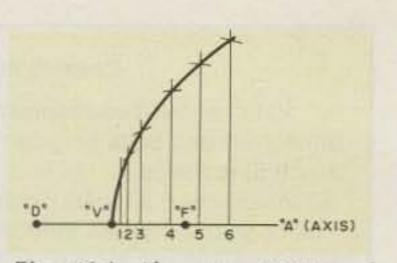


Fig. 1(a). If vertex "V" and focus "F" are given on axis "A", mark point "D" so that "DV" = "VF". Draw lines perpendicular to the axis at any points, 1, 2, 3, 4, 5, etc. Bisect each with an arc drawn from "F", with a radius equal to the distance of the particular point from "D". Thus, bisect line 3 with radius "D3" drawn from "F".

12" from the rim and attach eight pieces of Tee metal braces between the ribs to form an octagon-shaped circle on the rear of the dish. Attach eight more pieces of the Tee metal from the octagon-shaped circle to the rim, centered between each of the main ribs. See Fig. 3(d).

Dish Support

The dish supporting and

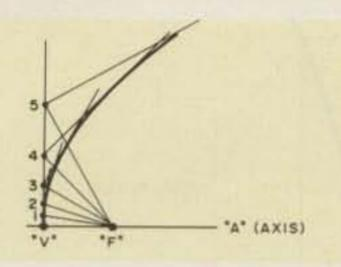


Fig. 1(b). If, as in 1(a), vertex "V" and focus "F" are given on axis "A", draw line from "V" perpendicular to axis. Mark any point on this line (1, 2, 3, etc.) and connect it to "F". Draw a line from each point at right angles to the line to "F". (Thus, from point 5, draw line at right angles to "5F".) Each of these lines will be a tangent of the parabola, which must be drawn inside these tangents, touching each section at its center.

the dish. This 23" length of tubing is inserted through a clamping bracket which is attached to another leg of the tower.

Covering the Frame

Using ¼" mesh wire (hardware cloth) or aluminum window screen, cut four pie-shaped wedges and attach them with bare aluminum wire to the ribs of the dish. The "tie wires" are bent into a U shape and inserted through the mesh over the braces. They are

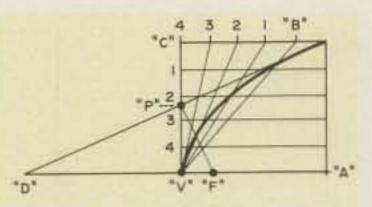


Fig. 1(c). If vertex "V" and axis "VA" are given as well as width "BA", draw "CB" parallel to axis and "CV" perpendicular to axis. Divide both into an equal number of equal sections (1, 2, 3, 4, etc.). Connect "V" to each point of "CB" (radial lines). Intersect each radial line with parallels drawn from corresponding points of "CV". The intersections are points of the parabola. Mark point "D" on extension of the axis so that "DV" = "VA". The line connecting "D" with "B" is a tangent at "B". Where "DB" intersects "CV", mark point "P". Draw line from "P" at right angles to "BD"; this will determine the position of focus, "F", on the axis.

spaced at 2" intervals. This causes the mesh to closely follow the curvature of the ribs when the wire is twisted. For a neater appearance, you may wish to spray the entire assembly with aluminum paint as I did.

Attach the rim to the top of the eight ribs. Measure in mounting frame is made by making an $19'' \times 19''$ square with Tee metal. See Fig. 4. Each corner is braced with a 16-gauge triangle cut from the 4'' \times 4'' sheet of aluminum. The frame is attached to the rear of the dish with 5'' lengths of Tee metal. Additional braces from the frame to the dish are formed with the four 16-gauge 1'' \times 6'' aluminum strips.

The two $\frac{1}{2}$ " \times 8" aluminum strips are formed around one leg of the tower and will bolt to the rear, flat surface of the frame when the dish is mounted on the tower.

The 7/8" o.d. tubing, 3" long, is slipped over the $\frac{3}{4}$ " × 19" aluminum tubing and the 19" tubing is attached to the upper and lower frame members. The 7/8" U-bolt clamps the 7/8" sleeve to the $\frac{1}{2}$ " × 23" aluminum tubing which will form the adjusting arm for

Testing

After construction came




Photo B. Rear view of dish showing mounting details.

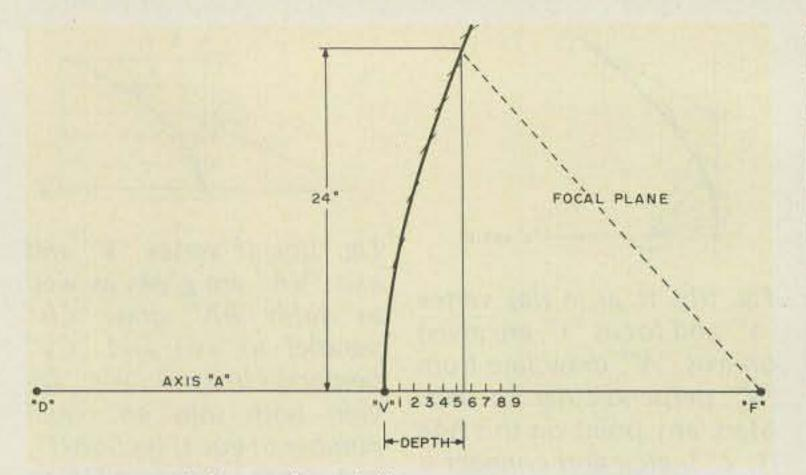
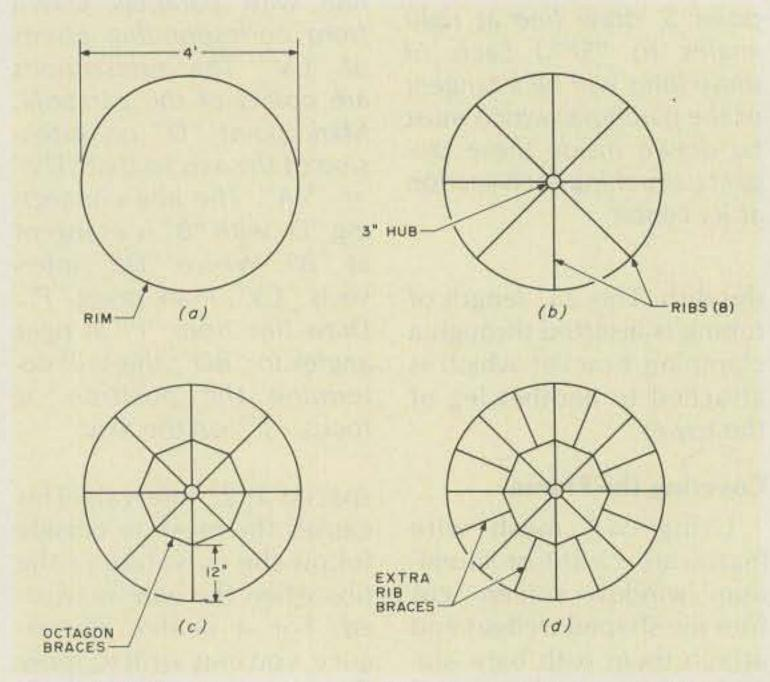


Fig. 2. Details for making full-size construction pattern (top half of the parabola graph).



Construction Materials 1/2" × 1/2" × 1/2" Tee-shaped aluminum strips Small nuts and bolts or "pop rivets" 3-inch pipe flange 1/4" mesh wire (hardware cloth) or aluminum window screen enough to cover the reflector. Aluminum tubing, 3/4" o.d. x 19" long Aluminum tubing, 7/8" o.d. (3/4" i.d.) × 3" long Aluminum sheet, 16-gauge, 4" × 4" Aluminum strips (2), 1/2" wide × 8" long Aluminum strips (4), 16-gauge, 1" × 6" Aluminum strip, 16-gauge, 1" \times 2¹/₄" Aluminum tubing, 1/2" × 36" Aluminum tubing, 1/2" × 23" 1 U-bolt clamp (to fit 7/8" pipe) 1 U-bolt clamp (to fit tower leg) Several feet of aluminum wire (clothesline wire), small gauge

the pleasure of testing something that worked right the first try. I was fortunate enough to have a Gunn diode oscillator operating at 10.5 GHz and the waveguide-horn from an old police radar detector. The Gunn oscillator was set up facing the waveguide detector at a distance of ten feet and the meter reading was noted. The Gunn oscillator was then pointed at the mouth of the dish, and by standing to one side and moving the detector around, I was able to locate the point of highest rf concentration. This point was 261/2" from the vertex of the dish, only a half-inch off the design and now the meter read full scale (100 microamperes). This was much greater than the direct reading without the dish, indicating a great deal of gain.

The Gunn oscillator was then moved to a point three feet from the front of the dish and the detector was used at the rear of the dish to check for rf leakage through the mesh cover. None could be detected. This would seem to indicate that spacings greater than ¼" could be used for frequencies below 10.5 GHz.

Fig. 3. (a) Rim dimensions. (b) Spoke installation. (c) Octagonal bracing placement. (d) Installation of extra rib braces.

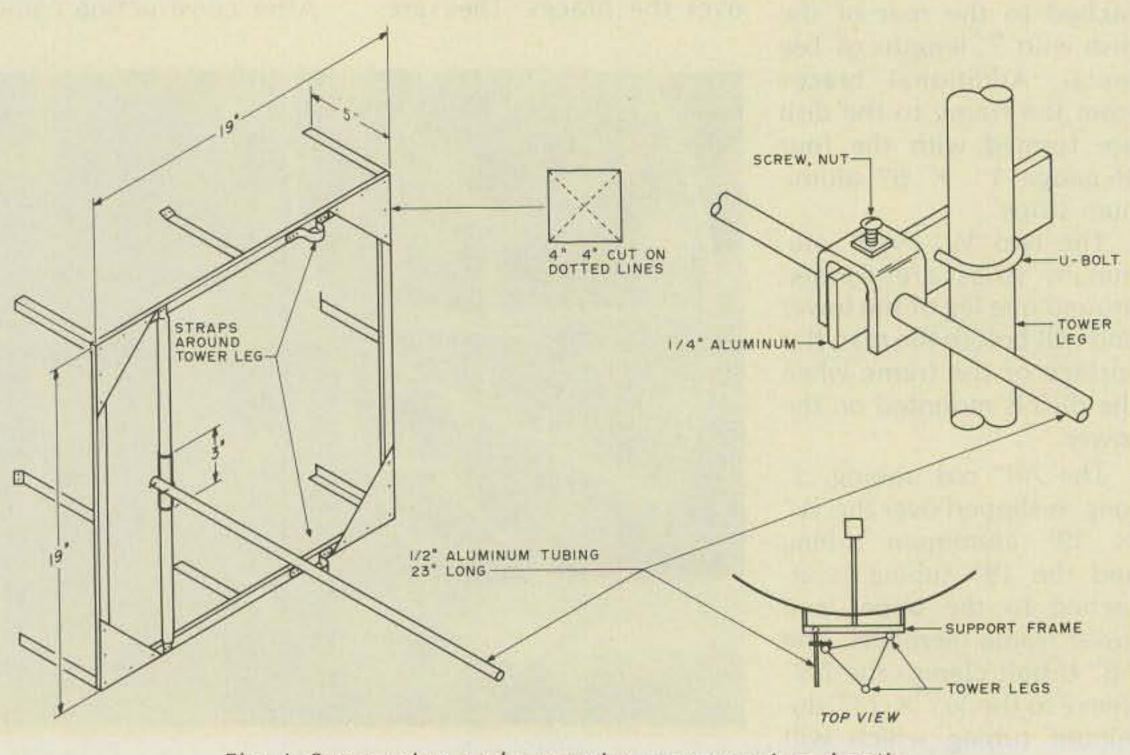


Fig. 4. Supporting and mounting construction details.

Miscellaneous

The pipe-flange center hub makes horn attachment easy. You may wish to thread a short pipe nipple into the flange and slide a piece of aluminum tubing or PVC plastic over the nipple to mount the horn. You can clamp the two together with screw-type pipe clamps or hose clamps.

Conclusion

If you should build a parabolic reflector from the solar book information given, I believe that you will be well pleased with the results. I certainly am. I have become so interested in the design of dishes that I have completely dropped the MDS project and I am presently contemplating a 12 footer for satellite reception. Good luck.



	- 406
Alaska Microwave La 4335 E. 5TH STREET - DEPT. 7 ANCHORAGE. ALASKA 99504 (907) 338-0340	73
TRANSISTORSBFR90FT5.0GHZBFR91FT5.0GHZNEC 02135FT4.5GHZTYP NF 2.7DB MAG2DB @2.0GHZ	\$3.00 \$3.50 \$5.00
NEC 64535 FT8.5GHZ NF 2.0 DB MAG	
15DB @2.0GHZ	\$14.00
MBD 101 UHF ND4131 4GHZ NF-5.75DB 4GHZ NF-6.5 DB	\$1.50 \$19.00 \$2.00
CHIP CAPACITOR	IS
1.2, 2.2, 3.3, 4.7, 6.8 10, 18, 22, 27, 47, 100, 120, 180, 220, 270, 330, 390, 470, 560, 680, 820, 1000, 1200, 1800, 3900, 8200	\$.60
TEFLON CIRCUIT BO	\$5.50
Approx. 3.5"x5.0"x.010 Approx. 3.5"x5.0x.0312 Approx. 3.25"x5.0"x.0625 FEED-THRU CAPACIT	\$6.50 \$10.50
1000 Pf Solder Type 470 Pf Solder Type	\$.50 \$.50
DUAL GATE MOSF	\$1.50
GaAs FETS	51.50
MGF1400 NF 2.0DB @ 4GH MAG 15DB MGF1402 NF .8DB	\$28.50
	\$75.00
RF - IF I.C. MWA-110 RF-IF Amplifier I.C. .1 To 400 MC 14 DB Gain Typ -2.5 out @ 1DB Gain Compression	
3 Terminal In, Out & Ground MWA-120 Same as 110 But 8.2DBM Out at 1DB Gain Compression	\$7.95
MWA-130 Same as 110 But 18DBM Out at 1DB Gain Compression	\$8.90
MWA-320 1 To 1000 MC 8DB Gain Type 11.5 Out @ 1DB Gain Compression /- 1DB Response Flatness NE564 PLL NE592 Video Amp	\$9.70 \$7.65 \$1.75
CHIP RESISTORS	\$1.50
COAX CONNECTOR	And and a second second
BNC Chassis Mount Sq. Flange BNC Plug for RG-58 SMA Chassis Mount Sq. Flange SMA 5Chassis Mount Tab Terminal SMA Plug for RG-58 SMA Plug for RG-174 Type N Chassis Mt. Sq. Flange Type N Plug For RG-9/RG-8 Type N Double Male	\$1.95 \$1.95 \$6.10 \$6.75 \$6.75 \$6.75 \$3.25 \$3.75 \$7.25
Triko 201-01M .5-3Pf, 1-8Pf, .3-1.8Pf	
OPEN AT 8P CLOSED AT 8P IF YOU DO NOT SEE	MEST
WHAT YOU WANT	
ORDERS ARE POSTAGE PA COD-VISA-MASTERCHA	and the second se



TenTec OMNI/D Series C Transceiver \$999 YAESU FRG-7700 Full Coverage RCVR \$489 YAESU FT-207R \$269 KENWOOD TS-830S 9-



WHAT WILL YOUR NEW RIG BE LIKE? Read 73 and Find Out

The magic of digital electronics is coming to ham gear...and you'll be able to read about these developments in 73. There probably will be more changes in ham equipment in the next few years than ever before in history. You'll see these changes coming in 73, where you'll read about the experiments and pioneering. 73 has more articles than any other ham magazine... often more than all the others combined.

When sideband got started, it was moved along by the many pioneering articles in 73. In the 60s it was solid state, with several times as many articles on the subject than in all the other magazines combined. When repeaters and FM got going about ten years ago there were over five times as many articles on the subject published in 73 as in all other ham magazines combined...and you can see what changes that brought to hamming. Now we're looking at exciting developments such as narrow band sideband for repeaters...which might give us six times as many repeaters in our present bands. We're looking at automatic identification systems which may make it possible for us to read out the call letters of any station tuned in...and even the development of self-


tuning receivers.

Will stereo double sideband techniques make it possible to have up to 30 times as many stations within a given HF band as is now possible? Hams will be experimenting and reporting on these developments in 73. 73 is an encyclopedia of hamming... present and future... and just a bit of the past, too.


Without the endless fillers on station activities and club news, 73 is able to publish far more information...valuable information...on hamming and ham equipment.

You may or may not be a pioneer, but you certainly will want to keep up with what is happening and what the new rigs are going to be like. And, frankly, your support of 73 is needed to keep this type of information coming.

Yes, bill me fo	r 1 year of 73 Magazine at \$25.	00	314B6	MAGA.
Name			/	
Address				1 Qui
City	State	Zip		
	27/1 year only, US funds. Foreign Please allow 4 to 6 weeks f Magazine PO Box 931 Farmi	or delivery	ds La	Invented Ra



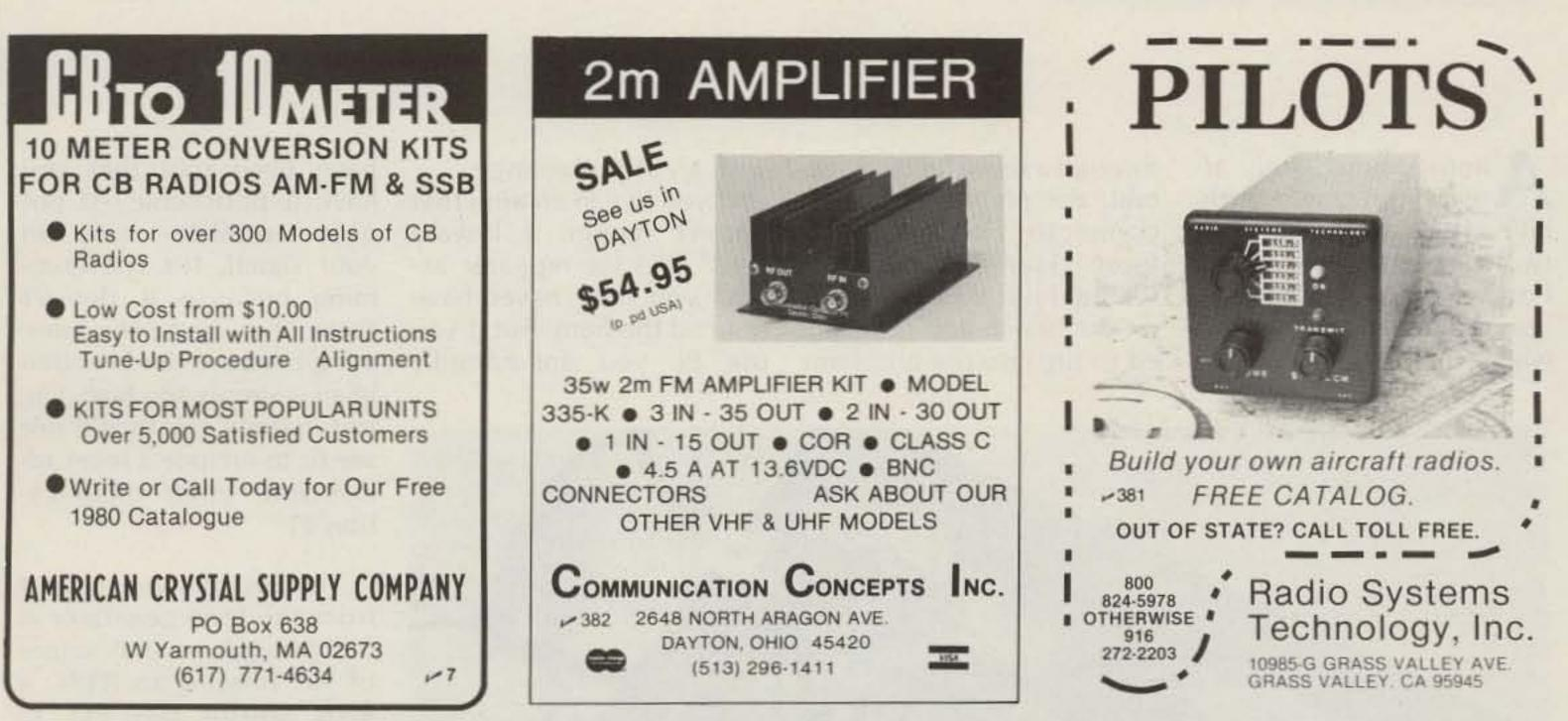
troduction to 2300 M	WHE	\$51.95
	ep instructions.	wn converter kit. 20 Microwave Antenna VDC PS
own Converter Powe		\$41.95
kit. All parts and		
Model TU-8 Model TU-12		
for 2300 MHz. Th	A COOKBOOK	\$7.95
	roduct catalog-	
		ASTERCARD accepted Virginia residents add
lles tax		and the second second





- Radios
- Easy to Install with All Instructions Tune-Up Procedure Alignment





1981 FAR EAST ELECTRONICS TOUR

The Electronics Tour for Marketing, Purchasing, Engineering, Manufacturing, & Product Development Managers and Executives to Meet with Foreign Distributors, Reps, Suppliers, & Buyers, and to Develop Foreign Business Contacts Through Individual and Group Meetings.

> Date: October 7-21, 1981 October 8-23, 1981

HIGHLIGHTS

Japan Electronics Show in Osaka Korea Electronics Show in Seoul

Taiwan Electronics Show In Taipei Hong Kong Consumer Electronics Show

* Arrangements for Group and Individual Business Meetings * Daily Program for Participants Interested in Importing * Daily Program for Participants Interested in Exporting * Business Briefings by Local Governments, Chambers of Commerce, and U.S. Embassy Commercial Officers * Free Time for Individual Appointments * First Class Hotel Accommodations * Dally Show Transportation

PRICE

	West Coas East Coast	(C.)	-			\$2,290
110000	Section States	The second	hotele	(double	occupancy	Taxa and

transportation, daily American breakfast, dinners, cocktails & city tours in each country, ... and more!

For more information and brochure, call or write to: Ellen Heather Commerce Tours International × 332 870 Market Street, Suite 742 San Francisco, CA 94102 (415)433-3072 or 433-3408

Fred Comps K8KUZ 28620 Florence Garden City MI 48135

Help for the HW-2036 — hum mods for Heath-equipped hams

A lmost immediately after I put my Heathkit[®] HW-2036 on the air, two problems cropped up. First, there was a terrible hum on the transmit audio whenever I tried to work

through a repeater, and second, the phono plug coax connector kept coming loose. Daunted but not defeated, I put the thing back on the bench and proceeded to dig into the problems with great exuberance.

If you live in an area that doesn't require a Private Line[®] (PL) for repeater access you may never have noticed the hum. But if you use PL you undoubtedly have been told that you have a noticeable—if not objectionable—hum on your signal. It's not humming because it doesn't know the words, it's humming because the injection level is simply too high. Unfortunately, Heath did not see fit to include a level adjustment. Enter modification #1.




Photo A. This shows the completed modification. The PL adjustment pot is mounted horizontally behind the deviation pot. Note the coax pigtail at the antenna jack.

The square-wave output from the tone generator is fed through several stages of RC filtering to R134, a 470k resistor. (See Fig. 1.) Although R134 is part of the waveshaping network, its actual value does not appear to be critical. Replace it with a pot and you'll have a tone level adjustment.

In my first attempt at this mod, I used a 750k pot and promptly ran out of adjustment range! A second trip to the junk box produced a 2.5-meg linear PC board pot that worked very well. Actually, any value from 1 to 5 meg will work. The lower the value, the easier it is to adjust—but the more you risk running out of adjustment room.

To prepare the pot, first

solder one end terminal and the arm together. Then solder about 3/4-inch lengths of wire to each end terminal. Bend the leads straight back from the front of the pot and set it aside for a few moments.

Pull the bottom cover off the rig to expose the transmitter circuit board. R134 is located behind the deviation pot. (See Fig. 2.) Snip the resistor in half, crush the carbon and composition from the leads, and bend the leads straight up. Now solder the leads from the pot to the leads protruding from the circuit board. Be careful-not too much heat-you don't want the solder to flow on the foil side of the board.

To adjust the pot, set it for about 500k and get into a QSO on a PL-controlled repeater. Slightly increase the resistance on each transmission. When the other stations report that they can no longer hear the tone, note the position, but continue increasing the resistance until you can no longer hold the machine. Then set the pot midway between those two points. If you find that you can no longer hold the machine while the tone is still audible, check the frequency of the tone. As long as you have the rig on the bench, you may as well consider one other simple mod. My rig is in and out of the car several times a day. At that rate, it didn't take long for the phono plug coax connector to become loose and intermittent. After taking the rig apart several times to

tighten up the connector, it finally dawned on me that there must be a better way.

One way would be to replace the phono jack with a chassis-mount BNC connector. That would require some (slight) mechanical rework of the box, however. Since my mechanical ability is zero-I can't even put the cap on a peanut butter jar without getting it crossthreaded-I began considering alternative solutions. I decided that a short piece of coax and a few connectors could do the trick.

For most practical purposes, the input and output characteristics of a halfwave section of coax are the same. If you were to solder a half-wave section of coax to the output of the rig, you would effectively move the output point to the end of the coax. That is the theory.

To put theory into practice, solder a UG-89/U BNC connector to one end of a piece of solid-dielectric RG-58. On the other end, solder a phono plug. The distance from the open end of the UG-89 to the tip of the phono plug should be 24-1/2 inches. Now, tack solder the phono plug to the antenna connector on the rig. I emphasize tack solder, because you may eventually have to take the rig apart for maintenance, and a completely soldered connection would be a bear to get apart. Replace the phone plugs in your car or shack, or wherever else you operate, with UG-88/U connectors; you'll be back in business



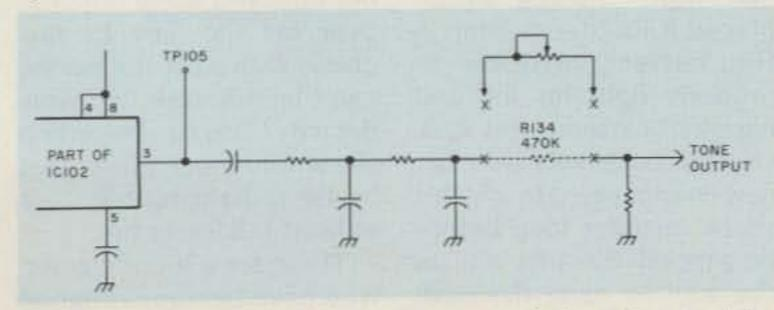


Fig. 1. The tone generator, IC102, and the electrical location of R134 in the output circuit.

connectors.

There are several other mods which I would like to describe in future articles.

without intermittent coax In the meantime, you can enjoy operation without intermittent coax connectors and without the hum.

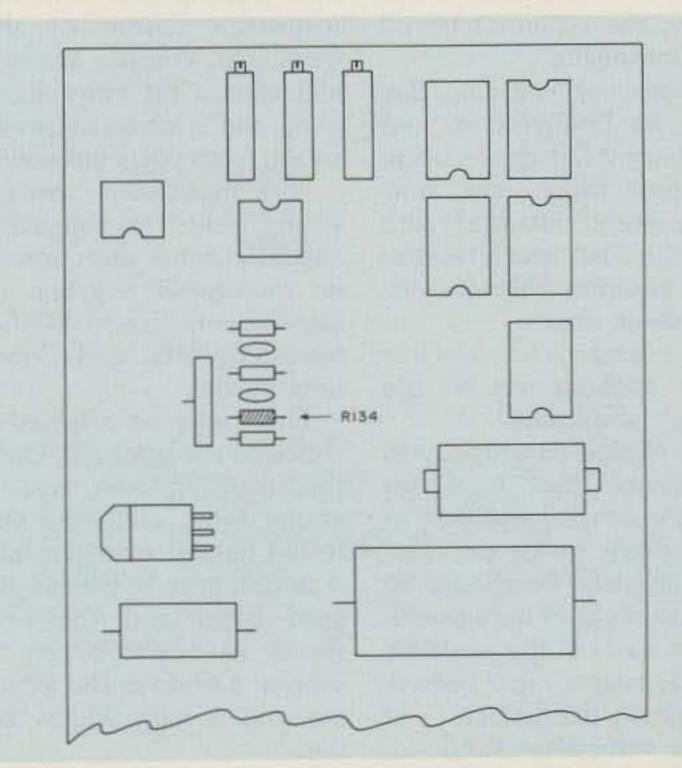


Fig. 2. The physical location of R134 behind the transmitter deviation pot. Most minor components have been omitted for clarity.

Andrea Favara HR1ADF Apartado Postal T-243 Tegucigalpa, Honduras Central America

The Honeymoon is Over - hints and kinks for ham husbands

et me tell you the tale of K9CNC and how he turned a YL into an X-XYL through the marvels of amateur radio.

A bright and shining boy was he, happy in love with his bride-to-be, and an eager radio amateur, as well. He never thought to tell the love of his life much about his involvement with radio, thinking that, most likely, she wouldn't be all that interested. Came the wedding day and the honeymoon, and our happy lad drove up in the new family car, now completely outfitted with an Atlas 210X and a Hustler whip antenna. The new Mrs. was taken aback.

Somewhere along the Florida turnpike he picked up Australia. As they reached Georgia, British Columbia was 20 over 9.

"Just sitting here with my XYL, driving up to New York City and watching the stars come out," he purred contentedly to a CQer from Pago Pago. "What's an XYL?" the new bride asked from her forgotten corner of the front seat. You see, she had expected a bit more snuggling and a lot less conversation from parts unknown. "Oh, that's you ... my exyoung lady," he threw off casually in her direction as he monitored a group of rag-chewers from Maine, Massachusetts, and Guantanamo Bay. This came as a bit of a shock to the poor girl. Only this morning she was a young lady, and now she found herself over the hill. A doubletake to the bright, gold band and the first shreds of doubt began to bloom: a bride in the morning and a ham widow by dark.

look on with embarrassment and discomfort when the antenna worked itself loose and tangled up traffic, as it frequently did. The honeymoon was over. Quickly.

and her OM. He came home from the office, kissed the little woman hello, and headed for the shack. "K9CNC here on schedule," while the dinner got cold and the XYL began a slow burn. One day she had had enough. She left the ring on his QSL cards, murmured a quick 88, pulled the plug, and QSTed.

"...and what's that thing sticking out of the trunk?" she asked.

He explained with boyish innocence that it is for radio contacts, and that as they drive north on their wedding trip, he should be able to pick up ham operators in parts of the world he could never contact before.

"What's the matter?" she asked somewhat subdued. "Don't you want to talk to me?"

Well, they were off.

Slowly our little bride came to hate the squawking little black box and to Moving in to the new QTH only added to our XYL's joys. Where was her OM? Helping to carry the packing crates upstairs, deciding where to put Aunt Mary's lamp, or adjusting the water heater? 'Course not. He was hanging by his heels out their 9th floor apartment window, making the final arrangements on his dipole.

"My heavens," she breathed. She would really be a ham widow if he wasn't more careful. He survived sufficiently, however, to commandeer her best table for his transceiver, meters, and tools, smiling as he placed Aunt Mary's lamp in the perfect position to properly light his log and happily scattering his QSL cards decoratively over her new wallpaper. He got his shack in order long before he tapped the first nail in the wall to hang the wedding pictures.

Life went on for the XYL

How to Keep Your XYL from Becoming an X-XYL

Poor K9CNC was a sorry case, indeed. Radio wasn't the only cause for his problems, but it was a contributing factor. It is an acknowledged fact that a radio operator can appear to be a strange breed of cat, especially to a wife who has no personal involvement with the romance of the airways, except to watch the back of her husband as he hunches over his CW key or ragchews with a DX station she can't hear herself and wonder why? You can be certain she would much prefer that he be romancing her...or at least talking to her.

There are a lot of women who have become resigned to being ham widows. They've gotten accustomed to watching the food get cold on the dinner table while they nag at their microphone-mouthed maniacs, or while they stand by the door, waiting for their Good-Samaritan husbands to finish that last, neverending phone patch, as the concert starts without them or the shopping center closes for the night.

As an XYL myself, I can vouch that tolerance and understanding did not come easy. It took until I became a radio amateur to come to understand the ties that bind the enthusiastic ham. You don't have to turn your wife into an Extra-class operator to make life more livable, but with a few reminders, you might just be able to turn off (instead of tuning out) her long-suffering sighs, give her a greater appreciation for your hobby, and turn her on to the magic of radio for herself. Be careful, now. Don't be too good at this or you might find yourself a ham widower.

watching TV or reading a book, as to why you have so much to say to strangers and nothing to say to her.

Explain the Lingo

Don't offhandedly throw out an explanation (as K9CNC did) that XYL means ex-young lady, without cushioning the blow. When you know nothing about the jargon, a young lady is one thing, while an exyoung lady is something else again. Don't rattle off abbreviations she couldn't possibly have any background knowledge about, as you spin your dials and rotate your antenna. Take the time to stop, give her your full attention, and answer her questions, no matter how simple or how complex. She'll retain information presented this way, believe me. It seems one of the great complaints from non-hams is their failure to understand what is being said. It turns them right off.

Don't Be Condescending



Introduce Her To the Hobby

Don't lecture, but do make it a part of your daily conversations to fit in explanations about simple electronics, history statistics, and/or the motivations that make for a radio amateur. She will become a more understanding part of your world when you share it with her.

Explain It To Her

If you are a serious ham and enjoy spending time with the rig, explain that from the onset. Tell her it is a hobby you enjoy, have long cultivated, and from which you take great pleasure. She'll appreciate the pastime more if she understands what you went through to master the code and pass those exams and sacrificed to construct or purchase the equipment. If she is new to the game, she is going to be doing a lot of wondering, as she sits alone

If you are going to try to make your hobby understandable to a wife who has difficulty plugging in the toaster or setting the clock, don't lecture as if you didn't expect her to understand. Again: Answer her questions. Explain a point as many times as it takes, if she is interested. ... but don't get angry at her if she still doesn't understand. After all, it is not her hobby: It's yours. She might pleasantly surprise you someday with her knowledge, as she proudly shows off your shack and finds she can speak intelligently about the operation of your Yaesu, Kenwood, or Swan.

Never Put Your Shack Before the Needs of the Household

Even the most unmathematical of wives can quickly calculate the difference between the time it takes for you to run down to Radio Shack when you need a new connector or a piece of 75-Ohm coax and how long it takes for you to take out the trash, get around to mowing the lawn, or to bring home a new stopper for the sink.

Make the Shack a Welcome Place

Just because the little woman is not an electronic wizard, she can be trusted within 10 feet of your equipment. If she moves your dials or misarranges your meters or tools, don't jump at her. Instead, use the incident as a way to continue your introductory course in electronics. Make the shack and your equipment comfortable, interesting, and familiar to be around. Turn the shack into a place where she can come and talk to you as well as a place where you go to talk to your fellow aficionados. When she brings you that needed cup of coffee, occasionally ask her to pour one

for herself and join you. Show her the same courtesies you show to your fellow hams on the air.

Don't Let the Hobby Get Out of Hand

Don't turn every available space like the backyard, garage, or spare room into a graveyard for electronic equipment. It's easy to become a collector, but keep it within reason, and keep it neat.

Encourage Her Interest in Radio

If your XYL gets bitten by the radio bug, become her teacher, or point her in the right direction toward a course of study. You'll have a partner in the shack, a worthwhile experience to share, and a little woman who can appreciate your true meanings when you tell your fellow amateurs you've got an XYL that's 40 over 9. That's some Young Lady.




ORBIT is the Official Journal for the Radio Amateur Satellite Corporation (AMSAT), P.O. Box 27, Washington, DC 20047. Please write for application.

For a **FREE SAMPLE COPY** please send \$1 to cover First Class Postage and handling to: Orbit, 221 Long Swamp Road, Wolcott, CT 06716.

*** YOU ASKED FOR IT ***

A COMPLETE REPEATER STARRING THE MARK 3C SUPERCONTROLLER



ALL the unique features which make Mark 3C the acclaimed leader in repeater control -

- Autopatch
- · Reverse patch
- · Autodial
- · 40 Functions
- · 13 Morse messages
- · Custom tail messages
- · Digital tone decoding
- Microprocessor control

MARK 3-C CONTROLLER \$1095

AND NOW, even the repeater is built in -

- · Receiver sens. 0.25 UV
- · Super crisp audio
- Transmitter output 2W

PLUS options -

- · Power amplifiers (pick your level)
- · Sub-audible tone
- · Control receivers

MARK 3CR REPEATER 144-220 \$1645.

Call or write for specifications MICRO CONTROL SPECIALITIES (617) 372-3442 23 Elm Park, Groveland, Ma. 01834

MORSE RTTY ASCII

QUALITY AT AN AFFORDABLE PRICE

MKB-2000

- Complete set of alphanumeric, punctuation, and special function keys
- 512 character text buffer
- 10 reprogrammable 50 character message memories
- 5-99 WPM, keyboard selectable
- Built-in sidetone with adjustable tone and volume
- Buffer/Memory fullness indicators
- · 1 year warranty on parts and labor
- Attractive anodized brushed aluminum and gray wrinkle finish case, only 13.3 x 9.4 x 3.5 in.
- RTTY/ASCII option includes—"Brag Tape" interface, CW ID, QBF and RY test messages, auto CR/LF and LTR/FIG shift
- Other options—Memory expansion, AFSK modulator

MKB-2000 (Morse Only) S RTTY/ASCII Option

\$319.00 75.00

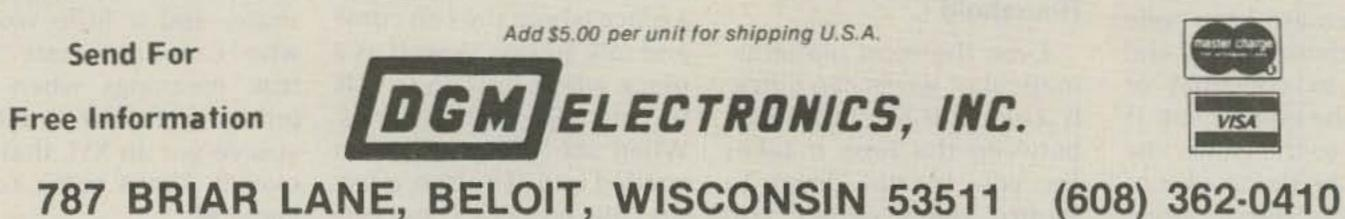
MVD-1000

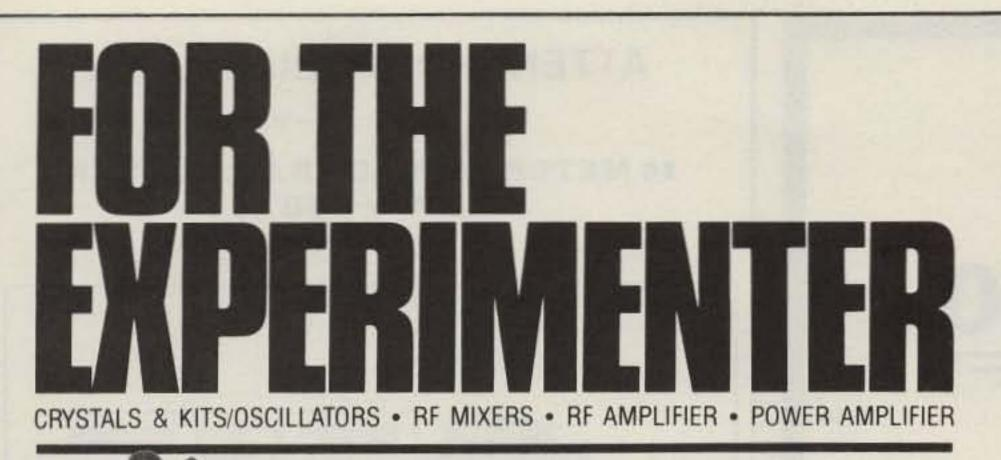
- Copies Morse Code directly from your receiver
- · Automatic speed tracking with self calibration
- 6-60 WPM speed range
- Manual speed tracking to give operator more control
- Active filters and digital sampling for increased noise rejection
- Operates with any TV set, no expensive monitor needed
- Two page display with 16 lines of 32 characters per page
- Attractive anodized brushed aluminum and gray wrinkle finish case, only 3 x 10 x 10 in.


1411

RTTY/ASCII option includes demodulator

MVD-1000 (Morse Only) RTTY/ASCII Option \$369.00 89.00

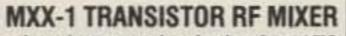






OX OSCILLATOR

Crystal controlled transistor type. 3 to 20 MHz, OX-Lo, Cat. No. 035100. 20 to 60 MHz, OX-Hi, Cat. No. 035101. Specify when ordering. \$6.31 ea.




A single tuned circuit intended for signal conversion in the 3 to 170 MHz range. Harmonics of the OX or OF-1 oscillator are used for injection in the 60 to 170 MHz range. 3 to 20 MHz, Lo Kit, Cat. No. 035105. 20 to 170 MHz, Hi Kit, Cat. No. 035106.



Specify when ordering.

\$7.02 ea.



OF-1 OSCILLATOR

Resistor/capacitor circuit provides osc over a range of freq with the desired crystal. 2 to 22 MHz, OF-1 LO, Cat. No. 03t108, 18 to 60 MHz, OF-1 H Cat. No. 035109.


Specify when ordering.

\$5.42 ea.

PAX-1 TRANSISTOR RF POWER AMP A single tuned output amplifier designed to follow the OX oscillator. Outputs up to 200 mw, depending on frequency



Code reading makes ham radio more fun!



Field Day 2


A code reader can add to the fun of ham radio by allowing you to copy many signals that are too complex or too fast to decode by ear.

You can get in on such things as news-wire service transmissions, weather information and financial reports that are sent by radioteletype (RTTY), ASCII computer language or Morse code.

Some code readers only copy one or two types of signals, but the Kantronics Field Day 2 tm allows you to copy RTTY at 60, 67, 75 and 100 WPM Baud, ASCII at 110 and 300 (if sent as it is typed) WPM Baud and Morse at 3 to 80 WPM. The Field Day 2 even has an editing program to improve sloppy Morse. You get more of the message and fewer illegal character signs than with other code readers. With a Field Day 2 you also get a 24-hour clock, code speed display and TTL compatible demodulator output. The Field Day 2 is a complete unit in one package with a large, easy-to-read, 10-character display and is backed with a fullyear limited warranty. Code reading makes ham radio more fun, and now you can get started with one compact, versatile unit, at \$449.95, suggested price, the Field Day 2.

and voltage. Amplifier can be amplitude modulated 3 to 30 MHz, Cat. No. 035104. \$7.34 ea.

Specify when ordering.



SAX-1 TRANSISTOR RF AMP


A small signal amplifier to drive the MXX-1 Mixer, Single tuned input and link output. 3 to 20 MHz, Lo Kit, Cat. No. 03512. 20 to 170 MHz, Hi Kit, Cat. No. 035103.

Specify when ordering.

\$7.02 ea.



General purpose amplifier which may be used as a tuned or untuned unit in RF and audio applications. 20 Hz to 150 MHz with 6 to 30 db gain. Cat. No. 035107. \$7.34 ea. Specify when ordering.



.02% Calibration Tolerance EXPERIMENTER CRYSTALS (HC 6/U Holder) Specifications Cat. No. 031080 *3 to 20 MHz - For use in OX OSC Lo \$6.88 ea. 031081 *20 to 60 MHz - For use in OX OSC Hi \$6.88 ea. 031300 *3 to 20 MHz - For use in OF-1L OSC \$6.88 ea. 031310 *20 to 60 MHz - For use in OF-1H OSC \$6.88 ea.

*Specify when ordering

×36

Shipping and postage (inside U.S., Canada and Mexico only) will be prepaid by International Prices guoted for U.S., Canada and Mexico orders only. Orders for shipment to other countries will be guoted on request.




INTERNATIONAL CRYSTAL MFG. CO., INC. 10 North Lee / Oklahoma City, Okla. 73102

Call or visit your Authorized Kantronics Dealer for a demonstration!

Kantronics (913) 842-7745 1202 E. 23rd Street Lawrence, Kansas 66044

Universal Communications 23	3000 MHz
CONVERTER KIT. COMPLETE WITH PC BOARD, PARTS, AND 10 PAGE BROCHURE COMPLETE BOARD. ASSEMBLED AND TESTED POWER SUPPLY.	
CIGAR ANT. 33 ELEMENTS, PHYSICALLY STRONGER THAN LOOP YAGI, EQUAL IN GAIN.	COMING SOON: PREAMP, SUPER- VERTER, AND 2300 MHZ TRANS- MITTER
THE STOPSIGN BOARD WAS DEVELOPED AT OUR WITH LOW COST. THIS IS NOT A COPY (ALTHOU MAINTAIN THE ORIGINAL QUALITY. UNDERSTANDING OUR PRODUCTS MAKES SERV TERMS: COD—MO, BANK CARD, CHECK HOURS: 8:30 AM—4:30 PM C.S.T. M.—F.	UGH WE ARE COPIED) WE STRIVE TO
P.O. BOX 6302 ARLING 817-265-03	GTON, TEX. 76011




Vehicles-Aircraft-Marine

15 METER MOBILE TRANSCEIVER CW & USB NCG 15SB



THE ORP RIG WITH THE BIG RIG SOUND ACTIVE NOISE BLANKER-RF GAIN-CW SWITCH-SQUELCH-MIC GAIN-DIGITAL FREQUENCY DISPLAY-HI/LO POWER SWITCH-13.8 VDC 5A POSITIVE OR NEGATIVE GROUND, 9.5" × 8.5" × 2.5"

DEALER INQUIRY INVITED.



1275 N. GROVE ST. ANAHEIM, CALIF. 92806 (714) 630-4541



our hobby, a very important one these days. Get the idea? In short, an outstanding individual and amateur.

R_x for a Bad Day

Is it one of those dull gloomy days when even the birds are walking, and it's not a fit day to go out and put up that new sloper or inverted vee antenna you wanted to try? DX isn't coming through yet because the MUF isn't right, some jerk squirrel keeps kerchunking the repeater or plays tunes on the Touchtone" so that two meters isn't fun. Maybe the wind played havoc with your beam last night and now it looks like a limp pretzel or some modern art object, or

maybe your rig blew up in the middle of a QSO or just before that sked with a rare station in some far off land.

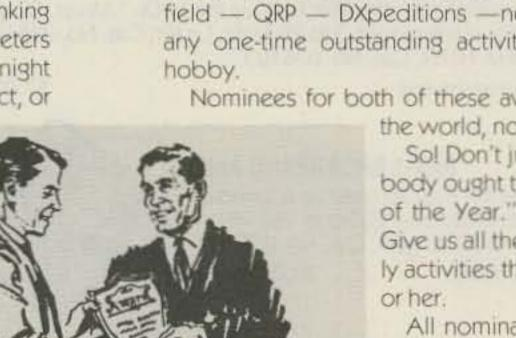
Any fool knows all these things aren't going to happen to you at once. But if it is 'one of those days' maybe you can just forget the whole mess and brighten your and someone else's day a little by taking some time to think of a fellow ham you admire and respect to nominate for Dayton's "Amateur of the Year Award" for 1981. No, it's not too early to think about it. It does take a little time and effort to nominate some one for "Amateur of the Year."

What is the stature of this individual that we seek for recognition each year at Dayton?

First, he or she will be a well-respected per-

son in the community; a leader, not only in amateur radio activity, but in civic activity as well. He will probably be licensed for at least 10 years or more for it is long term overall excellence in amateur radio that we are looking for.

His contribution to amateur radio may be in any of the hobby related areas. Possibly his greatest contribution is in the engineering field of our hobby, or his expertise may be in antenna design, some new type of modulation or an improvement to existing design, etc. Maybe he has contributed greatly to improvement of amateur regulations or possibly his contribution is the legal field of



In 1974, another award was established, the "Special Achievement Award." This award is just what it would seem to be - an award for one-time special event or specialized activity by an amateur or group of amateurs. This activity may be in the engineering field - QRP - DXpeditions - net activity - emergency work or any one-time outstanding activity related to the amateur radio

Nominees for both of these awards may be from anywhere in

the world, not just the U.S.A.

So! Don't just sit back and say, "Gee!, somebody ought to nominate that guy for "Amateur of the Year." Don't wait for George to do it. Give us all the details you can gather, especially activities that are directly attributable to him

All nominations are carefully reviewed and are saved from one year to the next for future consideration and to allow some nominees to develop to their full potential. All nominations are considered for both awards, and the awards will be presented at the 1981 HAM-**VENTION Banquet.**

So, have you nominated some one in the past? You may want to renominate him with

update on recent activities or just send in update information on his latest accomplishments.

Do it now! Besides you may win a set of free tickets to the "HAMVENTION" for your nominee and yourself.

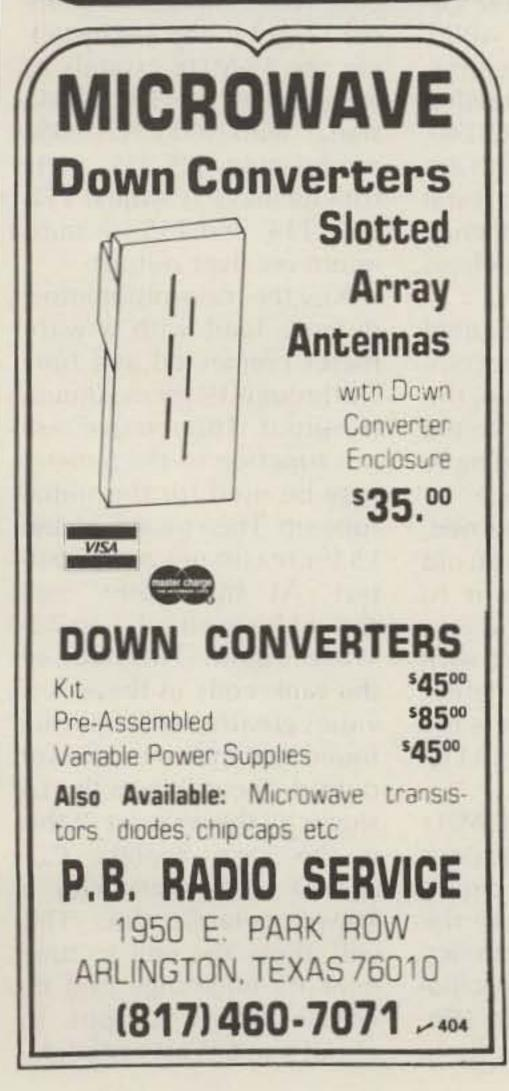
For more information or nomination blanks (not mandatory) write to the address below:

HAMVENTION	Bob
P.O. Box 44 or	AW
Dayton, Ohio 45401	129
Attention: Awards Committee	Xen

Roettele, W8UNV ards Chairman 9 Hanes Road iia, Ohio 45385

DUPLEXERS	80 CALL US FOR VOLUE WE WILL BEAT ANY CON
US PATENT 4080601	MA1012A CL Complete alarm close transformer and s Just add 8.99 ea
OUR NEW BANDPASS- REJECT DUPLEXERS WITH OUR EXCLUSIVE	.43" Common Ca These are first of manufact #5082-7760
 BpBr CIRCUIT* provides superior performance, especially at close frequency spacing. Models available for all Ham bands. Special price for Amateur Repeater Clubs CALL OR WRITE FOR DETAILS: DACOM PRODUCTS, INC. P. O. Box 7127 Waco, Texas 76710 B17/848-4435 _ 719 	T.V. DECODER DECODER CIRCUITSMC13301.89MC13501.29MC13581.79LM3801.29LM565.99LM13101.90LM18001.99LM18892.49

CALL US FOR Y	CALL TO BOO-53 VOLUME QUOTES. ALL COMPETITORS PRICE	8-50 MERCHANDISE 1	DO 00% GUARANTEED. 11 AND WE'LL PROVE IT.
Complete alarm transformer a Jus	CLOCK MOD clock module with nd spec sheets inclu- t add switches. 9 ea. 3/24	special	8038 INTERSIL FUNCTION GENERATOR 3.99ea 5/17.50
These are	n Cathode LED First quality RED displate sufactured by H.P. .79ea 10		95H90 350MHz ECL PRESCALER CHIP 7.99ea 5/35.95
T.V. DECODER DECODER CIRCUITSMC13301.89MC13501.29MC13581.79LM3801.29LM565.99LM13101.90LM18001.99LM18892.49		74LS95 1.1 74LS109 .4	RICES! 3 74LS175 1.09 5 74LS191 1.31 1 74LS195 1.39 1 74LS221 1.28 9 74LS240 1.89 9 74LS241 1.89 9 74LS244 1.79 9 74LS283 1.03 9 74LS283 1.03 9 74LS288 1.24 9 74LS367 .99 2 74LS368 .99 9 74LS373 1.85 9 74LS374 1.81
POWER TRANSISTOR SALEPOPULAR 2N3055 TO-3 CASE 115 WATT.79	4 position .99	ITCHES 7 position 1.09 8 position 1.14 IC SOCKETS 8 PIN 10/1.29 14 PIN 10/1.49 16 PIN 10/1.69 18 PIN 10/1.99 20 PIN 10/2.89 22 PIN 10/2.99 24 PIN 10/2.99 28 PIN 10/3.99 40 PIN 10/4.99	LINEAR LM30IV .34 LM567V 1.29 LM309K 1.49 LM723 .49 LM311V .64 LM741V .29 LM317T 2.29 LM747 .79 LM323K 4.95 LM1310 1.90 LM324 .59 LM1414 1.59 LM339 .99 LM1458 .69 LM377 2.29 LM1488 1.39 LM380 1.29 LM1488 1.39 LM380 1.29 LM1489 1.39 LM555V .39 LM1800 1.99 LM556 .69 LM1889 2.49 LM566 .99 LM3900 .59 LM566V 1.49 75451V .39
LED SALE RED 100/7.99 GREEN 50/6.99 YELLOW 50/6.99	TRANSISTORS 2N3904 10/1.00 2N3906 10/1.00 PN2222 10/1.00	2101 450ns 2. 2102-1 450ns . 21L02-1 450ns 1. 21L2 450ns 2. 2112 450ns 4.	A9 2708 450ns 6.25 99 2716 450ns 10.95 29 2732 450ns 29.95 99 2650 12.95 35 Z-80 9.95 75 8080A 3.95
7404 10/1.99 7 7447 5/2.49 7 7490 5/1.99 7 7493 5/1.99 7	TL 4153 3/1.99 4157 3/1.99 4161 5/3.99 4163 5/3.99 4164 5/3.99 4192 5/3.79	4116	AM SALE - 200NS 0R 29.95
JDR MICRODE 1101 South Wind San Jose, Calife 408-247-4 800-538-1	VICES, INC. chester Blvd. m. chester Blvd. Se ornia 95128 co 4852 Ca 5000 qu	ipping. \$10 inimum order. end SASE for mplete catalog. Bay Ar alif. Res. add 6% sales t	er charge VISA* vea Res. add 6%2% sales tax ax. We reserve the right to limit manufacturer. Prices subject to



Roger Grant PO Box 638 W. Yarmouth MA 02673

CB to 10 - part XXX: the Midland 13-866

The basic applications of this conversion will apply to most CB chassis using the 23-MHz series of crystals. The chief difficulty with this radio, which uses no crystal trimmers, is to figure the pF load for the crystals needed. The load of the circuit is about 58-60 pF, but since the crystals are third-overtone cut, the 25.290, 25.340, 25.390,

load to request is about 22 pF cut for third overtone operation. There are two methods of approaching this chassis, but changing the 23-MHz crystals is recommended. The formula is simple: Just add 2 MHz to the existing crystals.

The crystals required are:

25.440, 25.490, 25.540.

Changing these crystals is simpler on an initial conversion because their fundamental range is only 8 MHz, and they are far easier to work with than fundamental 16 MHz crystals. In addition, it is possible to add 24 more channels to the synthesizer circuit by use of a 4PDT switch and four more crystals. Frequencies needed are: 15.220, 15.230, 15.240, and 15.250 MHz, which are stock items at most crystal houses, and range in price from \$3.50 to \$6.00 each (so shop around). Activating the channel 24 position can be accomplished by locating the white wire coming from the selector switch and going to TR6. Using a piece of hookup wire, as diagramed, or a spare wiper from an old rotary switch, solder it to this terminal in such a way that it makes contact with the switch when the defeat cut in the switch meets the normal wiper. (Refer to Fig. 1.) Install the new 25-MHz crystals in place of the ones removed from the circuit board. Apply power to the set, and with a frequency counter check for oscillation at the collector of TR6. If the oscillator is not functioning, back out the slug on T6 until the circuit fires. With TR6 oscillating, you now can proceed with the tune-up procedure.

Connect a signal generator through a .01-uF capacitor to the base of TR17. Ground the generator to chassis ground, not the case. With the set on channel 13, (23 if you are installing the 15-MHz crystals as well), inject a 29.115-MHz signal with 1000 Hz, 30% modulation (29.255 MHz for channel 23). Adjust T12, T13, T14, and T15 for maximum receiver output. Key the transmitter into a dummy load with a wattmeter connected and tune T1 through T9 for maximum rf output. The relative output function of the S-meter may be used for this initial tune-up. Then peak C24 and L5 for maximum power output. At this point, you should have about 2- to 2.5-Watts output. The value of the tank coils in these sets varies greatly, and it may be found that maximum power output occurs when the L5 slug is all the way out. If this is the case, replace C22 (150-pF capacitor) with a 100-pF ceramic disc. This will allow the coil to tune over its mid-range and increase power output to about 5 to 6 Watts. Modula-

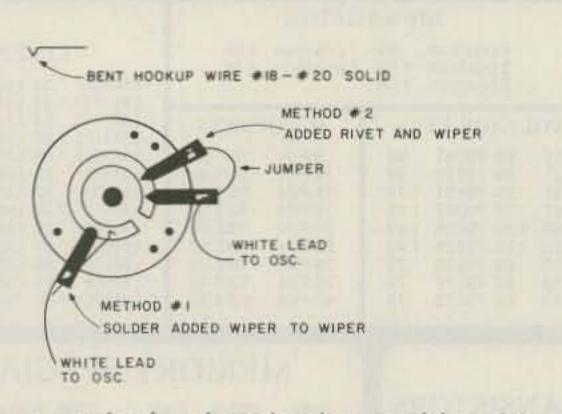


Fig. 1. Two methods of activating position 24 on the channel selector.

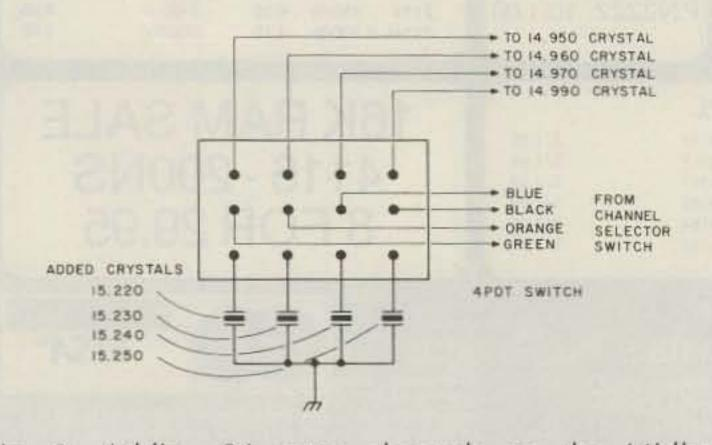


Fig. 2. Adding 24 extra channels to the Midland 13-866.

104 73 Magazine • April, 1981

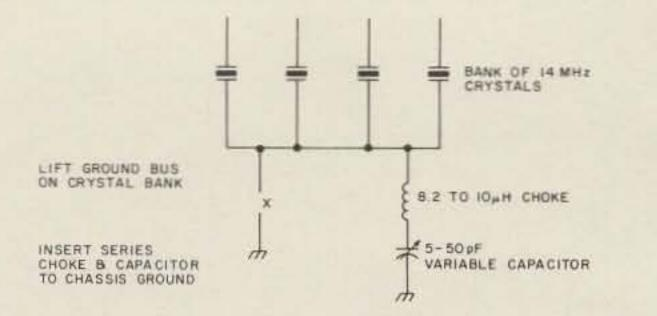


Fig. 3. VXO operation with the Midland 13-866.

tion can be increased by removing TR8 from the circuit.

Adding additional channels by using a 4PDT switch is accomplished by removing the green, orange, blue, and black leads going from the selector switch to the 14-MHz crystals on the chassis. Connect these wires as diagramed in Fig. 2. With the switch down, the 24 low channels will be obtained. With the switch in the up position, the upper range can be used.

For frequencies other than, or in addition to, the

normal 73 band plan, the basic conversion has a usable range of about 800 kHz without retuning.

VXO operation with this radio can be obtained by lifting the ground bus of the 14-MHz crystals and inserting a 10-uH choke and a 5-50-pF variable capacitor in series with the crystal bus to chassis ground, as in Fig. 3. This trick will work with any fundamental crystals up to about 16 MHz. Do not attempt to use it on crystals operating in the overtone mode because severe instability will result.

* . . .

If you want it on time, call Sentry. It's that simple. And that fast. Because Sentry offers the fastest delivery time in the industry ... from five working days to two weeks, plus 48-hour Emergency Service.*

45

40

35

Sentry delivers promptly because we know the importance of production schedules and delivery dates.

Sentry produces the highest quality, goldplated crystals available. Anywhere. Each crystal is a work of art, utilizing state-of-the-art technology and the finest raw materials.

So when you want the finest crystals on time call Sentry's TOLL FREE number 1-800-654-8850.

Sentry

SENTRY QUARTZ

CRYSTALS

TIME

Crystal Park, 2333 Chickasha, Oklahoma 73018

*Please allow extra time for precision, UHF and special frequencies. Call to verify shipping times.

⁴³ Lunar's new 2M 4-40P Linearized Amplifier makes your hand-held synthesized transceiver a GIANT!

1 to 4 WATTS IN-10 to 40 WATTS OUT.

- Can be used with any 1-5 watt radio.
- Linearized so it's compatible with SSB.
- Has pre-amp for receiver portion to increase power and clarity of incoming signals.
- Amp and pre-amp functions independently controllable.
- 2785 Kurtz Street, Suite 10, San Diego, CA 92110Telephone 714 299-9740Louis N. AnciauxTelex 181747WB6NMT

- Remote control capability.
- Regulated voltage output as required by the FT 207R and TR2400 to conserve battery pack.
- Turns your 1-4 watt transceiver into a higher powered base or mobile station.
- Made with the quality and care that has made Lunar the leader in linearized amps.



The Nicad Conditioner -help your nicads lose their memories

Mitchel Katz W2KPE 147-11 76th Avenue Flushing NY 11367

uite a few nicad battery-charger circuits have appeared in print lately. However, as none of the circuits would fill my requirements, considerable research and planning was done before starting on this project. Most of the chargers described in articles were for the preferred constant-current method. Others used the constantpotential system. Still others used a combination of both. Each of the articles

detailed the advantages of its method, but neglected to mention the disadvantages. Let us look briefly into each of the systems mentioned.

Constant-current charg-

build up. As the battery heats up, the cell voltages will decrease somewhat, leading to even more overcharge current and greater heat buildup. This is called thermal runaway, which ing is usually done at the will eventually destroy the cells. Because of this problem, constant-potential charging is generally not recommended. The voltage cannot be set low enough to prevent thermal runaway and still fully charge the cells. Combinations of constant-current and constantpotential systems have also been described. These systems charge the battery at perhaps the .3C or an even higher rate. A voltage sensor is provided so that when the battery reaches some predetermined level, the constant-potential method will take over. The voltage here can be set to hold additional charging current to a suitable value. One drawback to this system, however, is that cell voltages can vary with repetitive charges. It can also vary with ambient temperature. Then, of course, suppose the battery develops a shorted

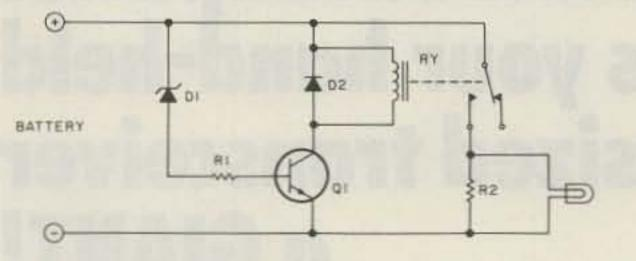


Fig. 1. Conditioner circuit.

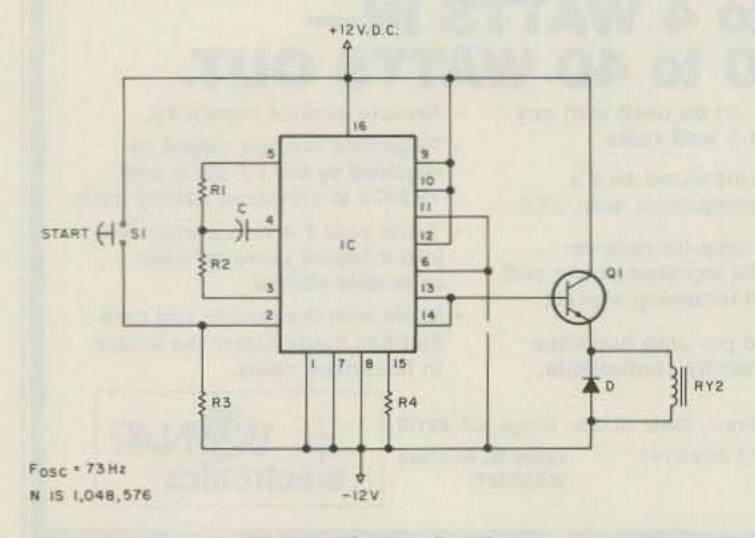


Fig. 2. Timer circuit.

10-hour or .1C rate (C is the rated capacity of the battery). This is fine, except that it takes from 14 to 16 hours for a full charge - an awful long time to be without your HT! Some of the newer chargers use constant-current charging at the .3C rate so that full charge can be obtained in as little as four hours. Remember that we must replace between 130% to 150% of the battery capacity due to inefficiencies in charging. This is a step in the right direction, but we must be careful about overheating as this can ruin the cells.

Constant-potential charging is definitely not recommended. With this method, the charge would start out at quite a high level, resulting in some heat being generated within the cells. As we approach the overcharge condition, additional heat will start to

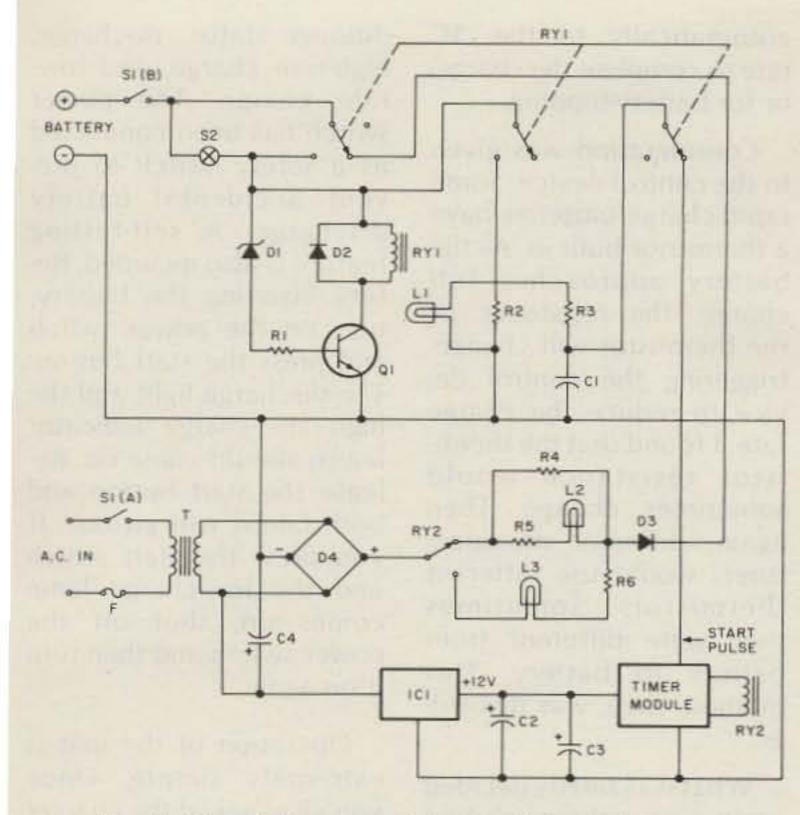


Fig. 3. Circuit for complete conditioner/charger.

cell. All of these problems mentioned will prevent the battery from reaching the sensor cutoff, so that highrate charging can continue, eventually damaging the battery.

At this point, let me

tioning here is the memory effect of nicads, but since we are all probably aware of this condition by now, no discussion should be necessary.

Evolution of the

Parts List for Fig. 1

- D1-Zener diode (1 V per cells in battery)
- D2-Silicon diode
- R1-1000 Ohms, 1/2 Watt
- R2-75 Ohms, 10 Watts
- RY-Coil rated at less than battery voltage
- Q1-Motorola HEP S0038

Lamp is type 387 in suitable holder.

Parts List for Fig. 2

IC-HEP C4058P programmable timer

- Q1—HEP S0038 transistor
- D-Silicon diode

RY-12-volt relay with dc coil resistance greater than 250 Ohms

- R1-2700 Ohms, 1/4 W
- R2-6200 Ohms, 1/4 W
- R3-1 megohm, 1/4 W
- R4-10k, 1/4 W

S1-Momentary contact push-button switch C-2.2 uF, 35 V

Parts List for Fig. 3

T-Stancor P 6469, 25.2 V@1 A F-1-A fuse D1-Zener diode (1 V per cells in battery) D2, 3-Silicon diodes D4-1-A bridge rectifier R1-1000 Ohms, 1/2 W R2-75 Ohms, 10 W R3-1000 Ohms, 1/2 W R4-250 Ohms, 10 W R5-430 Ohms, 1/2 W R6-620 Ohms, 1/2 W RY1-4PDT 12-volt coil (Allied Control TF 154C-C) (P and B KHU 17D11) RY2—SPST 12-volt coil (greater than 250 Ohms) S1-DPST toggle switch

S2-Momentary contact push-button-type switch

digress. Some experimenters and suppliers of chargers believe that the charge should be terminated after replacing 130% to 150% of the battery capacity. This is to prevent losing electrolyte within the cells. Others prefer the battery to remain on a trickle charge which may be as low as .01C of the battery capacity. General Electric Company's Nickel Cadmium Battery Handbook recommends that nicad batteries be charged at a fairly high rate, but that at completion of the normal charging period they be kept on a .1C-rate topping charge. As all cells in the battery may not have identical characteristics, the topping charge will permit the weaker cells to get a full charge without harming the other cells. G.E. goes on to say that most nicads may be left on the .1C charge rate for extended periods of time without harm.

Another item worth men-

Conditioner/Charger

Very few chargers described in magazine articles or that are available from the HT manufacturers take into consideration the state of charge remaining in the nicad battery. If the battery is not depleted when put into the charger, this can lead toward developing the memory effect just mentioned. To prevent this from happening, the conditioner shown in Fig. 1 was developed. This can be built as a stand-alone unit or may be incorporated into a complete charger system. Before the battery is placed on charge, it is put into the conditioner. It will immediately go into discharge at the 1C rate. When the battery voltage drops to the 1-volt-per-cell cutoff point, the relay will drop out, thereby terminating any further discharge. This procedure will not harm the battery and it will erase any memory effects.

L1, 2, 3-Type 387 lamps in appropriate holders C1-10 uF, 25 V C2-4.7 uF, 35 V C3-.47 uF, 35 V C4-50 uF, 50 V Q1, 2-Motorola HEP S0038 IC1-7812 regulator

Another advantage gained by this conditioning is more operating time per charge. In Fig. 1, the relay used should operate on a low current and have a coil rating somewhat lower than the battery voltage. Resistor R is chosen so that the total current drain on the battery, including the pilot light and relay, should total the Ampere-hour rating of your battery.

To describe the operation of the conditioner: When a battery which is not fully discharged and has greater than 1 volt per cell is connected, current will flow through the zener diode. This will place a positive bias on the base of the transistor, causing it to con-

duct. The relay is pulled in and the discharge cycle starts. When the battery voltage drops to the 1-voltper-cell level, the zener diode stops conducting, cutting off the transistor. This causes the relay to drop out, terminating any further discharge.

The next consideration in the design of the charger was the method to be used. I wanted a constant current to charge at a fairly high rate. As it is necessary to replace about 130% of the battery capacity for a full charge, I decided to charge at the .5C rate for approximately two hours to replace 100% of the capacity. At the end of this time the charger should switch

HI-G BALUN

- For dipoles, yagis, inverted vees & doublets
- · Replaces center insulator
- · Puts power in antenna
- Broadbanded 3-40 MHz
- Small, lightweight and weatherproof
- 1:1 impedance ratio
- For full legal power and more
- Helps eliminate TVI
- With SO-239 connector

HI-Q ANTENNA CENTER INSULATOR

\$10.95

Small, rugged, lightweight, weatherproof Replaces center insulator Handles full legal power

HI-Q

Balun

\$5.95 With SO-239 connector

HI-Q ANTENNA END INSULATORS

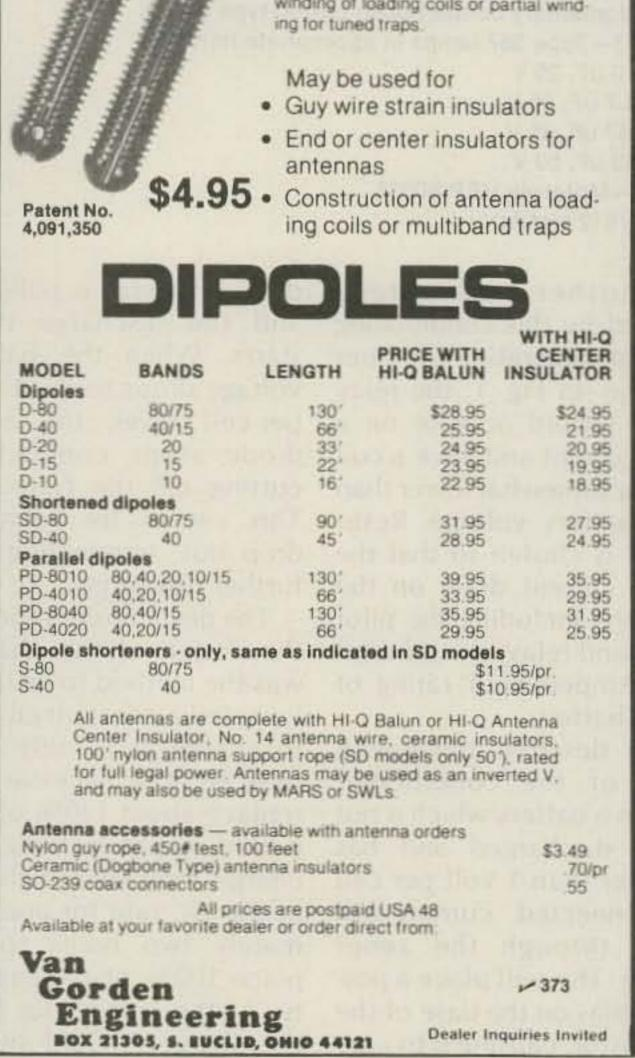
Rugged, lightweight, injection molded of top quality material, with high dielectric qualities, and excellent weatherability. End insulators are constructed in a spiral unending fashion to permit winding of loading coils or partial winding for tuned traps. automatically to the 1C rate to complete the charge, or for battery-topping.

Consideration was given to the control device. Some rapid-charge batteries have a thermistor built in. As the battery approaches full charge, the resistance of the thermistor will change, triggering the control device to reduce the charge rate. I found that the thermistor resistance would sometimes change. Then again, different manufacturers would use different thermistors. Sometimes they were different from battery to battery. This method, then, was discarded.

What was finally decided upon was a timer method of control. The Motorola 4058 Programmable Timer proved ideal, as it can be set for any time period desired. The circuit of the timer is shown in Fig. 2. Once the timer is triggered, the countdown begins. At the end of two hours, my timer operates, pulling in the relay for a low charge rate. This system has proven itself most reliable, with none of the defects listed for other charge-control methods. A copy of the 4058 application bulletin may be obtained by writing to Motorola, or I will send you a copy upon request and an SASE. Fig. 3 shows the circuit of the complete conditioner/charger. Although the parts listed apply for use with my Motorola HT 220 Slimline using a 225-mAh rapid-charge battery, the same circuit can be applied to any other battery. Only a few resistors may have to be changed to vary the charging rates. The length of the high-rate charge time can be changed very easily by changing two or three jumper wires.

ditioner status, discharge, high-rate charge, and lowrate charge. The power switch has been connected as a safety switch to prevent accidental battery discharge. A self-testing feature is also included. Before inserting the battery, turn on the power switch and press the start button. The discharge light and the high-rate charge indicator lamps should come on. Release the start button and both lamps will go out. If you press the start switch and the low-charge lamp comes on, shut off the power switch and then turn it on again.

Operation of the unit is extremely simple. Once you've checked the charger as described, connect it to the battery. The high-rate lamp should come on. Press the start button and the discharge lamp should come on. When the battery is down to 1 volt per cell, the high-rate charge lamp should come on again. This will now indicate that the battery is receiving its charge.



Several refinements were added, such as pilot lights to indicate the charger/conAs soon as the battery goes into the charge mode, a pulse is sent to the timer to initiate the countdown. At the end of the scheduled period, the timer will pull in relay 2, shifting the charge to the low rate. High-rate charging was purposely limited to 100% return rather than 130% to prevent overheating of the cells.

This charger has now been in use for over a year, and it performs flawlessly. A fully automatic system at last!

References

1. Nickel Cadmium Battery Handbook GET 3148A, General Electric Co., Battery Business Dept., PO Box 861, Gainesville FL 32602

2. Motorola Semiconductor Products, Inc., HEP/MRO Operations, PO Box 20902, Phoenix AZ 85036. (Application bulletin HEP HN 102.)

HOBBY-KITS®	EXPERIMENT — LEARN ELECTRONICS BUILD AND DESIGN YOUR OWN AM, FM. CW. OR SSB RECEIVERS.	TRANSMITTERS AND ETC. WITH OUR MINI-LINEAR CIRCUIT KITS	Contraction of the local distance of the loc		AFP-1 AUDIO PREAMPLIFIER \$3.95 Dual Audio Preamp – For Mike Etc.	5	DET-1 AM DETECTOR \$3.95 Am Envelope Detector With AGC Output	DET-2 FM DETECTOR \$7.95 LM 3065 FM Detector (455 KHZ or 4-11 MHZ)	DET-3 SSB DETECTOR \$9.95 LM 1496 SSB Detector (Needs OSC-1 or OSC-4)	IFA-1 IF AMPLIFIER \$6.95 CA 3028 30 DB Gain, Optional AGC (455 KHZ or 9-11 MHZ)	FLS-9 SSB FILTER\$49.95 9 MHZ/2-1 KHZ BW with USB XAL for OSC-1	IFA-2 IF AMPLIFIER \$6.95 CA 3028 30 DB Gain 1-100 MHZ Optional AGC	MBA-1 FREQUENCY MULTIPLYER \$5.95 Tuned Output Buffer-MultAmplifier To 250 MHZ	OSC-1 CRYSTAL OSCILLATOR \$3.95 Fundamental 100 KHZ - 20 MHZ Not Tuned (Less XAL)	OSC-2 CRÝSTAL OSCILLATOR \$4.95 Over Tone 18-200 MHZ Tuned Output (Less XAL)	OSC-3 VARIABLE FREQ OSC \$5.95 Varactor Tuned 455KHZ + 10% Tuning	OSC-4 VARIABLE FRFY OSC \$5.95 Varactor Tuned 4-11 MHZ Center Freq ± 10% Tuning	PSV-1 POWER SUPPLY \$7.95 LM 723 With Pass Transistor, 3 amps max - ADJ 4-18 Volts	PLL-2 TONE DETECTOR \$5.95 LM 567 PLL Tone Detector (Two For Touch Tone)	RF/MIX-1 RF-AMP/MIXER \$7.95 CA 3028 Tuned RF AMP/Mixer 1-100 MHZ (Optional AGC)	RF/MIX-2 RF-AMP/MIXER \$7.95 3N204 Tuned RF AM/Mixer 1-250 MHZ (optional AGC)	MANY OTHER MODULES AVAILABLE SEND \$2.00 FOR FULL CATALOG WITH CIRCUIT	DIAGRAMS AND TYPICAL RECEIVER AND TRANSMITTER HOOK-UPS	COMPLETE SET OF MODULES TO BUILD A 1-WATT SSB/CW MONO-BAND TRANSCEIVER LESS CASE, CONTROLS, PWR SUPPLY (12 VDC), SPK AND MIKE \$149.95		ELECTRONICS SPECIALTIES CO. 7828 NE 2nd AVENUE • MIAMI, FLORIDA 33138 PHONE 305-759-2318	TERMS: CASH WITH ORDER OR 25% FOR C.O.D.
-------------	--	--	--	--	--	---	--	---	--	---	--	--	---	--	---	--	--	---	---	---	--	---	---	---	--	--	--

For your TRS-80[®] send & receive CW / RTTY

Morse practice-random 5 letter words

Auto numbering contest keyer

Autotransmitter control PTT

Interactive graphics custom PIX

FEATURES

 Auto Send & Receive RTTY & CW
 Connects to TRS-80 User Port & Key / head phone jacks
 10 message memories 255 char. ea.
 Uses builtin PLL or

Includes hardware, cassette & manual
 Morse tutorial-10 lessons-corrects mistakes

simplest, fastest way to learn the code

MACROTRONICS, inc. (R) 1125 N. Golden State Blvd. / Suite G Turlock, CA 95380 (S) (209) 667-2888 / 634-8888

We are experiencing telephone difficulties, please keep trying.


(S) 34-8888 S, please keep trying. CA residents add 6 % tax M80 Software, PC Board, Manual \$149
 CM80 As above in Cabinet \$279

TM8O As above plus demodulator & AFSK \$499

M800 Adds advanced RTTY to M80 / CM80 / TM80 \$99
 M8000 adds disk based RTTY including Mailbox \$150



TRS-80 is a recognized trademark of Tandy Corporation.



Monitor encoded voice transmissions with ease! Defeat tone masking; remove mobile telephone and pilot tones. Even when normal signals are being received, use the tunable notch filter to remove unwanted whines, whistles and heterodyne interference on scanners and shortwave receivers as well!

The Grove Enterprises CODE BREAKER is the most advanced speech inversion decoder available on the market today. It includes not only a self-contained speaker, but an adjustable notch filter as well. While most agencies use simple speech inversion to provide voice privacy, many are adding a masking tone to thwart reception by listeners using inferior competitive descramblers. The CODE BREAKER defeats that tone, restoring normal speech.

Operates from 12 VDC or use with our PWR-1 AC adaptor. Approx. 5¼" W x 1¾" H x 6½" D, 1 pound. DSC-1, CODE BREAKER: \$59.95 plus \$1.75 shipping and handling.

ORDER TOLL FREE! 1-800-438-8155 North Carolina CUSTOMERS call collect: 704-837-2216

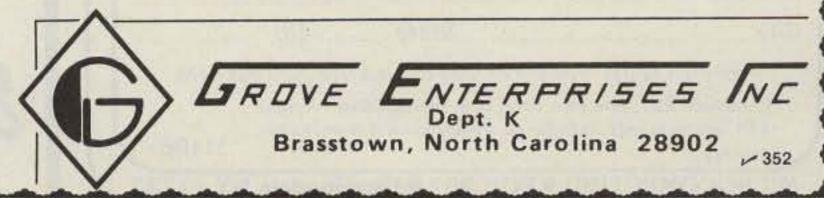
ONLY 21 INCHES TALL 11 SCAMP® VHF/UHF ACTIVE ANTENNA

The SCAMP is an exciting new breakthrough in antenna design, an electronic marvel that amplifies signals 16 dB above those heard on conventional built-in whips. Your low band, high band and UHF reception will improve dramatically when you replace your scanner whip with this miniature powerhouse.

SCAMP is designed to provide high-performance omnidirectional reception throughout the 30-512 MHz range. When other triband antennas stop working, SCAMP keeps on going! 225-400 MHz military aircraft band, 88-108 MHz FM broadcast, channels 2-13 TV, 50/144/220/432 MHz amateur, even the little-known 72-76 MHz low-power band!

Requires 12 VDC @ 10 ma. (may be powered from mobile connector on your scanner). 2" W x 13/4" H x 21/4" D; shipping weight 1 pound.

ANT-4, SCAMP - VHF/UHF ACTIVE ANTENNA; \$49.95 plus \$2 shipping and handling.





0		Gir		
	MIC		MPUTING	5"
///	Π	N	R	T
to learn and keep There's nothing to magazine and you and see for yours	COMPUTI up with the o be afraid u'll learn. T self.	NG magazin he rapidly d d of, you jus Try a subscr	e , and enj eveloping wo it have to rea iption to Kilo	joy it. This is the best way rld of microcomputers. d an interesting baud MICRCOMPUTING
Kilobaud MICROC to learn and keep There's nothing to magazine and you and see for yours	COMPUTI up with the obe afraid u'll learn. T self. tion	NG magazin he rapidly d d of, you jus	e , and enj eveloping wo it have to rea iption to Kilo	joy it. This is the best way rld of microcomputers. d an interesting baud MICRCOMPUTING
Kilobaud MICROC to learn and keep There's nothing to magazine and you and see for yours I New subscrip I Payment encl	COMPUTIN o be afraid a'll learn. T elf. tion losed \$	NG magazin he rapidly d d of, you jus Try a subscr	e and enj eveloping wo it have to rea iption to Kilo wal	joy it. This is the best way rld of microcomputers. d an interesting baud MICRCOMPUTING 12 issues for \$25.00 24 issues for \$38.00
Kilobaud MICROC to learn and keep There's nothing to magazine and you and see for yours New subscrip Payment encl	COMPUTIN o be afraid a'll learn. T elf. tion losed \$	NG magazin he rapidly d d of, you jus Try a subscr	e and enj eveloping wo it have to rea iption to Kilo wal Bill me	joy it. This is the best way rld of microcomputers. d an interesting baud MICRCOMPUTING 12 issues for \$25.00 24 issues for \$38.00
Kilobaud MICROO to learn and keep There's nothing to magazine and you and see for yours New subscrip Payment encl VISA	COMPUTIN o be afraid u'll learn. T telf. tion losed \$ MC	NG magazin he rapidly d d of, you jus Try a subscr	e and enj eveloping wo it have to rea iption to Kilo wal Bill me	joy it. This is the best way rld of microcomputers. d an interesting baud MICRCOMPUTING 12 issues for \$25.00 24 issues for \$38.00 36 issues for \$53.00 nterbank #
Kilobaud MICROO to learn and keep There's nothing to magazine and you and see for yours New subscrip Payment encl VISA	COMPUTIN o be afraid u'll learn. T telf. tion losed \$ MC	NG magazin he rapidly d d of, you jus Try a subscr	e and enj eveloping wo it have to rea iption to Kilo wal Bill me	joy it. This is the best way rld of microcomputers. d an interesting baud MICRCOMPUTING 12 issues for \$25.00 24 issues for \$38.00 36 issues for \$53.00
Kilobaud MICROO to learn and keep There's nothing to magazine and you and see for yours New subscrip Payment encl VISA Card # Signature	COMPUTIN o be afraid u'll learn. T telf. tion losed \$ MC	NG magazin he rapidly d d of, you jus Try a subscr	e and enj eveloping wo it have to rea iption to Kilo wal Bill me	joy it. This is the best way rld of microcomputers. d an interesting baud MICRCOMPUTING 12 issues for \$25.00 24 issues for \$38.00 36 issues for \$53.00 nterbank #

TRS 80* TRS 80* ARISE! Arise and subscribe to 80 MICROCOMPUTING, the newest and fastest growing microcomputer magazine. This is full of news about programs, accessories and theory on the world's largest selling computer, the TRS-80*. Definitely beginner level and includes lots of program listings. Find out what all the fuss is about. New subscription Renewal 12 issues for \$18 Payment enclosed \$____ 24 issues for \$30 VISA MC AE Bill me 36 issues for \$45 Card # Interbank # Exp. date_ Signature Name Address City State Zip Please allow 6 to 8 weeks for delivery Canadian: 1 yr. only/\$20 in U.S. Funds nicrocomputing Foreign: 1 yr. only/\$28 in U.S. Funds • P.O.B. 981 • Farmingdale N.Y. 11737 *TRS-80 is a trademark of Tandy Corporation. 314B6



This is the best portable antenna we've seen anywhere, and check the low price!

Fast and easy adjustment for any portion of 10-15-20-40 meter bands. Made from two 50 ft. steel tape measures coated with mylar, it can be used indoors or outdoors as a dipole, inverted V, or sloper antenna. Perfect for traveling, camping, or anywhere!

Chart included showing exact tape measurement for each band. Tapes crank into compact, high impact, housing for convenient and lightweight storage.

Not a kit, ready for use with end insulators & center fitting for 52 ohm feedline with PL 259. Money-back guarantee.

Send SPENCER PRODUCTS money order for \$34.95 & 18 Reynolds Avenue \$2.50 postage, & handling to: Cortland, NY 13045



DON & MIKE S	
ST. PAT'S "NO BLARN	EY''
SPECIALS	
OFECIALO	
Cubic - Swan 103\$	1195.00
Astro 150A	
Mirage B23 1 watt-30 watt	
amp	89.95
DSI 5600A w/Ant/Ac	185.00
Robot 800	749.00
Cushcraft A3 Tribander	169.00
AEA Morsematic	169.00
Bird 43, Slugs	Call
CDE Ham-4 Rotor	199.00
Ham-X	269.00
BT-1 HF/VHF Rotator	79.95
FDK Palm 2 Handie with	
BP/AC	
Cetron, GE 572B	38.00
Kenwood Service Manuals	
Stock 1	
Telrex TB5EM	
Telrex Monobanders	Call
Santec HT-1200	220.00
Synthesized	339.00
Order Your	

DOM & MULTIC

KWM380 Now! Old Pricing & Free Goods!

Rockwell Accessories in Stock

Adel Nibbling Tool	8.95
Janel QSA5	41.95
Rohn Tower 20% off	
25G, 45G Sections	
Belden 9405 Heavy Duty	
D 1 0 11 0440 0440	00-141



BEAT YOUR BATTERIES!

12-30v D.C. source: Auto, Truck, RV, Light Aircraft (12 or 28v system), Home D.C. Power Supply!!! STEWART's New"BATTERY-BEATER"provides the proper REGULATED voltage for your rig and plenty of current for CONTINUOUS FULL POWER TRANSMIT! All day travel, all evening Simplex Net with NO QRT TO RE-CHARGE! TRANSMIT EVEN WITH DEAD NiCads!!!!

*NOT a battery charger but a FULL POWER SOURCE with Fused Circuit to protect your rig!

 RUGGED ALUMINUM CASE (except ICOM unit is built into IC-BP4 case for slide on/slide off power supply change!)

•YOUR NiCads REMAIN IN PLACE (except ICOM). Simply unplug for INSTANT PORTABILITY!

•DESIGNED by an engineer from NASA's Jet Propulsion Laboratory with components rated 50% beyond requirements!

PRE-WIRED JACK for your radio (except ICOM) and detailed installation instructions supplied!
5 FT. Power Cord (4 FT. on ICOM). VELCRO pads supplied to mount anywhere! <u>1 FULL YEAR WARRANTY</u>!!
NO INTERFERENCE with PL's! LONGER LIFE FOR NiCads!
NOW AVAILABLE for TEMPO S-1,2,5; KENWOOD TR-2400; YAESU FT-207R; ICOM IC-2A/T; WILSON MK II, MK IV; SANTEC HT-1200! (MEMORY RIGS RETAIN MEMORY!!)
PRICE: ALL MODELS- \$30.00 Post Paid. Ca. Res. add \$1.80 Tax. C.O.D.'s- You pay Postage and COD fees.
PHONE: 1-213-357-7875 Collect for C.O.D.
STEWART QUADS F.O. Box 2335 IRWINDALE, CA. 91706

ALL NEW FACTORY FRESH! .025 \$.032 IS RECCOMENDED FOR ENCLOSURES SIZE | .020 .025 .032 .040".050" -THICK 12"X 48" 8.65 9.25 10.00 12.75 14.75 PRICE 24"X48" 13.30 14.50 16.00 20.95 24.86 SHEET *NOTE: .040 & .050 MAT'L SUBJECT TO A CRATING CHARGE OF \$4.00/12" \$ \$9.00/24". USE ONE CHG. FOR LARGEST SIZE ORDERED. ALUM. IS SHIPPED UPS-FREIGHT COLLECT. SOR CREDIT PO BOX 757 CAROS OR SALES OUTSIDE 3050 NE 55TH AVE. SILVER SPRINGS, FL. 32688 USA -336 MICROCOMPUTER CHIPS 4116 CHIPS: 16K-200 NANOSECONDS **GUARANTEED PRIME** IN STOCK FOR IMMEDIATE DELIVERY 1 SET OF EIGHT . . . \$32.95 10 SETS OF EIGHT . . . \$29.95 EACH FOR TRS-80, APPLE, MOST OTHER MICROCOMPUTERS. call or write immediately V 405 NO C.O.D.s SALE NEW 101A Centronics \$895 GENERAL PERIPHERALS **41 GRASSY PLAINS STREET** BETHEL, CT 06801 (203)743-5583

Rotor Cable 2#16, 6#18 ... 38¢/ft Belden 8214 RG-8 Foam ... 32¢/ft Belden 9258 RG-8 Mini-coax. 19¢/ft Alliance HD73 Rotor 109.95 Amphenol Silverplate PL259..... 1.00 ICOM 255A 2M Synthesized 339.00

w/touch-tone mike (limited qty.) ICOM 260A 2M SSB/FM/CW 449.00

Late Specials:

Kenwood TS-520SE, TS-130S . Call ICOM IC2AT/TTP/NICAD . . 249.00 Bearcat 220—\$299.00 300—399.00 Lunar 2M4-40P 109.00

> Call for TS830S, TS130S plus accessories

MASTER CHARGE • VISA

All prices fob Houston except where indicated. Prices subject to change without notice, all items guaranteed. Some items subject prior sale. Send letterhead for Dealer price list. Texas residents add 6% tax. Please add postage estimate \$1.00 minimum.



1508 McKinney Houston, Texas 77010 713/658-0268 ~45

-403

73 Magazine • April, 1981 111

Reader Service—see page 82

TESTED EQUIPMENT

RECONDITIONED AND LAB CALIBRATED

HP-608C SIG GEN 10 MHZ THRU 480 MHZ AM/CW OR PULSE	
MODULATION, CALIBRATED ATTENTUATOR, EXCELLENT LAB GENERATOR	\$375.00
HP-612A SIG GEN 450 MHZ THRU 1230 MHZ AM/PULSE MODULATION, CALIBRATED ATTENUATOR	475.00
HP-614 SIG GEN 900 TO 2100 MHZ AM/PULSE MODULATION, CALIBRATED OUTPUT	345.00
TS-403/URM-61 SIG GEN MILITARY EQUIVALENT OF HP-	343.00
616A, 1.8 GHZ TO 4 GHZ, CALIBRATED OUTPUT	300.00
TS-62 I/URM-52 SIG GEN MILITARY EQUIVALENT OF HP618, RANGE 3.8 TO 7 GHZ, CALIBRATED OUTPUT	345.00
AN/URM-25 MILITARY SIG GEN, 10 KHZ THRU 50 MHZ, AM/CW MODULATION 400 & 1 KHZ, CALIBRATED OUTPUT PRECISION 50 OHM STOP ATTENUATOR SMALL COMPACT SIZE 103/4 × 111/4 × 14	
AN/URM-26 SIG GEN MILITARY, 4 MHZ THRU 405 MHZ. AM/CW, CALIBRATED ATTENUATOR, 400/1000 HZ MODULATION SAME AS URM-25, USE SIDE BY SIDE FOR	285.00
EXTENDED RANGE	285.00
AN/UPM-98 RADAR TEST SET, USED FOR TESTING AND ALIGNMENT OF SIF, IFF, DME, AND TRANSPONDER SYSTEMS, CONTAINS OSCILLOSCOPE, SIGNAL GENERATOR, CODER, CRYSTAL MARKERS, TRIGGER AND SUPPRESSOR PULSE, ALSO MEASURES RF POWER,	Sityn
TRANSMITTER FREQ. AND PULSE TRAINS, RANGE 925 MHZ	
TO 1225 MHZ OS-121/USM-140 OSCILLOSCOPE, WITH MX-3078/USM	595.00
HORIZ CHANNEL PLUG-IN AND MX-2930 DUAL TRACE PLUG-IN, 5" CRT INTERNAL SWEEP, 24 CALIBRATED RANGES WITH SWEEP EXPANSION, TRIGGER MODES, CALIBRATOR, DC-22 MHZ, HOUSED IN VENTED AIR COOLED CABINET. SIZE 22"L × 14"H × 19"W. A	
BEAUTIFUL MILITARY O'SCOPE	295.00
SG-13/U VOR/ILS MILITARY SIG GEN 108-135. 9 MHZ AND 329.9 TO 335 MHZ OUTPUT SIGNALS INCLUSE FOR, LOC, GLIDESLOPE AND 100 CPS, SAME AS COLLINS 479T-2, OPERATES FROM 28VDC AT 31/2 AMPS, PORTABLE OR BENCH POWER SOURCE. IDEAL FOR AIRCRAFT RADIO	
REPAIR	265.00
TEKTRONIX PLUG-INS TYPE A, B, D, H, K, L, R (EACH) TEKTRONIX 3576 DUAL TRACE SAMPLING DC-875 MHZ	65.00
PLUG-IN	145.00

125.00

HAM HELP

We are happy to provide Ham Help listings free, on a spaceavailable basis. We are not happy when we have to take time away from other duties to decipher cryptic notes scrawled illegibly on dog-eared post cards and odd-sized scraps of paper. Please type or print (neatly!), double spaced, your request on an 81/2" × 11" sheet of paper and use upper- and lowercase letters where appropriate. Also, please make a "1" look like a "1," not an "I," which could be an "el" or an "eye," and so on. Hard as it may be to believe, we are not familiar with every piece of equipment manufactured on Earth for the last 50 years! Thanks for your cooperation.

I am looking for instruction books or diagrams for Navy receivers R-516/URR-27 (VHF) and CNA-46188A/RBH-3, and for GE mobile (accent) 450-MHz model EG48ST8. Can anyone tell me how to extend the receiver frequency range of the KDK-2015A Will pay copying and mailing costs or will purchase manuals outright. Thank you.

Jeff Giesar KA7HHQ 19309 Winesap Road Bothell WA 98011

I need a schematic and instruction manual for a Hallicrafters SR-46 6-meter transceiver. I will pay for these items (or for copies) or I can reproduce these documents and return originals. Thank you.

Theodore J. Cohen N4XX 8603 Conover Place Alexandria VA 22308

I'm looking for an instruction manual and schematic for a Heathkit® IB-2 impedance bridge. I would like to copy and return but will pay copying costs. Thanks.

Gene Smarte WB6TOV Nubanusit Road Hancock NH 03449

I have an old military transmitter (World War II era), model BC-

TEKTRONIX CA DUAL TRACE PLUG-IN 95.00 TEKTRONIX IL30 SPECTRUM ANALYZER PLUG-IN. 925 650.00 MAT THRU IOS GAZ USED FOR RADARA, MICROWARE, 545.00 SATELLITE TV, AND TRANSPONDER ANALYSIS, USING 500 587.65 SERIES TEKTRONIX O'SCOPES 650.00 MATONIX CA DUAL TRACE PLUG-IN OF IOHIZ RAMA MAYARE, 225.00 H7302A WAVE ANALYZER, HIGH SELECTIVITY AND 580.00 SENISTIVITY WITH FREQ RESOLUTION OF IOHIZ RATOR 5 KHZ TO 75.00 GR 1001-A A STANDARD SIGNAL GENERATOR 5 KHZ TO 50.700 GR 1001-A A STANDARD SIGNAL GENERATOR 5 KHZ TO 50.700 MITER 10° TRACK MOUNT 175.00 GR 1001-A A STANDARD SIGNAL GENERATOR 5 KHZ TO 20 57.00 GR 1001-A A STANDARD SIGNAL GENERATOR 5 KHZ TO 20 57.00 GR 1001-A A STANDARD SIGNAL GENERATOR 10.100 575.00 GR 1001 CA CHARANGUES ANALYZER MEASURES 7.00 MATER NULL OUITAUTS 0.110 200 MV IN TO 50 0HMS 15.000 MATEMA MODEL 100 EURCTRICAL NOISE PEAKS, SHZ TO 20 15.000 MATEMA MODEL 100 FUNCTION GENERATOR 125.000 MATEMA MODEL 100 EURCTRICAL NOISE PEAKS 125.000 HATANGE AND LEAKAGE CURRENT OUT OF CIRCUIT 45.000 MATEMA MODEL 100 EURCTRICAL SE		TERTRONUS THE OTTEUCHN	123.00	
MHZ THRU 10.5 GHZ USED FOR RADAR, MICROWAVE, SATELLITE TV, AND TRANSPONDER ANALYSIS, USING 500 SERIEST ENTRONIX O'SCOPES 650.00 HP302A WAVE ANALYZER, HIGH SELECTIVITY AND 325.00 SENSTIVITY WITH FREQ RESOLUTION OF 10HZ RANGE 20 325.00 HP302A CD DISTORTION ANALYZER 20 HZ TO 20 KHZ, VU 175.00 GR. 1001-A A STANDARD SIGNAL GENERATOR 5 KHZ TO 50 MHZ OM HZ, DUIL OUTPUTS 0.1 TO 200 MV IN TO 50 OHONS 107.00 GR. 1051 MPACT-NOISE ANALYZER MEASURES 375.00 ACCUSTICAL AND ELECTRICAL NOISE PEAKS, 5 HZ TO 20 15.00 MHZ MITER NOLL OUTPUTS 0.1 TO 200 MV IN TO 50 OHONS 157.00 GR. 1556 IMPACT-NOISE ANALYZER MEASURES 162.00 155.00 MATE THRU NOEL 2028 MICROVOLTMENE 155.00 151.00 MHZ MODEL 130 FUNCTION GENERATOR 125.00 MITEL MODEL 2028 MICROVOLTMETER 150.00 100.00 VITS NOR OUT OF CIRCUIT IT MEASURES BETA 1-300 IN 4 150.00 100.00 MITEL MODEL 130 FUNCTION GENERATOR 125.00 100.00 VITS 150.00 MITEL MODEL 2028 MICROVOLTMETER 125.00 100.00 100.00 100.00 100.00 MITEL MODEL AND PLUCIN FOR 5245/46 FREQ 10		TEKTRONIX CA DUAL TRACE PLUG-IN	95.00	EL
SATELLITE TV, AND TRANSPONDER ANALYSIS, LISING 500 SERIES TEKTRONIK O'SCOPES 650.00 H7302A WAVE ANALYZER, HIGH SELECTIVITY AND SERIES TEKTRONIK O'SCOPES 20 H7 TO 50 KHZ 2250.01 H7302CR DISTORTION ANALYZER, 20 H2 TO 20 KHZ, VU METER 10° RACK MOUNT 175.00 GR-1001-A A STANDARD SIGNAL GENERATOR 5 KHZ TO 50 MH2. DUAL OUTPUTS 0.1 TO 200 MV IN TO 50 OHMS INTERNAL ADJUSTABLE 400 HZ MODULATION 3375.00 GR-1556 IMPACT-NOISE ANALYZER MEASURES ACCOUSTICAL AND ELECTRICAL NOISE PEAKS, 5 HZ TO 20 MH2 DUAL OUTPUTS 0.1 TO 200 MV IN TO 50 OHMS INTERNAL ADJUSTABLE 400 HZ MODULATION 3575.00 GR-1556 IMPACT-NOISE ANALYZER MEASURES ACCOUSTICAL AND ELECTRICAL NOISE PEAKS, 5 HZ TO 20 MH2 DUAL OUTPUTS 0.1 TO 200 MV IN TO 50 OHMS INTERNAL ADJUSTABLE 400 HZ MODULATION 3575.00 GR-1556 IMPACT-NOISE CANALYZER MEASURES ANALYZEK MODEL 30 FUNCTION GENERATOR 125.00 MH2 DI 50 SWEEP GENERATOR RANGE .5 THRU 1200 MH2 DI 50 GIT AL VOLTMETER 450.01 H 4 RANCES AND LEAKAGE CURRENT OUT OF CIRCUIT 45.00 MAVETEK MODEL 130 FUNCTION GENERATOR 125.00 MH7-330A DC DIGITAL VOLTMETER 450.01 H 4 RANCES AND LEAKAGE CURRENT OUT OF S245/46 FREQ COUNTER 2550 HF-331C POWER METER 2550 HF-331C POWER METER 2550 HF-331C POWER METER 2550 MF-331C POWER METER 2550 MF-330A DC DIGITAL VOLTMETER EXPANDS 5245/46 FREQ RANCE ROM 0.5 TO 15 GHZ 75.00 WESHIF BEST WAY FOB OTTO, NC. 30 DAY MONEY BACK GUARANTEE SEND CHECK, VISA OR MASTER CHARGE. PHONE BILL SLEP 70+5261 A VIDEO AMP PLUC-IN FOR 5245/46 FREQ COUNTER 57.05 TO 15 GHZ 75.00 WESHIF BEST WAY FOB OTTO, NC. 30 DAY MONEY BACK GUARANTEE SEND CHECK, VISA OR MASTER CHARGE. PHONE BILL SLEP 70+524-7519		TEKTRONIX 11.30 SPECTRUM ANALYZER PLUG-IN, 925		
SERIES TEKTRONIX O'SCOPES 650.00 HP302A WAVE ANALYZER, HIGH SELECTIVITY AND SENSITIVITY WITH FREQ RESOLUTION OF IOHZ RANGE 20 325.00 HP.330CR DISTORTION ANALYZER, 20 HZ TO 20 KHZ, VU METER 19" RACK MOUNT 175.00 GR-1001-A A STANDARD SIGNAL GENERATOR 5 KHZ TO SO MHZ. DULA OUTPUTS 0.1 TO 200 MV IN TO 50 OHMS INTERNAL ADJUSTABLE 400 HZ MODULATION 5375.00 GR-1556 IMPACT-NOISE ANALYZER MEASURES ACCOUSTICAL AND ELECTRICAL NOISE PEAKS, 5 HZ TO 20 KHZ 125.00 FEROLD 900 SWEEP GENERATOR RANGE .5 THRU 1200 MHZ 345.00 TS-1100 TRANSISTOR TESTER, CHECKS TRANSISTORS IN OR OUT OF CIRCUIT I MEASURES BETA 1-300 IN 4 RANGES AND LEAKAGE CURRENT OUT OF CIRCUIT 45.00 WAVETEX MODEL 130 FUNCTION GENERATOR 125.00 HP-3430A DC DIGITAL VOLTMETER 45.00 MYTEL MODEL 202B MICROVOLTMETER 125.00 HP-3430A DC DIGITAL VOLTMETER 3½ DIGIT 100MY TO 1000 VOLTS 55.00 BALLANTINE 300 AC VTW 29.50 HP-3261A VIDEO AMP PLUG-IN FOR 5245/46 FREQ COUNTER 375.00 WESHIF BEST WAY FOB OTTO, N.C. 30 DAY MONEY BACK GUARANTEL SEND 500 AFREQUENCY CONVERTER EXPANDS 5245/46 FREQ RANGE FROM 0.5 TO 15 GHZ 375.00 WESHIF BEST WAY FOB OTTO, N.C. 30 DAY MONEY BACK GUARANTEL SEND 500-57.513 500 WESHIF BEST WAY FOB OTTO, N.C. 30 DAY MONEY BACK GUARANTEL SEND 500-57.515		MHZ THRU 10.5 GHZ USED FOR RADAR, MICROWAVE,		
H#302 A WAVE ANALYZER, HIGH SELECTIVITY AND SENSITIVITY WITH FREQ RESOLUTION OF 10HZ RANGE 20 HZ TO 30 KHZ 325.00 HZ TO 30 KHZ H-330CR DISTORTION ANALYZER 20 HZ TO 20 KHZ, VU METER 19" RACK MOUNT 175.00 GE-1001-A A STANDARD SIGNAL GENERATOR 5 KHZ TO SO MHZ ADJUSTABLE 400 HZ MOULLATION 5375.00 SI F15.00 SO MHZ DUAL OUTPUTS 0.1 TO 200 MV IN TO 50 OO HMS SO MENAL ADJUSTABLE 400 HZ MOULLATION 5375.00 SI F15.00 SI F15.56 IMPACT-NOISE ANALYZER MEASURES ACCUSTICAL AND ELECTRICAL NOISE PEAKS, 5 HZ TO 20 MIZ 125.00 SI F100 TRANSISTOR TESTER, CHECKS TRANSISTORS IN OR OUT OF CIRCUIT IT MEASURES BETA 1-300 IN 4 RANGES AND LEAKAGE CURRENT OUT OF CIRCUIT 45.00 MIZ ST-1100 TRANSISTOR TESTER, CHECKS TRANSISTORS IN OR OUT OF CIRCUIT IT MEASURES BETA 1-300 IN 4 RANGES AND LEAKAGE CURRENT OUT OF CIRCUIT 45.00 MIZ MAYETEX MODEL 130 FUNCTION GENERATOR 125.00 MIZ 125.00 MIZ MAYETEX MODEL 202B MICROVOLTMETER 125.00 MIZ 125.00 MIZ MAYETEX MODEL 202B MICROVOLTMETER 125.00 MIZ 125.00 MIZ MITEL MODEL 202B MICROVOLTMETER 3½ DIGIT 100MY TO IO0 VOLTS 15.00 MIZ 15.00 MIZ MIZENTINE 300 AC VTVM 25.50 MIZ 15.50 MIZ 15.50 MIZ MIZENTINE 300 AC VTVM 15.50 MIZ 15.50 MIZ 15.50 MIZ MIZENTINE 300 AC VTVM 15.50 MIZ 15.50 MIZ 15.50 MIZ MIZENTINE 300 AC VTVM 15.50 MIZ 15.50 MIZ 15.50 MIZ				
SENSITIVITY WITH FREQ RESOLUTION OF 10HZ RANGE 20 HZ TO 50 KHZ 335.00 HF-330CR DISTORTION ANALYZER 20 HZ TO 20 KHZ, VU METER 19" RACK MOUNT 175.00 GR-1001-A A STANDARD SIGNAL GENERATOR 5 KHZ TO 50 MHZ DUAL OUTPUTS 0.1 TO 200 MV IN TO 50 OHMS INTERNAL ADJUSTABLE 400 HZ MODULATION 3375.00 GR-1555 IMPACT-NOISE ANALYZER MEASURES ACCOUSTICAL AND ELECTRICAL NOISE PEAKS, 5 HZ TO 20 KHZ 1500 GR-100 900 SWEEP GENERATOR RANGE 5 THRU 1200 MHZ 345.00 TS-1100 TRANSISTOR TESTER, CHECKS TRANSISTORS IN OR OUT OF CIRCUIT IT MEASURES BETA 1-300 IN 4 RANGES AND LEAKAGE CURRENT OUT OF CIRCUIT 45.00 MHZ 545.00 HP-3430A DC DIGITAL VOLTMETER 31/2 DIGIT 100MV TO 1000 VOLTS 85.00 HALANTINE 300 AC VTVM 29.50 HF-3430A DC DIGITAL VOLTMETER 31/2 DIGIT 100MV TO 1000 VOLTS 85.00 HALANTINE 300 AC VTVM 29.50 HF-351C POWER MEETER COUNTER MODEL 2028 MICROVOLTMETER 25.00 MF-350A FREQUENCY CONVERTER EXPANDS 5245/46 FREQ RANGE FROM 0.5 TO 15 GHZ 375.00 WSIPS BEST WAY FOB OTTO, N.C. 30 DAY MONEY BACK GUARANTEE SEND CHECK, VISA OR MASTER CHARGE. PHONE BILL SLEP 704-524-7519		SERIES TEKTRONIX O'SCOPES	650.00	
HZ TO 50 KHZ325.00HP-330CR DISTORTION ANALYZER 20 HZ TO 20 KHZ, VU METER 19" RACK MOUNT175.00GP.1001-A A STANDARD SIGNAL GENERATOR 5 KHZ TO SO MHZ, DUAL OUTPUTS 0. I TO 200 MV IN TO 50 OHMS INTERNAL ADJUSTABLE 400 HZ MODULATION3375.00GP.1556 IMPACT-NOISE ANALYZER MEASURES ACCOUSTICAL AND ELECTRICAL NOISE PEAKS, 5 HZ TO 20 KHZ125.00GROUD 900 SWEEP GENERATOR RANGE. 5 THRU 1200 MHZ145.00GO OUT OF CIRCUIT IT MEASURES RANGES AND LEAKAGE CURRENT OUT OF CIRCUIT45.00MAYETEX MODEL 130 FUNCTION GENERATOR125.00KINTEL MODEL 202B MICROVOLTMETER45.00HP-3430A DC DIGITAL VOLTMETER 3½ DIGIT 100MV TO 1000 VOLTS85.00BALLANTINE 300 AC VTVM29.50HP-341C POWER METER125.00HP-5261A VIDEO AMP PLUG-IN FOR 5245/46 FREQ COUNTER375.00WE SIMP BEST WAYFOB OTTO, N.C. 30 DAY MONEY BACK GUARANTEE, SEND CHCK, VISA OR MASTER CHARGE. PHONE BILL SLEP 70-524-7519PARTCOUNTER SOLD AND THO STO 15 GHZOF COUNTER EXPANDS 5245/46 FREQ COUNTEROLONG K, VISA OR MASTER CHARGE. PHONE BILL SLEP 70-524-7519COUNTER P.O. BOX 10 OO, HWY 441, DEPT. 73 OUTO, NORTH CAROLINA 28763				
HP-330CR DISTORTION ANALYZER 20 HZ TO 20 KHZ, VU METER 19" RACK MOUNT175.00 (5.001-A A STANDARD SIGNAL GENERATOR 5 KHZ TO SO MHZ. DUAL OUTPUTS 0.1 TO 200 MV IN TO 50 0HMS INTERNAL ADJUSTABLE 400 HZ MODULLATION1375.00 (5.001-A A STANDARD SIGNAL GENERATOR 5 KHZ TO SO MHZ. DUAL OUTPUTS 0.1 TO 200 MV IN TO 50 0HMS INTERNAL ADJUSTABLE 400 HZ MODULLATION1375.00 (5.001-A STANDARD SIGNAL GENERATOR S KHZ TO 20) (6.1556 IMPACT-NOISE ANALYZER MEASURES ACCOUSTICAL AND ELECTRICAL NOISE PEAKS, S HZ TO 20) (HZ125.00 (1.25.00)<				
METER 19" RACK MOUNT 175.00 GR 1001-A A STANDARD SIGNAL GENERATOR 5 KHZ TO 50 MHZ, DUAL OUTFUTS 0. I TO 200 MV IN TO 50 OHMS INTERNAL ADJUSTABLE 400 HZ MODULATION \$375.00 GR-1556 IMPACT-NOISE ANALYZER MEASURES 125.00 ACCOUSTICAL AND ELECTRICAL NOISE PEAKS, 5 HZ TO 20 142 MHZ 125.00 MHZ 145.00 MHZ 145.00 MHZ 145.00 MHZ 150 FUNCTION GENERATOR NHZ STANDEL 130 FUNCTION GENERATOR 125.00 MH-3430A DC DIGITAL VOLTMETER 125.00 HP-3430A DC DIGITAL VOLTMETER 125.00 HP-3431C POWER METER 125.00 HP-3561A VIDEO AMP PLUG-IN FOR 5245/46 FREQ 125.00 COUNTER 175.00 Stati Store Store Statistore S				
So MHZ, DUAL OUTPUTS 0.1 TO 200 MV IN TO 50 OHMS INTERNAL ADJUSTABLE 400 HZ MODULATION \$375.00 GR. 1556 IMPACT-NOISE ANALYZER MEASURES ACCOUSTICAL AND ELECTRICAL NOISE PEAKS, S HZ TO 20 KHZ 125.00 ERROLD 900 SWEEP GENERATOR RANGE .5 THRU 1200 MHZ 345.00 TS-1100 TRANSISTOR TESTER, CHECKS TRANSISTORS IN OR OUT OF CIRCUIT IT MEASURES BETA 1-300 IN 4 RANGES AND LEAKAGE CURRENT OUT OF CIRCUIT 45.00 WAVETEX MODEL 130 FUNCTION GENERATOR 125.00 KINTEL MODEL 202B MICROVOLTMETER 45.00 MP-3430A DC DIGITAL VOLTMETER 31/2 DIGIT 100MV TO 1000 VOLTS 85.00 BALLANTINE 300 AC VTVM 29.50 HP-3261A VIDEO AMP PLUG-IN FOR 5245/46 FREQ COUNTER 125.00 HP-5260A FREQUENCY CONVERTER EXPANDS 5245/46 FREQ RANGE FROM 0.5 TO 15 GHZ 375.00 WE SHIP BEST WAY FOB OTTO, N.C. 30 DAY MONEY BACK GUARANTEE. SEND CHECK, VISA OR MASTER CHARGE. PHONE BILL SLEP 704-524-7519 PAGE ADJUSTION OF CONCURNER CHARGE. PHONE BILL SLEP 7057 COUNTER 150 COUNTER 150 COUNTER 150 CHECK, VISA OR MASTER CHARGE. PHONE BILL SLEP 704-524-7519				
INTERNAL ADJUSTABLE 400 HZ MODULLATION \$375.00 GR-1556 IMPACT-NOISE ANALYZER MEASURES ACCOUSTICAL AND ELECTRICAL NOISE PEAKS, S HZ TO 20 NHZ 125.00 HZ 125.00 HEROLD 900 SWEEP GENERATOR RANCE .5 THRU 1200 345.00 TS-1100 TRANSISTOR TESTER, CHECKS TRANSISTORS IN 345.00 OR OUT OF CIRCUIT IT MEASURES BETA 1-300 IN 4 85.00 MAYER MODEL 130 FUNCTION GENERATOR 125.00 MIP 3430A DC DIGITAL VOLTMETER 45.00 MP 3430A DC DIGITAL VOLTMETER 3½ DIGIT 100MV TO 1000 VOLTS 1000 VOLTS 85.00 BALLANTINE 300 AC VTVM 29.50 HP-3431C POWER METER 125.00 HP-3500 A FREQUENCY CONVERTER EXPANDS 5245/46 FREQ 125.00 COUNTER 125.00 HP-2590A FREQUENCY CONVERTER EXPANDS 5245/46 FREQ 125.00 HP-3500 A FREQUENCY CONVERTER EXPANDS 5245/46 FREQ 175.00 WESHIP BEST WAY FOB OTTO, N.C. 30 DAY MONEY BACK GUARANTEE, 175.00 SIND CHECK, VISA OR MASTER CHARGE, PHONE BILL SLEP 174.00 VALUATER 0.5 DO 15 GHZ 375.00 WESHIP BEST WAY FOB OTTO, N.C. 30 DAY MONEY BACK GUARANTEE, 174.52.50 SID CHECK, VISA OR MASTER C		GR-1001-A A STANDARD SIGNAL GENERATOR 5 KHZ TO)	
GR-1536 IMPACT-NOISE ANALYZER MEASURES IZ5.00 ACCOUSTICAL AND ELECTRICAL NOISE PEAKS, S HZ TO 20 IZ5.00 MHZ IZ5.00 MARGES AND LEAKAGE CURRENT OUT OF CIRCUIT IS0.00 MAVETEX MODEL 130 FUNCTION GENERATOR IZ5.00 MINTEL MODEL Z02B MICROVOLTMETER IS0.00 MASAGA DC DIGITAL VOLTMETER 3½ DIGIT 100MV TO I000 VOLTS 1000 VOLTS IS0.00 MH-31C POWER METER IZ5.00 HP-3261A VIDEO AMP PLUG-IN FOR 5245/46 FREQ IZ5.00 HP-2590A FREQUENCY CONVERTER EXPANDS 5245/46 FREQ IZ5.00 MP-2590A FREQUENCY CONVERTER EXPANDS 5245/46 IZ5.00		50 MHZ, DUAL OUTPUTS 0.1 TO 200 MV IN TO 50 OHM	IS	
ACCOUSTICAL AND ELECTRICAL NOISE PEAKS, S HZ TO 20 NHZ 125.00 GEROLD 900 SWEEP GENERATOR RANGE .5 THRU 1200 MHZ 345.00 TS-1100 TRANSISTOR TESTER, CHECKS TRANSISTORS IN OR OUT OF CIRCUIT IT MEASURES BETA 1-300 IN 4 RANGES AND LEAKAGE CURRENT OUT OF CIRCUIT 45.00 MAVETEX MODEL 130 FUNCTION GENERATOR 15.00 MITEL MODEL 202B MICROVOLTMETER 45.00 H7-3430A DC DIGITAL VOLTMETER 31/2 DIGIT 100MY TO 1000 VOLTS 500 BALLANTINE 300 AC VTW 29.50 H7-331C POWER METER 25.500 H7-5261A VIDEO AMP PLUG-IN FOR 52451/46 FREQ CONTER 25.000 H7-5261A VIDEO AMP PLUG-IN FOR 52451/46 FREQ CONTER 25.000 H7-5261A VIDEO AMP PLUG-IN FOR 52451/46 FREQ CONTER 375.00 MESHIP SEST WAY FOB OTTO, N.C. 30 DAY MONEY BACK GUARANTEE, SEND CHECK, VISA OR MASTER CHARGE. PHONE BILL SLEP 704-524-7519 P. O. BOX 100, HWY 441, DEPT. 73 OTO, NORTH CAROLINA 28.763		INTERNAL ADJUSTABLE 400 HZ MODULATION	\$375.00	
KHZ125.00JERROLD 900 SWEEP GENERATOR RANGE .5 THRU 1200MHZ345.00NHZ345.00TS-1100 TRANSISTOR TESTER, CHECKS TRANSISTORS IN OR OUT OF CIRCUIT IT MEASURES BETA 1-300 IN 4 RANGES AND LEAKAGE CURRENT OUT OF CIRCUIT MAVETEX MODEL 130 FUNCTION GENERATOR NAVETEX MODEL 130 FUNCTION GENERATOR 1000 VOLTS125.00MF-3430A DC DIGITAL VOLTMETER 3½ DIGIT 100MY TO 1000 VOLTS85.00BALLANTINE 300 AC VTVM29.50HP-3261A VIDEO AMP PLUG-IN FOR 5245/46 FREQ COUNTER125.00MP-5261A VIDEO AMP PLUG-IN FOR 5245/46 FREQ COUNTER375.00WE SHIP BEST WAY FOB OTTO, N.C. 30 DAY MONEY BACK GUARANTEE, SEND CHECK, VISA OR MASTER CHARGE. PHONE BILL SLEP 704-524-7519207COLOR CHECK INSA OR MASTER CHARGE. PHONE BILL SLEP 704-524-7519COLOR, NORTH CAROLINA 28763		GR-1556 IMPACT-NOISE ANALYZER MEASURES		
Image: Control of the second secon		ACCOLISTICAL AND ELECTRICAL NOISE PEAKS, 5 HZ TO	20	
MHZ 345.00 TS-1100 TRANSISTOR TESTER, CHECKS TRANSISTORS IN OR OUT OF CIRCUIT IT MEASURES BETA 1-300 IN 4 RANGES AND LEAKAGE CURRENT OUT OF CIRCUIT ANGEL 130 FUNCTION GENERATOR 45.00 WAVETEX MODEL 130 FUNCTION GENERATOR 125.00 KINTEL MODEL 202B MICROVOLTMETER 45.00 HP-3430A DC DIGITAL VOLTMETER 3½ DIGIT 100MY TO 1000 VOLTS 85.00 BALLANTINE 300 AC VTVM 29.50 HP-431C POWER METER 225.00 HP-5261A VIDEO AMP PLUG-IN FOR 5245/46 FREQ COUNTER 125.00 HP-52500A FREQUENCY CONVERTER EXPANDS 5245/46 FREQ RANGE FROM 0.5 TO 15 GHZ 375.00 WE SHIP BEST WAY FOB OTTO, N.C. 30 DAY MONEY BACK GUARANTEE. SEND CHECK, VISA OR MASTER CHARGE. PHONE BILL SLEP 704-524-7519 730 PROFILE EXPANDES 5245/46 FREQ RANGE FROM 0.5 TO 15 GHZ MIP BEST WAY FOB OTTO, N.C. 30 DAY MONEY BACK GUARANTEE. SEND CHECK, VISA OR MASTER CHARGE. PHONE BILL SLEP 704-524-7519 730 PROFILE CECEDED CONDUCTION CON		KHZ	125.00	
TS-1100 TRANSISTOR TESTER, CHECKS TRANSISTORS IN OR OUT OF CIRCUIT IT MEASURES BETA 1-300 IN 4 RANGES AND LEAKAGE CURRENT OUT OF CIRCUIT 45.00 WAVETEX MODEL 130 FUNCTION GENERATOR 125.00 MINTEL MODEL 202B MICROVOLTMETER 45.00 HP-3430A DC DIGITAL VOLTMETER 31/2 DIGIT 100MV TO 1000 VOLTS 85.00 HP-31C POWER METER 225.00 HP-431C POWER METER 225.00 HP-5261A VIDEO AMP PLUG-IN FOR 5245146 FREQ COUNTER 125.00 HP-5290A FREQUENCY CONVERTER EXPANDS 5245146 FREQ RANGE FROM 0.5 TO 15 GHZ 375.00 WE SHIP BEST WAY FOB OTTO, N.C. 30 DAY MONEY BACK GUARANTEE, SEND CHECK, VISA OR MASTER CHARGE. PHONE BILL SLEP 704-524-7519				
OR OUT OF CIRCUIT IT MEASURES BETA 1-300 IN 4 RANGES AND LEAKAGE CURRENT OUT OF CIRCUIT 45.00 WAVETEX MODEL 130 FUNCTION GENERATOR 125.00 KINTEL MODEL 202B MICROVOLTMETER 45.00 HP-3430A DC DIGITAL VOLTMETER 31/2 DIGIT 100MV TO 1000 VOLTS 85.00 BALLANTINE 300 AC VTVM 29.50 HP-431C POWER METER 225.00 HP-5261A VIDEO AMP PLUG-IN FOR 5245/46 FREQ COUNTER 125.00 HP-2590A FREQUENCY CONVERTER EXPANDS 5245/46 FREQ RANGE FROM 0.5 TO 15 GHZ 375.00 WE SHIP BEST WAY FOB OTTO, N.C. 30 DAY MONEY BACK GUARANTEE. SEND CHECK, VISA OR MASTER CHARGE. PHONE BILL SLEP 704-524-7519		MHZ	345.00	
RANGES AND LEAKAGE CURRENT OUT OF CIRCUIT 45.00 WAVETEX MODEL 130 FUNCTION GENERATOR 125.00 KINTEL MODEL 202B MICROVOLTMETER 45.00 HP-3430A DC DIGITAL VOLTMETER 31/2 DIGIT 100MV TO 1000 VOLTS 85.00 BALLANTINE 300 AC VTVM 29.50 HP-431C POWER METER 225.00 HP-5261A VIDEO AMP PLUG-IN FOR 5245/46 FREQ COUNTER 125.00 HP-5290A FREQUENCY CONVERTER EXPANDS 5245/46 FREQ RANGE FROM 0.5 TO 15 GHZ 375.00 WE SHIP BEST WAY FOB OTTO, N.C. 30 DAY MONEY BACK GUARANTEE. SEND CHECK, VISA OR MASTER CHARGE. PHONE BILL SLEP 704-524-7519		그는 그 그렇는 것 같은 것 같	Real Property and the second se	
WAVETEX MODEL 130 FUNCTION GENERATOR 125.00 KINTEL MODEL 202B MICROVOLTMETER 45.00 HP-3430A DC DIGITAL VOLTMETER 3½ DIGIT 100MV TO 1000 VOLTS 1000 VOLTS 85.00 BALLANTINE 300 AC VTVM 29.50 HP-431C FOWER METER 225.00 HP-5261A VIDEO AMP PLUG-IN FOR 5245/46 FREQ 125.00 COUNTER 125.00 HP-2590A FREQUENCY CONVERTER EXPANDS 5245/46 75.00 FREQ RANGE FROM 0.5 TO 15 GHZ 375.00 WE SHIP BEST WAY FOB OTTO, N.C. 30 DAY MONEY BACK GUARANTEE. 5END CHECK, VISA OR MASTER CHARGE, PHONE BILL SLEP 704-524-75 19 704 200 COUNTER PROX ON DESTION, N.C. 30 DAY MONEY BACK GUARANTEE. SEND CHECK, VISA OR MASTER CHARGE, PHONE BILL SLEP 375.00 VESSION CHECK, VISA OR MASTER CHARGE. PHONE BILL SLEP 704-524-75 19 COUNTER				
KINTEL MODEL 202B MICROVOLTMETER 45.00 HP-3430A DC DIGITAL VOLTMETER 3½ DIGIT 100MV TO 1000 VOLTS 1000 VOLTS 85.00 BALLANTINE 300 AC VTVM 29.50 HP-431C POWER METER 225.00 HP-5261A VIDEO AMP PLUG-IN FOR 5245/46 FREQ 125.00 COUNTER 125.00 HP-2590A FREQUENCY CONVERTER EXPANDS 5245/46 375.00 WE SHIP BEST WAY FOB OTTO, N.C. 30 DAY MONEY BACK GUARANTEL 375.00 WE SHIP BEST WAY FOB OTTO, N.C. 30 DAY MONEY BACK GUARANTEL 5END CHECK, VISA OR MASTER CHARGE, PHONE BILL SLEP 704-524-75 19 705				
HP-3430A DC DIGITAL VOLTMETER 3½ DIGIT 100MV TO 85.00 I000 VOLTS 85.00 BALLANTINE 300 AC VTVM 29.50 HP-431C POWER METER 225.00 HP-5261A VIDEO AMP PLUG-IN FOR 5245/46 FREQ 125.00 COUNTER 125.00 HP-5590A FREQUENCY CONVERTER EXPANDS 5245/46 125.00 HP-2590A FREQUENCY CONVERTER EXPANDS 5245/46 375.00 WE SHIP BEST WAY FOB OTTO, N.C. 30 DAY MONEY BACK GUARANTEE, 375.00 WE SHIP BEST WAY FOB OTTO, N.C. 30 DAY MONEY BACK GUARANTEE, 58ND CHECK, VISA OR MASTER CHARGE. PHONE BILL SLEP 704-524-7519 704-524-7519 707 SIGE DECENSION CONCOMPTION ON HOUSE BACK GUARANTEE, BIO CHECK, VISA OR MASTER CHARGE. PHONE BILL SLEP 704-524-7519 PORTURE SECONDAL CONCOMPTION ON HOUSE BACK GUARANTEE, CONCOMPTION ON HOUSE BACK GUARANTEE, SID CHECK, VISA OR MASTER CHARGE. PHONE BILL SLEP 704-524-7519 PORTURE SECONDAL CONCOMPTION ON HOUSE BACK GUARANTEE, BIO SIDON ON HOUSE BACK GUARANTEE, PONDON ON HOUSE BACK GUARANTEE, PONDON ON HOUSE BACK GUARANTEE, PONDON ON HOUSE BACK GUARANTEE,			and the second second second	
1000 VOLTS 85.00 BALLANTINE 300 AC VTVM 29.50 HP-431C POWER METER 225.00 HP-5261A VIDEO AMP PLUG-IN FOR 5245/46 FREQ 225.00 COUNTER 125.00 HP-5590A FREQUENCY CONVERTER EXPANDS 5245/46 125.00 HP-2590A FREQUENCY CONVERTER EXPANDS 5245/46 375.00 WE SHIP BEST WAY FOB OTTO, N.C. 30 DAY MONEY BACK GUARANTEE. 375.00 WE SHIP BEST WAY FOB OTTO, N.C. 30 DAY MONEY BACK GUARANTEE. 5END CHECK, VISA OR MASTER CHARGE. PHONE BILL SLEP 704-524-7519 704-524-7519 707				
BALLANTINE 300 AC VTVM 29.50 HP-43 IC POWER METER 225.00 HP-5261A VIDEO AMP PLUG-IN FOR 5245/46 FREQ 125.00 COUNTER 125.00 HP-2590A FREQUENCY CONVERTER EXPANDS 5245/46 375.00 WE SHIP BEST WAY FOB OTTO, N.C. 30 DAY MONEY BACK GUARANTEE. 375.00 WE SHIP BEST WAY FOB OTTO, N.C. 30 DAY MONEY BACK GUARANTEE. 375.00 WE SHIP BEST WAY FOB OTTO, N.C. 30 DAY MONEY BACK GUARANTEE. 375.00 WE SHIP BEST WAY FOB OTTO, N.C. 30 DAY MONEY BACK GUARANTEE. 375.00 WE SHIP BEST WAY FOB OTTO, N.C. 30 DAY MONEY BACK GUARANTEE. 376.00 SEND CHECK, VISA OR MASTER CHARGE. PHONE BILL SLEP 704-524-7519 376.00 P. O. BOX 1000, HWY 441, DEPT. 73 0TO, NORTH CAROLINA 28763 COUNTER P. O. BOX 1000, HWY 441, DEPT. 73 OTO, NORTH CAROLINA 28763 0TO, NORTH CAROLINA 28763				
HP-431C POWER METER 225.00 HP-5261A VIDEO AMP PLUG-IN FOR 5245/46 FREQ 125.00 COUNTER 125.00 HP-2590A FREQUENCY CONVERTER EXPANDS 5245/46 375.00 WE SHIP BEST WAY FOB OTTO, N.C. 30 DAY MONEY BACK GUARANTEE. 375.00 WE SHIP BEST WAY FOB OTTO, N.C. 30 DAY MONEY BACK GUARANTEE. SEND CHECK, VISA OR MASTER CHARGE. PHONE BILL SLEP 704-524-7519 704-524-7519				
$\begin{tabular}{lllllllllllllllllllllllllllllllllll$				11
COUNTER 125.00 HP-2590A FREQUENCY CONVERTER EXPANDS 5245/46 375.00 FREQ RANGE FROM 0.5 TO 15 GHZ 375.00 WE SHIP BEST WAY FOB OTTO, N.C. 30 DAY MONEY BACK GUARANTEE. SEND CHECK, VISA OR MASTER CHARGE. PHONE BILL SLEP 704-524-7519 704-524-7519 STOR SIGP Electronics Company P. O. BOX 100, HWY 441, DEPT. 73 OTTO, NORTH CAROLINA 28763			225.00	
HP-2590A FREQUENCY CONVERTER EXPANDS 5245/46 FREQ RANGE FROM 0.5 TO 15 GHZ 375.00 WE SHIP BEST WAY FOB OTTO, N.C. 30 DAY MONEY BACK GUARANTEE, SEND CHECK, VISA OR MASTER CHARGE. PHONE BILL SLEP 704-524-7519 Slep ElectronicS Company P. O. BOX 100, HWY 441, DEPT. 73 OTTO, NORTH CAROLINA 28763			125.00	
FREQ RANGE FROM 0.5 TO 15 GHZ 375.00 WE SHIP BEST WAY FOB OTTO, N.C. 30 DAY MONEY BACK GUARANTEE. SEND CHECK, VISA OR MASTER CHARGE. PHONE BILL SLEP 704-524-7519			123.00	11
SEND CHECK, VISA OR MASTER CHARGE. PHONE BILL SLEP 704-524-7519 Slep Electronics Company P. O. BOX 100, HWY 441, DEPT. 73 OTTO, NORTH CAROLINA 28763			375.00	
SEND CHECK, VISA OR MASTER CHARGE. PHONE BILL SLEP 704-524-7519 Slep Electronics Company P. O. BOX 100, HWY 441, DEPT. 73 OTTO, NORTH CAROLINA 28763		WE SHIP BEST WAY FOR OTTO, N.C. 30 DAY MONEY BACK	GUARANTEE.	
Flectronic Field Office And				
Electronic Slep Electronics Company P. O. BOX 100, HWY 441, DEPT. 73 OTTO, NORTH CAROLINA 28763				1.1
Electronic Slep Electronics Company P. O. BOX 100, HWY 441, DEPT. 73 OTTO, NORTH CAROLINA 28763				
Electronic Slep Electronics Company P. O. BOX 100, HWY 441, DEPT. 73 OTTO, NORTH CAROLINA 28763				
Electronic P. O. BOX 100, HWY 441, DEPT. 73 OTTO, NORTH CAROLINA 28763	A		1	367
Electronic P. O. BOX 100, HWY 441, DEPT. 73 OTTO, NORTH CAROLINA 28763	TA	A Clon Flortronic	Comna	
Electronic P. O. BOX 100, HWY 441, DEPT. 73 OTTO, NORTH CAROLINA 28763	1 V	W Diep Lieuronius	compu	щ
Electronic OTTO, NORTH CAROLINA 28763				
Libertonie				<u> 1</u>
Libertonie	Elect	OTTO, NORTH CAROLIN	A 28763	
Distributors	Contraction of the local distance of the loc	ionio i		
	Distri	Dutors		_

to cover more of the 140-to-150-MHz spectrum? I will pay reasonable prices.

> Joel Jones W4JQB/7 PO Box 745 Airway Heights WA 99011

I need a schematic for an Eico model 427 oscilloscope. I will be glad to pay any copying costs.

> Steve Stout KA5CRI/9 1537 Winslowe Dr. #1-B Palatine IL 60067

Does anyone have an owner's manual for a Drake TR33-C 2m transceiver? If you do, I would like to copy it or pay you for a copy.

> John Vercellino WB9OVV 4636 Pershing Downers Grove IL 60515

Old-timer desperately needs service and operating manual with schematics for a Phasemaster II-B transmitter manufactured by Lakeshore Industries, Manitowoc, Wisconsin.

This old tube-type transmitter covers 160-10 meters and is capable of CW, PM, AM/DSB, or SSB emission. It has a vfo, a 1626 final amplifier, and utilizes a "tuning eye" tube as tuning indicator. 696A. It was part of the SCR-274N Command Set. I would like to get this rig working, but I'm in need of necessary info. If you have any manuals and schematics, I would deeply appreciate your help, and will pay any return postage.

Angelo Pepe 2330 Voorhies Ave., Apt. 6H Brooklyn NY 11235

I need a schematic and/or operation manual for a Trio 2200-G 2m transceiver. I will pay for copy or copy and return original. Thanks.

> Daniel H. Soares PY2TTP PO Box 12113 Sao Paulo SP 01000 Brazil

I would like to contact anyone with technical information concerning the Regency Model ACT-W10 Whamo scanner receiver. This is the one with the "combs" for frequency selection. I need the theory of operation and alignment data. I will pay for postage, copy work, or information.

> Wilbur T. Golson W5CD 1324 Marque Ann Dr. Baton Rouge LA 70815

TEKTRONIX TYPE 81 PLUG-IN

new!! RADIO EQUIPMENT BROKERAGE

buying? relling? 602-326-1105 and save!

Call anytime, 24hrs a day!

Sellers list free!

(pay 10% commission only if we sell your rig



MODEL	T TRAP DIPOLI	5	V 417
	BANDS	LGTH	PRICE
TSL 8040 TSL 4020	80.40 40.20.15	78° 40'	\$49.95 \$47.95
	SHORTENED		
SL-8010	80,40,20,	75	\$59.95
	15,10		
SL-160 SL-80	160	130	\$36.95
SL-80	80 40.15	63' 33'	\$35.95 \$34.95
ern er	PARALLEL DIP		234.33
PD-8010	80.40.20.	130	\$49.95
PD-4010	15.10		
Statute Streets	40.20.15.10	63'	\$44.95
	TABLE VERTIC		
APARIMEN	NTS, CAMPING	, TRAILE	RS!
	Package. No mbled. Full Lee		
NODEL	BANDS	HGHT	PRICE
V-8010	80-10	13	\$59.95
ROVEND	ESIGN - GOTH	AM ALL B	AND
ERTICALS	\$		
/-160	160.80.40.20.	23	\$39.95
1.00	15.10.6	0.01	
/-80	80.40.20	23	\$37.95
/-40	40.20.15.10.6	23	\$35.95
	MOUS GOTHA		c
			E Garage
2 Elemen	its — 3 Bands (complete	2119.95
CHAM	PIONSHIP GO	THAM BE	AMS
Full	Size Complete	from \$79	.95
ALL OR S	ENDLARGE	SASEE	OR CATA
			UN CATA
OG. Shipp	END LARGE	Verticals	

AMATEUR **SPECIALISTS**

HUSTLER

4BTV 10 thru 40 Meter Vertical	. \$72.60
5BTV 10 thru 80 Meter Vertical.	92.40
G6144B 2 Meter Base Colinear 6db.	66.00
G7-144 7db 2 Meter Base Colinear	99.00
2MB5 5 Element 2 meter beam	29.75
2MB1111 element 2 meter beam	44.10
Complete line of Hustler-Call for	r prices

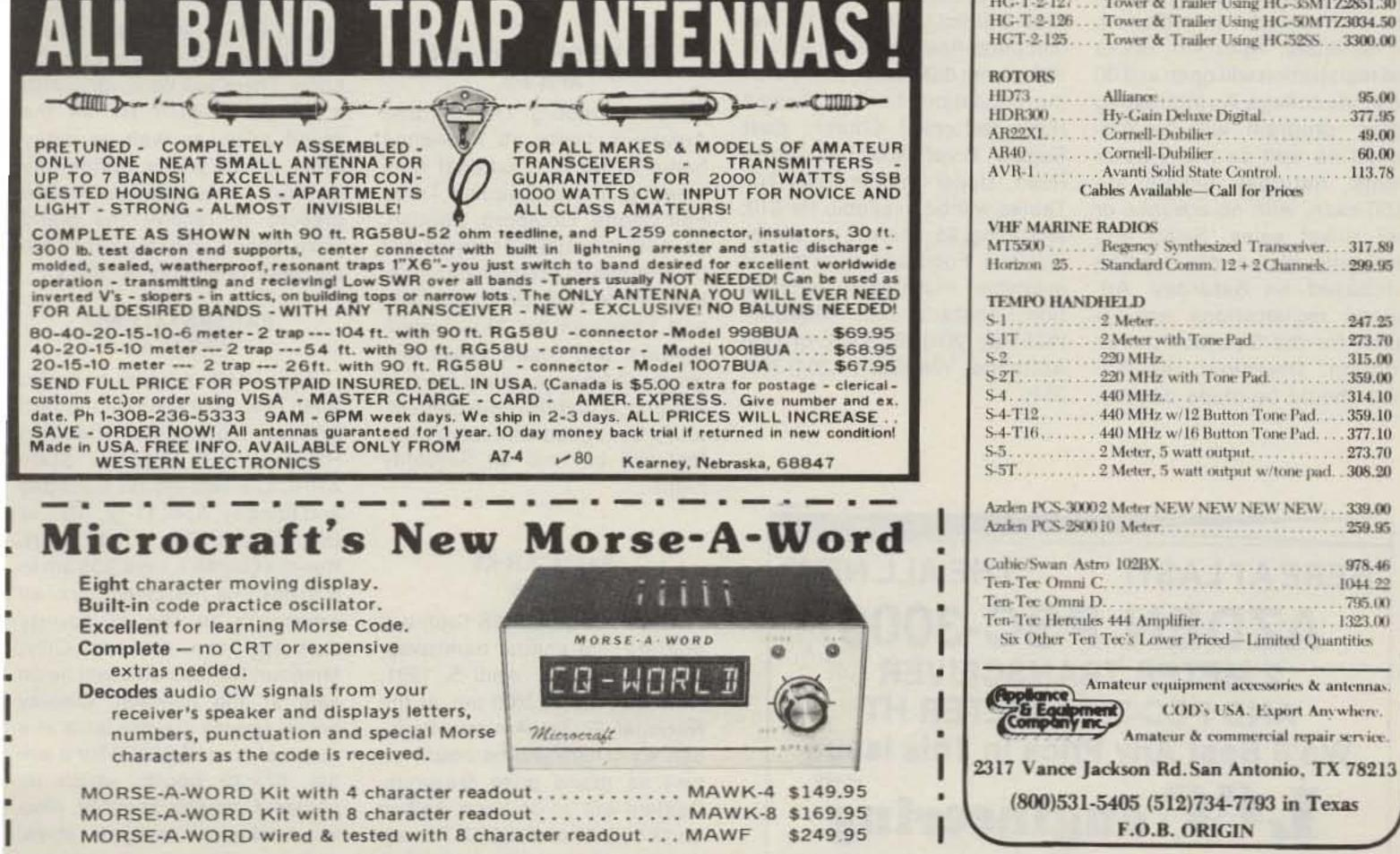
HY-GAIN

TH3JR	Tri-Band Beam 750W PEP	. 129.00
64B	. 4 Element 6 Meter beam	42.87
103BA	. 3 Element 15 Meter Mono	60.45
155BA	. Long John 5 element 15 meter	. 144.00
205BA	. Long John 5 element 20 meter	.233.07
204BA	. 4 Element 20 Meter	. 181.41
402BA	. 2 Element 40 Meter	. 167.97
TH3MK3	3 Element Thunderbird.	. 174.70
TH6DXX	Super Thunderbird 6 element	. 228.57
	. Thunderbird 5 element	
I8HT	. Hy Tower 10-80 meters	. 268.49
66B	6 Element 6 meter beam	82.77

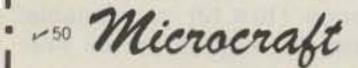
HY-GAIN CRANK UP TOWERS & ACCESSORIES

HG5285	. Self Supporting 52 ft	5
HG50MTZ	. Side Supporting 50 ft	Č.
.HG35MTZ	. Side Supporting 35 ft)
	Self Supporting 37 ft	
	. Self Supporting 54 ft	
	. Self Supporting 70 ft	
	. Side Supporting 33 ft	
	. Electric Motor w/limit switch 487.00	
	. Remote System for HE-EW, 487.00	
	Tower & Trailer Using HG-37SS 2951.25	
	Tower & Trailer Using HG-35MTZ2851.30	
HC-T-9-196	Tower & Trailer Ling HC 50MT72024 50	

Cables Available-Call for Prices



Send check or money order. Use your VISA or Master Charge. Add \$3.50 shipping and handling for continental U.S. Wisconsin residents add 4% State Sales Tax.



Corporation

Telephone: (414) 241-8144 P. O. Box 513G. Thiensville, Wisconsin 53092

Six Other Ten Tec's Lower Priced-Limited Quantities Amateur equipment accessories & antennas. Appliance Ama COD's USA. Export Anywhere. Company me Amateur & commercial repair service. 2317 Vance Jackson Rd. San Antonio, TX 78213 (800)531-5405 (512)734-7793 in Texas

F.O.B. ORIGIN



Listings in this column are provided free of charge on a space-available basis. The following information should be included in every announcement: sponsor, event, date, time, place, city, state, admission charge (if any), features, talk-in frequencies, and the name of whom to contact for further information. Announcements must be received two months prior to the month in which the event takes place. They should be sent directly to Editorial Offices, 73 Magazine, Pine Street, Peterborough NH 03458, Attn: Social Events.

MUSKEGON MI APR 3-4

The Michigan Area Amateur Radio Council will sponsor the ARRL Michigan State Convention and Hamfest on April 3-4. 1981, at Muskegon Community College. On Friday evening, April 3rd, the "Ham Hospitality" room will be open to all at the Muskegon Holiday Inn. At 10:00 pm there will be a presentation and at midnight, an initiation. On Saturday, April 4th, doors and registration will open at 8:00 am at the college. An interesting ladies' program will be presented as well as many other events. Saturday tickets are \$3.00 each, with no advance or mail ticket sales. Swap and shop table space may also be purchased on Saturday. Advanced registrations are required for the Saturday dinner program. Overnight reservations should be made directly.

For additional information, write to MAARC, PO Box 691, Muskegon MI 49443, or contact Mr. Clarke Cooper K8BP, Convention Chairman, at (616)-865-6198.

ROCHESTER MN APR 4

The Rochester Amateur Radio Club and the Rochester Repeater Society will sponsor the Rochester Area Hamfest on Saturday, April 4, 1981, at a new location, John Adams Junior High, 1525 NW 31 Street, Rochester MN. Doors will open at 8:30 am. There will be a large indoor flea market for radio and electronics items, prize raffles, refreshments, and plenty of free parking. Talk-in on 146.22/.82 (WRØAFT). For further information, contact RARC, WBØYEE, 2253 Nordic Ct. NW, Rochester MN 55901.

UPPER SADDLE RIVER NJ APR 4

The Chestnut Ridge Radio Club will hold a ham radio and computer flea market on April 4, 1981, from 9:00 am to 3:00 pm at the Education Building, Saddle River Reformed Church, East Saddle River Road at Weiss Road, Upper Saddle River NJ. Tables will be available for \$10; tailgating, \$5. There is no admission fee. Food and drink will be available. For further information, contact Jack Meagher W2EHD, (201)-768-8360, or Neil Abitabilo WA2EZN, (201)-767-3575.

COLUMBIA MO APR 4

The Central Missouri RA will present Columbia Hamfest '81 on April 4, 1981, at the Columbia Ramada Inn, Columbia MO. Admission will be \$3.00 at the door and advance tickets are available for \$3.00 each or 4 for \$10.00. Prizes to be awarded include an Icom IC-2AT and a Kenwood TS-130S. Many commercial exhibitors will be present and a large, hard-surfaced tailgate area is available. Forums, association meetings, and XYL activities will round out the day. A banquet on Friday, April 3rd, at 7:30 pm at the Ramada Inn will feature a talk and question and answer period conducted by Mr. James Dailey, FCC Engineer-in-Charge, Midwest Region. An Icom IC-2AT will be given away at this banquet. Banquet reservations must be made in advance and the cost will be \$14.00. Special group rates for overnighters will be made by the Ramada Inn. Talk-in on 146,76/ .16 and 223.34/224.94. For tickets, information on reservations, available indoor fleamarket space, etc., write to Columbia Hamfest '81, PO Box 283, Columbia MO 65201.

ST. CLAIR SHORES MI APR 5

The South Eastern Michigan Amateur Radio Association will hold its Swap & Shop on April 5, 1981, at South Lake High School, St. Clair Shores MI. There will be a grand prize as well as hourly prizes. Ample parking will be available. For table space, write Robert Boudreau WD8RPQ, 27117 Shelbourne, Warren MI 48093, or phone (313)-754-1793.

PARAMUS NJ APR 5

The Bergen ARA will hold a Ham Swap 'N Sell on April 5, 1981, at Bergen Community College, Paramus NJ. There are thousands of spaces available for tailgating only. Buyers are admitted free. Sellers must pay \$3.00 and bring their own tables. For more information, contact Jim Greer KB2EI, 444 Berkshire Road, Ridgewood NJ 07450, or phone (201)-445-2855.

WEYMOUTH MA APR 11

The South Shore Repeater Association will hold its fifth annual ham auction on April 11, 1981, at Central Junior High School, Broad Street, Weymouth MA. Check-in begins at 8:00 am and the auction starts at 12:00 noon. There will be a raffle with a Yaesu FT-207R HT as the grand prize, as well as many other small prizes during the auction. The winner need not be present to receive the grand prize. Minimum bids of 15% are allowed. Talk-in on 147.90/.30.



GOTEBORG SWEDEN APR 4-5

The Goteborg Transmitting Amateurs invite all interested hams to an international ham meeting in the Swedish Trade Fair Centre, Goteborg, Sweden, on April 4-5, 1981. Featured will be a thematic stamp exhibition; lectures on VHF, UHF, and SHF; and meetings for YLs, awardhunters, and DXers. Other programs to be announced are foxhunting, a mobile-radio contest, and a CW speed contest. A hamfest will be held on Saturday night.

PADUCAH KY APR 5

The Paducah ARES Club will hold its 2nd annual ham/swapfest on Sunday, April 5, 1981, from 8:00 am to 5:00 pm, at the National Guard Armory, Paducah KY. There will be hourly as well as grand prize drawings. Dealers will be on hand. Talk-in on 147.66/.06 and 146.52. For additional information, contact Larry Reid Al4T, Chairman, 220 Longview Drive, Paducah KY 42001.

KANSAS CITY MO APR 11-12

The PHD Amateur Radio Assn., Inc., will sponsor the 12th annual Northwest Missouri Hamfest and Missouri State ARRL Convention on Saturday and Sunday, April 11-12, 1981, at the Kansas City Trade Mart, Kansas City MO, from 9:30 am to 5:30 pm. The 1981 directory of all amateurs in the 20-county metropolitan Kansas City, Missouri/Kansas area will be on sale at the hamfest. Display booth spaces are available at a minimal cost of \$40.00 for a single 10 x 12 booth, which includes 4 passes, security, electric hookups if needed, tables, chairs, and free parking. For an additional fee of \$20.00, extra space (10×12) is available. Displays may be set up from

8:00 pm to 10:00 pm on Friday, April 10th, and from 7:00 am on Saturday, April 11th. For further information, contact L. Charles Miller WA@KUH, 7000 NE 120th, Kansas City MO 64166, (816)-781-7313, or Thomas L. Bishop K@TLM, 4936 N. Kansas, Kansas City MO 64119, (913)-342-4939.

FRAMINGHAM MA APR 12

The Framingham Amateur Radio Association will hold its annual spring flea market on Sunday, April 12, 1981, at the Framingham Police Station drill shed, Framingham MA. Doors will open at 9:00 am and admission is \$1.00. Sellers' tables are \$7.00 in advance and \$8.00 at the door. Talk-in on .75/.15 and .52. For more information or seller pre-registration, contact Ron Egalka K1YHM, 3 Driscoll Drive, Framingham MA 01701, or phone (617)-877-4520.

RALEIGH NC APR 12

The Raleigh Amateur Radio Society is sponsoring its ninth annual hamfest on Sunday, April 12, 1981, at the Crabtree Valley Mall, US 70 West, Raleigh NC. Activities begin at 9:00 am. General admission is \$3.50. There will be many prizes, including a first-prize choice of a Kenwood TS-130S HF transceiver and PS-30 12-volt power supply or an IC-251A multi-mode 2-meter transceiver with Mirage B-108 80-Watt amplifier. Second prize is a triband beam; third prize is a heavy-duty CDE rotor. The drawings will be held all day Sunday. A covered flea market will also be featured. There will be a hospitality room from 7:00 pm to 11:00 pm on Saturday. Talk-in on WR4ACF 146.04/ 146.64 and WR4AOE 146.28/ 146.88. For additional information or reservations, write to RARS Hamfest, PO Box 17124, Raleigh NC 27619.

WAUKEGAN IL APR 18

The Civil Air Patrol, Waukegan Squadron, will hold its first annual Spring Hamfest on April 18, 1981, from 0700 to 1700, at the Lake County Fairgrounds, IL Rte. 20 and US Rte. 45, Waukegan IL. The donation is \$2.00 and tables are \$1.50 on a first-come basis. Features will include a large indoor flea market, refreshments, and free parking. Talk-in on 146.94. For more information, call (312)- 244-2134, or send an SASE to W9NXR, 637 Emerald, Mundelein IL 60060.

DAYTON OH APR 24

The 12th annual B+A+S+H will be held on Friday night of the Dayton Hamvention, April 24, 1981, at the convention center, Main and Fifth Streets, Dayton OH. Parking is available in adjacent city garage. Admission is free to all. Sandwiches, snacks, and a COD bar will be available. Live entertainment will be provided. Awards include a new synthesized HT. For further information, contact the Miami Valley FM Association, PO Box 263, Dayton OH 45401.

SPOKANE WA APR 25

The Inland Empire Amateur Clubs will sponsor a swapfest at the Floral Building at the Spokane Interstate Fairgrounds, Spokane WA, on Saturday, April 25, 1981, beginning at 9:00 am.



WELLESLEY MA APR 18

The Wellesley Amateur Radio Society will hold its annual auction on Saturday, April 18, 1981, beginning at 11:00 am, at the Wellesley High School Cafeteria, Rice Street, Wellesley MA. Doors will open at 10:00 am. Talk-in on .60/.03, .04/.64, and .52. For further information, contact Kevin P. Kelly WA1YHV, 7 Lawnwood Place, Charlestown MA 02129.



The "Communications Extender" series from Valor promises the most exciting new products you can own this year! Mobile antennas are 5/8 wavelength design power rated at 200 watts. Adjustable whips allow field tuning for optimum VSWR, typically 1.5:1 or less at resonance. "COMM-X" has a typical gain of 3dB over 1/4 standard, too. Made in U.S.A. with quality long-lasting materials.

MODEL	FREQ.	LENGTH	
CX-144	144-148MHZ	52"	
CX-220	220-225MHZ	35"	
	See you at Dayte	on Hamvention	, April 2



See you at Dayton Hamvention, April 24-26, 1981 VALOR ENTERPRISES, INC. 185 West Hamilton Street West Milton, Ohio 45383 (513) 698-4194 or 698-4195 Outside Ohio: 1-800-543-2197

NNNNN X HA

HAVY IN THE

CX-220

Admission and exhibit space are free. Flea market tables are \$5.00 per 4' x 8' table. Features include an auction, contests, raffles, old and new gear, a YL's corner, a snack bar, a Dixieland band, and commercial and noncommercial displays. Talk-in on 146.34/.94 and 146.52. For reservations for tables, exhibit space, and/or a free RV site (without electrical hookup), write Swap Fest, c/o Jan Thiemann KA7DDU, 7803 E. Mission, Spokane WA 99206.

MOUNT PLEASANT TX APR 25

The Mount Pleasant High School Amateur Radio Club will sponsor an indoor swapfest on April 25, 1981, at the Mount Pleasant High School campus, Mount Pleasant TX. Doors will be open from 7:00 am to 3:00 pm. Admission is free and table space is \$3.00. Door prizes will be awarded. Talk-in on 146.34/ .94. For further information, contact Scott Redfearn N5BQG, Box 105, Mount Pleasant TX 75455.

AMBOY IL APR 26

The Rock River Amateur Radio Club will hold its 15th anstarting at 8:00 am. Camping space will be available at a nominal charge. Six-foot display tables are \$5.00 each and tickets are \$1.50 in advance, \$2.00 at the gate. Talk-in on .37/.97 and .52. For full details, contact Charles (Chuck) Randall W9LDU, 1414 Ann Avenue, Dixon IL 61021, or phone (815)-284-6380.

APR 26

The Middlesex Amateur Radio Club will hold its first annual indoor flea market on Sunday, April 26, 1981, at the Wayland High School Commons building, located on Rte. 126, between Rtes. 30 and 20, Wayland MA, from 10:00 am to 4:00 pm. Admission is \$1.00 at the door and ample off-street parking is available. Advance reservations for tables are \$6.00 each and at the door \$7.50 each on a first-come-first-served basis. The doors will open at 9:00 am for setups. Talk-in on 147.96/.36 and 146.52. For table reservations, contact Irving Geller WA1CDW, Apt. 8422A, 1450 Worcester Road, Framingham MA 01701.

JACKSON MS

2:00 pm on April 27, 1981, at the Raymond Road National Guard Armory, off Interstate 20, Jackson MS. Activities will include dealers, forums, a flea market, prizes, and YL prizes. Admission is free. Swap tables will be \$5.00 each day. Talk-in on 146.16/.76, 146.52, and 3987.5. Food will be available at the site on both days. A banquet will be held Saturday night at the Holiday Inn-Southwest. Please make reservations for both the swap tables and the banquet in advance. For more information, contact Nita Stone N5AGV, Rte. 1, Box 157, Brandon MS 39042, (601)-825-2060.

WOODBRIDGE NJ MAY 2

The DeVry Technical Institute Amateur Radio Club (WA2MDT) will hold its fifth annual amateur radio and computer flea market on May 2, 1981, at DeVry Technical Institute, 479 Green Street, Woodbridge NJ. The flea market will begin at 9:00 am and for those who wish to set up tables, a fee of \$3.00 will be charged. Talk-in on 146.520 beginning at 8:00 am. For further information, call Frank Koempel WB2JKU at 634-3460 or Steve Hajducek KA2IFX at 727-5962. The dealer space charge at the door is \$30.00 for the weekend for a 10 x 12 space. The advance reservation charge is \$25.00 and must be received by April 1, 1981. The dealer charge also includes security and admission for five employees. There are approximately 40 RV spaces with complete hookups renting for \$5.00 per night inside the fairgrounds. Motels are available nearby. Dealers can set up anytime after Friday noon or after 6:00 am Saturday and Sunday. Advance reservations or further information can be obtained by writing Mary S. Biggs KA4EXP, Secretary-Treasurer, Tri-Cities Hamfest, PO Box 3682 CRS, Johnson City TN 37601, or phoning either (615)-928-1818 or (615)-282-1711-x380.


GREENVILLE SC MAY 2-3

The Blue Ridge Amateur Radio Society will hold its annual hamfest on May 2-3, 1981, at the American Legion Fairgrounds, Highway 25 bypass, Greenville SC. On Saturday, FCC exams will be given at Greenville Tech from 10:00 am till 3:00 pm. Other features will include dealer exhibits, inside flea markets, chicken/pork plates, prizes, overnight RV parking, and motel rooms available at the Ramada Inn (1-800-228-2000).

nual hamfest on April 26, 1981, at the Lee County 4H Center in Amboy IL, one mile east of the junction of Rtes. 52 and 30, 10 miles south of Dixon IL. There will be free coffee and donuts

APR 26-27

The Jackson Amateur Radio Club will host the ARRL Mississippi State Convention from 12:00 noon to 5:00 pm on April 26, 1981, and from 8:00 am to



I'm looking for any information about a typewriter, a Singer Flexowriter type 2309, manufactured by the Business Machines Division in the mid 60s. The typewriter has tape punch and tabulate options.

I need especially information on how to interface the typewriter to a Z-80-based microprocessor system, electrical and logical diagrams of the typewriter, or the postal address of the Singer Company. I'm ready to bear the expenses for copies and for mailing. Thank you very much for any help.

Dominikus Maisl DF6TQ Wehrstrasse 37 7320 Goeppingen Federal Republic of Germany I am in need of a schematic diagram and operating manual for an Eico model 425 oscilloscope, produced in the 1950s. I'll be glad to pay copying costs. Thank you.

Ed Danielczyk K9SXU 9 Lloyd St. Cary IL 60013

I'm looking for information on the replacement of the 7360 balanced modulator in a Yaesu FTDX-560 with solid-state unit. This is due to the current price here of \$26 (Australian) for the tube. Thank you.

> David B. Simpson VK4VHR PO Box 2311 Mount Isa 4825 Queensland, Australia

MEADVILLE PA MAY 2


The seventh annual Northwestern Pennsylvania Hamfest will be held on May 2, 1981, at the Crawford County Fairgrounds, Meadville PA. The gates will open at 8:00 am. Admission is \$3.00; children under 12 will be admitted free. Indoor table spaces are \$5.00 per space and outdoor car spaces are \$2.00. Bring your own tables. Refreshments will be available. Commercial displays are welcome. Talk-in on .04/.64, .81/.21, and .63/.03. For information, write CARS, PO Box 653, Meadville PA 16335, Attention: Hamfest Committee.

GRAY TN MAY 2-3

The Bristol Amateur Radio Club, the Johnson City Amateur Radio Association, and the Kingsport Amateur Radio Club will hold their first annual Tri-Cities Hamfest on May 2-3, 1981, at the Appalachian Fairgrounds, north of Johnson City (off Highway 137), Gray TN, from 9:00 am to 5:00 pm on Saturday and from 8:00 am to 4:00 pm on Sunday.

PENNS PARK PA MAY 3

The Warminster Amateur Radio Club will hold the 7th annual Ham-Mart on Sunday, May 3, 1981, from 9:00 am to 4:00 pm (rain or shine) at a new location, Middleton Grange Fairgrounds, just minutes from I-95 or the Pennsylvania Turnpike on Penns Park Road, Penns Park PA. Featured will be door prizes, plus a grand prize to be drawn at 3:00 pm, a flea market, a free FM Clinic, and an auction. There will be refreshments, rest rooms, and shelter available. Registration is \$3.00 per person, which includes one ticket for door prizes. YLs, XYLs, and children under 14 will be admitted free. Seller (tailgater) spaces are \$2.00 (with tables available). Talk-in on 146.52 or WARC 147.69/.09. For additional information, write WARC, PO Box 113, Warminster PA 18974, or call Mark Hinkel WA3QVU at (215)-657-7295.



from page 14

only once for each team. When DX/WK partners contact each other it counts as a double multiplier. Final score is the sum of QSO points times the total multiplier.

AWARDS:

Extraordinary certificates will be issued to the highest individual score, DX/WK teams, YL/OM teams, and score for highest single operator category. Regular certificates to the highest state, country, and Canadian province winners.

ENTRIES:

Logs must show date/time (GMT), RS, SSBer number, partner's call, mode of operation, a band, and period of rest time. Summary sheets show number of states, Canadian provinces, countries, YL/OM teams, DX/WK teams, and partner contacts. All entries must be postmarked by May 15th.

in their operation and need not file. Single-operator category members are eligible unless entered with teams. Non-members enter single op only! DX/WK teams consists of a DX and WK member. The team score is the sum of both partners. Score to be determined when both logs are received. When only one log is received, credit will be given as a single operator. YL/OM teams consist of one YL member and one OM member who are related: husband/wife, father/daughter, mother/son, brother/sister. Operation must be from the same QTH, using the rig with his/her own call.

HELVETIA CONTEST 1500 GMT April 25 to 1500 GMT April 26

Use all bands, 1.8 to 28 MHz, on CW or phone. Each station can be worked once per band regardless of mode.

California de la California del Calendor

RESULTS

1980 SARTG WORLDWIDE RTTY CONTEST

Single Operator-	-Class A
ISFUE	350,900
I7FKO	278,760
SM6ASD	215,670
W3FV	215,040
G3HJC	195,500
Multi Operator-	-Class B
I5MYL	324,360
OE9ERI	244,720
G3UUP	210,540
OK3KFF	137,550
OH2ZY	128,040
Shortwave Listener	rs-Class C
G8IZD	227,525
H. Ballenberger	164,755
Y2-2814/M	140,400
G8CDW	96,960
K. Wustner	86,790

RESULTS

1980 CAN-AM CONTEST

Trophy Winners

Canadian Combined Champion: John Sluymer CZ6OU American Combined Champion: David Hachadorian K6LL/7 Canadian Phone Trophy: Doug Freestone XJ5UF American Phone Trophy: Jack Webb W5JW Canadian CW Trophy: Graham Williams VE2WA American CW Trophy: Trey Garlough WN4KKZ Canadian Multi-Op Champion: Prince George CC VE7ZZZ American Multi-Op Champion: Stan Griffiths W7NI Club Competition: The Other Club (Wash., B.C.)

Any member desiring to enter the DX/WK team category should immediately send request to: Lyle F. Shaw KC4LF, 6329 Fairway Blvd., Apollo Beach FL 33570. For record purposes, requests should be made in writing. In the week preceding the QSO party, members wishing a partner may request one through system controls on SSBers daily systems. No team assignments will be made after the party begins.

YL/OM teams are self-evident

EXCHANGE:

RS(T) plus three-figure serial number starting at 001. Swiss stations will also give their canton.

SCORING:

Each contact with an HB station counts 3 points. The multiplier is the sum of Swiss cantons worked on each band, 26 maximum per band. Final score is sum of QSO points multiplied by the sum of cantons worked on each band.

ENTRIES AND AWARDS:

Certificates will be given to the highest scorer in each country. USA and Canadian call areas are considered as separate countries. Logs must be postmarked not later than 30 days after the contest and sent to: TM USKA K. Bindschedler HB9MX, Strahleggweg 28, 8400 Winterthur, Switzerland.

Canton abbreviations are: ZH,

BE, LU, UR, SZ, OW, NW, GL, ZG, FR, SO, BS, BL, SH, AR, AI, SG, GR, AG, TG, TI, VD, VS, NE, GE, and JU.

H26 Award—for contacts made after January 1, 1979: Send a list and QSL for each of the 26 cantons worked on CW and/or phone, RTTY, and SSTV to: Walter Blattner, Postbox 450, Locarno 6601 Switzerland.



Three years ago, you published a letter from us asking for hospitality on our visit to California. Thanks to you, we made many new friends and had a marvelous time.

We plan another visit to the U.S. this August and want to spend a few days in Washington DC, where we don't know anyone. If any family can offer hospitality for 3 to 4 days, we would be glad to reciprocate and offer our home for a visit.

We are an easygoing, adaptable couple in our mid-thirties who enjoy meeting people and dislike formal hotels. Michael is an electronics engineer, a ham, and a pilot. I am a children's nurse.

We live in a beautiful and historic part of England, about 2 hours from Edinburgh and the Lakes District, and about 3 hours by train from London. We love visitors and meeting people, so I am sure this vacation will be as great as our last.

Pat and Michael Stott "Wellview" 12 Castle View, Ovingham England NE42 6AT

I heard from a friend that there was a Dungeons and Dragons net on 20 or 40 meters and I would appreciate any info on this. Thanks.

> Al Fogleson KA8HFS 1654 Dyson Muskegon MI 49442

I'm searching for a Collins 32S1 transmitter in any condition that is not being used and is cheap. State condition and price.

> H.F. Schnur 115 Intercept Ave. North Charleston SC 29405

I'm looking for a Collins KWM-2-to-KWM-2A conversion kit, Collins main tuning knob (553-5787-003), and quad antenna spreaders.

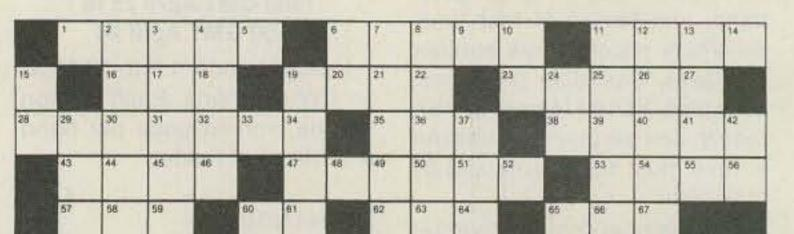
> Hobie Steele Rte. 3, Box 273 Cambridge MD 21613 (301)-228-7595



from page 34

- 6) Soviet jamming stations, intent on keeping "undesirable" broadcasts from being received in their country, legally identify themselves on CW.
- 7) Radio Berlin International operates from West Berlin.
- The Voice of America is prohibited by Congress from broadcasting in any language but English.
- There is a shortwave broadcast band allocated at 11 meters.
- 10) Radio Peace and Progress is a Soviet shortwave station.
- 11) "Suomen Yleisradio" broadcasts from Samoa.
- 12) SINPO is an acronym for the Special InterNational Programming Organization.
- 13) "The Graveyard" is the SWL's nickname for 40-meters.
- In many countries, you have to be an SWL before you can become a ham.
- 15) The International Frequency

F)	Effect of Radio Moscow report about Soviet farming on lis- teners	-				
G)	Element missing from Radio	19	27	32	64	
	Moscow's news programs	10	14	1	33	63
H)	Famous army radio station	53	35	49		
1)	Woodpecker's alleged pur- pose					
15		55	24	25	39	38
J)	SWLs throw this when a rare station is QRMed	-	_			
K)	Engineering society	43	66	3		
	neggine in the master second to a	29	54	6	45	
L)	What Germans call East Ger- many					
		37	40	57		
M)	Spanish "I"	61	20			
N)	Iraq amateur prefix	11	26			
O)	Number of megahertz in SWL 90-meter band					
P)	RTTY press station's test let-	21	22	23	56	47
	ters					
Q)	Your author's former call suffix	44	34	-		
		7	30	52		



- List is a publication listing in five volumes all of the world's radio stations.
- 16) The "Worldwide TV-FM DX Association" is an organization specializing in VHF-UHF SWLing.
- Some countries require SWLs to license their receivers.
- WCC in Chatham MA, broadcasts news reports, in CW, on 6.376 MHz.
- Many ship stations have the same type of four-letter callsigns as broadcast stations, e.g., KXXX.

The U.S. AM broadcast band has only 23 channels.

ELEMENT 5—HAM ACROSTIC

Guess the words defined and write them over the numbered dashes. Next, place each letter in the correct square in the puzzle. The black squares show word endings. The completed puzzle will form a statement relating to shortwave listening. (Illustration 2)

A)	Medium-wave antenna			_					
-		28	50	42	51				
B)	"The East is Red"	65	9	11	2	67			
~		05	9	41	4	01			
C)	A shortwave station's								
	"tongue"	0_0	-	NULL.	_	110	1122		ALL N
	-	5	13	36	8	48	16	17	46
D)	Jammers produce this								
-,		59	18	4	15	31			
E)	Old-style receiver component.			2.0	10	• •			
-/	old style receiver component.	62	58	60	12				
		02	00	00	12				

Illustration 2.

THE ANSWERS

Element 1:

See Illustration 1A.

Element 2:

1-J, 2-S, 3-P, 4-F, 5-M, 6-I, 7-U, 8-R, 9-A, 10-T, 11-N, 12-B, 13-O, 14-D, 15-L, 16-G, 17-Q, 18-C, 19-E, 20-H.

Element 3:

(Reading from left to right) utilities, broadcast, tropicals, clandestine; band, domestic, program, listen; music, religious, interval, language; government, propaganda, engineer, overseas; calibrate, foreign, relay, static.

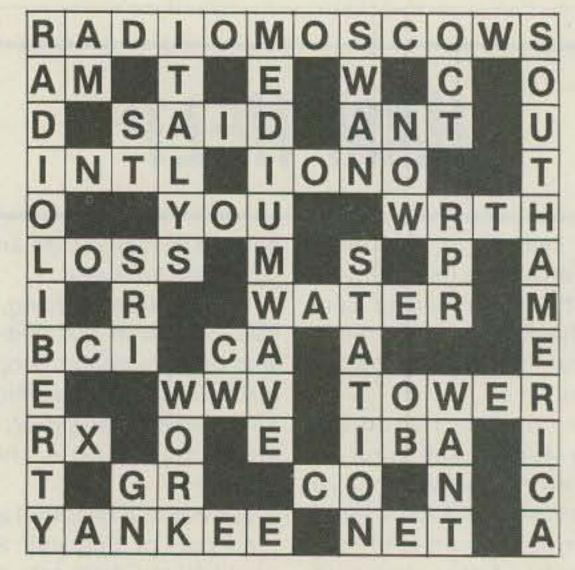


Illustration 1A.

118 73 Magazine • April, 1981

Element 4:

- True—In a series of experimental transmissions during November, 1980. More SSTV broadcasts may take place this year.
- True—Aren't they thoughtful!
- 3) False-WYFR and KGEI, among others, are privately owned.
- False—They're commercial stations transmitting business or safety traffic.
- True—Radio energy from the giant planet can be detected at those frequencies with the proper receiving gear.
- 6) True-Ironic, isn't it?
- 7) False-East Berlin.
- False—Like most international broadcasters, the VOA transmits in dozens of languages.
- 9) True-25.600-26.100 MHz. Just below you-know-what.
- 10) True-Peacefully progressing toward what?
- 11) False-It's Finnish for Radio Finland.
- 12) False—It's a reception report form, similar to the amateur RST system. The letters stand for: Signal, Interference, Noise, Propagation, and Overall merit.
- 13) False—It's the term applied to the upper end of the U.S. AM broadcast band where many low-powered stations are grouped.
- 14) True—This is especially true in many eastern European countries where SWLs must obtain a certain number of amateur QSLs before they're allowed to transmit. So answer those SWL QSLs!
- 15) False—Amateur, maritime, experimental, and a few other types of stations aren't listed, but just about everyone else is. The ITU publishes it.
- 16) True-You can write them at PO Box 97, Calumet City IL 60409.
- True—As a matter of fact, most countries slap a fee on radios and TVs—a way of raising revenues to subsidize government broadcasting.
- 18) True-Great code practice.
- 19) True-Confusing, isn't it?
- 20) False—One hundred and seven channels, but more are on the way as soon as the FCC can add more by pushing existing stations closer together.

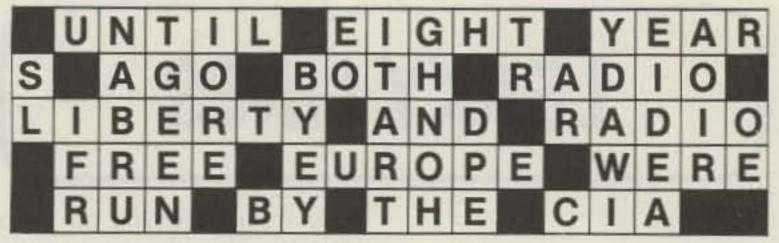


Illustration 2A.

SCORING

Element 1:

Twenty points for the completed puzzle, or 1/2 point for each question correctly answered.

Element 2:

One point for each station you matched to its QTH.

Element 3:

One point for each word unscrambled.

Element 4:

One point for each correct answer.

Element 5:

One point for each correct definition. Give yourself 10 extra points if you deciphered the message.

Rate your SWL skills as follows:

- 1-20 You listen to shortwave on a radio purchased from a sidewalk vendor. Can sometimes hear Radio Moscow.
- 21-40 You write weekly letters to "DX Mailbag" and are deeply thrilled when you hear your name announced on the air.
- 41-60 You monitor Radio Warsaw while working Novices on 40.
- 61-80 You log countries by the dozen and are the object of extreme envy from your peers.
- 80-100 + A real pro. You're probably interviewed by Dan Rather for your interpretation of foreign broadcasts during world crises.

Element 5: See Illustration 2A.

Next month: ARRL



I am trying to locate lcom 22As, 215s, or similar radios—in working condition—that can operate just above and just below 2 meters (for MARS and similar applications).

Jim McCallum WB6INJ 10051 Perdido St. Anaheim CA 92804

I need some help learning to speak Nynorsk, the "other language" spoken in Norway. I have some books and can get along fairly well in Riksmaal, and now it's time to learn Nynorsk.

Perhaps there are amateurs living in the USA who speak this language or one of its dialects. I would like to arrange a weekly sked on 75 or 40 SSB to help get this pronunciation straight not to mention the grammar. Drop me a line and we'll work up a sked.

Tusin takk og paa gjensyn! Nils R. Bull Young WB8IJN 920 Greenheart Drive New Carlisle OH 45344

I need the manuals for and any details on converting the Heathkit HW-29A and Lafayette HE45a 6m rigs to FM. I would also like to convert a Gonset IV to FM. I will pay for all expense of copying and mailing.

Richard McCubbin 535 Church St. Portland MI 48875

My hobby is listening to shortwave radio and DXing. I need help because I recently purchased a used Hallicrafters model SX-110 receiver, but have been unable to obtain an operator's manual. If anyone has an operator's manual, please contact me. Thank you.

Edward L. Gafford 221 Royer Court Louisville KY 40206

I am interested in hearing from Field Day 2 owners about what kind of results the unit gives with less than perfect code, sloppy code, QSB, QRM, etc.

Berand Kirschner WBØYCQ 4439 Jupiter Drive Riverside CA 92505

I am looking for a crystal-controlled CB rig which has 4 to 6 or more channels and separate crystals for transmit and receive, in LA or Orange counties.

> Al Gordon 1726 Spreckels Lane Redondo Beach CA 90278 (213)-372-8560

I need information and a service manual for the Heathkit® DX-100 transmitter, and would also like to know of any modifications done on the rig. I'll pay for copying. Thanks.

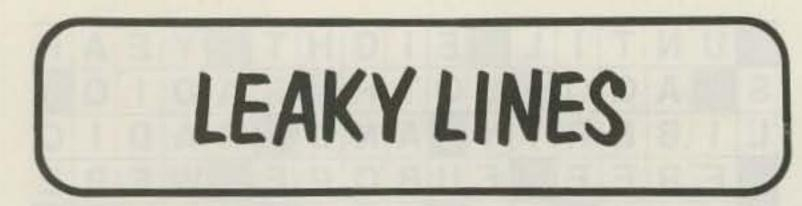
John S. Lee KA4EPR 17401 NW 20 Ave. Miami FL 33055

I'm looking for information on a Northern Radio Company, Inc., F.S. diversity converter, circa 1956. It is a type 174, model 1, serial 180. I believe that this is a terminal unit for RTTY, has a variable frequency shift, and was used in the Air Force. I would really appreciate any help on this.

Gary L. Young N3ALL Box 129 Wise's Grove Road New Brighton PA 15066

Does anyone have any information on building test and calibration equipment for the 2-4 and 3.7-4.2-GHz ranges? Also, what would be the lowest possible cost?

> Lamar Evans II Rte. 1, Box 87C Anacoco LA 71403



from page 18


proper examination. Why propose quantitative growth while running the real risk of a reduction in quality?

Why should the back door be opened for unqualified persons to slip through and get amateur privileges? No one stops anybody from becoming an amateur. Why should a special route be opened for those who are unwilling to exert enough effort to earn the privilege?

And although the ARRL appears to be viewing the matter from the position that it will act in accordance with the wishes of the membership, it is very

clear that in raising uncertainty about it at all, instead of opposing it from the outset, it is placing ham radio in possible jeopardy. By expressing unqualified opposition at once, the League would have served notice that it believes the Commission grievously wrong. And it is about time that someone stood up to the FCC for a change. Many FCC proposals in recent years have shown rather clearly that the Commission is not overly impressed with the necessity of safeguarding the continued existence of amateur radio, at least not as we have known it.

I believe that the digital licensing proposal is one of the most dangerous ever made, and I exhort all amateurs to ponder well what it can mean in terms of the survival of our hobby. It must be resoundingly opposed, and ARRL directors must be made aware that their constituents are solidly against it. Our League must take a position consistent with the wishes of its membership, for if it fails to do this, it no longer deserves to be considered the leading representative body in ham radio.



from page 44

tor Service, and radio communications throughout Australia in general. Today, thanks largely to the efforts of John Flynn, every cattle station and settlement in the Australian outback has radio communications.

Flynn spent his whole working life in the outback helping others, no matter what nationality or color. Last year was the 100th year since the birth of John Flynn, and the Alice Springs Community College Radio Club had 2,000 certificates printed in memory of this great man. To qualify, all VK stations must make three contacts with Alice Springs club members; all other stations of the world must log at least two contacts with Alice Springs club members. The award is also available to SWL stations who can log at least 3 station contacts heard. There are no band or mode restrictions for the award. Listen for VK8s. the Awards Manager. All funds generated by this award will be given to charity. Send your application to: ASCCRC Awards Manager, PO Box 2953, Alice Springs, Northern Territory, Australia 5750.

VK8 OUTBACK AUSTRALIAN AWARD

My thanks goes to Laurie Day VK8LD for forwarding the latest details about the very popular VK8 Outback Australian Award.

To qualify for the award, applicants must make contacts with members of the Alice Springs Community College Radio Club. VK stations and SWLs must contact at least 6 club members; all others must make a minimum of 3 club member contacts. To be valid, all contacts must have been made after December 1, 1979. There are no band or mode restrictions. quest with 3 IRCs or \$1.00. Fees for the award are: \$2.00 for VKs; \$2.50 for DX stations. Forward your list of contacts, verified by two fellow amateurs, to The Awards Manager, VK8 Outback Australian Award, PO Box 2953, Alice Springs, Northern Territory, Australia 5750.

HAMVENTION STATION

WD8EOL and W8ILC have informed us that special-event station W8BI will be operating from the Dayton Amateur Radio Association's communications van on Hamvention days, April 24, 25, and 26, 1981. Special **Dayton Hamvention certificates** will be sent to anyone contacting W8BI who sends a large stamped envelope. Send QSL to W8BI (special event station), P.O. Box 44, Dayton OH 45401. Frequencies: 14.295, 7.230, and 7.125 (CW). Times: Friday, April 24, 1800-2200 UTC; Saturday, April 25, 1400-2200 UTC; and Sunday, April 26, 1400-1800 UTC.

Amateur operators worldwide are encouraged to participate in recognizing the achievements of such a radio pioneer. The Automation of the Automati

To apply, have your contacts with the VK8s of the Alice Springs club verified by at least two radio amateurs or a local club secretary. Keep in mind that the same station may be worked more than once if the contacts are separated by 24 hours.

Enclose your application along with a donation of \$3.00 to

A list of club members can be obtained by sending your re-

W2NSD/1 NEVER SAY DIE editorial by Wayne Green

involved with things like hi-fi, car stereo, calculators, digital watches, radar detectors, television sets, VTRs, and dirty-movie video cassettes. They had one whole room devoted to porno cassettes!

There were a few microcomputer exhibits...such as the new H-P personal computer system, the new color Commodore system, T.I., Atari, Mattel, Bally, NEC, Casio, Panasonic, Quasar, APF...etc. Apple wasn't there, but I did run into Steve Jobs, who recently became a multimillionaire when the Apple stock went on the market. Every

from page 8

Like anything else, if you are going to make money at gambling you should know more than the information you get in *Reader's Digest*. The fact is that there are a number of very good books on the subject of gambling...and on how to win. The further fact is that if you know how to gamble and have some experience, you can win consistently. I'm not just talking about counting the cards at 21, which is old hat by now...I'm talking about craps.

Not having done my homework...and not really having much time...l avoided the gambling this trip.

CES has nothing whatever for the ham business. It is mostly

DXPEDITION CALENDAR

To better serve our readers we are considering beginning a DXpedition Calendar. If you are interested in having your operation included in this listing, please include locations, dates, callsigns, frequencies, operating hours, QSL info, etc., along with the name of a person to contact if there are any questions about the operation.

Please send your DXpedition info to Editorial Offices, 73 Magazine, Pine Street, Peterborough NH 03458, attention: DX Calendar.

NET OPERATIONS

We would like to accumulate a list of active nets and their purposes for a possible directory. If you are interested in having your net operation listed, type or print (neatly) its particulars (purpose, dates, frequencies, etc.) along with the name of someone to contact should there be any questions. Depending on the response, a very comprehensive special-interest directory could result.

If you would like to participate, write to Editorial Offices, 73 Magazine, Pine Street, Peterborough NH 03458, attention: Net Operations.

time the Apple stock drops one point he loses about \$5 million...how'd you like to be in that position?

A lot of the consumer electronics magazines were there. I got to see a recent issue of S-9 ... now shrunk to 72 pages, with just 12 pages of advertising ... even thinner than onComputing, with its 15 pages of ads. CB Magazine is really looking good, with its increased ham orientation...thus encouraging CBers to move on into hamming. Gordon West, the CB editor, has rebounded well after his experience with the ARRL. Apparently the shafting was discussed at length at SAROC.

WEST QUESTIONS

Since a lot of amateurs get all bent out of shape at any mention of the League, let's steer clear of that organization entirely. Besides, I'm really sick of

HAM LICENSE CLASSES

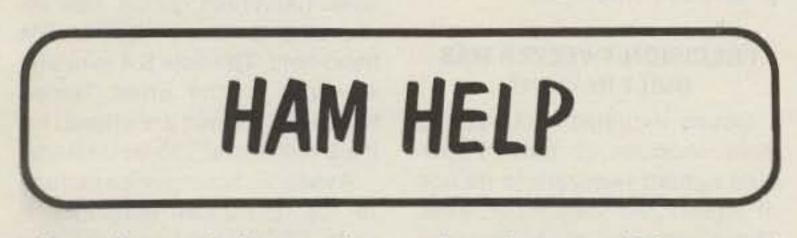
If you or your club are giving or planning to give code and theory classes, please let us know. Include dates of each session, license classes taught, and the name of someone to contact for complete information. With this, we can perhaps direct an aspiring amateur to a nearby class. More than one ham has been asked about helping a beginner or a ham who wishes to upgrade and was unaware that the club across town was having classes.

If you would like to have your classes listed, please write to Editorial Offices, 73 Magazine, Pine Street, Peterborough NH 03458, attention: License Classes.

hearing the old saw that I am anti-League. I'm anti the bad guys, no matter where they are ... in Washington, Newington, or Oregon.

Now, to cases. Gordon West, the editor of CB Magazine, recently ran for office in a national club and was refused the right at the last moment to have his votes counted by that club's general manager. Attempts at

getting a rational explanation of this weird and seemingly dictatorial move have so far been frustrated. Please then consider this a general call: If anyone in the readership of this magazine knows the real reason for this move, please write it up so it can be published. Please send this information to all ham magazines and let's see which have the guts to print the facts.



R390A military receiver. I will pay for copies or pay postage both ways. Thank you very much.

> Harold Sherven KA9BPS 951 Christina Court Plainfield IN 46168

is located in lower Manhattan near 14th St. Thank you.

> **Timothy O'Neill, President** Xavier High School ARC 1753 Ryder St. Brooklyn NY 11234

am in need of a service manual on military transmitter T368D/URT. I will copy and return or possibly purchase outright. Thank you.

A. K. Seput KA2AYS **258 Hillside Avenue** Palisades Park NJ 07650 (201)-461-9169 after 7:00 pm

Can anyone help me locate information on a Harrison Laboratories model 510 regulated power supply (0-36 V, 10 A)? A manual or schematic would help and I will gladly pay for reproduction costs. Many Thanks.

James O. Dickinson W4LLF 1408 Monmouth Court West Richmond VA 23233

I need a manual for an Eico capacitance meter, model 955. I'll pay for photocopying or will copy and pay postage both ways. I also need a power transformer and/or schematic showing power transformer for a Hallicrafters SX-9 receiver. State cost of transformer in first letter, please. All letters or calls answered. Call collect.

Ernest C. Wankowski KB5OJ 5510B Follett Road Fort Sill OK 73503 (405)-248-6630 after 1800 CST

I need a copy of the manual for the National NCX-3-an original or photocopy would be fine. I'll pay costs.

> W. Dennis W1WA Box 1103 Marblehead MA 01945

All Armenian amateur radio operators interested in getting together on the ARARAT Net, please contact me for sked and information.

Stefan Karadian N8BGD 7127 Brookridge Drive West Bloomfield MI 48033

Wanted are any of the Collins speakers, models 312A-1, 312B-1, or 270G-3, along with a Collins gear-reduction knob like that used on the 75A series of receivers and KWS-1 transmitters. Also desperately wanted is a copy of the instruction and/or service manual for a Roberts 770X tape recorder. Will pay cash to have manual copied or would take a used book with all pages. Many thanks.

> Ciano R. E. Strachan C6ANI PO Box N4106 Nassau NP, Bahamas

I need operating manual number TM11-5820-358-10 for the

I need information and a schematic for a Golden Falcon model 150 power amplifier. I need to know frequency ranges and any other information.

E. L. Sandefur N6DSZ 17711 Van Buren St., #E Huntington Beach CA 92647

Is there anyone out there who can lend or copy the circuit diagram and other info for a model 830 oscilloscope-wobbulator made by Triumph Manufacturing Co., Chicago, Illinois (1950 or earlier)? Thanks.

> Ladd Sajor W2KGV 767 Lomas Street Port St. Lucie FL 33452

I am looking for schematic diagrams for the following radios: E.F. Johnson Viking Ranger (maroon and grey case), Navy type CRI-43044 (TBY-6), RT-70, and AM-65 (Mil.)

I am also looking for someone with at least a General class license who is willing to give the Novice test to 6 or 7 people. I and a few other club members do not have licenses and we have been waiting to take our tests for a long time. The school

I am looking for RIT mods for the Heath HW-8 CW transceiver and the Heath HW-32 20m Single Bander. I would also be interested in other mods. Thanks.

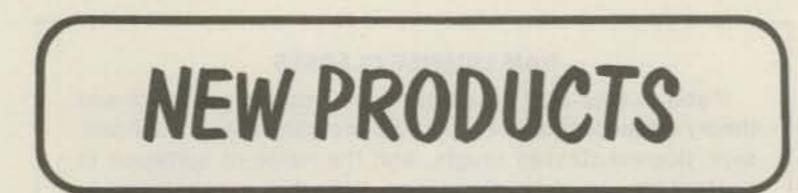
Bill Graham N8BMK Box A223A, Rt. 5 Paris KY 40361

Any amateur who is a current or former member of the United States Army Signal Corps who has served with, or been attached to, Royal Signals is invited to become a member of the Royal Signals Amateur Radio Society. Those who wish to apply for membership should write to me for application forms and further details.

Capt. J. Cooper G3DPS Vice-President, RSARS "Beirnfels", Old Odiham Road Alton, Hants GU34 4BP, England

I need meter and maintenance instructions with parts list for a TS-375A/U vacuum-tube voltmeter. I also need an oven (Ref. S-105) with or without 5-MHz crystal for a TS-186D/UP frequency meter.

Elmer H. Melvin WA8DJY 5050 New Market Rd. Hillsboro OH 45133



from page 38

paddles and it's ready to go with automatic and programmable memories. It has iambic operation and dot-dash memory.

Five-level Baudot is transmitted at 60 wpm. RTTY and CW ID are provided via the ID button and message A. Carriage return, line feed, and letters are sent automatically on the first space after 63 characters on a line. All up and down shift is done automatically. A down shift occurs on every space to quickly clear any garbles in reception. The Baudot mode also includes all applicable features of the CW mode.

In the ASCII mode, transmission speed is 110 baud. Both upper and lower case are generated, and all the features of the Baudot mode are included here also.

Controls and keys on the 494 are positioned logically and labelled clearly; pots are used for speed, volume, tone, and weight because they are easier to use than keystroke sequences and they remember your settings even if power is lost or turned off.

The MFJ-494 operates on 9-12 V dc or 110 V ac with optional ac adapter. The same keying circuit used in all MFJ keyers is used in the MFJ-494.

Available options for the keyboard include the MFJ-53 and the MFJ-54. The 53 is an AFSK plug-in module. The output of the module plugs into the mic or phone patch jack for FSK with SSB rigs and AFSK with FM or AM rigs.

The MFJ-54 loop-keying, plug-in module is a 300-V, 60-mA, loop-keying circuit that will drive your RTTY printer.

For more information, contact MFJ Enterprises, Inc., PO Box 494, Mississippi State MS 39762; (601)-323-5869. Reader Service number 480.

ELECTRICAL POLLUTION CONTROL

Electrical pollution drives microprocessors bananas! Power line electrical noise, hash, and spikes often cause erratic operation. In addition, severe spikes from lightning or heavy machinery may damage expensive hardware.

Electronic Specialists recently announced the Super Isolator, designed to control electrical pollution. Incorporating heavyduty spike/surge suppression, the Super Isolator features 3 individually dual-pi-filtered ac sockets. Equipment interactions are eliminated and disruptive/damaging power-line pollution is controlled. The Super Isolator will control pollution for an 1875-Watt load. Each socket can handle a 1000-Watt load.

For more information, contact *Electronic Specialists, Inc.,* 171 South Main Street, Natick MA 01760; (617)-655-1532. Reader Service number 486.

PRECISION TWEEZER HAS BUILT-IN LIGHT

Desco Industries has added three models of battery-powered lighted tweezers to its line of electronic assembly aids. These tweezers all have stainless steel blades and are powered by a single AAA battery. A low-cost, plastic-case model is available for working in poorly-lighted field situations. Two stainless-steel-case models are available, one with a straight tip and one with an angle tip.

YAESU FT-902DM

Yaesu has announced an improved version of the FT-901DM, the FT-902DM. While the 902 retains most of the features of its predecessor, several important changes have been made.

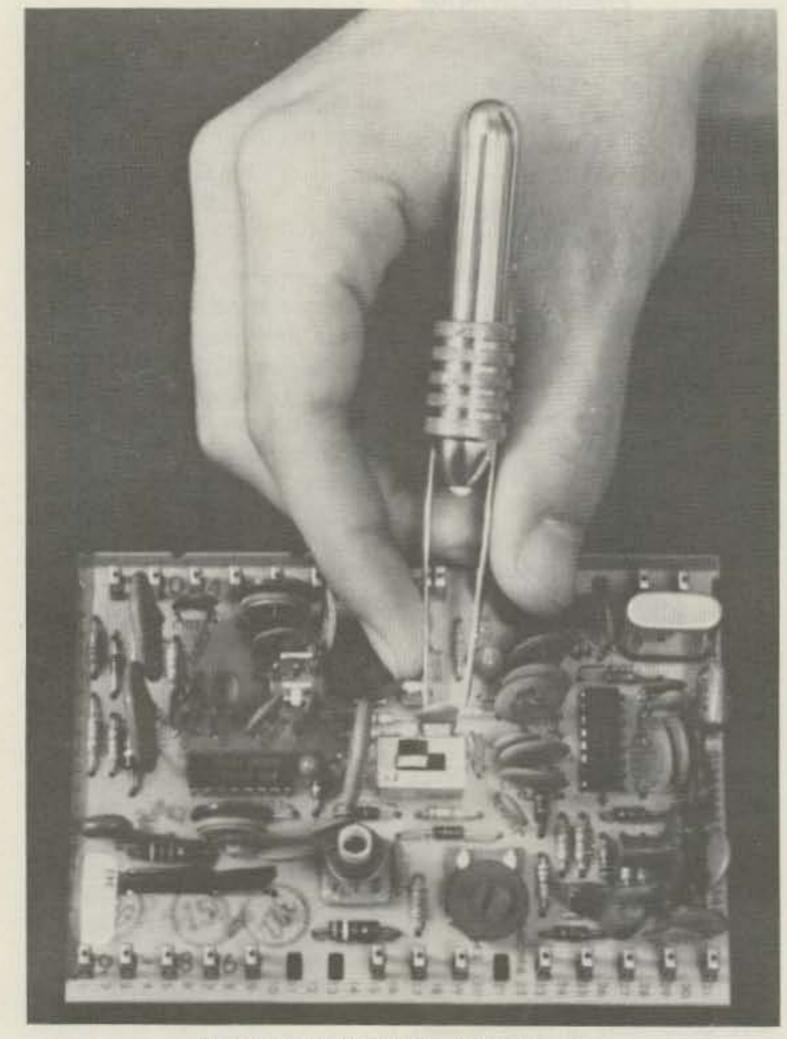
The 902 covers all present and proposed HF amateur bands, including the new WARC bands. The digital frequency readout has been improved to eliminate the need for recalibration when changing modes or bands. The built-in keyer features both dot and dash memories, and the receiver's dynamic range has been improved. Last, but not least, the vfo knob now tunes in the right direction!

For more information, contact Yaesu Electronics Corp., 6851 Walthall Way, Paramount CA 90723. Reader Service number 485.

TEMPO S-4

Tempo, a pioneering manufacturer in the field of synthesized hand-held radios, has announced a new 440-MHz FM hand-held. The new S-4 is nearly identical to the other Tempo hand-helds which are offered for the 2-meter and 220-MHz bands.

Available accessories include 12- or 16-button touchtoneTM pads, CTCSS tone encoder, and a leather carrying case.



Desco Industries' precision tweezer.

For more information, contact Desco Industries, Inc., 351 F Oak Place, Brea CA 92621; (714)-990-3005. Reader Service number 482. For more information, contact Henry Radio, 2050 S. Bundy Dr., Los Angeles CA 90025. Reader Service number 481.

NEW MFJ HF WATTMETER

The new MFJ-814 HF wattmeter/swr meter has a frequency range of 1.8-30 MHz. It reads forward and reflected power on two scales (2 kW and 200 Watts) on a 2-1/2" wide × 1-1/2" high lighted meter (light



The MFJ-814 HF swr wattmeter.

requires 12 volts).

This power meter also reads swr directly and is calibrated up to 6 to 1 swr. Three push-button switches let you switch between power and swr, high and low power, and forward and reflected power.

Eggshell white with black top and sides, the meter measures 6-1/4" × 3-1/2" × 3-1/2".

For more information, contact MFJ Enterprises, Inc., PO Box 494, Mississippi State MS 39762; (601)-323-5869. Reader Service number 484.

NEW MODEL FROM ALUMA TOWER

Designed especially with the ham operator in mind, Aluma Tower's new extra-heavy-duty aluminum tower meets our special needs. All uprights and cross braces are 1" seamless drawn-aluminum tubing with stainless steel aircraft cable connecting the telescoping sec-

tions. The mast is 2" diameter × 8' long and is supplied bolted in place.

Aluma Tower's telescoping construction and tilt-up style enable it to withstand any weather conditions.

For more information, contact Aluma Tower Company, 1639 Old Dixie Highway, Vero Beach FL 32960. Reader Service number 479.

HY-GAIN ADDS THREE NEW **PRODUCTS TO TOWER LINE**

Telex Communications, Inc., has announced the addition of three new products to its Telex/Hy-Gain tower line. The HG-70HD, a new 70-foot (21.3 m), self-supporting crank-up tower, is the tallest of seven towers now offered by Telex/Hy-Gain. The tower is all steel, has four sections, and features an improved guide system providing rigid, close-tolerance structural support while leaving the tube

ends open for complete surface galvanizing and unrestricted moisture drainage. This heavyduty tower was designed for antenna loads of up to 16 square feet (1.5 sq. m) in winds of up to 60 mph (96.6 kmph). The top section is pre-drilled for thrust bearing bolts, and a rotor mounting plate is included.

Hy-Gain has also developed a new electric winch system, model HG-EW, that fits the new HG-70HD as well as the existing 54-foot (16.5 m) HG-54HD and the 52-foot (15.8 m) HG-52SS. The winch control box can be locked, which allows the tower to be secure in either the extended or retracted position. It has a limit switch which prevents a possible overload at the upper stop position. A manual crank is supplied also in the event of an electrical power failure. The HG-EW is equipped with an automatic brake which is always in positive engagement when the

winch is not operating.

This winch system can be converted at any time to remotecontrol operation by adding the new Hy-Gain tower control (HG-EWRC) which has been specifically designed as a modular addition to the HG-EW winch. This remote-control unit allows the operator to raise and lower the tower from a remote location such as a ham shack. The control displays upper and lower limit positions, up or down operating direction, and also provides a fail-safe sensor and indicator which automatically shuts off the winch should extreme side loads affect tower telescoping. Both the winch and the remote control are available for 110- and 220-volt operation.

For more information, contact Hy-Gain, 9600 Aldrich Ave. South, Minneapolis MN 55420; (612)-884-4051. Reader Service number 483.



amateurs calling them. This indicates that the Russians have relaxed their boycott of amateur radio in Israel to the extent of allowing contacts only with non-Israelis operating here. The reason for this is not clear, but it could likely be to avoid bad public relations with American and European hams visiting here. After much deliberation on the problem, the Israel Amateur Radio Club has asked amateurs operating here with foreign callsigns to avoid contacting Soviet stations until the Soviet Union rescinds its ban on contacts with Israeli stations, and to make this clear to the Soviet stations calling them. It sure is a pity that politics raises its ugly head in this area. It should be added, however, that we have no problems contacting the other eastern European countries, but the USSR countries are all missing in the tallies of hams here who have been DXing since 1967. We are still hopeful that one day this condition will be reversed. Hams visiting Israel are invited to use our 2-meter repeaters and meet the boys (and girls, hi) here. We use the European band plan here, and the repeaters are as follows: HAIFA-R0-145.000 in, 145.600 out (1800 Hz tone access); SAFED (upper Galilee)-R3-145.075 in, 145.675 out; BEERSHEBA-R5

-145.125 in, 145.725 out; TEL AVIV-R7-145.175 in, 145.775 out, and JERUSALEM-R9-145.225 in, 145.825 out. Only the Haifa machine requires a tone burst; all the rest are straight carrier access.

from page 24

Peking, and the street next to it was full of shops. One large department store had a department selling only radio parts such as resistors, capacitors, tubes, transistors, etc., for people who wanted to repair their own radios.

They also had a black and white TV on sale for about \$1000 US.

I saw two fairly large telegraph keys but I could not find anyone who spoke English to find out what they were used for.

There was also a shop nearby which sold only TVs. Incidentally, mine in the hotel did not work.

> Fred Barnes WA8PCT Parma OH

ITS UGLY HEAD

It was interesting to read the letter in the July 73 sent to Dr. Zbigniew Brzezinski by Dave Clark K8MPF regarding his proposal to boycott stations in the USSR using the special Olympic prefixes. In the letter, Dave states, "Normal communications with the Soviet U prefixes

should be encouraged since amateur radio does provide a system of direct communication to all parts of the world regardless of political relations."

I should like to point out to your readers that in the case of the Soviet Union this is not entirely true. Since June, 1967, the Soviet authorities have forbidden their hams to communicate with Israeli amateur stations using the 4X or 4Z prefix. Although to my knowledge there has never been an official press release to this effect on the part of the USSR, it is common knowledge here, and a call to a U or an R station or what have you is almost always ignored except for the occasional station who will say "sorry, can't work you," or "no contact." For the Israeli DXer or contest fanatic, this is a serious handicap as this makes it virtually impossible to contact or confirm 19 Soviet Republics (countries) and four zones.

What is interesting is that in the last few years, amateurs visiting Israel from other countries and operating here with their own calls with a slant 4X tacked on the end find themselves besieged in pileups of Russian

Ron Gang 4Z4MK Kibbutz Urim, Israel

VHF CONTESTING

A short note to express my interest in the January article, "VHF Contesting." The appetizer was delicious; now when do you begin the meal? You provided a few details on equipment, antennas, spacings, and just enough to evoke, "yes, yes, go on." So. . . let's have more of the detail so that more of us can learn more and successfully give it a go.

Bob Munsey K6PIU Canoga Park CA

WORK THE WOODPECKER

The January issue of 73 has a couple of items on which I would like to comment.

First is the Woodpecker. When it first came on the air, the DX fraternity on 15 and 20 had a lot of ideas of what might be done to chase it off the ham bands. The "H5H" sequence was one of them, but not very practical for those of us who

73 Magazine • April, 1981 123

don't have keys as part of our ham station or who are essentially lazy. We don't have the power to compete with Radio Moscow to QRM them, but radar depends on receiving an echo for its results and that echo can't possibly be a match for a ham kW beamed in the right direction with a similar signal. All one has to do is tape record a few minutes of the woodpecker and play it back at them!

If all the "tuner uppers" and "pileup" participants would get together on a "Woodpecker's Sunday" and send out the taped signal all over the band at the same time, perhaps they might get the message.

The other is your story, "Over the Hump" and the references to AC4YN. Of course, before the war AC4YN was the legendary contact that you had to work to get Zone 23. Your article mentions Reggie Fox as AC4YN, but I have reason to believe that it was a British Army group operations and that there were others that used the call either before or after Reggie.

I served in Italy during WWII at AFHQ Italy in a combined US Signal Corps/Royal Signals operation, which has made me eligible for membership in the Royal Signals Amateur Radio Society. Currently, there are about ten U.S. hams who belong to RSARS. I got a life membership back when the pound was worth \$1.80.1 get a lot of mileage out of that connection with QSOs with "G" stations. At the time I joined, one of the officers was Sir Evan Neppan G5YN. There was quite a story on Sir Evan in the Society publication, *Mercury*. He was a career officer in the British Army, had operated from exotic spots all over the world, and had been knighted by the Queen. It appears that one of the calls he had held was AC4YN, so you figure that out! I had a nice letter from him when I joined and have worked him on the air.

Col. Edson B. Snow, AUS Ret. Pompano Beach FL



from page 30

ed a measure of additional gain.

Our basic downconverters soon acquired an elaborate "look" which reminded us of a mini-TVRO setup, and we somehow felt we had set new DX records for solid MDS reception in this heavily wooded and mountainous area of the United States. One aspect has definitely proven true: Signal paths which are not line of sight are difficult to predict and use. Raising antenna height to acquire line of sight is often the only logical alternative. Some additional members of our group decided to construct competitive and more expensive downconverters, reasoning that complexity and cost should provide better results. Unfortunately, we did not find that true and had to work like heck to get marginally acceptable results from those units. Our previously acquired knowledge of microwave construction techniques

was also required to supplant marginal instructions used with these units.

Fortunately, however, we all came out winners at the end and except for me, everyone is presently enjoying watching special TV programs. My particular converter works great, but I'm 20 miles, two mountains, and one dense forest from the MDS transmitter. Plans include wrestling a 3.5-foot parabolic dish/downconverter setup to the top of an 80-foot pine tree and adding a second TV tuner between the converter and the television for additional gain. We're not giving up yet! In conclusion, the Universal Communications downconverter kits have proven their worth and are very reliable units. If you would like to get your feet wet in microwave, MDS, or weather satellite reception, these units are a good starting point. At the present time, I'm also considering the feasibility of modifying a unit for TV satellite reception. A number of additional items also will be required, but a working system for under \$400 looks very promising.

The original downconverter board described here is available from Universal Communications, Box 6302, Arlington TX 76011.

Dave Ingram K4TWJ Birmingham AL

DX-200 RECEIVER

The DX-200, sold by Radio Shack, is a general-coverage receiver. It tunes five bands: 150 kHz to 400 kHz, 520 kHz to 1.6 MHz, 1.55 MHz to 4.5 MHz, 4.5 MHz to 13 MHz, and 13 MHz to 30 MHz. It is designed for the reception of the three mostused forms of amplitude-modulated signals, which are double sideband with carrier (AM, or 6A3), single sideband without carrier (SSB, or 3A3j), and makeand-break radiotelegraphy (CW, or 0.1A1). The basic design is the classic single-conversion superheterodyne with an intermediate frequency (i-f) of 455 kHz. The circuit provides one stage of preselection before the frequency conversion. To evaluate this receiver, it was compared with two others, each of recognized performance capability but of other design and in a higher cost bracket. A coaxial switch was used to switch the reference antenna among the three receivers, thereby ensuring a comparable signal to each. In addition to offthe-air signals, a URM-25D signal generator was used to make measurements of sensitivity and of image rejection. One of the comparison receivers was a Yaesu Model FRG-7, which uses the Wadley Loop system. This involves triple conversion, with a first i-f of 55 MHz, to ensure almost total

freedom from images. The other was the receiver section of a Kenwood TS-120S. This is a single-conversion receiver with an i-f of 8.8 MHz. Unless otherwise stated, off-the-air signals were obtained from an 80-meter trapped dipole antenna mounted 50 feet above ground.

Initially, the DX-200 was tuned to the AM broadcast band. Here it performed very well indeed. Both selectivity and sensitivity were excellent, and the stability adequate. I rated it on a par with the FRG-7 with but one exception. With the rf gain control turned fully on, the set broke into oscillation, causing severe distortion. Backing off slightly on the gain control stopped the distortion. With a short indoor antenna, the rf gain could be advanced fully without distortion. The second check was on the longwave band. The DX-200 did quite well. It is one of the very few longwave receivers I've heard that doesn't bring in local broadcast band stations almost as loudly as LF stations! There was some slight spillover but not enough to be troublesome. In the high-frequency range, the receiver displayed varying degrees of performance. For the reception of shortwave BC stations, it did quite well over the whole spectrum, fully equaling the FRG-7 in all respects save one: Image rejection above 5 or 6 MHz is very poor. The selectivity and sensitivity were fully adequate for SWLing and I didn't notice any frequency drift. Even the sponginess of the bandspread dial was not too objectionable. For the reception of HF SSB stations, the level of performance dropped. In the MF 160-meter band and in the HF 80- and 40-meter bands, signals could be demodulated with ac-



Realistic DX-200 communication receiver.

ceptable intelligibility. As I went higher, the signal quality became much worse. On 11 and 10 meters the clarity approached zero! It appears that there is enough instability in either the HF oscillator or the beat frequency oscillator (I suspect the former) to introduce severe fuzziness. These signals were, of course, also checked on both the FRG-7 and the TS-120S to make sure that the difficulty originated in the DX-200 and not in the transmitter or in some propagation abnormality.

CW reception is a bit better than that of SSB in that one can read a T5 note with no difficulty. In fact, there are operators who prefer modulated notes over that of a pure sine wave! The sponginess of the bandspread dial makes tuning in a CW signal a bit of a job, but it can be done with practice and patience. It's a wee bit more tedious than the FRG-7; the TS-120S, of course, presents no tuning difficulties.

The next job tackled was attempting to improve the image rejection for frequencies above 5 or 6 MHz. Two passive preselectors (shown in Fig. 1) were tested. One is of a type designed to match a random-length endfed antenna to a low impedance input to a receiver. The other is for low-Z to low-Z; it was used with the trapped dipole. Both preselectors performed about the same. They helped to attenuate images in the 5- to 10-MHz range, but above 10 MHz their selectivity curves were so broad that they provided insufficient attenuation to the image. And, of course, this is the region that most needs additional image attenuation! Scratch the idea of a passive device. An active preselector, a leftover from the day when I had a DX-150 receiver, was excavated from my junk box. Its circuit is shown in Fig. 2. In addition to providing preselection, it supplies an appreciable amount of gain. Now the DX-200 had plenty of gain, but I noticed that it performed somewhat better with its rf gain control backed off a bit from fully clockwise. From that standpoint, the additional gain from the active preselector is valuable.

caused a predetermined deflection of the receiver's S-meter. Both that deflection and the URM-25D's microvoltmeter indication were noted. The DX-200 was carefully tuned to the signal's image and its S-meter reading noted. Next, the URM-25D's output was advanced until the referenced S-meter deflection was again reached. Reading the new value from the microvoltmeter provided an indication of the receiver's image rejection capability. Then the active preselector was introduced into the circuit. It was tuned to the URM-25D's output frequency and the whole series was repeated. The additional increase in signal generator output to return the S-meter to its referenced value gave a comparative indication of the effectiveness of the preselector. No attempt was made to tabulate absolute values; only comparisons were desired.

The results showed that neither the FRG-7 nor the TS-120S had enough image response to be recorded. Also, the active device was significantly better than either of the two passive preselectors. Above about 16 MHz, however, even the active circuit's image rejection became marginal. It added useful gain, however. My conclusion is that it is not feasible to attempt to make significant improvement in the image rejection capability of a receiver having an i-f of 455 kHz for reception of signals above 16 MHz unless one is prepared to use at least two and probably three additional tuned circuits. The lack of good image rejection on the higher frequency ranges does not mean that the DX-200 is not a good receiver. It is highly sensitive and is as selective as one might want for reception of AM voice and music broadcasts. It is stable enough to require no retuning

once you've centered on a station. For many decades radio listeners used receivers having the same basic circuit as the DX-200 and found such receivers quite satisfactory. The average SWL will find that the DX-200 fulfills his requirements in a satisfactory manner.

I found many things to like about the DX-200. Its bandspread is very good, the quality of the internal speaker is better than average, and there's a 1/4" headphone jack on the front panel. The external speaker jack on the rear is of the miniature type. Inspection of the schematic wiring diagram reveals that there's a resistor in series with the internal speaker and also one in series with the headphone jack, but none in series with the external speaker jack. Evidently, the audio output is higher than the internal speaker can handle, yet this speaker provides room-filling volume.

The wiring diagram makes an interesting study. The receiver's designers came up with some neat tricks—too many to comment on. They have one practice I cannot admire, though. That is designing the receiver to have its power supply activated at all times when the 117-volt power plug is inserted into the wall socket.

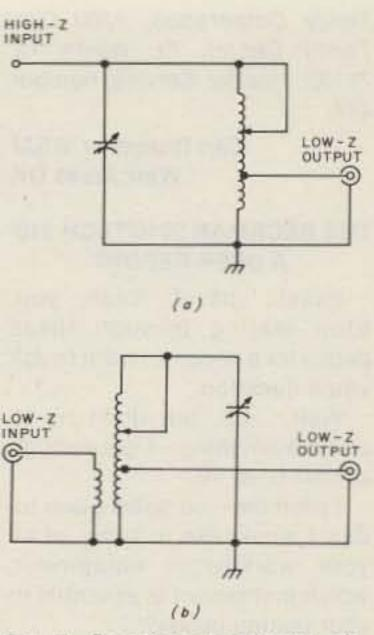


Fig. 1. Passive preselector circuits for the DX-200. (a) For random-length endfed antennas. (b) For low-impedance antennas.

manual calls all random-length endfed antennas "long wires," which is incorrect, as a longwire antenna is one many wavelengths long! The other three were in the list of radio terms. which showed "73s" instead of 73, "88s" instead of 88, and XYL instead of YF. But those four glitches do not seriously detract from the overall excellence of the manual. To sum up, the DX-200 is as good a receiver of its design as you're likely to find for the price. Its design, the classic singleconversion with an i-f of 455 kHz, has inherent limitations. Within these limitations, the DX-200 rates highly, with just two exceptions: the lack of spectral purity in the oscillator and the rubbery feeling of the bandspread tuning dial. If these were corrected, Radio Shack would have a receiver that would be difficult to fault.

Its image rejection ability was evaluated with signals from the antenna and signals from the URM-25D signal generator. For the latter, a signal was injected into the receiver at a level which Still on the subject of the wiring diagram, it would appear that the set's overly-optimistic S-meter might be made more nearly realistic by adjusting resistor VR202. If its 1k range is insufficient, the addition of a series resistor might do the job. If not, you always can tame an overly-active S-meter with a shunt resistor.

The DX-200 has an owner's manual that's really outstanding. In addition to information on the receiver, it has many excellent tips on using it. I did find four items in it that irked me; all related to nomenclature. The

For further information, contact Radio Shack, a division of

+91

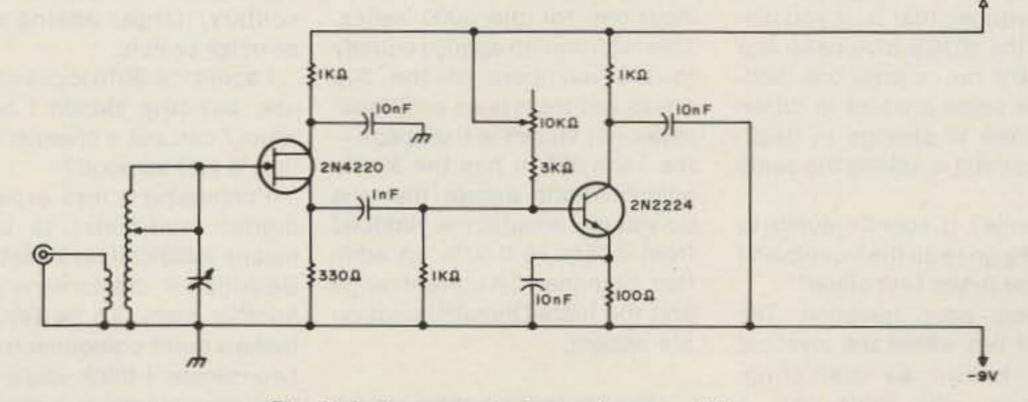


Fig. 2. Active preselector and preamplifier.

Tandy Corporation, 1300 One Tandy Center, Ft. Worth TX 76102. Reader Service number 477.

> Carl Drumeller W5JJ Warr Acres OK

THE BECKMAN 3010/TECH 310: A USER REPORT


Pssst...pssst. Yeah, you. Stop leafing through these pages for a second, I want to ask you a question.

Well...OK, but don't try to sell me anything—I get enough of that from TV.

I promise—no sales pitch today. I would like to know, of all your workbench equipment, which instrument is essential to your testing needs?

That's easy: my ohmmeter.

I agree, the multimeter is the foundation for most of our diagnostic procedures. What is the reason for its wide popularity? Why do we depend on it so much? Many test instruments have proven invaluable as troubleshooting aids, yet they enjoy little of the multimeter's success. I think that a prime factor for the analog's success is its tradition of combining versatile service with a low price tag. Today's new digital multimeters continue to carry out this fine tradition, perhaps improving upon it. One of the better of these is the Beckman Superswinger.



Beckman Tech 310 digital multimeter.

marketing analyst could love, elected to attack the formidable meter market with two entirely separate sales forces. The first, with the 3000 series, focuses its efforts on the large industrial user, while the 300 team tackles the end-user market. I am told that this dual-meter, dual-designation approach is invaluable for accurately gauging market penetration. While on the subject of dual designations, unless clarification is needed, I shall confine my comments solely to the 3010.

would it syphon from my bleaklooking bank account?

I'm glad you're pleased with the 3010's numbers. Nevertheless, as you must already know from examining today's market, most DMMs have attractivelooking figures. What earns the Beckman its \$140 price tag is its superior performance in the real world. attribute in test equipment, and essential for all portable instruments. Multimeters are no exception and must endure a multitude of sins in the form of knocks, bumps, and scrapes. Some of these can be nastier than others; a fall could be fatal. If you were to accidentally knock your bargain meter off the top of your workbench, would it survive?

Ouch! I hope so. Although I do remember dropping my VOM once; it never worked the same again.

I'm afraid your bargain-basement friend will share much the same fate: dead on arrival. If you owned a 3010 in this situation, you may suffer heart failure, but the meter will remain healthy. Meeting military shock and vibration standards, the 3010 is capable of withstanding the abuse from a six-foot fall without blinking a digit. This ruggedness stems in part from the fire-retardant, high-impact ABS plastic case, but, to a larger extent, it is due to Beckman's careful engineering. This attention to detail is evident when you examine the outside. All vulnerable areas, including the 31/2-digit liquid-crystal display, function switch, and test jacks, are recessed out of harm's way. Venturing inside, we find the explanation for the 3010's great strength-an unbelievable low number of parts. The credit for the fewer than forty active components goes to a custom-designed CMOS LSI multiprocessor. Helped by a CD4069 hex inverter, this LSI chip performs all the active DMM functions, which results in a small, compact, and extremely reliable digital multimeter. Ruggedness is only a start; Beckman goes much further to ensure a reliable meter with a long and healthy life. Living in the "northwets," I appreciate the extra effort that has gone into sealing the 3010. It is wellsuited for this climate, offering no easy pathways for the liquid sunshine, dirt, or other contaminants. On most multimeters, the test jacks are open gateways into the interior. Beckman closes the gate by physically dead-ending these. While an O-ring protects the selector switch, a large gasket seals the LCD display area. I have been told that the 3010 is so well sealed that it will float. You need not take your DMM swimming to avail your-

Hold it! Are you sure you got the name right? I've been shopping for a DMM, and I have never heard of this Superswinger.

I'm positive! You see, I made up the name.

Boy, that's all I need! As if it weren't enough trouble keeping track of all the real meters, now some joker invents his own.

If you will be patient a moment, I hope to clarify the situation. I devised this designation to represent two *real* Beckman models, the Tech 310 and the 3010. A sound reason exists for merging the two: they're identical. Identical, that is, if you discount the 3010's blue case and the 310's tan-colored one. Selling the same product in different boxes is strange in itself; stranger still is asking the same price.

Strange? It sounds dumb to me. Why go to all the trouble and expense in the first place?

A very good question. The answer lies within the mystical realm known as marketing. Beckman, with logic only a One fact stands out through all of marketing's dust and confusion: Beckman makes an incredibly good meter.

Ha! I've heard that one before. Prove it.

I will substantiate my claim with some cold, hard facts: Beckman's unadulterated specifications for the 3000 series. This information applies equally to the members of the 300 group, but there is an additional meter not shown in the specs the Tech 300. It has the 3010's specifications except that the dc voltage accuracy is reduced from 0.25% to 0.50%. In addition, both the 10-A current range and the Insta-Ohms[™] function are absent.

I like the specs, but how much

\$140! My wife would kill me.

I realize that the price tag seems a bit heavy, but the excellent quality of the 3010 with its easy, dependable, and versatile operation makes it a great buy. Take operator ease. Many users are momentarily dumbfounded when confronted by some DMMs and their rows of push-buttons or multiple switches. With the Beckman, you will never have this problem. There is positively no confusion or ambiguity in using the 3010's solitary, large, analog-styled selector switch.

I admit the 3010 looks easy to use, but why should I buy it, when I can get a cheaper DMM that is just as good?

Purchasing a less expensive digital multimeter is by no means a difficult task. Matching Beckman's craftsmanship is another story. To be fair, let's make a quick comparison of the two meters. I think you'll agree that ruggedness is a desirable self of this added protection. A recent graphic demonstration from a skeptical friend pointed this out. He watched in helpless horror as a glass of iced tea, liberally laced with sugar, dispatched his three-month-old DMM to silicon heaven.

Beckman enhances the reliability of the 3010 further by giving each meter a 100% burn-in, followed by a complete test of each function and every range. All of this results in a digital multimeter that is trouble-free and backed by a one-year warranty under which Beckman agrees that:

If the instrument fails for any reason whatsoever, except abuse, Beckman will (at its election) repair or replace the multimeter with a new or reconditioned unit of equivalent quality.

That sounds too good. Service must take forever!

Wrong. There is only one word that can describe Beckman's service: phenomenal! You will get no excuses or interminable delays when you have an ailing meter. Instead, within one working day from the receipt of the meter at a service center, a new or reconditioned unit will be air shipped to you.

The 3010 certainly seems well

sources can be disastrous. The 3010's high input impedance of 22 megohms babies delicate circuitry with less than half the loading of the conventional DMM's 10-megohm impedance. In fact, this meter's load factor is far lower than most VOMs.

A baby around delicate equipment, the 3010 does not play nursery games when it comes to life's crueler realities-destructive overloads. The meter will tolerate transgression as high as 1500 V dc/1000 V rms on the voltage inputs, and the resistance area is protected to 300 V dc/rms. Both can ward off evil transients up to 6000 volts in size. The 2-A current range is fused against overloads, but the 10-A range is vulnerable. Making use of an internal, 0.001-Ohm resistor, this 10-A function is totally defenseless, lacking the most paltry of fuses. A glaring omission on Beckman's part? In a way, yes, because this does open the door to operator abuse. On the other hand, by being aware of the potential danger and by observing a 30-second time limit, one can extend the upper current boundary to 20 Amps. I have successfully made measurements in excess of 17 Amperes with no ill effects. However, I cannot stress strongly enough the need to strictly adhere to the 30-second limitation! Another feature worth mentioning is the in-circuit diode/ transistor test function. One aspect of the 3010 is that all the resistance ranges are low powered, and as such cannot forward-bias a semiconductor. This necessitates that a separate test function be added to the meter. As usual, Beckman goes first class by employing a dedicated constant-current source, which, when in operation, shows the actual voltage dropped across a semiconductor junction, eliminating all guess work. The test, if performed in-circuit with a parallel resistance greater than 200 Ohms, is completely transparent.

wealth of tests never before feasible on a purely digital multimeter, including those with audible indicators. Prompt detection (less than 100 milliseconds) allows the 3010 to accomplish analog-style tests such as checking a capacitor's ability to accept and hold a charge. In this case, the analog needle is replaced by the Insta-Ohms symbol, which appears quickly as the test begins. The charging capacitor's apparent resistance falls within twice the maximum of the selected range.

A readout of the resistance follows almost immediately. The cap's steadily building charge swings the reading upward toward infinity, until a point is reached where one of two things will happen. Depending on the selected resistance range, either the readout and Insta-Ohms will overflow, or a final breakdown value for the capacitor will be found. The necessity for fast electronics in this test becomes obvious when you involve small value caps with their short time constants. The Insta-Ohms speed is such that I have had no problem checking 2.2-uF and smaller tantalums.

Insta-Ohms has several im-

This influence became evident when I had the occasion to use a regular pair of test leads on a 240-volt power supply. I was distinctly apprehensive at the time, and the reason why eluded me. I now know the reason: Subconsciously, I missed the added security imparted by the knobby node end of Beckman's safety test leads.

This brings us to the 3010's operator manual. It is one of the best I've seen. Unlike the scant, inept papers some manufacturers try to pawn off as manuals, the Beckman manual is an indepth, comprehensive guide to the understanding and use of the 3010. Although faulted as being too long, a premise I do not share, the manual is worth the reading effort.

OK, OK, I'm convinced. Well, almost. There has got to be a zinger—you haven't mentioned one bad word about the meter!

Zinger? I don't know if you could classify them as such, but there are a couple of items that I'm a little less than thrilled about. One, and the brunt of my dissatisfaction must fall upon it, is the 3010's built-in tilt-bail. Conceived as a dual-purpose hanger/bench support, the wire bail is all too flimsy for hanging the meter. Its most unforgivable sin of sins is the metal construction which makes it a great conductor and, thus, dangerous.

built. Yet, that price still scares me a little.

Your reservations will fade after getting to know some of the 3010's features better. The same custom CMOS chip that helps make the 3010 so tough also contributes other useful traits. The CMOS construction in conjunction with the lowpower LCD display ensures a long battery life. A 9-volt alkaline battery supplies 2000 hours of continuous operation. Under normal operating conditions you can expect two years of service from a single battery. That's ten times longer than other hand-held 31/2-digit meters provide. Couple this longevity with a low-battery warning that signals for the last 200 hours of operation and you have erased any excuse for a dead battery. This low power drain also frees the user from external power sources, adapters, and chargers which add unnecessary weight. The 3010 weighs in at a modest 16 ounces.

In the world of micro-electronics, where minute voltages and infinitesimal currents are precariously balanced, outside disturbance from low-impedance I like all of the 3010's fine features, but my favorite is Insta-Ohms, Beckman's fast, versatile continuity indicator. At the moment of continuity detection, an Ohm symbol is displayed in the upper left-hand corner of the LCD display. With its virtually instantaneous operation, Insta-Ohms has created a

portant advantages over ohmmeters and audible continuity indicators. First, with the overload protection of 300 V dc/rms, you don't have to worry about a damaged meter movement or bent and broken needles. Second, as part of the liquid-crystal display, the indicator uses little power, contributing greatly to the meter's two-year battery life. Finally, because it isn't limited to one or two resistance ranges, Insta-Ohms is useful in tracking down high-impedance "shorts." You also have the blessing of not having to use an override switch on large jobs to kill the incessant buzz that drives fellow workers up the wall.

I'm impressed. I think I'll spend the extra bucks.

In that case, you should be glad to hear that the 3010 comes ready to use, having a battery, spare fuse, safety test leads, and operator manual. Beckman's attention to detail and quality carries into their excellent accessories. The awkward-looking test probes are actually comfortable to use. So much so that I never gave them much thought. Nonetheless, they exerted an influence on me, however subtle. The only other fault with the 3010 is that you cannot zero the resistance function. This becomes a factor only when using the lowest range, and the resistance of the test probes is displayed. Less than 0.2 of an Ohm in value, my objection centers on the fact that no means of zeroing this reading is provided.

You've made a sale! I can contend with those easily.

Fine-my sentiment exactly. If you want to hunt exotic nonsinusoidal waveforms like triangles and ramps, look into Beckman's RMS 3030-currently the only hand-held DMM with true-rms measurement capability.

For more information, contact Advanced Electro-Products Division, Beckman Instruments, Inc., 2500 Harbor Blvd., Fullerton CA 82634; (714)-871-4848, ext. 3651. Reader Service number 476.

> John Clawson Tillamook OR

INOTEK ENGINEERING PRESENTS: RTTY

THE "SS-2" RTTY DEMODULATOR, featuring:

• very low cost + s	uperior sensitivity
• copies any shift • u	art regeneration
+ copies 60, 66, 75, & 100 wpm	baudot, ar ascii
• normal or inverted data de	rtection
- simple led tuning indicatio	
- serial and parallel ttl out	put ports
• onboard loop keyer transit	stor
• easy upward speed conver	sion
+ board measures only 4 x 5.	5 inches
· excellent noise immunity	
requires simple +5 and ±12	volt reg. pwr. supply
drilled p.c. board with docume	ntation-\$15.95
complete kir \$60.00	IV: ~414
P.O. Box 110	
A DESCRIPTION OF A DESC	\$69.95
	ed and aligned
	 copies any shift copies 60, 66, 75, & 100 wpm normal or inverted data data simple led tuning indication serial and parallel ttl out oaboard loop keyer transit oasy upward speed convert board measures only 4x5. excellent noise immunity requires simple +5 and ±12 drilled p.c. board with docume complete kir \$60,00 RO, Box 110 Spanish Fork Ut. 84660

PRO-25 MICROWAVE ANTENNAS 2.0-3.0 Ghz

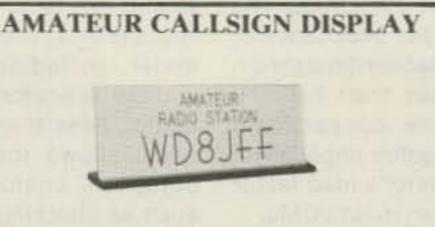
FEATURES:

- Precision 25" parabolic reflector
- Seamless aluminum feed-horn

-346

- Sturdy "spyder" mount
- All metal construction
- Easy assembly
- Superior gain

Only Data Service Co. antennas offer the superior mechanical and electrical perfor-



Ideal for desk, shack, and operating position. Neat, attractive, colorful. Top quality throughout. Size: 3" x 8" Available with or without Plexiglas holder. Colors available: Black, blue, red, or woodgrain background with white letters; or white or yellow background with black letters. Please specify 2nd choice of color. Price: (without holder) \$6.00 plus \$.75 shipping; (with holder) \$8.50 plus \$1.00 shipping. Shipment guaranteed within two weeks of your order. Checks, cash or money orders accepted V410 (517) 588-6255

G & T SERVICE COMPANY 3210 N. County Line Road, Farwell, MI 48622



-402 **TEST EQUIPMENT**

Super values in used, test equipment in good cond-
tion. Many more in stock: send for free catalog!
HP 200AB Audio Oscillator \$85.00
HP 135X X Recorder
HP 608B VHF Oscillator\$425.00
HP 616A Generator
HP 8551B/851B Spectrum Analyzer \$1,595.00

10 METER RIG? CB BOARD

Hygain 40 channel CB board, with PLL IC, 9W amp w/heat sink, RF & modulator xistors, lots more! A few connections and alterations makes a 10 meter rig (as described in a 73 Mag series). With typical sche-12 oz., #D1KS0007.... \$9.88 each! matics. MC / VISA / AE Welcome! Terms: Add Postage. Phone orders welcome on credit card orders! OBNED 0=



KER KITS/COMPUTER MAT'L/KIT TOOLS/POWER SUPPLIES/SEMI'S/TRANSFORMERS 1,000's of Electronic Parts! Use Reader Service Card!



COAXIAL CABLE SA	LE
POLYETHYLENE DIELECTRIC RG213 noncontaminating 95% shield mil spec. RG11AU 75ohms 97% shield mil spec. RG62U 93 ohms. RG8U 80% shield.	27c/ft. 10c/ft.
LOW LOSS FOAM DIELECTRIC RG8U 97% shield white jacket. RG58U 80% shield. RG58U 95% shield. RG58AU stranded center 80% shield.	.07c/ft. 10c/ft.
Rotor cable 2-18ga 6-22ga. *Cable-shipping \$2.50 1st 100 ft., \$2.00 each add	. 19c/ft. 'I 100 ft.
CONNECTORS PL-259 push-on adapter shell. PL-259 & SO-239. Double Male Connector. 1 ft. patch cord w/RCA type plugs each end. Reducer UG-175 or 176. UHF T (M358). Elbow (M359). F59A (TV type). Connectors—shipping 10% add'l, \$1.25 minim FREE CATALOG—VISA/MASTER CHARGE	10/\$5.89 \$1.79 3/\$1.00 10/\$1.89 \$2.59 \$1.79 10/\$1.99 hum
C.O.D. ADD \$1.50-FLA. RES. ADD 4% NEMAL ELECTRONI 5685 S.W. 80th ST., DEPT. RLO, MIAMI, FLORIDA TELEPHONE (305) 661-5534	~412 CS

mance of antennas manufactured to commercial standards at a residential price! Call, write or i for our data sheets. AMPEX T-120 and L-500 VTR tapes in stock.



Data Service Company 3110 Evelyn Street Roseville, MN 55113 612-636-9469

Mastercharge,

and VISA call:

(602)

945-7419

OUALITY MICROWAVE SYSTEMS

2100 TO 2600 MHz ANTENNAS MINIMUM 24 db GAIN OR GREATER

Complete System as pictured \$199.95 (6 month warranty) PC board, assembled and tested \$79.95 Power Supply, assembled & tested \$69.95 PC board with parts, unassembled \$59.95 Data Information (plans) \$9.95



TRS-80^{*} Owners-SEND AND RECEIVE MORSE CODE

> SEND UP TO 40 WPM COPY OVER 100 WPM STORE MESSAGES SIMPLE CONNECTIONS TO CASSETTE PLUGS

Program on casselle with instruction booklet only \$9.95+\$1.00 shipping. Texans add \$0.50 tax. Specify 4k, 16k or 32k [LEVEL-II only] -401

ROGO Computer Products 4752 DeBeers Drive El Paso, Texas 79924 *Trademark of TANDY Corp.

Enjoy Satellite TV Now

Better than Cable TV-Over 200 TV and radio services. Why waste money? Learn the whole story and build a video system the family can enjoy. No commercials, FREE movies, sports and Vegas shows-worldwide, crystal clear reception connects to any TV set. Big (8 × 11 in. book loaded with details, photos, plans, kits-TELLS EVERYTHING! Satisfaction Guaranteed. Send \$7.95 TODAY! Add \$2.00 for 1st class (air mail) or call our 24 hour C.O.D. rush order line (305) 862-5068. GLOBAL ELECTRONICS, P.O. Box 219-H, Maitland, Florida 32751

YAESU FT-207R OWNERS AUTOMATIC SCAN MODULE

15 minutes to install; scan restarts when carrier drops off: busy switch controls automatic scan on-off; includes module and instructions.

Model AS-1. \$25.00

HAMPACK 1: Ham electronics programs in BASIC for all computers. Design: coils, filters, pads, L-networks, antennas and much more. Calculate wind loads, ohms, reactance, impedance, etc.....\$25 CATV-1: System design for H.P. 41-C: C/N T-beats, dB mV -- V, V -- dB mV, add dBs and X mods.....\$25 Send check or money order only. 400 ENGINEERING CONSULTING P.O. BOX 94355 RICHMOND, B. C. V6Y2A8, CANADA

2300 MHZ Antenna 1 0 0 0 0 0 0 0005)

This antenna is for your 2300 MHZ down convertor. Design gain of up to 20DB. Some assembly required. Variable voltage, 150MA power supply for down convertors, 8V-15V.

	PRICE	SHIP. & HNDL.
2300 MHZ antenna only	45.00	5.00
Power supply kit	35.00	2.00
Power supply PC board only	5.00	PPD
2300 MHz PC Board w/Data	15.00	PPD

Complete system: 230 MHZ convertor, antenna, power supply. 18" coax, 50' coax. Ready to hook up and turn on. \$225.00 PLUS \$5.00 shipping.


> No C.O.D. Cash only in money order or cashier check

H.M. GOODWIN W5EEY 11421 FERNALD AVE. DALLAS, TX 75218 ×393

Satellite TV FOR THE HOME Sick of Network TV?

Our receiver lets you get over 75 channels of television directly from earthorbiting cable TV satellites! HBO, Showtime, super stations, sports and movies worldwide.

We don't just sell information! We Manufacture



From offshore oil rigs, data links to hotels and backyard installations, we wrote the

ARRL ATLANTIC DIVISION & NY STATE CONVENTION combined with



Bigger than ever MAY 15-16

MINIATURE AUTOMATIC STATION **IDENTIFIER** C.W.



MODEL 97813, ONLY \$74.95 ·

COMPLIES WITH NEW FCC RULES, PARTS 89, 91, 93, 95


 MULTI-MODE OPERATION: MANUAL, SEMI-AUTO. AND AUTO.

MANUAL MODE - A pushbutton switch triggers the identifier which keys the transmitter for the duration of the ID. cycle.

SEMI-AUTO MODE — The PTT line activates the ID'er if the repeat interval time has elapsed and keeps the transmitter keyed throughout the duration of the ID. cycle.

AUTO MODE — The identifier will key the transmitter and ID every time the repeat interval time has elapsed

- CONNECTS DIRECTLY TO MICROPHONE AND PTT INPUTS OF MOST TRANSMITTERS. MINIATURE SIZE MAKES IT FEASIBLE TO MOUNT INSIDE THE TRANSMITTER
- · PROGRAMMABLE CODE SPEED, TONE, AND REPEAT TIME
- ADJUSTABLE CODE AUDIO LEVEL.
- PREPROGRAMMED MEMORY ELEMENTS 254 OR (510 BIT) (OPTIONAL)
- SIZE 1 X 4 INCHES
- INCLUDES SWITCHES, WIRING AND INSTRUCTION MANUAL.
- ONE YEAR WARRANTY MADE IN U.S.A.
- Include \$3 shpg/hdlg., \$5 foreign. CA. res. add sales tax. allow four weeks delivery.



P.O. Box 32145 • San Jose, Ca. 95132 Phone (408) 294-8383 -408

Hardware!

book. Constantly updated, our 94 Page


technical information book and catalog gives you all the facts. Inexpensive dishes, feeds, telemetry software, kits and more. Recommended reading by NASA. The Office of Consumer Affairs and quality companies like Rockwell/Collins. Send \$7.95 today! × 309 CALL 24-hrs. C.O.D. Hotline (305) 339-7600 RESEARCH CORPORATION O. Box 442-D, Altamonte Spgs, FL 32701

Better than ever

Monroe County Fairgrounds and Marriott Inn, near NY Thruway exit 46

For information write: Hamfest, Box 1388, Rochester, NY 14603 Phone: 716-424-1100

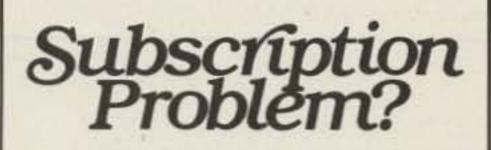
this publication is available in microform



University Microfilms International

300 North Zeeb Road Dept. P.R. Ann Arbor, MI 48106 U.S.A.

18 Bedford Row Dept. P.R. London, WC1R 4EJ England



73 Magazine does not keep subscription records on the premises, therefore calling us only adds time and doesn't solve the problem.

Please send a description of the problem and your most recent address label to:

> 73 Magazine Subscription Dept. PO Box 931 Farmingdale, NY 11737

Thank you and enjoy your subscription.

DXERS---BOOST **POWER 10X +**



MODEL SP100 SOUNNOWER

WITH THE FIELD PROVEN SOUND-POWER MODEL SP100 AUDIO SPEECH PROCESSOR (Patent Pending)

Uses new techniques to increase effective talk power over 10X---vastly improve intelligibility---punch through pile-ups using the outer sidebands

Easily installed---15 day money back guarantee if not satisfied---1 year warranty

ONLY \$79.95 add \$3.00 handling and shipping.

Optional AC power supply Model PS9 only \$5.95

Send check or money order or, FOR MORE INFORMATION WRITE Soundpower-P.O. Box 426 17 Clinton Park Dr. -360 Bergenfield, N.J. 07621

Z electronics

Toll Free Number 800-528-0180 (For orders only)

1900 MHz to 2500 MHz DOWN CONVERTER

This receiver is tunable a range of 1900 to 2500 mc and is intended for amateur radio use. The local oscillator is voltage controlled (i.e) making the i-t radio use.	ange approximately 54
to 88 mc (Channels 2 to 7).	S10.00
PC BOARD WITH DATA	218.88
PC BOARD WITH CHIP CAPACITORS 13	
PC BOARD WITH ALL PARTS FOR ASSEMBLY	
PC BOARD WITH ALL PARTS FOR ASSEMBLY PLUS 2N6603	\$89.00
PC BOARD ASSEMBLED AND TESTED	
PC BOARD WITH ALL PARTS FOR ASSEMBLY, POWER SUPPLY AND ANTENNA	\$159.99
POWER SUPPLY ASSEMBLED AND TESTED	\$49.99
YAGI ANTENNA 4' LONG APPROX. 20 TO 23 dB GAIN	\$49.99
YAGI ANTENNA 4' WITH TYPE (N, BNC, SMA Connector)	\$64.99
2 FOOT DISH WITH FEED AND MOUNT	\$59.99
2300 MHz DOWN CONVERTER	
Includes converter mounted in antenna, power supply, Plus 90 DAY WARRANTY	\$259.99
OPTION #1 MRF902 in front end. (7 dB noise figure)	\$299.99
OPTION #2 2N6603 in front end. (5 dB noise figure)	
2300 MHz DOWN CONVERTER ONLY	
10 dB Noise Figure 23 dB gain in box with N conn. Input F conn. Output	\$149.99
7 dB Noise Figure 23 dB gain in box with N conn. Input F conn. Output	\$169.99
5 dB Noise Figure 23 dB gain in box with SMA conn. Input F conn. Output	\$189.99
	\$15.00
DATA IS INCLUDED WITH KITS OR MAY BE PURCHASED SEPARATELY	

Shipping and Handling Cost:

Receiver Kits and \$1.50. Power Supply add \$2.00. Antenna add \$5.00. Option 1/2 add \$3.00. For complete system add \$7.50.

HOWARD/COLEMAN TVRO CIRCUIT BOARDS DUAL CONVERSION BOARD
This board provides conversion from the 3.7-4.2 band first to 900 MHz where gain and bandpass filtering are provided and, second, to 70 MHz. The board contains both local oscillators, one fixed and the other variable, and the second mixer. Construction is greatly simplified by the use of Hybrid IC amplifiers for the gain stages. Bare boards cost
\$25 and it is estimated that parts for construction will cost \$270. (Note: The two Avantek VTO's account for \$225 of this cost.)
For use with dual conversion board. Consists of 6-47 pF.
70 MHz IF BOARD This circuit provides about 43 dB gain with 50 ohm input and output impedance. It is designed to drive the HOWARD/COLEMAN TVRO Demodulator. The on-board band

and involved that parts for construction will cont loss than \$40
estimated that parts for construction will cost less than \$40 .01 pF CHIP CAPACITORS \$7.00
For use with 70 MHz IF Board. Consists of 7-01 pF
DEMODULATOR BOARD \$40.00
This circuit takes the 70 MHz center frequency satellite TV signals in the 10 to 200 millivolt range, detects them using a phase locked loop, deemphasizes and filters the result and amplifies the result to produce standard NTSC video. Other outputs include the audio subcarrier, a DC voltage proportional to the strength of the 70 MHz signal, and AFC voltage centered at about 2 volts DC. The bare board cost \$40 and total parts cost less than \$30. \$15.00
This circuit recovers the audio signals from the 6.8 MHz frequency. The Miller 9051 coils are tuned to pass the 6.8 MHz subcarrier and the Miller 9052 coil tunes for recovery of the audio.
DUAL AUDIO \$25.00
Duplicate of the single audio but also covers the 6.2 range
DC CONTROL \$15.00
This circuit controls the VTO's, AFC and the S Meter.

TERMS: WE REGRET WE NO LONGER ACCEPT BANK CARDS.

PLEASE SEND POSTAL MONEY ORDER, CERTIFIED CHECK, CASHIER'S CHECK OR MONEY ORDER. PRICES SUBJECT TO CHANGE WITHOUT NOTICE ALL RETURN ORDERS ARE SUBJECT TO PRIOR APPROVAL BY MANAGEMENT

ALL CHECKS AND MONEY ORDERS IN US FUNDS ONLY

ALL ORDERS SENT FIRST CLASS OR UPS.

ALL PARTS PRIME AND GUARANTEED

WE WILL ACCEPT COD ORDERS FOR \$25.00 OR OVER, ADD \$2.50 FOR COD CHARGE.

PLEASE INCLUDE \$2.50 MINIMUM FOR SHIPPING OR CALL FOR CHARGES.

WE ALSO ARE LOOKING FOR NEW AND USED TUBES. TEST EQUIPMENT, COMPONENETS ETC.

WE ALSO SWAP OR TRADE.

FOR CATALOG SEE JANUARY, 1980. 73 Magazine. 10 Pages.

(602) 242-8916 2111 W. Camelback Phoenix, Arizona 85015

MHZ electronics

CAIDOUU D V			DE TRANCIETO			
95H90DC	350 MHz Prescaler Divide by 10/11	\$9.50	RF TRANSISTO TYPE		TYPE	
95H91DC	350 MHz Prescaler Divide by 5/6	9.50	2N1561	PRICE \$15.00	TYPE 2N5590	PRI \$8
11C90DC	650 MHz Prescaler Divide by 10/11	16.50	2N1562	15.00	2N5590	30 11
11C91DC	650 MHz Prescaler Divide by 5/6	16.50	2N1692	15.00	2N5637	22
11C83DC	1 GHz Divide by 248/256 Prescaler	29.90	2N 1693	15.00	2N5641	6
11C70DC	600 MHz Flip/Flop with reset	12.30	2N2632	45.00	2N5642	10
11C58DC	ECL VCM	4.53	2N2857JAN	2.52	2N5643	15
11C44DC/MC404		3.82	2N2876	12.35	2N6545	12
11C24DC/MC402		3.82	2N2880	25.00	2N5764	27
11C06DC	UHF Prescaler 750 MHz D Type Flip/Flop	12.30	2N2927	7.00	2N5842	8
11C05DC	1 GHz Counter Divide by 4	50.00	2N2947	18.35	2N5849	21
11C01FC	High Speed Dual 5-4 input NO/NOR Gate	15.40	2N2948	15.50	2N5862	51
	ingit option built of import the treat of and	10.10	2N2949	3.90	2N5913	3
			2N2950	5.00	2N5922	10
			2N3287	4.30	2N5942	46
			2N3294	1.15	2N5944	8
			2N3301	1.04	2N5945	12
TRW BROADE	AND AMPLIFIER MODEL CA615B		2N3302	1.05	2N5946	14.
	inse 40 MHz to 300 MHz		2N3304	1.48	2N6080	7.
a set of the set of th	Hz 16 dB Min., 17.5 dB Max.		2N3307	12.60	2N6081	10.
	12 0 to - 1 dB from 300 MHz		2N3309	3.90	2N6082	11.
Contractor and the second s	ts dc at 220 ma max.	\$19.99	2N3375	9.32	2N6083	13.
		ALCOMMON !!	2N3553	1.57	2N6084	14.
CARBIDE - C	IRCUIT BOARD DRILL BITS FOR PC BOARD	S	2N3755	7.20	2N6094	7.
Size: 35, 42, 47, 4	9, 51, 52	\$2.15	2N3818	6.00	2N6095	11.
	6, 57, 58, 59, 61, 63, 64, 65	1.85	2N3866	1.09	2N6096	20.
Size: 66		1.90	2N3866JAN	2.80	2N6097	29.
Size: 1.25 mm, 1.4	45 mm	2.00	2N3866JANTX	4.49	2N6136	20.
Size: 3.20 mm		3.58	2N3924	3.34	2N6166	38.
ODVOTAL EUT	EDE: TYCO 001 10880 01045		2N3927	12.10		
	TERS: TYCO 001-19880 same as 2194F		2N3950	26.86		
	Band Crystal Filter		2N4072	1.80	2N6439	45.
	15 kHz min. 20 dB bandwidth 60 kHz min. 40 dB ban	idwidth 150	2N4135	2.00	2N6459/PT9795	1.
kHz min.			2N4261	14.60	2N6603	12.
	nsertion loss 1.0 dB max. Ripple 1.0 dB max. Ct. 0 + /		2N4427	1.20	2N6604	12
ohms.		\$5.95	2N4957	3.62	A50-12	25.
MURATA CER	AMIC FILTERS		2N4958	2.92	BFR90	5.
	55D 455 kHz	\$3.00	2N4959	2.23	BLY568C	25.
	55D 455 kHz	2.00	2N4976	19.00	BLY568CF	25.
The second se	55E 455 kHz	7.95	2N5090	12.31	CD3495	15.
	0.7 10.7 MHz	5.95	2N5108	4.03	HEP76/S3014	4.
Sicil		5.55	2N5109	1.66	HEPS3002	11.
			2N5160	3.49	HEPS3003	29.
TEST EQUIPM	ENT - HEWLETT PACKARD - TEKTRONI)	- ETC.	2N5179	1.05	HEPS3005	9.
Hewlett Packard:			2N5184	2.00	HEPS3006	19.
Statistics of the second			2N5216	47.50	HEPS3007	24.
	ifier 2 to 4 Gc 1 watt 30 dB gain	\$1150.00	2N5583	4.55	HEPS3010	11.
	80 mc .1 uV to 5V into 50 ohms Signal Generator	500.00	2N5589	6.82	HEPS5026	2.
	nc .1 uV to.5V into 50 ohms Signal Generator	500.00			HP35831E/	100
	0 mc .1 uV to .5V into 50 ohms Signal Generator	750.00			HXTR5104	50.
	0 mc. Signal Generator	500.00			MM1500	32.
	ac Signal Generator	400.00				
	ac Signal Generator	500.00				
	ac Signal Generator	400.00				TOPO
	ac Signal Generator	500.00			CHIP CAPACI	TORS
	Signal Generator	500.00				1pf
623B Microwave		900.00	We can sup	nly any		5pf
	5 Gc Signal Generator	2500.00	value chip c			2pt
695A 12.4 to 18	Gc Sweep Generator	900.00	itors you ma			7pt
litech:						3pf
	o 400 mc AM/FM Signal Generator	750.00	PRICE	S		9pf
EEU1	s too mortanin in orginal constator	1.50.00	1 to 10	1.49		7pf
and the second se		a Jana na	11 - 50	1.29		6pt 1
	ersal Spectrum Analyzer with 1 kHz to 27.5 mc Plug	in 1200.00	51 - 100	.89		8pf 1
	erour opeen un rendigeer with think to a nother rug			00	0	2pt 1
AF5/VR-4 Univ	erour opeen unit rendry cor while rendrie to a rio me riog		101 - 1,000	.69		and the second se
AF5/VR-4 Univ Keltek:	Amplifier 8 to 12.4 Gc 100 watts 40 dB gain	9200.00		.69	11	Opf 1
MF5/VR-4 Univ Keltek: KR630-100 TWT		9200.00	101 - 1,000 1,001 up	The second second	1(1;	Opf 1 2pf 1
MF5/VR-4 Univ Keltek: KR630-100 TWT Polarad:		9200.00		The second second	10 12 11	0pf 1 2pf 1 5pf 1
Keltek: XR630-100 TWT Polarad: 2038/2436/1102A				The second second	10 12 11 11	Opf 1 2pf 1

Toll Free Number 800-528-0180 (For orders only)

2	RS				
	PRICE	TYPE	PRICE	TYPE	PRICE
	\$15.00	2N5590	\$8.15	MM1550	\$10.00
	15.00	2N5591	11.85	MM1552	50.00
	15.00	2N5637	22.15	MM1553	56.50
	15.00	2N5641	6.00	MM1601	5.50
	45.00	2N5642	10.05	MM1602/2N5842	7.50
	2.52	2N5643	15.82	MM1607	8.65
	12.35	2N6545	12.38	MM1661	15.00
	25.00	2N5764	27.00	MM1669	17.50
	7.00	2N5842	8.78	MM1943	3.00
	18.35	2N5849	21.29	MM2605	3.00
	15.50	2N5862	51.91	MM2608	5.00
	3.90	2N5913	3.25	MM8006	2.23
	5.00	2N5922	10.00	MMCM918	20.00
	4.30	2N5942	46.00	MMT72	1.17
	1.15	2N5944	8.92	MMT74	1.17
	1.04	2N5945	12.38	MMT2857	2.63
	1.05	2N5946	14.69	MRF245	33.30
	1.48	2N6080	7.74	MRF247	33.30
	12.60	2N6081	10.05	MRF304	43.45
	3.90	2N6082	11.30	MRF420	20.00
	9.32	2N6083	13.23	MRF450	11.85
	1.57	2N6084	14.66	MRF450A	11.85
	7.20	2N6094	7.15	MRF454	21.83
	6.00	2N6095	11.77	MRF458	20.68
	1.09	2N6096	20.77		
	2.80	2N6097	29.54		
	4.49	2N6136	20.15	MRF502	1.08
	3.34	2N6166	38.60	MRF504	6.95
	12.10			MRF509	4.90
	26.86			MRF511	8.15
	1.80	2N6439	45.77	MRF901	3.00
	2.00	2N6459/PT9795	18.00	MRF5177	21.62
	14.60	2N6603	12.00	MRF8004	1.60
	1.20	2N6604	12.00	PT4186B	3.00
	3.62	A50-12	25.00	PT4571A	1.50
	2.92	BFR90	5.00	PT4612	5.00
	2.23	BLY568C	25.00	PT4628	5.00
	19.00	BLY568CF	25.00	PT4640	5.00
	12.31	CD3495	15.00	PT8659	10.72
	4.03	HEP76/S3014	4.95	PT9784	24.30
	1.66	HEPS3002	11.30	PT9790	41.70
	3.40	HEPS3003	29.88	SD1043	5.00

SD1043

SD1116

SD1118

SD1119

40281

40282 40290

TRWMRA2023-1.5

220pf

240pf

270pf

300pf

330pf 360pf

390pf

430pt 470pt

510pf 560pf

620pf 680pf

820pf

1000pf

5.00

3.00

5.00

3.00

42.50

10.90

11.90

2.48

1200pf

1500pf

1800pf 2200pf

2700pf

3300pt

3900pt 4700pt

5600p1

6800pf 8200pf

.010mf

.012mf

.015mf

.018mf

29.88

9.95

19.90

24.95

11.34 2.56

50.00

32.20

27pf

33pt

39pt

47pt

56pf

68pf

82pt

100pf

110pf

120pf

130pf

150pf

160pf

180pf

200pf

CHOICE \$24.95

MHZ electronics

MOTOROLA Semiconductor

MRF454

\$21.83

NPN SILICON RF POWER TRANSISTORS

mercial and amateur radio equipment to 30 MHz.

 Specified 12.5 Volt, 30 MHz Characteristics – Output Power = 80 Watts Minimum Gain = 12 dB Efficiency = 50%

NPN SILICON RF POWER TRANSISTOR

designed primarily for use in large-signal output amplifier stages. Intended for use in Citizen-Band communications equipment operating at 27 MHz. High breakdown voltages allow a high percentage of up-modulation in AM circuits.

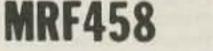
 Specified 12.5 V, 27 MHz Characteristics – Power Output = 4.0 Watts Power Gain = 10 dB Minimum Efficiency = 65% Typical

MRF475

NPN SILICON RF POWER TRANSISTOR

... designed primarily for use in single sideband linear amplifier output applications in citizens band and other communications equipment operating to 30 MHz. Toll Free Number 800-528-0180 (For orders only)

The RF Line



\$20.68

NPN SILICON RF POWER TRANSISTOR

commerical and amateur radio equipment to 30 MHz.

Specified 12.5 Volt, 30 MHz Characteristics

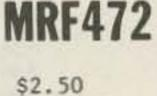
Output Power = 80 Watts Minimum Gain = 12 dB Efficiency = 50%

Capable of Withstanding 30:1 Load VSWR @ Rated Pout and VCC

\$46.45 440 to 470MC

UHF POWER AMPLIFIER MODULE

designed for 12.5 volt UHF power amplifier applications in





A COLORED TO A COL

- Characterized for Single Sideband and Large-Signal Amplifier Applications Utilizing Low-Level Modulation.
- Specified 13.6 V, 30 MHz Characteristics Output Power = 12 W (PEP) Minimum Efficiency = 40% (SSB) Output Power = 4.0 W (CW) Minimum Efficiency = 50% (CW) Minimum Power Gain = 10 dB (PEP & CW)

Common Collector Characterization

Tektronix Test Equipment

6	Wideband High Gain Plug In	5 51.00
CA.	Dust Trace Plug In	120.00
	Fast Rise DC Flug In	63.00
n N R	Sampling Plug in	200.00
R	Transistor Risetime Plug In	116.00
W	High Gain Differential Comparator Plug In	283.00
TU-2	Test Load Plug In for 530/540/550 Main Frames	50.00
1A2	Wideband Dual Trace Plug In	216.00
151	Sampling Unit With 350P5 Hisetime DC to 1047	730.00
2A61	AC Differential Plug In	133.00
353	Dual Trace Sampling DC to 10H2 Plug In	250.00
3576	Dual Trace Sampling DC to 875MHZ Plug IN	250.00
3177A	Sampling Sweep Plug In	250.00
31.10	Spectrum Analyzer I to 36MHZ Plug IN	1000.00
50	Amplifier Plug In	50.0
51	Sweep Plug In	50.00
5.IB	Wideband High Gain Plug In	25.00
53/54B	Wideband High Gain Plug In	45.00
53/540	Dual Trace Plug In	112.5
53/540	High Gain DC Differential Plug In	38.0
53/540	Wideband DC Differential Plug In	68.00
53/54L	Fast Rise High Sain Plug In	.68.0
84	Test Plug In For 580/581 Main Frames	75.0
107	Square Wave Generator .4 to IMHZ	48.0
RM122	Preamplifier 2Hz to 40KHZ	63.0
123	AC Coupled Preamplifier	25.0
131	Current Probe Amplifier	50.0
184	Time Mark Generator	363.0
R240	Program Control Unit	150.0
260	Trigger Countdown Unit	84.0
455	Portable Dual Trace 50MHZ Scope	2000.0
465	Portable Dual Trace 100MHZ Scope	2500.0
503	DC to 450KHZ Scope Rack Mount	250.0
535A	DC to 15MHZ Scope Rack Mount	263.0
543	DC to 33MHZ Scope	300.0
561	OC to 10MHZ Scope Rack Mount	150.0
561A	DC to 10MHZ Scope Rack Mount	200.0

industrial and commercial FM equipment operating from 400 to 512 MHz

 Specified 12.5 Volt, UHF Characteristics – Output Power = 13 Watts Minimum Gain = 19.4 dB Harmonics = 40 dB



50 Ω Input/Output Impedance

MHW 710 - 2

- Guaranteed Stability and Ruggedness
- Gain Control Pin for Manual or Automatic Output Level Control
- Thin Film Hybrid Construction Gives Consistent Performance and Reliability

Scopes with Plug-in's

561A	DC to 100942 Scope with a 3576 Dual Trace DC to 875MHZ Sampling Plug In and a 3177A Sweep Plug In. Rack Mount	600.00
565	DC to 10MH2 Dual Beam Scope with a 2A63 Diff and a 2A61 Diff. Plug In's	900,00
581	DC to 80MH2 Scope with a 82 Duel Trace High Genn Plug In	650.00

Tubes

2E26	\$ 5.00	4CX350F3	\$116.00	6146W	12.00
3-5002	102.00	4CX1000A	300.00	6159	10,60
3+1000Z	268.00	4CX15008	350.00	6161	75,00
3828/866A	5.00	4CX15000A	750.00	6293	10.50
3X2500A3	158.00	4E27	50.00	6360	6.95
4-65A	45:00	4x150A	41.00	6907	40,00
4-125A	58,50	4#1500	57.00	6939	14.75
4-250A	68.50	481500	34.00	7360	12:00
4-400A	71.00	5728/T160L	39.00	7984	10.40
4-1000A	164.00	6176	5.00	807F	49.00
5-500A	145.00	61.06	. 5.00	8106	2.00
4CX2508	65.00	811A	12.95	8156	7.85
4CX250F/G	55,00	813	29.00	8226	127.70
4CX250K	113.00	5894/A	42.00	8295/PL172	328.00
4CX250R	92.00	6146	5.00	B458	25.75
4CX300A	147.00	6146A	6.00	H568A/A%	50,00
4CX350A	107.00	£1468/8298A	7.00	8908	9.00
and the second sec	and a second second			8950	9.00

MICROWAVE COMPONENTS

COMPUTER I.C. SPECIALS

ARRA

AINIA			IVILIVIORT	DESCRIPTION		PRICE
2416 3614-60 KU520A 4684-20C 6684-20F	Variable Attenuator Variable Attenuator 0 to 60dB Variable Attenuator 18 to 26.5 GHz Variable Attenuator 0 to 180dB Variable Attenuator 0 to 180dB	\$ 50.00 75.00 100.00 100.00 100.00	2708 2716/2516 2114/9114 2114L2	1K x 8 EPROM 2K x 8 EPROM 5Volt St 1K x 4 Static RAM 450 1K x 4 Static RAM 250	Ons Ons	\$ 7.99 20.00 6.99 8.99
General I	Microwave		2114L3 4027	1K x 4 Static RAM 350 4K x 1 Dynamic RAM	Ons	7.99 3.99
	upler 2 to 4GHz 20dB Type N	75.00	4060/2107 4050/9050	4K x 1 Dynamic RAM 4K x 1 Dynamic RAM		3.99 3.99
Directional co	upter 2 co wonz zoob type w	75.00	2111A-2/8111 2112A-2	256 x 4 Static RAM 256 x 4 Static RAM		3.99
Hewlett F	Packard		2115AL-2 6104-3/4104	1K x 1 Static RAM 55r 4K x 1 Static RAM 320		4,99
H487B	100 ohms Neg Thermistor Mount (NEW)	150.00	7141-2 MCM6641L20	4K x 1 Static RAM 200 4K x 2 Static RAM 200	Ons	14.99 14.99
H487B 477B	100 ohms Neg Thermistor Mount (USED) 200 ohms Neg Thermistor Mount (USED)	100.00	9131	1K x 1 Static RAM 300		10.99
X487A X487B	100 ohms Neg, Thermistor Mount (USED) 100 ohms Neg, Thermistor Mount (USED)	100.00				
			C.P.U.'s EC	DT.		
J468A 478A	100 ohms Neg Thermistor Mount (USED) 200 ohms Neg Thermistor Mount (USED)	150.00				
J382	5.85 to 8.2 GHz Variable Attenuator 0 to 50d8	250.00	MC6800L MCM6810AP	Microprocessor 128 x 8 Static RAM 45		13,80 3,99
X382A	8.2 to 12.4 GHz Variable Attenuator 0 to 50dB	250.00	MCM68A10P MCM68B10P	128 x 8 Static RAM 30 128 x 8 Static RAM 25		4.99 5.99
			MC6820P MC6820L	PIA PIA		8.99 9.99
394A NK292A	1 to 2 GHz Variable Attenuator 6 to 120dB Waveguide Adapter	250.00	MC6821P MC68821P	PIA PIA		8.99 9.99
K422A	18 to 26.5 GHz Crystal Detector	250.00	MCM6830L7 MC6840P	Mikbug PTM		14.99 8.99
8436A	Bandpass Filter 8 to 12.4 GHz	75.00	MC6845P MC6845L	CRT Controller CRT Controller		29.50 33.00
84205	2 CHr. Notch Silter	76.00	MC6850L	ACIA		10.99
8439A 8471A	2 GHz Notch Filter RF Detector	75.00 50.00	MC6852P	SSDA		5.99
H532A	7.05 to 10 GHz Frequency Meter	300.00	MC6852L MC6854P	SSDA ADLC		11.99 22.00
G532A J532A	3.95 to 5.85 GHz Frequency Meter 5.85 to 8.2 GHz Frequency Meter	300.00	MC6860CJCS MC6862L	0-600 BPS Modem 2400 BPS Modem		29,00 14,99
			MK3850N~3 MK3852P	F8 Microprocessor F8 Memory Interface		9,99 16,99
809A	Carriage with a 444A Slotted Line Untuned Detector Probe and 809B Coaxial Slotted Section 2.6 to 18 GHz	175.00	MK3852N MK3854N	F8 Memory Interface F8 Direct Memory Acce	ess	9,99
			8008-1 8080A	Microprocessor Microprocessor		4,99 8,99
			280CPU 6520	Microprocessor		14.99
Merrimac			6530	Support For 6500 ser	ies	7.99 15.99
			2650 TMS1000NL	Microprocessor Four Bit Microprocess		10.99 9.99
AU-25A/ AU-26A/	801115 Variable Attenuator 801162 Variable Attenuator	100.00	TMS4024NC TMS6011NC	9 x 64 Digital Storag UART	ge Buffer (FIFO)	9.99 9.99
			MC14411 AY5-4007D	Bit Rate Generator Four Digit Counter/Di	isplay Drivers	11.99 8.99
Minuelah	EVD		AY5-9200 AY5-9100	Repertory Dialler Push Button Telephone		9,99 7,99
Microlab/	FAR		AY5-2376 AY2-8500	Keyboard Encoder TV Game Chip		19.99 5.99
X6385	Horn 8.2 - 12.4 GHz	60.00	TR1402A PR1472B	UART		9.99 9.99
601-818 Y610D	X to N Adapter 8.2 - 12.4 GHz Coupler	35.00	PT14828 8257	UART DMA Controller		9.99
		10100	8251 8228	Communication Interfa		9.99 9.99
Narda			8212	System Controller & B 8 Bit Input/Output Po		5.00 5.00
Varua			MC14410CP MC14412	2 of 8 Tone Encoder Low Speed Modem		9.99 14.99
4013C-10/	22540A Directional Coupler 2 to 4 GHz 10db Type SMA	90.00	MC14408 MC14409	Binary to Phone Pulse Binary to Phone Pulse		12.99 12.99
1014-10/ 1014C-6/	22538 Directional Coupler 3.85 to 8 GHz 10dB Type SMA 22876 Directional Coupler 3.85 to 8 GHz 6dB Type SMA	90.00	MC1488L MC1489L	RS232 Driver RS232 Receiver		1.00
4015C-10/ 4015C-30/	22539 Directional Coupler 7.4 to 12 GHz 10dB Type SMA 23105 Directional Coupler 7 to 12.4 GHz 30dB Type SMA	95.00 95.00	MC1405L MC1406L	A/D Converter Subsyst 6 Bit D/A Converter	tem	9.00 7.50
3044-20 3040-20	Directional Coupler 4 to 8 GHz 20dB Type N Directional Coupler 240 to 500 MC 20dB Type N	125.00 125.00	MC1408/6/7/8 MC1330P	8 Bit D/A Converter Low Level Video Detec	tor	4.50
3043-20/	22006 Directional Coupler 1.7 to 4 GHz 20dB Type N	125.00	MC1349/50 MC1733L	Video IF Amplifier		1.50 1.17
3003-10/	22011 Directional Coupler 2 to 4 GHz 10dB Type N 22012 Directional Coupler 2 to 4 GHz 30dB Type N	75.00	LM565	LM733 OP Amplifier Phase Lock Loop		2.40 2.50
3043-30/		125.00				
22574	22007 Directional Coupler 1.7 to 3.5 GHz 30dB Type N Directional Coupler 2 to 4 GHz 10dB Type N	125.00				
3033 3032	Coaxial Hybrid 2 to 4 GHz 3dB Type N Coaxial Hybrid 950 to 2 GHz 3 dB Type N	125.00 125.00	O			
784/ 22377	22380 Variable Attenuator 1 to 90dB 2 to 2.5 GHz Type SMA Waveguide to Type N Adapter	550.00 35.00	al		- 48	
120-6 1503	Fixed Attenuator 8.2 to 14.4 GHz 6 dB Waveguide	50.00 25.00				
			-	L	- electr	onics
PRD					CICCCI	6.9
/101	12.4 to 18 GHz Variable Attenuator 0 to 60dB	300.00	I oll Fr	ee Number	Z -48 - electro	
(101)	8.2 to 12.4 GHz Variable Attenuator 0 to 60dB Variable Attenuator 0 to 60dB	200.00 200.00	800-52	8-0180		
205A/367 1958	Slotted Line with Type N Adapter 8.2 to 12.4 GHz Variable Attenuator 0 to 50dB	100.00	(For or	ders only)	(602) 24	2-8916
1858S1 196C	7.05 to 10 GHz Variable Attenuator 0 to 40d8 8.2 to 12.4 GHz Variable Attenuator 0 to 45dB	100.00				
		100.00		21	11 W Com	alback
170B 588A	3.95 to 5.85 GHz Variable Attenuator 0 to 45dB Frequency Meter 5.3 to 6.7 GHz			4	II w. Call	ciuack
1708 588A 140A,C,D,E 109J,1	3.95 to 5.85 GHz Variable Attenuator 0 to 45dB Frequency Meter 5.3 to 6.7 GHz Fixed Attenuators Fixed Attenuators	100.00 25.00 25.00			11 W. Cam nix, Arizona	

DESCRIPTION	PRICE
1K * 8 EPROM 2K * 8 EPROM SVolt Single Supply 1K * 4 Static RAM 450ns 1K * 4 Static RAM 250ns 1K * 4 Static RAM 350ns 4K * 1 Dynamic RAM 4K * 1 Dynamic RAM 256 * 4 Static RAM 256 * 4 Static RAM 1K * 1 Static RAM 55ns 4K * 1 Static RAM 320ns 4K * 1 Static RAM 200ns 1K * 1 Static RAM 200ns	\$ 7.99 20.00 6.99 8.99 7.99 3.99 3.99 3.99 3.99 3.99 3.99 14.99 14.99 14.99 14.99 14.99
DT. Microprocessor 128 x 8 Static RAM 450ns 128 x 8 Static RAM 360ns 128 x 8 Static RAM 250ns PIA PIA PIA PIA	13.80 3.99 4.99 5.99 8.99 9.99 8.99 9.99
	<pre>1K * 8 EPROM 2K * 8 EPROM SVolt Single Supply 1K * 4 Static RAM 450ns 1K * 4 Static RAM 250ns 1K * 4 Static RAM 350ns 4K * 1 Dynamic RAM 4K * 1 Dynamic RAM 256 * 4 Static RAM 256 * 8 Static RAM 200ns 1K * 1 Static RAM 200ns 1K * 1 Static RAM 200ns 25 * 8 Static RAM 200ns 1K * 1 Static RAM 200ns 25 * 8 Static RAM 200ns 25 * 8 Static RAM 250ns 28 * 8 Static RAM 20 * 8 * 8 * 8 * 8 * 8 * 8 * 8 * 8 * 8 *</pre>

ASOLA .	OLE ED TELA ONE ADTIGUTE RECENDENT O ED DOND	1.50.00	MCM68810P MC6820P	128 x 8 Static RAM 250ns	5.99
			MC6820L	PIA PIA	8.99 9.99
3044	the O CHE Verificate Antonioter 5 to 10040	250 00	MC6821P	PIA	8.99
394A NK292A	1 to 2 GHz Variable Attenuator 6 to 120dB Waveguide Adapter	250.00	MC68821P	PIA	9,99
K422A	18 to 26.5 GHz Crystal Detector	250.00	MCM6830L7	Mikbug	14.99
NACCH	to to co.5 one crystal betector	230.00	MC6840P	PTM	8.99
8436A	Bandpass Filter 8 to 12.4 GHz	75.00	MC6845P	CRT Controller	29.50
ur un	wantpass () ter to ter tote	13.00	MC6845L	CRT Controller	33.00
			MC6850L	ACIA	10.99
8439A	2 GHz Notch Filter	75.00			
8471A	RF Detector	50.00	MC6852P	SSDA	5.99
			MC6852L	SSDA	11.99
H532A	7.05 to 10 GHz Frequency Meter	300.00	MC6854P	ADLC	22.00
G532A	3.95 to 5.85 GHz Frequency Meter	300.00	MC6860CJCS	0-600 BPS Modem	29,00
J532A	5.85 to 8.2 GHz Frequency Meter	300.00	MC6862L	2400 BPS Modem	14.99
			MK3850N-3	F8 Microprocessor	9.99
809A	Carriage with a 444A Slotted Line Untuned Detector Probe		MK3852P	F8 Memory Interface	16.99
00.34	and 8098 Coaxial Slotted Section 2.6 to 18 GHz	175.00	MK3852N MK3854N	F8 Memory Interface	9,99
	and doub constant proceed accentation and to the		8008-1	F8 Direct Memory Access Microprocessor	9,99
			8080A	Microprocessor	4,99
			ZBOCPU	Microprocessor	8.99 14.99
			6520	PIA	
			6530	Support For 6500 series	7.99
Merrimac			2650	Microprocessor	15.99
			TMS1000NL	Four Bit Microprocessor	9,99
AU-25A/	801115 Variable Attenuator	100.00	TMS4024NC	9 x 64 Digital Storage Buffer (FIFD)	9.99
AU-26A/	801162 Variable Attenuator	100.00	TMS6011NC	UART	9,99
All the second s		Charles How	MC14411	Bit Rate Generator	11.99
			AY5-4007D	Four Digit Counter/Display Drivers	8.99
			AY5-9200	Repertory Dialler	9,99
Microlab/I	EYP		AY5-9100	Push Button Telephone Diallers	7.99
Wilcrolab/1	TAN		AY5-2376	Keyboard Encoder	19.99
			AY2-8500	TV Game Chip	5.99
	nationalist data an	33 244	TR1402A	UART	9.99
X6385	Horn 8.2 - 12.4 GHz	60.00	PR1472B	UART	9.99
601-818	X to N Adapter 8.2 - 12.4 GHz	35.00	PT14828	UART	9.99
¥610D	Coupler	75.00	8257	DMA Controller	9.99
			8251	Communication Interface	9.99
			8228	System Controller & Bus Driver	5.00
Narda			8212	8 Bit Input/Output Port	5.00
Indiud			MC14410CP	2 of 8 Tone Encoder	9,99
			MC14412	Low Speed Modem	14.99
4013C-10/	22540A Directional Coupler 2 to 4 GHz 10db Type SMA	90.00	MC14408	Binary to Phone Pulse Converter	12.99
4014-10/	22538 Directional Coupler 3.85 to 8 GHz 10dB Type SMA	90.00	MC14409 MC1488L	Binary to Phone Pulse Converter	12.99
4014C-6/	22876 Directional Coupler 3.85 to 8 GHz 6d8 Type SMA	90.00	MC1489L	RS232 Driver RS232 Receiver	1.00
4015C-10/	22539 Directional Coupler 7.4 to 12 GHz 10dB Type SMA	95.00	MC1405L	A/D Converter Subsystem	1.00
4015C-30/	23105 Directional Coupler 7 to 12.4 GHz 30dB Type SMA	95.00	MC1406L	6 Bit D/A Converter	9.00
3044-20	Directional Coupler 4 to 8 GHz 20dB Type N	125.00	MC1408/6/7/8	8 Bit D/A Converter	7.50
3040-20	Direcitonal Coupler 240 to 500 MC 20dB Type N	125.00	MC1330P	Low Level Video Detector	4.50
			MC1349/50	Video IF Amplifier	1.50
3043-20/	22006 Directional Coupler 1.7 to 4 GHz 20d8 Type N	125.00	MC1733L	LM733 OP Amplifier	2.40
3003-10/	22011 Directional Coupler 2 to 4 GHz 10dB Type N	75.00	LM565	Phase Lock Loop	2.50
3003-30/	22012 Directional Coupler 2 to 4 GHz 30dB Type N	75.00	0.000	Flase cock coop	2.50
		to the second			
3043-30/	22007 Directional Coupler 1.7 to 3.5 GHz 30dB Type N	125.00			
22574	Directional Coupler 2 to 4 GHz 10dB Type N	125.00			
3033	Coaxial Hybrid 2 to 4 GHz 3dB Type N	125.00			
3032	Coaxial Hybrid 950 to 2 GHz 3 dB Type N	125.00		977 -48	
784/	22380 Variable Attenuator 1 to 90dB 2 to 2.5 GHz Type SMA				
2377	Waveguide to Type N Adapter	35.00			
20-6	Fixed Attenuator 8.2 to 14.4 GHz 6 dB	50.00			
3503	Waveguide	25.00			
				elect	ronice
PRD				- cicci	
I ND			Tell E	noo Number	
U101	12.4 to 18 GHz Variable Attenuator 0 to 60dB	300.00		ree Number	
X101	8.2 to 12.4 GHz Variable Attenuator 0 to 60d8	200.00	000 50	00.0100	
C101	Variable Attenuator 0 to 60dB	200.00	800-52	28-0180	
205A/367	Slotted Line with Type N Adapter	100.00	15-	udana anka) ((00) (112 0016
1958	8.2 to 12.4 GHz Variable Attenuator 0 to 50dB	100.00	(For o	rders only) (602)	242-8916
	7.05 to 10 GHz Variable Attenuator 0 to 40d8	100.00		(00-)	
1858S1	8.2 to 12.4 GHz Variable Attenuator 0 to 45dB	100.00			
196C	one to ren4 and variable Attendator 0 to 4500				
196C 170B	3.95 to 5.85 GHz Variable Attenuator 0 to 45dB	100.00			melhack
185851 196C 1708 588A	3.95 to 5.85 GHz Variable Attenuator 0 to 45dB Frequency Meter 5.3 to 6.7 GHz	100.00		2111 W. Ca	melback
196C 170B 588A 140A,C,D,E	3.95 to 5.85 GHz Variable Attenuator 0 to 45dB Frequency Meter 5.3 to 6.7 GHz Fixed Attenuators	100.00 25.00			
196C 170B 588A	3.95 to 5.85 GHz Variable Attenuator 0 to 45dB Frequency Meter 5.3 to 6.7 GHz	100.00		Phoenix, Arizon	



\$47,75

325123

233424

1.新算新發調

- 40

39

CA 278 7 80 CC 191 39 CA CA 200 1 90 CA CA 200 1 90 CA CA 300 1 25 CA 300 1 20 CA CA 300 1 90 CA CA 300 1 90

400 357

CA/CC .

CC 357 CC 4 500 CC CA 500 CC CA 500 CC CA 800

Counter 821

TRANSFORMERS

12.4以 (計 前時 四星

6V 300 ma 12 Vall 300 ma transfer

12V 250 ma wall plug.

12V CT 250 ma war plug 24V CT 100 ma

10V 1 2 amp wall plug

12V 6 amp 12V 500 ma wall plug

DISPLAY LEDS

MARS

\$\$\$N72/74 06704 06707/06707#

01.727/728

DL 747:750

FND:500:507 FND:503/510

FND800-807

3 mgt Bubble

10 digit display

7%20 Claires photocells

7%D388

12V 1 amp walk plug 0.50 10/15 VAC 8/16 VA wall plug 9.75

Remember, other computers only offer Super Elf features at additional cost or not at all. Compare before you buy. Super Elf Kit \$106.95, High address option \$8.95, Low address option \$9.95. Custom Cabinet with drilled and labelled plexiglass front panel \$24.95. All metal Expansion Cabinet, painted and silk screened, with room for 5 S-100 boards and power supply \$57.00. NiCad Battery Memory Saver Kit \$6.95. All kits and options also completely assembled and tested.

Questdata, a software publication for 1802 computer users is available by subscription for \$12.00 per 12 issues. Single issues \$1.50. Issues 1-12 bound \$16.50.

Tiny Basic Cassette \$10.00, on ROM \$38.00. original Elf kit board \$14.95. 1802 software; Moews Video Graphics \$3.50. Games and Music \$3.00, Chip 8 Interpreter \$5.50.

74LS17 74LS12 74	2N 8577711111122208 811889 81189 81180	9400CJVF 1CL7103 1CL7103 1CL7103 1CL7107 CM05 CD4000 CD4000 CD4000 CD4000 CD4000 CD4000 CD4000 CD4000 CD4000 CD4001 CD4015 CD4015 CD4015 CD4017 CD4018 CD4017 CD4018 CD4012 CD4021 CD	844022 其后高目法言学起高智慧的因为因为24523日第5部	INTERPACE 8095 8096 8097 8098 8097 8098 8097 8098 8097 8098 8098	185456557555	UART/FIF0 AY5-1013 AY5-1014 3341 PHOM 1702A 2708 27165 Yust 62716 5 Yust 62716 5 Yust 62716 5 Yust 62716 5 Yust 62716 5 Yust 62716 8 Yust 62716 8 Yust 62716 8 Yust 62716 8 Yust 62716 8 Yust 62716 8 Yust 8748 8 Yust 87552 1 Yust 825125 1 Yust		AK/15K Eprom Kit (less PROMS) \$89.00 Matherbaard \$39.00 Extender Board \$15.00 RESUSTORS to wait 5% 10 per type 03 25 per type 03 35 per type 015 1000 per type 015 1000 per type 015 1000 per type 015 1000 per type 15 1000 per type 15 1000 per type 15 1000 per type 15 Televideo Terminal Model 512 \$785.00 Model 520 \$385.00 Thy Basis Experimentary Kit \$10.00	MAN4710 CA / MAN4740 CC / MAN6540 CC / MAN6710 CA /	40 1 20 40 1 20 40 30 40 2 95 56 2 95 50 1 35 50 1 35 51 1 35 52 25 53 2 25 53 2 25 53 2 35 53 2 35
--	--	---	----------------------------------	---	--------------	--	--	---	--	---

185 MHz

7143 MH

5536 MHz

18,432 MHz

22.1184 MHz

AY5-2375 AY5-3600

AY5-9100

AY5-9200 74C922

740923

HD0165-

0825P

08255

Cover

0655

DAISP

DATSS

timeter.

Complete Set

Slopwatch Kit

Auto Clock #11

AY5-9400

D Connectors HS232

Hickol 2% Digit LED mai-

Digital Cluck Kit 14.95

\$4.39818 MHz

KEYBUARD ENC

410

4.55

ODERS.

\$12.50

10.50

16.50 5.50 5.50

6.95

3.昭 5.20 1.部

1.95

218 216

1.50

\$8.95

25.95

17.95

10.50

MICROPROCESSOR

10.95

主矢

9.95

11.95

4.95

3.95 3.95

12.95

1,95,99,90

2.90

3.4555

15.95

8259 1800CP plan 13 85

18617 8.50 CDP1802CD 28.85 GDP1802D 35.00 CDP1816F 7.95

6502

6504

6522 6800

6802 6820 6850

BDBOA

8065

8086 280 280A

おい

148.53.96.62.22.53.75.56.98.8

1.86

100000000

004566

CD4583

CD4585

CD40192 74000 74004

74C74 74C76 74C90 74C90 74C90 74C154 74C160

74C175 74C180 74C201 74C305

740900

74095

14,92

740525 740301

740837

INTERFACE

PROM Eraser

141939

42215

74296N

74,58534

743668

143676

74L580 TTL

74L500N 74L502N

4L504N

ALSUSN

46508N

41.510N

ALS13N

41.5144

NUSSEN

NI.522N

14.52%

142.530M

7415338

741,536N

4.5746

14L575N

ALSON

142 555 281

742.595N

4L5107%

74L5112N

MLS1134

LM1817

LM1683

(M)111

LM7902

LM3900A

1.403605

LM3909N

MC1458V

NE550N

NES55V

NESSEA NESESA

NES66V

NES67V

NE5708

76LOS TELOR 7EMICS

75108

75481CN

75482CN

75484CN

80368 6700CJ

6701CN

\$750CJ

10130

A IN D CONVERTER 740923

4.50 13.95

22.00

13,95

9.95 7.40 9.50 14.25

222222535005555599

助行の

4555905791010

assembled, 25 PROM capacity \$37,50 (with timer \$69.50). 6 PROM capacity OSHA/ UL version \$69.50 (with timer \$94.50).

Z80 Microcomputer

16 bit I/O, 2 MHz clock, 2K RAM, ROM Breadboard space. Excellent for control. Bare Board \$28.50. Full Kit \$99.00. Monitor \$20.00. Power Supply Kit \$35.00. Tiny Basic \$30.00

S-100 Computer Boards

· · · · · · · · · · · · · · · · · · ·	
8K Static Godbout Econo IIA Kit	149.00
16K Static Godbout Econo XIV Kit	269.00
24K Static Godbout Econo XX-24 Kit	414.00
32K Static Godbout Econo XX-32 Kit	537.00
16K Dynamic RAM Klt	289.00
32K Dynamic RAM Kit	328.00
64K Dynamic RAM Kit	399.00
Video Interface Kit	\$139.00

80 IC Update Master Manual \$39.00 Comp. IC data selector, 2700 pg. master reference guide. Over 51,000 cross references. Free update service through 1980. Domestic postage \$3.50.

Modem Kit \$60.00

State of the art, orig., answer. No tuning necessary, 103 compatible 300 baud. Inexpensive acoustic coupler plans included. Bd. only \$17.00.

LRC 7000 + Printer \$389.00

40/20 column dot matrix impact, std. paper. Interface all personal computers.

64/40/32/20 version \$405.00. Optional cables available

LRC 7000 printer interface cable for Super Elf \$35.00 with software

NiCad Battery Fixer/Charger Kit

Opens shorted cells that won't hold a charge and then charges them up, all in one kit w/full parts and instructions. \$7.95

Rockwell AIM 65 Computer

6502 based single board with full ASCII keyboard and 20 column thermal printer. 20 char. alphanumeric display. ROM monitor, fully expandable. \$405.00. 4K version \$450.00. 4K Assembler \$85.00, 8K Basic Interpreter \$100.00.

Special small power supply for AIM65 assem. in frame \$54.00. Complete AIM65 in thin briefcase with power supply \$499.00. Molded plastic enclosure to fit both AIM65 and power supply \$47.50. Special Package Price: 4K AIM, 8K Basic, power supply, cabinet \$625.00.

AIM65/KIM/VIM/Super Elf 44 pin expansion board; 3 female and 1 male bus. Board plus 3 connectors \$22.95.

60 Hz Crystal Time Base Kit \$4.40 Converts digital clocks from AC line frequency to crystal time base. Outstanding accuracy.

Video Modulator Kit \$9.95 Convert TV set into a high quality monitor w/o affecting usage. Comp. kit w/full instruc.

Multi-volt Computer Power Supply 8v 5 amp, ±18v .5 amp, 5v 1.5 amp, -5v .5 amp, 12v .5 amp, -12v option. ±5v, ±12v are regulated. Basic Kit \$29.95. Kit with chassis and all hardware \$43.95. Add \$4.00 shipping. Kit of hardware \$14.00. Woodgrain case \$10.00. \$1.50 shipping.

This is truly an astounding value! This board has been designed to allow you to decide how you want it optioned. The Super Expansion Board comes with 4K of low power RAM fully addressable anywhere in 64K with built-in memory protect and a cassette interface. Provisions have been made for all other options on the same board and it fits neatly into the hardwood cabinet alongside the Super Elf. The board includes slots for up to 6K of EPROM (2708, 2758, 2716 or TI 2716) and is fully socketed. EPROM can be used for the monitor and Tiny Basic or other purposes. A IK Super ROM Monitor \$19.95 is available as an on board option in 2708 EPROM which has been preprogrammed with a program loader/ editor and error checking multi file cassette read/write software, (relocatable cassette file) another exclusive from Quest. It includes register save and readout, block move capability and video graphics driver with blinking cursor. Break

of in warranty repairs, Full documentation.

The Super Elf includes a ROM monitor for pro-

gram loading, editing and execution with SINGLE

STEP for program debugging which is not in-

cluded in others at the same price. With SINGLE

STEP you can see the microprocessor chip opera-

ting with the unique Quest address and data bus

displays before, during and after executing in-

structions. Also, CPU mode and instruction cycle

are decoded and displayed on 8 LED indicators.

An RCA 1861 video graphics chip allows you to

connect to your own TV with an inexpensive video

modulator to do graphics and games. There is a

speaker system included for writing your own

music or using many music programs already

written. The speaker amplifier may also be used

A 24 key HEX keyboard includes 16 HEX keys

Super Expansion Board with Cassette Interface \$89.95

to drive relays for control purposes.

Quest Super Basic V5.0

A new enhanced version of Super Basic now available. Quest was the first company worldwide to ship a full size Basic for 1802 Systems. A complete function Super Basic by Ron Cenker including floating point capability with scientific notation (number range ±.17E³⁴), 32 bit integer ±2 billion; multi dim arrays, string arrays; string manipulation; cas-

Ohio Scientific Computers

CIP Series 2 \$455.00. Like an Apple at less than half the price! CIPMF Series 2 \$1199.00. Minifloppy version with additional RAM/ROM. Complete software and peripherals available. Send for free brochure.

Gremlin Color Video Kit \$69.95 32 x 16 alpha/numerics and graphics; up to 8 colors with 6847 chip; 1K RAM at E000. Plugs into Super Elf 44 pin bus. No high res. graphics. On board RF Modulator Kit \$4.95

1802 16K Dynamic RAM Kit \$149.00 Expandable to 32K. Hidden refresh w/clocks up to 4 MHz w/no wait states. Addl. 16K RAM \$63.00 **Tiny Basic Extended on Cassette** \$15.00 (added commands include Stringy, Array, Cassette I/O etc.) S-100 4-Slot Expansion \$ 9.95 Super Monitor VI.I Source Listing \$15.00

points can be used with the register save feature to isolate program bugs quickly, then follow with single step. If you have the Super Expansion Board and Super Monitor the monitor is up and running at the push of a button.

Other on board options include Parallel Input and Output Ports with full handshake. They allow easy connection of an ASCII keyboard to the input port. RS 232 and 20 ma Current Loop for teletype or other device are on board and if you need more memory there are two S-100 slots for static RAM or video boards. Also a 1K Super Monitor version 2 with video driver for full capability display with Tiny Basic and a video interface board. Parallel I/O Ports \$9.85, RS 232 \$4.50, TTY 20 ma I/F \$1.95, S-100 \$4.50. A 50 pin connector set with ribbon cable is available at \$15.25 for easy connection between the Super Elf and the Super Expansion Board. Power Supply Kit for the complete system (see Multi-volt Power Supply).

sette I/O; save and load, basic, data and machine language programs; and over 75 statements, functions and operations. New improved faster version including renumber and essentially unlimited variables. Also, an exclusive user expandable command library. Serial and Parallel I/O included. Super Basic on Cassette \$55.00. Elf II Adapter Kit \$24.95 Plugs into Elf II providing Super Elf 44 and 50 pin plus S-100 bus expansion. (With Super Expansion). High and low address displays, state and mode LED's optional \$18.00. Super Color S-100 Video Kit \$129.95 Expandable to 256 x 192 high resolution color graphics. 6847 with all display modes computer controlled. Memory mapped. 1K RAM expandable to 6K. S-100 bus 1802, 8080, 8085, Z80 etc.

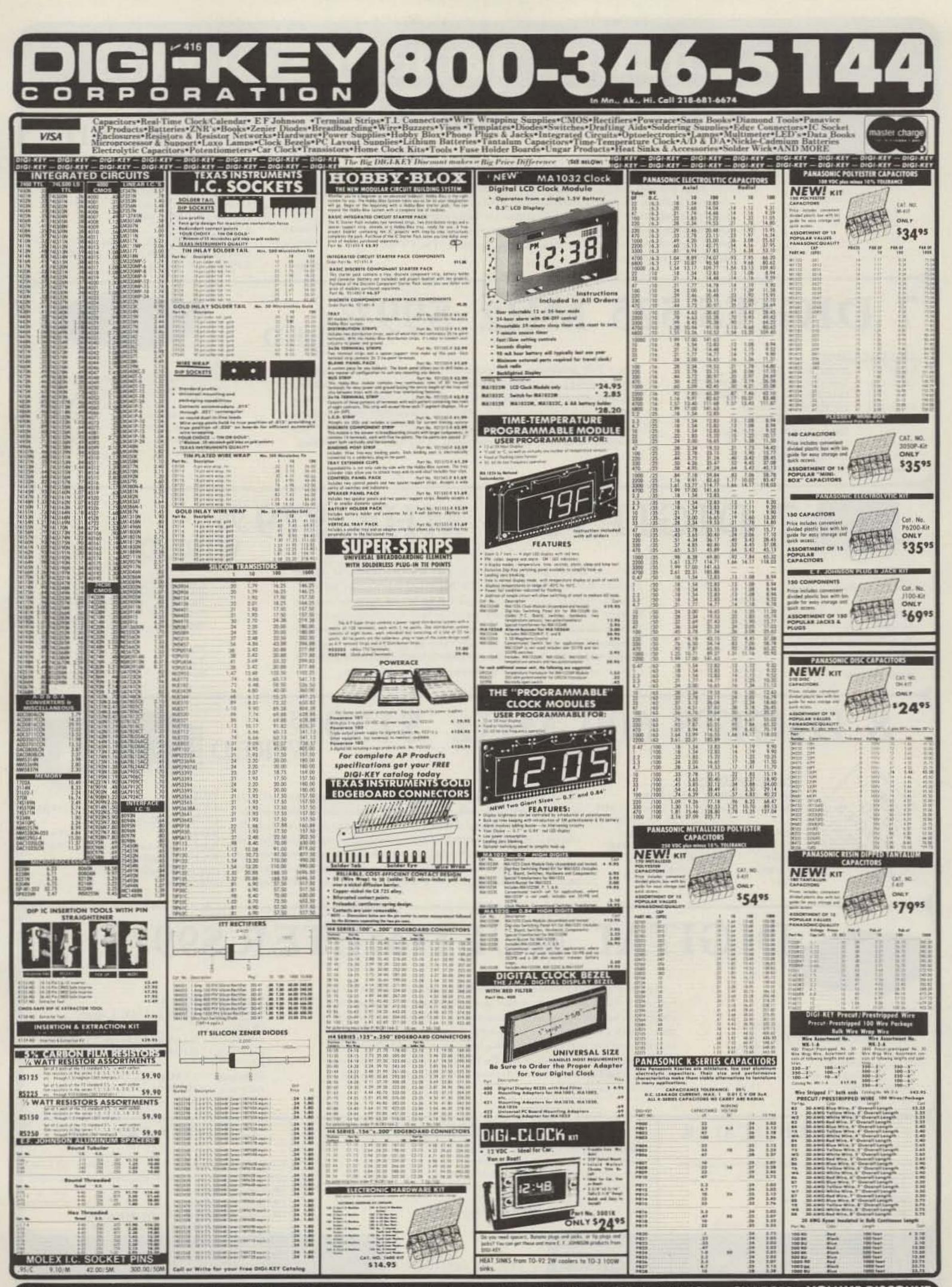
Dealers: Send for excellent pricing/margin program.

Editor Assembler \$25.00 (Requires minimum of 4K for E/A plus user source)

1802 Tiny Basic Source listing \$19.00 Super Monitor V2.0/2.1 Source Listing \$20.00

TERMS: \$5.00 min. order U.S. Funds. Calif residents add 6% tax. \$10.00 min. BankAmericard and Master Charge accepted. \$1.00 insurance optional. Postage: Add 5%. C.O.D. \$10.00 min. order.

FREE: Send for your copy of our NEW QUEST CATALOG. Include 48¢ stamp.



The Digi-Key volume discount and Service charges are simple to apply. Most items sold by Digi-Key may be combined for a volume discount. Items that are not discountable are identified by suffix-ND following the part number. After writing your order, total all of the discountable items and apply the appropriate discount. To this subtotal, add the non-discountable items. Then the Service charge. We pay all shipping and insurance to addresses in the U.S.A., Canada and Mexica when payment accompanies order.

d by the	SERVICE	CHARGES	VOLUME DISCOUNT
hen add	\$ 0.00-5 9.99	Add \$2.00 \$	0.00-5 99.99NI
	\$ 10.00-\$25.00	Add \$0.75 >	100.00-5249.99 Less 10
701	\$ 25.00-\$49.99	Add \$0.50 \$	250.00-5499.99 Less 15'
will be	\$ 50.00-599.99	Add \$0.25 \$	500.00-5999.99 Less 20'
	\$100.00 & Up	No Charge S	1000.00 & Up Less 25

WHEN ORDERING BY PHONE, CALL: 1-800-346-5144 (Mn., Ak., Hi., call 218-681-6674) By mail sand your order to: DIGI-KEY, Highway 32 South, Thief River Falls, MN 56701 You may pay by check, money order, Master Charge, VISA or C.O.D. DIGI-KEY GUARANTEE: Any parts or products purchased from Digi-Key that prove to be defective will be replaced or refunded if returned within 90 days from receipt with a copy of your invoice.

the first name in Counters! Tamsel. 9 DIGITS 600 MHz \$129 95

PRICES	
CT-90 wired, I year warranty CT-90 Kit, 90 day parts war	\$129.95
ranty	109.95
AC-1 AC adapter	3.95
BP I Nicad pack + AC	
Adaptes/Charger	12.95
OV-1. Micro-power Oven	
time have	49.95
External time have input	14.95

The CT-90 is the most versatile, feature packed counter available for less than \$300.00! Advanced design features include, three selectable gate times, nine digits, gate indicator and a unique display hold function which holds the displayed count after the input signal is removed Also, a 10mHz TCXO time base is used which enables easy zero beat calibration checks against WWV. Optionally; an internal nicad battery pack, external time base input and Micropower high stability crystal oven time base are available. The CT-90, performance you can count on!

SPECIFIC: Range:	ATIONS: WIRED
COLUMN TO COLUMN	
Sensitivity:	Less than 10 MV to 150 MHz
	Less than 50 MV to 500 MHz
Resolution:	0.1 Hz (10 MHz range)
	1.0 Hz (60 MHz range)
	10.0 Hz (600 MHz range)
Display:	9 digits 0.4" LED
Time base:	Standard-10.000 mHz, 1.0 ppm 20-40°C.
	Optional Micro-power oven-0.1 ppm 20-40°C
Power	8-15 VAC @ 250 ma

7 DIGITS 525 MHz \$9995

SPECIFICATIONS:


Range:	20 Hz to 525 MHz
Sensitivity:	Less than 50 MV to 150 MHz
	Less than 150 MV to 500 MHz
Resolution:	1.0 Hz (5 MHz range)
	10.0 Hz (50 MHz range)
	100.0 Hz (500 MHz range)
Display:	7 digits 0.4" LED
Time base:	1.0 ppm TCXO 20-40°C
Power:	12 VAC @ 250 ma

The CT-70 breaks the price barrier on lab quality frequency counters. Deluxe features such as; three frequency ranges - each with pre-amplification, dual selectable gate times, and gate activity indication make measurements a snap. The wide frequency range enables you to accurately measure signals from audio thru UHF with 1.0 ppm accuracy - that's .0001%! The CT-70 is the answer to all your measurement needs, in the field, lab or ham shack.

-	and the second	
1000		100
No. of Concession, Name		
		and the second se
	and the second second	

PRICES:

CT-70 wired, 1 year warranty CT-70 Kit, 90 day parts war-	\$99.95
ranty	84.95
AC-1 AC adapter	3.95
BP-1 Nicad pack + AC	
adapter/charger	12.95



7 DIGITS 500 MHz \$79 95

PRICES:

MINI-100 wired, 1 year
warranty
MINI-100 Kit, 90 day part
warranty
AC-Z Ac adapter for MINI-
100
BP-Z Nicad pack and AC
adapter/charger

Here's a handy, general purpose counter that provides most counter functions at an unbelievable price. The MINI-100 doesn't have the full frequency range or input impedance qualities found in higher price units, but for basic RF signal measurements, it can't be beat' Accurate measurements can be made from 1 MHz all the way up to 500 MHz with excellent sensitivity throughout the range, and the two gate times let you select the resolution desired. Add the nicad pack option and the MINI-100 makes an ideal addition to your tool box for "in the field" frequency checks and repairs.

WIRED

SPECIFICATIONS:

Range:	I MHz to 500 MHz
Sensitivity:	Less than 25 MV
Resolution:	100 Hz (slow gate)
	1.0 KHz (fast gate)
Display:	7 digits, 0.4" LED
Time base:	2.0 ppm 20-40°C
Power	5 VDC @ 200 ma

8 DIGITS 600 MHz \$159⁹⁵ WIRED



SPECIFICATIONS:

\$79.95

59.95

3.95

12.95

20 Hz to 600 MHz Range: Sensitivity: Less than 25 my to 150 MHz Resolution: Display:

Power.

1.0 Hz (60 MHz range) 10.0 Hz (600 MHz range) 8 digits 0.4" LED 2.0 ppm 20-40°C Time base: 110 VAC or 12 VDC

The CT-50 is a versatile lab bench counter that will measure up to 600 MHz with 8 digit precision. And, one of its best features is the Receive Frequency Less than 150 mv to 600 MHz Adapter, which turns the CT-50 into a digital readout for any receiver. The adapter is easily programmed for any receiver and a simple connection to the receiver's VFO is all that is required for use. Adding the receiver adapter in no way limits the operation of the CT-50, the adapter can be conveniently switched on or off. The CT-50, a counter that can work double-duty!

PI	RI	C	E	S:	
_		-	-		

111	
CT-50 wired, 1 year warranty	\$159.95
CT-50 Kit, 90 day parts	
warranty	119.95
RA-1, receiver adapter kit	14.95
RA-1 wired and pre-program-	
ned (send copy of receiver	
schematic)	29.95



READVER

DIGITAL MULTIMETER \$99 95 WIRED

-		-	-	-	
10	DI	100	B.C.	10.0	1
- 87	r . 1	Sec. 1	E 2/	- 3	c.
	a. • a	. *	Sec.	10.0	


DM-700 wired, 1 year warranty	\$99.95
DM-700 Kit, 90 day parts	
warranty	79.95
AC-1, AC adaptor	3.95
BP-3, Nicad pack +AC	
adapter/charger	19.95
MP-1, Probe kit	2.95

The DM-700 offers professional quality performance at a hobbyist price. Features include; 26 different ranges and 5 functions, all arranged in a convenient, easy to use format. Measurements are displayed on a large 31/2 digit, 1/2 inch LED readout with automatic decimal placement, automatic polarity, overrange indication and overload protection up to 1250 volts on all ranges, making it virtually goof-proof! The DM-700 looks great, a handsome, jet black, rugged ABS case with convenient retractable tilt bail makes it an ideal addition to any shop.

SPECIFICATIONS:

DC/AC volts: DC/AC	100 uV to 1 KV, 5 ranges
current	0.1 uA to 2.0 Amps, 5 ranges
Resistance	0.1 ohms to 20 Megohms, 6 ranges
Input	
impedance:	10 Megohms, DC/AC volts
Accuracy:	10.1% basic DC volts
Power.	4 'C' cells

AUDIO SCALER	ACCESSORIES	COUNTER PREAMP
For high resolution audio measurements, multiplies UP in frequency. • Great for PL tones • Multiplies by 10 or 100 • 0.01 Hz resolution! \$29.95 Kit \$39.95 Wired	Low pass probe, for audio measurements 15.95	For measuring extremely weak signals from 10 to 1.000 MHz. Small size, powered by plug transformer-included • Flat 25 db gain • BNC Connectors • Great for sniffing RF with pick-up loop \$34.95 Kit \$44.95 Wired



PHONE ORDERS CALL 716-586-3950


return in original form for retund. Add 5th for shipping insurance to a maximum of \$10. Overseas add 15% COD add \$2 Orders under \$10 add \$1.50 NT residents add 7 tax

Quality VHF/UHF Kits at Affordable Prices ~

These Low Cost SSB TRANSMITTING CONVERTERS

Let you use inexpensive recycled 10M or 2M SSB exciters on UHF & VHF!

- Linear Converters for SSB, CW, FM, etc.
- A fraction of the price of other units; no need to spend \$300 - \$400!
- Use with any exciter; works with input levels as low as 1 mW.
- Use low power tap on exciter or simple resistor attenuator pad (instructions included).
- Link osc with RX converter for transceive.



XV4 UHF KIT — ONLY \$99.95

28-30 MHz in, 435-437 MHz out; 1W p.e.p. on ssb, up to 11/2W on CW or FM. Has second oscillator for other ranges. Atten. supplied for 1 to 500 mW input, use external attenuator for higher levels.

Extra crystal for 432-434 MHz range \$5.95	I.
XV4 Wired and tested \$149.95	L

XV2 VHF KIT - ONLY \$69.95

2W p.e.p. output with as little as 1mW input. Use simple external attenuator. Many freq. ranges available.

NODEL	INPUT (MHz)	OUTPUT (MHz)
NUDEL		001101 (11112)

Easy to Build FET RECEIVING CONVERTERS

Let you receive OSCAR and other exciting VHF and UHF signals on your present HF or 2M receiver



- NEW LOW-NOISE DESIGN
- ATTRACTIVE WOODGRAIN CASE
- Less than 2dB noise figure, 20dB gain

MODEL	RF RANGE	OUTPUT RANGE
CA28	28-32 MHz	144-148 MHz
CA50	50-52	28-30
CA50-2	50-54	144-148
CA144	144-146	28-30
CA145	145-147-or-	28-30
	144-144.4	27-27.4 (CB)
CA146	146-148	28-30
CA220	220-222	28-30
CA220-2	220-224	144-148
CA110	Any 2MHz of	26-28
	Aircraft Band	or 28-30
CA432-2	432-434	28-30
CA432-5	435-437	28-30
CONTRACTOR CONTRA	432-436	144-148
C D C C C C C C C C C C C C C C C C C C	4100 1 4 4 1 1 4 4	a second and the second second

Easily modified for other rf and if ranges.

FAMOUS HAMTRONICS PREAMPS

Let you hear the weak ones too! Great for OSCAR, SSB, FM, ATV. Over 14,000 in use throughout the world on all types of receivers.



NEW LOW-NOISE DESIGN

- Less than 2 dB noise figure, 20 dB gain
- Case only 2 inches square
- Specify operating frequency when ordering

MODEL P-30 VHF PREAMP, available in many versions to cover bands 28-300 MHz.

MODEL P432 UHF PREAMP, available in versions to cover bands 300-650 MHz.

VHF	UHF
\$12.95	\$18.95
\$18.95	\$26.95
\$27.95	\$32.95
	\$12.95 \$18.95

NEW VHF/UHF FM RCVRS Offer Unprecedented Range of Selectivity Options

New generation
More sensitive
More selective
Low cross mod
Uses crystal filters
Smaller
Easy to align

XV2-1	28-30	50-52
XV2-2	28-30	220-222
XV2-4	28-30	144-146
XV2-5	28-29 (27-27.	4 CB)145-146 (144-144.4)
XV2-7	144-146	50-52
XV2 Wired	and tested	\$109.95

XV28 2M ADAPTER KIT - \$24.95

Converts any 2M exciter to provide the 10M signal required to drive above 220 or 435 MHz units.



NEW! COMPLETE TRANSMITTING CONVERTER AND PA IN ATTRACTIVE CABINET

Far less than the cost of many 10W units!

Now, the popular Hamtronics® Transmitting Converters and heavy duty Linear Power Amplifiers are available as complete units in attractive, shielded cabinets with BNC receptacles for exciter and antenna connections. Perfect setup for versatile terrestial and OSCAR operations! Just right for phase 3! You save \$30 when you buy complete unit with cabinet under cost of individual items. Run 40-45 Watts on VHF or 30-40 Watts on UHF with one integrated unit! Call for more details.

-	-	-	_	
	~			
1000		6.2		
	-	-	-	-
	-			

XV2/LPA2-45/Cabt (6, 2, or 220) \$199.95 XV4/LPA4-30/Cabt (for UHF) \$229.95

WIRED and TESTED 5 \$349.95 5 \$399.95

STYLE VHF UHF Kit less case \$34.95 \$49.95 Kit with case \$39.95 \$54.95 Wired/Tested in case \$54.95 \$64.95

Professional Quality VHF/UHF FM/CW EXCITERS


- Double tuned circuits for spurious suppression
 Easy to align with built-in test aids

T51-30	10 Meter, 2W Kit\$44.95
T51-50	6 Meter, 2W Kit \$44.95
T51-150	2 Meter, 2W Kit\$44.95
T51-220	220 MHz, 2W Kit\$44.95
T450	450 MHz, 3/4W Kit\$44.95
T451	450 MHz, 3 W Kit \$59.95
A14T	5 Chan Adapter (T51&T451) \$9.95

See our Complete Line of VHF & UHF Linear PA's

- Use as linear or class C PA
- For use with SSB Xmtg Converters, FM Exciters, etc.

LPA2-30 6M, 2m; 25 to 30W	LPA2-15	6M, 2M, 220; 15 to 20W \$59.95
LPA2-45 6M, 2M; 40 to 45W\$119.95 LPA4-10 430MHz; 10 to 14W\$79.95 LPA4-30 430MHz; 30-40W\$119.95	LPA2-30	6M, 2m; 25 to 30W \$89.95
LPA4-10 430MHz; 10 to 14W\$79.95 LPA4-30 430MHz; 30-40W\$119.95	LPA2-40	220 MHz; 30 to 40W\$119.95
LPA4-30 430MHz; 30-40W\$119.95	LPA2-45	6M, 2M; 40 to 45W \$119.95
	LPA4-10	430MHz; 10 to 14W\$79.95
	LPA4-30	430MHz; 30-40W \$119.95
See catalog for complete specifications	Se	e catalog for complete specifications



R75A* VHF Kit for monitor or weather sattelite service. Uses wide L-C filter. -60dB at ± 30 kHz......\$69.95

R75B* VHF Kit for normal nbfm service. Equivalent to most transceivers. -60dBat ± 17 kHz, -80dBat ± 25 kHz... \$74.95

R75C* VHF Kit for repeater service or high rf density area. -60dBat±14kHz, -80dB±22kHz, -100dB±30kHz....\$84.95

R75D* VHF Kit for split channel operation or repeater in high density area. Uses 8-pole crystal filter. -60dB at ±9 kHz, -100dBat±15 kHz. The ultimate receiverl...\$99.95

* Specify band: 10M, 6M, 2M, or 220 MHz. May also be used for adjacent commercial bands. Use 2M version for 137 MHz WX satellites.

R450() UHF FM Receiver Kits, similar to R75, but for UHF band. New low-noise front end. Add \$10 to above prices. (Add selectivity letter to model number as on R75.)

A14 5 Channel Adapter for Receivers. \$9.95

NEW R110 VHF AM RCVR

AM monitor receiver kit similar to R75A, but AM. Available for 10-11M, 6M, 2M, 220 MHz, and 110-130 MHz aircraft band \$74.95. (Also available in UHF version.)



IT'S EASY TO ORDER!

Write or phone 716-392-9430

(Electronic answering service evenings & weekends)

KIT

- Use Credit Card, UPS COD, Check, Money Order
- Add \$2.00 shipping & handling per order


HAMTRONICS® IS A REGISTERED TRADEMARK

Call or Write to get

FREE CATALOG

With Complete Details

(Send 4 IRC's for overseas mailing)



2822 North 32nd Street, #1 • Phoenix, Arizona 85008 • Phone 602-956-9423

MREL72

MEMORY

MEMORY			MRF 472		
	Description	Price	12.5 VDC, 27 MHz		
2708	1K x 8 Eprom	\$ 5.00	4 Watts output, 10 dB gain		
2716/2516	2K x 8 5V single supply	9.99	\$1.69 each		
2114/9114	1K x 4 Static	5.00			
4027	4K x 1 Dynamic Ram	2.99	CARBIDE CIRCUIT BOARD DRILL BITS		
2117/4116	16K x 1 Dynamic Ram	5.00	for PCB Boards		
2732-6	32K Eprom	39.95	5 mix for \$5.00		
2152-0	JZK CPTOM	22.22	2 111 101 22.00		
C.P.U.'s, Etc.			MURATA CERAMIC FILTERS		
			SFD 455D 455 KHz \$2.00		
MC6800P	Microprocessor	9.99	SFB 455D 455 KHz 1.60		
MC68B21P	PIA	6.99	CFM 455E 455 KHz 5.50		
MC6845P	CRT Controller	25.00	SFE 10.7 MA 10.7 MHz 2.99		
	and the second se	4.99	SFE 10.7 HA 10.7 HHZ 2.33		
MC6850P	ACIA		ATLAS CONSTAL FULTEDS FOD ATLAS		
MC6852P	SSDA	5.00	ATLAS CRYSTAL FILTERS FOR ATLAS		
8008-1	Microprocessor	5.00	HAM GEAR		
8080A	Microprocessor	5.00	5.52 - 2.7/8		
Z80A	Microprocessor	10.99	5.595 - 2.7/8/0		
Z80	Microprocessor	8.99	5.645 - 2.7/8		
280A	PIO	9.99	5.595500/4/CW YOUR CHOICE		
z80	\$10/0	22.50	5.595 - 2.7 USB \$12.99 each		
Z80	\$10/1	22.50	5.595 - 2.7/8/L		
8212	8 Bit input/output part	3.99	5.595 - 2.7 LSB		
8251	Communication Interface	6.99	9.0 - USB/CW		
		6.99	2.0 - 030704		
TR1602/AY5-1013	UART		1210 N CHANNEL I FET LEO HU-		
TMS 1000NL	Four Bit Microprocessor	4.99	J310 N-CHANNEL J-FET 450 MHz		
PT1482B	PSAT	5.99	Good for VHF/UHF Amplifier,		
8257	DMA Controller	8.99	Oscillator and Mixers 3/\$1.00		
3341	64 x 4 FIF0	3.00			
MM5316/F3817	Clock with alarm	5.99	AMPHENOL COAX RELAY		
8741		60.00	26 VDC Coil SPDT #360-11892-13		
8748	8 Bit Microcomputer with		100 Watts Good up to 18 GHz		
	programmable/ erasable EPROM	60.00	\$19.99 each		
MC1408L/6	6 Bit D/A	3.25			
COM2502		9.99	78M05 Same as 7805 but only 1 Amp @		
COM2601		9.99	5 VDC 49¢ each or 10/\$3.00		
0112001			2.00		
CRYSTAL FILTERS			NEW TRANSFORMERS		
TYCO 001-19880			F-18X 6.3 VCT @ 6 Amps \$6.99 ea.		
10.7 MHz narrow			F-46X 24 V @ 1 Amp 5.99 ea.		
			F-41X 25.2 VCT @ 2 Amps 6.99 ea.		
3 dB bandwidth 1					
20 dB bandwidth			P-8380 10 VCT @ 3 Amps 7.99 ea.		
40 dB bandwidth	150 KHz min.		P-8604 20 VCT @ 1 Amp 4.99 ea.		
Ultimate 50 dB i	nsertion loss dB max.		P-8130 12.6 VCT @ 2 Amps 4.99 ea.		
Ripple 1 dB max.	Ct. 0+/-5 pf 3600 0hms		K-32B 28 VCT @ 100 MA 4.99 ea.		
\$3.99 each		- Harrison and	E30554 Dual 17V @ 1Amp ea. 6.99 ea.		
	MRF458 12.5 VDC, 3-30 MHz		EIMAC FINGER STOCK #Y-302		
80 Watts output,	12 dB gain \$17.95 each		36 in. long x ½ in. \$4.99 each		
	NO ORDERS	UNDER \$10			

2822 North 32nd Street, #1 • Phoenix, Arizona 85008 • Phone 602-956-9423

SEVICENTILLENGRS SURPLUS

MRF 203	\$P.O.R.	BFW92A	\$ 1.00	UHF/VHF RF POWER TRANSISTORS
MRF216	19.47	BFW92	.79	CD2867/2N6439
MRF 221	8.73	MMCM913	14.30	60 Watts output
MRF226	10.20	MMCM2222	15.65	Reg. Price \$45.77
MRF 227	2.13	MMCM2369	15.00	SALE PRICE \$19.99
MRF238	10.00	MMCM2484	15.25	
MRF240	14.62	MMCM3960A	24.30	1900 MHz to 2500 MHz DOWNCONVERTERS
MRF 245	28.87	MWA110	6.92	Intended for amateur radio use
MRF247	28.87	MWA120	7.38	Tunable from channel 2 thru 6
MRF 262	6.25	MWA130	8.08	34 dB gain 2.5 - 3 dB noise
MRF314	12.20	MWA210	7.46	Warranty for 6 months
MRF406	11.33	MWA220	8.08	Model HMR II with dish antenna
MRF412	20.65	MWA230	8.62	Complete Receiver and Power Supply
MRF 421	27.45	MWA310	8.03	\$225.00 (does not include coax)
MRF422A	38.25	MWA320	8.62	4 foot Yagi antenna only
MRF 422	38.25	MWA330	9.23	\$39.99
MRF 428	38.25			Downconverter Kit - PCB and parts
MRF 428A	38.25	TUBES		\$69.95
MRF 426	8.87	6KD6	c = 00	the second se
MRF 426A	8.87	6LQ6/6JE6	\$ 5.00	Power Supply Kit - Box, PCB and parts
MRF449	10.61	and provide the second s	6.00	\$49.99 Development of a second block
MRF449A	10.61	6MJ6/6LQ6/6JE6C	6.00	Downconverter assembled
MRF450		6LF6/6MH6	5.00	\$79.99
All and a second s	11.00	12BY7A	4.00	Power Supply assembled
MRF450A	11.77	2E26	4.69	\$59.99
MRF 452	15.00	4X150A	29.99	Complete Kit with Yagi antenna
MRF453	13.72	4CX 250B	45.00	\$109.99
MRF 454	21.83	4CX25OR	69.00	REPLACEMENT PARTS
MRF 454A	21.83	4CX300A	109.99	MRF901 \$ 3.99
MRF 455	14.08	4CX350A/8321	100.00	MBD101 1.29
MRF455A	14.08	4CX350F/J/8904	100.00	.001 Chip Caps 1.00
MRF 472	2.50	4CX1500B/8660	300.00	Power supply PCB 4.99
MRF474	3.00	811A	20.00	Downconverter PCB 19.99
MRF475	2.90	6360	4.69	TIC BIRLU-DEC SICOU
MRF476	2.25	6939	7.99	Bogner down converter, industrial version. 1
MRF 477	10.00	6146	5.00	year guarantee \$225.00
MRF485	3.00	6146A	5.69	
MRF 492	20.40	6146B/8298	7.95	and the second statement of the se
MRF502	.93	6146W	12.00	86 PIN MOTOROLA BUS EDGE CONNECTORS
MRF 604	2.00	6550A	8.00	Gold plated contacts
MRF629	3.00	8908	9.00	Dual 43/86 pin .156 spacing
MRF648	26.87	8950	9.00	Solder tail for PCB \$3.00 each
MRF 901	3.99	4-400A	71.00	<u>Jorder corr ror rob</u> 33.00 coen
MRF 902	9.41	4-400C	80.00	CONTINUOUS TONE BUZZERS
MRF 904	3.00		and any the second of	
		572B/T160L	44.00	12 VDC \$2.00 each
MRF911	4.29	7289	9.95	110 100 10055 100 5000
MRF5176	11.73	3-1000Z	229.00	110 VAC MUFFIN FANS
MRF8004	1.39	<u>3-500Z</u>	129.99	New \$11.95 Used \$5.95
BFR90	1.00		and the second second	
BFR91	1.25	TO-3 TRANSISTOR S	No. of Concession, and Concess	PL-259 TERMINATION 52 Ohm 5 Watts
BFR96	1.50	Phenolic type 6	/\$1.00	\$1.50 each

2822 North 32nd Street, #1 • Phoenix, Arizona 85008 • Phone 602-956-9423 - 64

SEVICENDUCIORS SURPLUS

3.60 15.00 4.60 8.00 1.57 5.00 1.00 2.50 4.00 10.00 2.00 2.00 3.00 10.00 1.60 1.10 7.00	2N6368 22.99 welcome 2N6439 40.00 No perso A210/MRF517 2.00 checks BLY38 5.00 Money of 40280/2N4427 1.10 funds of 40281/2N3920 7.00 acceptal 40282/2N3927 10.48 Minin NE555V TIMERS charges 39¢ each or 10/\$3.00 All p NEW DUAL COLON LED NEW UAL COLON LED 69¢ each or will try	k, money order, or credit cards (Mastercharge and VISA only) onal checks or certified personal for foreign countrys accepted. rder or cashiers check in U.S. nly. Letters of credit are not ole. num shipping by UPS is \$2.35 with ce. Please allow extra shipping for heavy or long items. parts returned due to customer error subject to a 15% restock charge. e are out of an item ordered, we y to replace it with an equal or
4.60 8.00 1.57 5.00 1.00 2.50 4.00 10.00 2.00 25.00 3.00 10.00 1.60 1.10	2N6439 40.00 No perso A210/MRF517 2.00 checks BLY38 5.00 Money of 40280/2N4427 1.10 funds of 40281/2N3920 7.00 acceptal 40282/2N3927 10.48 Minin NE555V TIMERS All p 39¢ each or 10/\$3.00 All p NEW DUAL COLON LED If w 69¢ each or will try	onal checks or certified personal for foreign countrys accepted. rder or cashiers check in U.S. hly. Letters of credit are not ole. num shipping by UPS is \$2.35 with ce. Please allow extra shipping for heavy or long items. parts returned due to customer error subject to a 15% restock charge. e are out of an item ordered, we
8.00 1.57 5.00 1.00 2.50 4.00 10.00 2.00 25.00 3.00 10.00 1.60 1.10	A210/MRF517 2.00 checks BLY38 5.00 Money of 40280/2N4427 1.10 funds of 40281/2N3920 7.00 acceptal 40282/2N3927 10.48 Minin NE555V TIMERS charges 39¢ each or 10/\$3.00 All p NEW DUAL COLON LED If we 69¢ each or will tree	for foreign countrys accepted. rder or cashiers check in U.S. hly. Letters of credit are not ble. num shipping by UPS is \$2.35 with ce. Please allow extra shipping for heavy or long items. parts returned due to customer error subject to a 15% restock charge. e are out of an item ordered, we
$ \begin{array}{r} 1.57 \\ 5.00 \\ 1.00 \\ 2.50 \\ 4.00 \\ 10.00 \\ 2.00 \\ 25.00 \\ 3.00 \\ 10.00 \\ 1.60 \\ 1.10 \\ \end{array} $	BLY38 5.00 Money of 40280/2N4427 1.10 funds of 40281/2N3920 7.00 acceptate Minin 40282/2N3927 10.48 Minin Minin NE555V TIMERS 39¢ each or 10/\$3.00 All p NEW DUAL COLON LED If we will be If we will try	rder or cashiers check in U.S. hly. Letters of credit are not ole. num shipping by UPS is \$2.35 with ce. Please allow extra shipping for heavy or long items. parts returned due to customer error subject to a 15% restock charge. e are out of an item ordered, we
5.00 1.00 2.50 4.00 10.00 2.00 25.00 3.00 10.00 1.60 1.10	40280/2N4427 1.10 funds or acceptal 40281/2N3920 7.00 acceptal 40282/2N3927 10.48 Minin NE555V TIMERS charges 39¢ each or 10/\$3.00 All p NEW DUAL COLON LED If we will be 69¢ each or will try	hly. Letters of credit are not ole. num shipping by UPS is \$2.35 with ce. Please allow extra shipping for heavy or long items. parts returned due to customer error subject to a 15% restock charge. e are out of an item ordered, we
1.00 2.50 4.00 10.00 2.00 25.00 3.00 10.00 1.60 1.10	40281/2N3920 7.00 acceptal 40282/2N3927 10.48 Minin NE555V TIMERS charges 39¢ each or 10/\$3.00 All p NEW DUAL COLON LED If we 69¢ each or will try	num shipping by UPS is \$2.35 with ce. Please allow extra shipping for heavy or long items. parts returned due to customer error subject to a 15% restock charge. e are out of an item ordered, we
2.50 4.00 10.00 2.00 25.00 3.00 10.00 1.60 1.10	40282/2N392710.48MininNE555VTIMERSinsurandNE555VTIMERScharges39¢each or 10/\$3.00All pNEWDUALCOLONLEDNEWDUALCOLONLED69¢each orwill try	num shipping by UPS is \$2.35 with ce. Please allow extra shipping for heavy or long items. parts returned due to customer error subject to a 15% restock charge. e are out of an item ordered, we
4.00 10.00 2.00 25.00 3.00 10.00 1.60 1.10	NE555V TIMERS <u>39¢ each or 10/\$3.00</u> NEW DUAL COLON LED 69¢ each or Will try	ce. Please allow extra shipping for heavy or long items. parts returned due to customer error subject to a 15% restock charge. e are out of an item ordered, we
10.00 2.00 25.00 3.00 10.00 1.60 1.10	NE555V TIMERS <u>39¢ each or 10/\$3.00</u> NEW DUAL COLON LED 69¢ each or Will try	ce. Please allow extra shipping for heavy or long items. parts returned due to customer error subject to a 15% restock charge. e are out of an item ordered, we
2.00 25.00 3.00 10.00 1.60 1.10	NE555V TIMERScharges39¢ each or 10/\$3.00All will beNEW DUAL COLON LEDIf we69¢ each orwill try	for heavy or long items. parts returned due to customer error subject to a 15% restock charge. e are out of an item ordered, we
25.00 3.00 10.00 1.60 1.10	39¢ each or 10/\$3.00All will beNEW DUAL COLON LEDIf we69¢ each orwill try	subject to a 15% restock charge. e are out of an item ordered, we
3.00 10.00 1.60 1.10	NEW DUAL COLON LED If will try 69¢ each or will try	subject to a 15% restock charge. e are out of an item ordered, we
3.00 10.00 1.60 1.10	NEW DUAL COLON LED If we 69¢ each or will try	e are out of an item ordered, we
10.00 1.60 1.10	69¢ each or will try	
1.60		
1.10		part unless you specify not to,
1.41.42.12.12.1		ill back order the item, or
/ !!!!		your money.
1.00		ES ARE SUBJECT TO CHANGE WITHOUT
		Prices superseade all previously
		ed. Some items offered are
		to small quantities and are
		to prior sale.
		ow have a toll free number but
The second		that it be used for CHARGE ORDERS
		If you have any questions please
		other number. We are open from
6.00	Model BT2A1 115 VAC 8:00 a.	m 5:00 p.m. Monday thru Saturday
8.00	\$12.99 each Our	toll free number for orders only
11.00	is 800-	528-3611.
5.44	TORIN TA700 FANS NEW	
11.60	Model A30340 JUMBO L	ED'S MEDIUM LED'S
20.00	230 VAC @ .78 Amps Red	8/\$1.00 Red 6/\$1.00
5.00	Will also work on 115 VAC Clea	r 6/\$1.00 Green 6/\$1.00
		NEW G.E. OPTO COUPLERS 4N26
		69¢ each or 10/\$5.00
50.00	800 pf @ 15 KV 3.99 each	094 68611 01 10792.00
30.00		HICPO-HINI WATCH COVETALS
7 00	1000 pf @ 20 KV 5.00 each	MICRO-MINI WATCH CRYSTALS
7.00		
10.00	2700 pf @ 40 KV 5.99 each	32.768 Hz \$3.00 each
10.00	2700 pf @ 40 KV 5.99 each	32.768 Hz \$3.00 each
10.00 11.00 13.00	2700 pf @ 40 KV 5.99 each NEW & USED BCD SWITCHES	32.768 Hz \$3.00 each NEW 2 inch ROUND SPEAKERS
10.00 11.00 13.00 14.00	2700 pf @ 40 KV 5.99 each NEW & USED BCD SWITCHES 3 switch with end plates	32.768 Hz \$3.00 each
10.00 11.00 13.00	2700 pf @ 40 KV 5.99 each NEW & USED BCD SWITCHES	32.768 Hz \$3.00 each NEW 2 inch ROUND SPEAKERS
	11.00 5.44 11.60 20.00 5.00 14.00 10.00 8.00 20.00 40.00 14.00	15.00 Publishe 8.00 HIGH VOLTAGE CAPS limited 15.00 420 MFD @ 400 VDC OR subject 4.00 600 MFD @ 400 VDC We not 1.50 \$6.99 each we ask for 1.00 NEW ROTRON BISCUIT FANS use our 6.00 Model BT2A1 115 VAC 8:00 a.r 8.00 \$12.99 each Our for is 800-9 11.00 is 800-9 11.00 is 800-9 5.44 TORIN TA700 FANS NEW 11.60 Model A30340 JUMBO LI 20.00 230 VAC @ .78 Amps Red 5.00 Will also work on 115 VAC Clean 14.00 \$29.99 each Yello 0000 DOOR KNOB CAPS Ambe 20.00 470 pf @ 15 KV \$3.99 each 40.00 Dual 500 pf @ 15 KV 5.99 each 14.00 680 pf @ 6 KV 3.99 each

2N2857JAN	\$ 2.50	2N6097 \$28.00	ORDERING INSTRUCTIONS
2N2949	3.60		ck, money order, or credit cards
2N2947	15.00		ne. (Mastercharge and VISA only)
2N2950	4.60		sonal checks or certified personal
2N3375	8.00		for foreign countrys accepted.
2N3553	1.57		order or cashiers check in U.S.
2N3818	5.00		only. Letters of credit are not
2N3866	1.00	40281/2N3920 7.00 accept	able.
2N3866JAN	2.50	40282/2N3927 10.48 Min	imum shipping by UPS is \$2.35 with
2N3866JANTX	4.00		ince. Please allow extra shipping
2N3925	10.00		s for heavy or long items.
2N3948	2.00	39¢ each or 10/\$3.00 All	parts returned due to customer erro
2N3950	25.00	will b	e subject to a 15% restock charge.
2N3959	3.00	NEW DUAL COLON LED IF	we are out of an item ordered, we
2N3960JANTX	10.00	69¢ each or will t	ry to replace it with an equal or
2N4072	1.60	10/\$5.00 better	part unless you specify not to,
2N4427	1.10	or we	will back order the item, or
2N4429	7.00		your money.
2N4877	1.00		CES ARE SUBJECT TO CHANGE WITHOUT
2N4959	2.00		. Prices superseade all previously
2N4976	15.00		hed. Some items offered are
2N5070	8.00	The second se	ed to small quantities and are
2N5071	15.00		t to prior sale.
2N5108	4.00		now have a toll free number but
2N5109	1.50		that it be used for CHARGE ORDERS
2N5179	1.00		If you have any questions please
2N5583	4.00		r other number. We are open from
2N5589	6.00		.m 5:00 p.m. Monday thru Saturday
500 E	8.00		
2N5590		and the second data was a second data w	toll free number for orders only
2N5591	11.00)-528-3611.
2N5635	5.44	TORIN TA700 FANS NEW	
2N5636	11.60		LED'S MEDIUM LED'S
2N5637	20.00	230 VAC @ .78 Amps Red	
2N5641	5.00		ear 6/\$1.00 Green 6/\$1.00
2N5643	14.00		110w 6/\$1.00
2N5645	10.00		een 6/\$1.00
2N5842	8.00	DOOR KNOB CAPS Amb	per 6/\$1.00
2N5849	20.00	470 pf @ 15 KV \$3.99 each	
2N5942	40.00	Dual 500 pf @ 15 KV 5.99 each	NEW G.E. OPTO COUPLERS 4N26
2N5946	14.00	680 pf @ 6 KV 3.99 each	69¢ each or 10/\$5.00
2N5862	50.00	800 pf @ 15 KV 3.99 each	
2N6080	7.00	1000 pf @ 20 KV 5.00 each	MICRO-MINI WATCH CRYSTALS
2N6081	10.00	2700 pf @ 40 KV 5.99 each	32.768 Hz \$3.00 each
2N6082	11.00		JONERSON STATES
2N6083	13.00	NEW & USED BCD SWITCHES	NEW 2 inch ROUND SPEAKERS
A REAL PROPERTY CONTRACTOR		3 switch with end plates	and the second
a na sa			
			PLASTIC TO-3 SOCKETS 4/\$1.00
2N6082 2N6083 2N6084 2N6095 2N6096	11.00 13.00 14.00 11.00 20.00	NEW & USED BCD SWITCHES	NEW 2 inch ROUND SPEAKERS 100 Ohm coil 99¢ each

INTRODUCING SONY'S NEW DIGITAL DIRECT ACCESS RECEIVER!

A

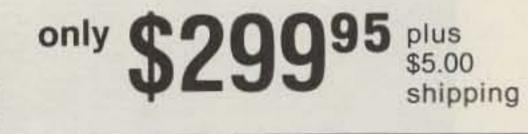
[]

I

Revolutionary Instant Access Digital Shortwave Scanner

- Continuous Scanning of LW, MW, SW, & FM Bands
- Instant Fingertip Tuning—No More Knobs!
- 6 Memories for Any Mode (AM,SSB/CW, & FM)
- Dual PLL Frequency Synthesized—No Drift!

A WHOLE NEW BREED OF RADIO IS HERE NOW! No other short wave receiver combines so many advanced features for both operating convenience and high performance as does the



- A Enter Button
- B Signal Strength Indicator
- C Liquid Crystal Display
- **D** Memory Preset Buttons
- E Antenna Adjustment
- F SSB/CW Compensator
- G Execute Bar
- H Manual Tuning Buttons

D

E

F

- I Scan Button
- J High/Low Limit Buttons

new Sony ICF-2001. Once you have operated this exciting new radio, you'll be spoiled forever! Direct access tuning eliminates conventional tuning knobs and dials with a convenient digital keyboard and Liquid Crystal Display (LCD) for accurate frequency readout to within 1 KHz. Instant fingertip tuning, up to 8 memory presets, and continuous scanning features make the ICF-2001 the ultimate in convenience.

Compare the following features against any receiver currently available and you will have to agree that the Sony ICF 2001 is the best value in shortwave receivers today:

DUAL PLL SYNTHESIZER CIRCUITRY covers entire 150 KHz to 29.999 MHz band. PLL₁ circuit has 100 KHz step while PLL₂ handles 1 KHz step, both of which are controlled by separate quartz crystal oscillators for precise, no-drift tuning. DUAL CON-VERSION SUPERHETERODYNE circuitry assures superior AM reception and high image rejection characteristics. The 10.7 MHz IF of the FM band is utilized as the 2nd IF of the AM band. A new type of crystal filter made especially for this purpose realizes clearer reception than commonly used ceramic filters. ALL FET FRONT END for high sensitivity and interference rejection. Intermodulation, cross modulation, and spurious interference are effectively rejected. FET RF AMP contributes to superior image rejection, high sensitivity, and good signal to noise ratio. Both strong and weak stations are received with minimal distortion.

EXTENDED	SPECTRUM	CONTINUOUS	TUNING
	the second s		

	R	8	AM	88	8	8	76 to 108_
8		150 t	0 29,999	KHZ X	8	XX	MHz

Dial

G

OPERATIONAL FEATURES

INSTANT FINGERTIP TUNING with the calculator-type key board enables the operator to have instant access to any frequency in the LW, MW, SW, and FM bands. And the LCD digital frequency display confirms the exact, drift-free signal being received. AUTOMATIC SCANNING of the above bands. Continuous scanning of any desired portion of the band is achieved by setting the "L1" and "L2" keys to define the range to be scanned. The scanner can stop automatically on strong signals, or it can be done manually. MANUAL SEARCH is similar to the manual scan mode and is useful for quick signal searching. The "UP" and "DOWN" keys let the tuner search for you. The "FAST" key increases the search rate for faster signal detection. MEMORY PRESETS. Six memory keys hold desired stations for instant one-key tuning in any mode (AM, SSB/CW, and FM), and also, the "L1" and "L2" keys can give you two more memory slots when not used for scanning. OTHER FEATURES: Local, normal, DX sensitivity selector for AM; SSB/CW compensator; 90 min. sleep timer; AM Ant. Adjust.

SPECIFICATIONS

CIRCUIT SYSTEM: Fm Superheterodyne; AM Dual conversion superheterodyne. SIGNAL CIRCUITRY: 4 IC's, 11 FET's, 23 Transistors, 16 Diodes. AUXILIARY CIRCUITRY: 5 IC's, 1 LSI, 5 LED's, 25 Transistors, 9 Diodes. FREQUENCY RANGE: FM 76-108 MHz; AM 150-29,999 KHz. INTERMEDIATE FREQUENCY: FM 10.7 MHz.; AM 1st 66.35 MHz., 2nd 10.7 MHz. ANTENNAS: FM telescopic, ext. ant. terminal; AM telescopic, built-in ferrite bar, ext. ant. terminal. POWER: 4.5 VDC/120 VAC DIMENSIONS: 121/4 (W) X 21/4 (H) X 63/4 (D). WEIGHT: 3 Ib. 15 oz. (1.8 kg)



	Digital Research Exclusive 4 DIGIT FLUORESCENT CLOCK MODULE
AUGAT Wire wrap prototyping board. Board measures 17½ by 11½ double sided 1/16 inch glass epoxy. Silk screened top and bottom with all pins numbered on wrap side. Board accommodates 2 - 24 Pin and 326 - 14 or 16 Pin I.C.'s. Separate V.C.C. and Ground Pin above each I.C. (V.C.C. and Ground are not dedicated, therefore, you may use 16, 14, 8 Pin Dips.) All inner sleeves gold plated as are the two dual 86 Pin edge connectors. Very limited stock so please order NOW. DRC's price \$19.95 .	A super fantastic car clock module, or desk clock. Four bright, blue-green digits .33 inches tall and very pleasing to the eye. FEATURES: CMOS - 3MA Max. Current Display can be dimmed Display Off, but clock continues to count Crystal controlled accuracy Small physical size 2½ x 2 x 5/8
All boards guaranteed and ready for immediate shipment. Augat #8136-LG761-TG.	On-Board hours and minute set switches All you need to make this exceptional time
Blank board (same as above) with V.C.C., ground plane, edge connectors, no wire wrap pins. Insert your own wire wrap sockets.	piece work is + 12VDC. 12 Hour Model - \$5.95 or 3/\$15.00 24 Hour Model - \$6.95 or 3/\$18.00

.....

.....

.....

.......

.....

0



......

0000---

0000---

.....

0000..

RAMSEY ELECTRONIC'S

r 62

Inc.

PARTS WAREHOUSE

We now have available a bunch of goodies too good to bypass. Items are limited so order today.

MINI KITS - YOU HAVE SEEN THESE BEFORE NOW HERE ARE OLD FAVORITE AND NEW ONES TOO. GREAT FOR THAT AFTERNOON HOBBY.

include sockets and complete documentation

2575 Baird Rd. Penfield, NY 14526 716-586-3950

Call Your Phone Order in Today TERMS: Satisfaction guaranteed or money refunded. C.O.D. add \$2.00. Minimum order \$6.00. Orders under \$10.00 add \$1.50. Add 5% for postage, insurance, handling. Overseas add 15%, N.Y. residents add 7% tax.

FM B MINID MINID MINID MINIDImage: Constraints Ministriants	Color Organ See music come alive! 3 different lights flicker with music. One light each for. high, mid-range and lows Each indi- vidually adjust- able and drives up to 300 W. runs on 110 VAC. Complete kit, ML-1 \$8.95	Converts any stable tunab 15V accepts the market A great atte ter which to flashes 2 ju Use for nar buttons, panel lights Runs on 3 1 Complete \$2.	Video Modulator Kit Converts any TV to video monitor Super stable tunable over ch 4.6 Runs on 5- 15V accepts std video signal Best uniton the market Complete kit VD-1 \$7.95 Led Blinky Kit A great attention get- ter which alternately flashes 2 jumbo LEDs Use for name badges, buttons, warning panel lights, anything! Runs on 3 to 15 volts Complete kit, BL-1 \$2.95 CPO-1 Runs on 3-12 Vdc 1 wall out 1 KHZ good for CPO. Alarm, Audio Oscillator Complete kit \$2.95		CLOCK KITS Your old favorites are here again. Over 7,000 Sold to Date. Be one of the gang and order yours today! Try your hand at building the finest looking clock on the market. Its satin finish anodized aluminum case looks great anywhere, while six 4" LED digits provide a highly readable display. This is a complete kit, no extras needed, and it only takes 1-2 hours to assemble. Your choice of case colors: silver, gold, black (specify). Clock kit, 12/24 hour, DC-5 Clock with 10 min. ID timer, 12/24 hour, DC-10 Alarm clock, 12 hour only, DC-8 12V DC car clock, DC-7 For wired and tested clocks add \$10.00 to kit price. SPECIFY 12 OR 24 HOUR FORMAT		
FM Wireless Mike Kit Transmits up to 300' to any FM broadcast ra- dio, uses any type of mike Runs on 3 to 9V Type FM-2 has added sensitive mike preamp stage FM-1 kit \$3.95 FM-2 kit \$4.95	Whisper Light An interesting kit, picks up sounds an them to light. The sound, the brighte Includes mike, con 300 W, runs on 110 Complete kit, \$6.95	ight Kit it, small mike and converts he louder the iter the light ontrols up to 10 VAC it, WL-1 Tone Decoder A complete tone deco der on a single P board Features 400 5000 Hz adjustab range via 20 turn pot. v lation, 567 IC Usefu tone burst detection Can also be used as a encoder Runs on 5 t		te tone deco- a single PC eatures 400- adjustable 20 turn pot. vo 7 IC Useful at detection be used as a Runs on 5 to	Itage regu- for touch- FSK_etc. stable tone	install Clock movement is completely a switches, takes about 15 minutes ¹ Displa control photocell — assures you of a highl	ate auto clock, which is a snap to build and ssembled — you only solder 3 wires and 2 y is bright green with automatic brightness y readable display, day or night. Comes in a can be attached 5 different ways using 2 sided
Universal Timer Kit Provides the basic parts and PC board required to provide a source of precision timing and pulse generation Uses 555 timer IC and includes a range of parts for most	Produces LOUD ear sh attention getting siren Can supply up to 1	Mad Blaster Kit Produces LOUD ear shattening and ttention getting siren like sound Can supply up to 15 watts of bhoxious audio Runs on 6-15 VDC		Siren Kit Produces upward and downward wail characteristic of a police siren 5 W peak audio output, runs on 3-15 volts, uses 3-45 ohm speaker Complete kit, SM-3 \$2.95		Calendar Alarm Clock The clock that's got it all 6-5" LEDs. 12/24 hour snooze 24 hour alarm 4 year calendar battery backup and lots more The super 7001 chip is used Size 5x4x2 inches Complete kit less case (not available) DC-9 \$34.95	Under Dash Car Clock 12:24 hour clock in a beautiful plastic case features 6 jumbo RED LEDS high accuracy (001%) easy 3 wire hookup display blanks with ignition and super instructions. Optional dimmer aluomatically adjusts display to ambient light level DC-11 clock with intg bracket \$27.95 kit DM-1 dimmer adapter \$22.50 Add \$10 00 Assy and Test
UT-5 Kit \$5.95			Runs on 5-1	50 Hz Time Ba 5 VDC Low cum curacy TB-7 Kit	se eht (2 5maj 1 \$5.50 \$9.95	A completely self-contained, stand alone video ten set to become a complete terminal unit. Features a rates (to 9600), complete computer and keyboard Accepts and generates serial ASC/I plus parallel k	Terminal minal card. Requires only an ASCII keyboard and TV re-single 5V supply. XTAL controlled sync and baud control of cursor. Party error control and display eyboard input. The 6416 is 64 char by 16 lines with is 85.212 and 20ma lines interfaces on broard. Kits

\$189.95

I

	ARIS	PARA	D		RE 6416, terminal card kit (add \$60.00 for wired Lower Case option Power Supply RF Modulator kit	unit) \$189.95 \$13.95 \$14.95 \$7.95			
LINEAR	CIALS TTL 74S00 \$.40 7447 \$.65	TTL watt Cut lead for PC mounting. % 3.579545 MHZ \$1. 00 \$.40 center. %" leads, bag of 300 or more. 10.00000 MHZ \$5. 500 \$.40 \$1.50 5.248800 MHZ \$5.			Audio Prescaler Make high resolution audio measurments. great for musical instrument tuning, PL tones, etc. Multiplies audio UP in frequency.				
324 380 555 556 555 556 555 556 51.50 5.45 51.00 5.45 51.00	7475 \$.50 7490 \$.50 74196 \$1.35	Switches Mini toggle SPDT \$1.00 Red Pushbuttons N.O 3/\$1.00 Earphones 3" leads 8 ohm. good for small tone speakers, alarm clocks. etc. 5 for \$1.00		AC Adapters Good for clocks nicad chargers,all 110 VAC plug one end	selectable x10 or x100, gives 01 HZ resolution with 1 sec. gate time! High sensitivity of 25 mv, 1 meg input z and built-in filtering	counter to 600 MHz. Works with all counters. Less than 150 mv sensitivity. specify -			
566 \$1.00 567 \$1.25 741 10/\$2.00 1458 \$.50 3900 \$.50	SPECIAL			8 5 vdc @ 20 mA \$1.00 16 vac @ 160mA \$2.50 12 vac @ 250mA \$3.00	gives great performance. Runs on 9V battery, all CMOS. PS-2 kit \$29.95 PS-2 wired \$39.95	10 or -100 Wired, tested, PS-1B \$59.95 Kit, PS-1B \$44.95			
3914 \$2.95 8038 \$2.95	11C90 \$15.00 10116 \$ 1.25 7208 \$17.50	Mini 8 ohm Speaker Approx 2%" diam Round type for radios. mike etc.	small bu	Solid State Buzzers izzer 450 Hz. 86 dB. sound n 5-12 vdc at 10-30 mA TTL					
CMOS .50	7207A \$ 5.50 7216D \$21.00 7107C \$12.50 5314 \$ 2.95	3 for \$2.00 Slug Tuned Colls Small 3/16" Hex Slugs turr	compatit	AC Outlet Panel Mount with Leads	30 Watt 2 mtr PWR AMP Simple Class C power amp features 8 times power gain. 1 W in for 8 out, 2 W in for 15 out, 4W in for 30 out. Max output of 35 W. incredible value, complete with all parts, less case and T-R relay.				
4013 4046 4049 4059 50 \$1.85 .50 \$9.00	5375AB/G \$ 2.95 7001 \$ 6.50	CAPACITORS TANTALUM ALUMI Dipped Epoxy Electro	lytic	DISK CERAMIC 01 16V disk 20/\$1.00	PA-1, 30 W pwr amp kit \$22.95 TR-1, RF sensed T-R relay kit 6.95				
4511 \$2.00 4518 \$1.35 5639 \$1.75	FERRITE BEADS With info and specs 15/\$1.00 6 Hole Balun Beads 5/\$1.00	1.8 uF 25V 3/\$1.00 500 uF	16V Radia 20V Asial 16V Asial 5 5V Radial 10	\$50 001 16V 20/\$1.00 \$51.00 100 pF 20/\$1.00	MRF-238 transistor as used in PA-1 8-10db gain 150 mhz \$11.95 Power Supply Kit Complete triple regulated pow supply provides variable 6 to 18 volts				
READOUTS	Sockets 8 Pin 10/\$2.00 14 Pin 10/\$2.00	DC-DC Converter +5 vdc input prod -9 vdc @ 3 +9 vdc produces -15 vdc @ 35m		Ceramic IF Filters Mini ceramic filters 7 kHz B.W. 455 kHz \$1.50 ea.	RF actuated relay senses RF (1W) and closes DPDT relay.	200 ma and +5 at 1 Amp. Excellent load regulation, good filtering and small size. Less transformers, requires 6.3 V			
FND 507/510 5"C A 1.00 MAN 72/HP7730 33"C A 1.00	16 Pin 10/\$2.00 24 Pin 4/\$2.00 28 Pin 4/\$2.00	25K 20 Turn Trim Pot \$1.00	4	Trimmer Caps Sprague - 3-40 pl	For RF sensed T-R relay TR-1 Kit \$6.95	(#1 A and 24 VCT Complete kit. PS-3LT \$6.95			
HP 7651 43'C.A 2.00	40 Pin 3/\$2.00	1K 20 Turn Trim Pot \$.50		Stable Polypropylene		P Special n 741 compatible, but 500,000 MEG			
TRANSISTORS 2N3904 NPN C+F 15/\$1.00	Diodes 5 1 V Zener 20/\$1.00 1N914 Type 50/\$1.00	Crystal Microphone Small 1" diameter ¼" thick crystal mike cartridge \$.75		Mini RG-174 Coax 10 ft. for \$1.00	input z super low 50 pa input current, low power drain 50 for only \$9.00 10 for \$2.00				
2N3906 PNP C+F 15/\$1.00 2N4403 PNP C+F 15/\$1.00 2N4410 NPN C+F 15/\$1.00 2N4915 FET C+F 4/\$1.00	1KV 2Amp 8/\$1.00 100V 1Amp 15/\$1.00	Coax Connector Chassis mount BNC type \$1.00	Nice qua	9 Volt Battery Clips lity clips 5 for \$1.00 er Grommets 10 for \$1.00	78MG \$1.25 Regu 79MG \$1.25 Regu 723 \$.50 309K \$1.15	7812 \$1.00 7815 \$1.00 7905 \$1.25 7912 \$1.25			
2N5401 PNP C+F 5/\$1.00 2N6028 C+F 4/\$1.00 2N3771 NPN Silicon \$1.50	25 AMP	Parts Bag Asst of chokes disc caps tant in transistors diodes MICA caps etc		Connectors 6 pin type gold contacts for mA-1003 car clock module	7805 \$1.00	7915 \$1.25			
2N5179 UHF NPN 3/\$2.00 Power Tab NPN 40W 3/\$1.00	100V Bridge \$1.50 each	sm bag (100 pc) \$1.00 lg bag (300	pc) \$2.50	price .75 es.	Shrink Tubing Nubs Nice precut poes of shrink size 1" x %" - shrink to 's" Great for splices 50/\$1.00	Mini TO-92 Heat Sinks Thermalloy Brand 5 for \$1.00 To-220 Heat Sinks 3 for \$1.00			
Power Tab PNP 40W 3/1.00 MPF 102/2N5484 \$.50 NPN 3904 Type T+R 50/\$2.50	Mini-Bridge 50V	Leds - your choice, please specify Mini Red, Jumbo Red, High Intensity Red, Illuminator Red 8/\$1 Mini Yellow, Jumbo Yellow, Jumbo Green 6/\$1			Opto Isolators - 4N28 type Opto Reflectors - Photo diode + LED IM \$1.00 ea.				
PNP 3906 Type T+R 50/\$2.50 2N3055 \$.60 2N2646 UUT 3/\$2.00	1 AMP 2 for \$1.00	Motorola MV 2209 30 PF Nor	/aractors minal cap : ich or 3/\$1		Molex Pins Molex already precut in length of 7 Perfect for 14 pin sockets 20 strips for \$1.00 CDS Photocells Resistance varies with light, 250 ohms to over 3 meg 3 for \$1.00				

Save on Scanners! NEW Rebates!

Communications Electronics," the world's largest distributor of radio scanners, celebrates Father's Day early with big savings on *Bearcat* scanners. Electra Company, the manufacturers of *Bearcat* scanners is offering consumer rebates on their great line of scanners, when purchased between April 1 and May 15, 1981.

With a scanner, you can monitor the exciting two-way radio conversations of police and fire departments, intelligence agencies, mobile telephones, energy/oil exploration crews, and more. Some scanners can even monitor aircraft transmissions! You can actually hear the news before it's news. If you do not own a scanner yourself, now's the time to buy your scanner from **Communications Electronics**. Choose the scanner that's right for you, then call our *toll-free* number to place your order with your Visa or Master Charge.

We give you excellent service because CE distributes more scanners worldwide than anyone else. Our warehouse facilities are equipped to process thousands of scanner orders every week. We also export scanners to over 300 countries and military installations. Almost all items are in stock for quick shipment, so if you're a person who prefers fact to fantasy and who needs to know what's really happening around you, order your scanner today from CE!

NEW! Bearcat[®] 350 The Ultimate Synthesized Scanner!

FREE Bearcat® Rebate Offer

Get a coupon good for a \$25 rebate when you purchase a Bearcat 300, 250, 220 or 210XL; \$20 rebate on model 160; \$10 rebate on model Four-Six Thin Scan and \$5 rebate on the Bearcal 5. To get your rebate, mail this coupon with your original dated sales receipt and the Bearcat model number from the carton to Electra. You'll receive your rebate in four to six weeks. Offer valid only on purchases made betwen April 1, 1981 and May 15, 1981. All requests must be postmarked by May 30, 1981. Limit of one rebate per household. Coupon must accompany all rebate requests and may not be reproduced. Offer good only in the U.S.A. Void where taxed or prohibited by law. Resellers, companies, clubs and organizations-both profit and non-profit-are not eligible for rebates. Employees of Electra Company, their advertising agencies, distributors and retailers of Bearcat Scanners are also not eligible for rebates. Please be sure to send in the correct amount for your scanner. Pay the listed CE price in this ad. Do not deduct the rebate amount since your rebate will be sent directly to you from Electra. Orders received with insufficient payments will not be processed and will be returned.

Bearcat[®] 250

List price \$429.95/CE price \$279.00/\$25.00 rebate Your final cost is a low \$254.00 50 Channels Crystalless & Searches

50 Channels • Crystalless • Searches Stores • Recalls • Digital clock • AC/DC Priority Channel • 3-Band • Count Feature. Frequency range 32-50, 146-174, 420-512 MHz. The Bearcat 250 performs any scanning function you could possibly want. With push button ease you can program up to 50 channels for automatic monitoring. Push another button and search for new frequencies. There are no crystals to limit what you want to hear. A special search feature of the Bearcat 250 actually stores 64 frequencies and recalls them, one at a time, at your convenience.

Bearcat® 220

List price \$449.95/CE price \$289.00/\$25.00 rebate Your final cost is a low \$264.00

Aircraft and public service monitor. Frequency range 32-50, 118-136 AM, 144-174, 420-512 MHz. The Bearcat 220 is one scanner which can monitor all public service bands plus the exciting AM aircraft band channels. Up to twenty frequencies may be scanned at the same time.

Not only does this new scanner feature normal search operation, where frequency limits are set and the scanner searches between your programmed parameters, it also searches marine or aircraft frequencies by pressing a single button.

Bearcat[®] 210XL

Fanon Slimline 6-HLU List price \$169.95/CE price \$109.00

Low cost 6-channel, 3-band scanner!

The Fanon Slimline 6-HLU gives you six channels of crystal controlled excitement. Unique Automatic Peak Tuning Circuit adjusts the receiver front end for maximum sensitivity across the entire UHF band. Individual channel lockout switches. Frequency range 30-50, 146-175 and 450-512 MHz. Size 234 x634 x 1." Includes rubber ducky antenna. Order crystal certificates for each channel. Made in Japan.

Fanon Slimline 6-HL List price \$149.95/CE price \$99.00 6-Channel performance at 4-channel cost!

Frequency range: 30-50, 146-175 MHz

If you don't need the UHF band, get this model and save money. Same high performance and features as the model HLU without the UHF band. Order crystal certificates for each channel. Made in Japan.

FANON SCANNER ACCESSORIES

SCMA-6 Mobile Adapter/Battery Charger	\$49.00
CHB-6 AC Adapter/Battery Charger	\$15.00
CAT-6 Carrying case for Fanon w/Belt Clip	\$15.00
AUC-3 Auto lighter adapter/Battery Charger	\$15.00

OTHER SCANNERS & ACCESSORIES

Regency [®] ‡ M400 Scanner	\$259.00
Regency [®] M100 Scanner	\$199.00
Regency* R1040 Scanner	
SP50 AC Adapter	\$9.00
SP51 Battery Charger	\$9.00
SP58 Carrying Case for Bearcat 4-6 ThinScan" .	\$12.00
FB-E Frequency Directory for Eastern U.S.A	\$12.00
FB-W Frequency Directory for Western U.S.A	\$12.00
FFD Federal Frequency Directory for U.S.A	\$12.00
MK350 Mobile mounting kit for Bearcat 350	\$12.00
B-4 1.2 V AAA Ni-Cad's for ThinScan" and Fanon	\$9.00
A-135cc Crystal certificate	\$3.00
Add \$3.00 shipping for all accessories ordered at the s	
in a constant of the second of	ame time.

INCREASED PERFORMANCE ANTENNAS

If you want the utmost in performance from your scanner, it is essential that you use an external antenna. We have six base and mobile antennas specifically designed for receiving all bands. Order #A60 is a magnet mount mobile antenna. Order #A61 is a gutter clip mobile antenna. Order #A62 is a trunk-lip mobile antenna. Order #A64 is a % inch snap-in mount, and #A70 is an all band base station antenna. All antennas are \$35.00 and \$3.00 for UPS shipping in the continental United States.

BUY WITH CONFIDENCE

To get the fastest delivery from CE of any scanner, send or phone your order directly to our Scanner Distribution Center." Be sure to calculate your price using the CE prices in this ad. Michigan residents please add 4% sales tax. Written purchase orders are accepted from approved government agencies and most well rated firms at a 10% surcharge for net 10 billing. All sales are subject to availability. All sales on accessories are final. Prices, terms and specifications are subject to change without notice. Out of stock items will be placed on backorder automatically unless CE is instructed differently. Most products that we sell have a manufacturer's warranty. Free copies of warranties on these products are available prior to purchase by writing to CE. International orders are invited with a \$20.00 surcharge for special handling in addition to shipping charges. All shipments are F.O.B. Ann Arbor, Michigan. No COD's please. Non-certified and foreign checks require bank clearance. Mail orders to: Communications Electronics, Box 1002, Ann Arbor, Michigan 48106 U.S.A. Add \$7.00 per scanner or phone product for U.P.S. ground shipping and handling, or \$14.00 for faster U.P.S. air shipping to some locations. If you have a Master Charge or Visa card, you may call anytime and place a credit card order. Order toll free in the U.S.A. Dial 800-521-4414. If you are outside the U.S. or in Michigan, dial 313-994-4444. Dealer inquiries invited. All order lines at Communications Electronics" are staffed 24 hours.

Allow 120-240 days for delivery after receipt of order due to the high demand for this product. List price \$599.95/CE price \$419.00 4-Band, 50 Channel

Alpha-Numeric

Nocrystal scanner
 AM Aircraft and Public Service bands.
Priority Channel
AC/DC Bands: 30-50, 118-136 AM, 144-174, 421-512 MHz. The new Bearcat 350 introduces an incredible breakthrough in synthesized scanning: Alpha-Numeric Display. Push a button—and the Vacuum Fluorescent Display switches from "numeric" to word descriptions of what's being monitored. 50 channels in 5 banks. Plus, Auto & Manual Search, Search Direction, Limit & Count. Direct Channel Access. Selective Scan Delay. Dual Scan Speeds. Automatic Lockout, Automatic Squelch, Non-Volatile Memory. Reserve your Bearcat 350 today!

Bearcat[®] 300

List price \$549.95/CE price \$349.00/\$25.00 rebate Your final cost is a low \$324.00 **4-Band, 50 Channel • Service Search • Nocrystal scanner • AM Aircraft and Public Service bands. • Priority Channel • AC/DC** Bands: 32-50, 118-136 AM, 144-174, 421-512 MHz. The Bearcat 300 is the most advanced automatic scanning radio that has ever been offered to the public. The Bearcat 300 uses a bright green fluorescent digital display, so it's ideal for mobile applications. The Bearcat 300 now has these added features: Service Search, Display Intensity Control, Hold Search and Resume Search keys, Separate Band keys to permit lock-in/lock-out of any band for more efficient service search.



NEW! Bearcat® 350

List price \$349.95/CE price \$229.00/\$25.00 rebate Your final cost a low \$204.00

18 Channels • 3 Bands • Crystalless • AC/DC Frequency range: 32-50, 144-174, 421-512 MHz.

The Bearcat 210XL scanning radio is the second generation scanner that replaces the popular Bearcat 210 and 211. It has almost twice the scanning capacity of the Bearcat 210 with 18 channels plus dual scanning speeds and a bright green fluorescent display. Automatic search finds new frequencies. Features scan delay, single antenna, patented track tuning and more!

NEW! Bearcat[®] 160

List price \$299.95/CE price \$189.00/\$20.00 rebate Your final cost is a low \$169.00 16 Channels • 3 Bands • AC only • Priority Dual Scan Speeds • Direct Channel Access Frequency range: 32-50, 144-174, 440-512 MHz. Would you believe...the Bearcat 160 is the least expensive Bearcat crystalless scanner.

This scanner presents a new dimension in scanning form and function. Look at the smooth keyboard. No buttons to punch. No knobs to turn. Instead, finger-tip pads provide control of all scanning operations, including On/Off, Volume and Squelch. Of course the Bearcat 160 incorporates other advanced Bearcat features such as Priority, Direct Channel Access, Dual Scan Speeds, Automatic Channel Lockout, Scan Delay and Auxiliary. All this performance in sleek, contemporary styling. And at a price so low, it astounds even us!

Bearcat[®] 5

List price \$134.95/CE price \$94.00/\$5.00 rebate Your final cost is a low \$89.00

8 Crystal Channels • 3 Bands • AC only Frequency range: 33-50, 146-174, 450-508 MHz. The Bearcat 5 is a value-packed crystal scanner built for the scanning professional — at a price the first-time buyer can afford. Individual lockout switches.

Bearcat[®] Four-Six ThinScan[™] List price \$189.95/CE price \$124.00/\$10.00 rebate

Your final cost is a low \$114.00

Frequency range: 33-47, 152-164, 450-508 MHz. The incredible, Bearcat Four-Six Thin Scan[™] is like having an information center in your pocket. This three band, 6 channel crystal controlled scanner has patented Track Tuning on UHF. Scan Delay and Channel Lockout. Measures 2[™]/₄ x 6[™]/₄ x 1." Includes rubber ducky antenna. Order crystals for each channel. Made in Japan.

TEST ANY SCANNER

Test any scanner purchased from Communications Electronics" for 31 days before you decide to keep it. If for any reason you are not completely satisfied, return it in original condition with all parts in 31 days, for a prompt refund (less shipping/handling charges and rebate credits). Scanner Distribution Center" and CE logos are trademarks of Communications Electronics."

† Bearcat is a federally registered trademark of Electra Company, a Division of Masco Corporation of Indiana. ‡ Regency is a federally registered trademark of Regency Electronics Inc.

Copyright *1981 Communications Electronics*



COMMUNICATIONS ELECTRONICS"

854 Phoenix D Box 1002 D Ann Arbor, Michigan 48106 U.S.A. Call TOLL-FREE(600) 521-4414 or outside U.S.A. (313) 994-4444

We're first "³⁷⁷ with the best."

National Semiconductor Clock Modules	MICROPROCESSOR COMPONENTS JO	YSTICKS
12VDC AUTOMOTIVE/ INSTRUMENT CLOCK APPLICATIONS:		
BBBB After-market auto/ RV clocks Aircraft-marine clks. 12VDC oper. instru.	DPE18 SI-Directional But Driver 1.4 DACINELCN IS-Bit D/A Conv. Micro. Comp. (5.2%) LN: DPE18 Clock Generator/Driver 1.% DACINELCN IS-Bit D/A Converter (5.3% Lin.) LN: DPE28 System Controller/But Driver 4.% DACINELCN IS-Bit D/A Converter (5.3% Lin.) LN: DPE28 System Controller/But Driver 4.% DACINELCN IS-Bit D/A Converter (5.3% Lin.) LN: DPE28 System Controller 5.% CD405UV S-Channel Multiplexer LiN INSEX0 1/O Expander for 4E Series 9.% AV-5-1021 30% EAUD U/ART 5.%	JVC-40
Portable/battery powered instrumnts. Features:Bright 0.3" green display. Internal crystal time- base. ± 0.5 sec./day accur. Auto. display brightness control logic. Display color filterable to blue, blue-green, green &	DP8251 Prog. Comm. I/D (USART) 7.% 1101 256x1 Statili L.6 DP8253 Prog. Interval Timer 14.6 1103 1024x1 Dynamic .% JS-5K 5K Linea DP8253 Prog. Peripheral I/O (PPI) 9.56 2101 (8101) 256x4 Static .% JS-100K 100K Linea DP8257 Prog. DMA Control 15.56 2100 1024x1 Static 1.76 JVC-40 40K (2) DP8258 Prog. Interrupt Control 34.56 2100 1024x1 Static 1.76 JVC-40 40K (2)	r Taper Pots
Vellow. Complete – just add switches and lens. MA1003 Module	OPERIN Pros. Reysiliard/Display Interface 31.85 2112 25645 Static MOS 4.86 AC and DO OPERIO Octal Bus Receiver 6.96 2114 200x4 Static 450ns 5.86 AC and DO OPERIO System Timing Element 6.96 2114 200x4 Static 450ns 5.86 AC and DO OPERIO System Timing Element 6.96 2114 210x44 Static 450ns 1.86 Constructional Receiver 1.96 2114_3 120x44 Static 200ns 5.00 Power 1.96	Wall Transformers
MA1025 .7" Dig. LED Alarm Clock/Thermometer 18.95 MA5036 .3" Low Cost Digital LED Clock/Timer 6.95 MA1002 .5" LED Display Dig. Clock & Xformer 9.95	DP838 9-Bit Bi-Directional Receiver 3.9 2117 16,38×1 Dynamic Stons (house marked) 4.95	games, power supplies or any other type of AC or DC application.
RAN SALE	MC6821 Peripheral Inter, Adapt (MC6820) 7.41 MM5280/2007 496x1 Dynamic 4.96 Acc 250 117V/6 MC6828 Priority Interrupt Controller 30.91	30Hz 12 VAC 250mA \$3.95 30Hz 12 VAC 500mA \$4.95 30Hz 12 VAC 1 amp \$5.95 30Hz 9 VAC 1.7 amp \$6.95 30Hz 9 VAC 200mA \$3.25 30Hz 9 VDC 500mA \$3.95
MM5290N-4 (MK4116/UPD416) \$4.95 each 16K DYNAMIC RAM (250NS) (8 EACH \$39.95) (100 EACH \$450.00/lot)	Z80A (780-1) CPU (MK3880N-4) (4MHz) 15,95 TMS2736 16K EPROM (5V, +5V, +12V) 19,95 CDP1807 CPU 19,95 2736 intel (2516) T1 16K EPROM (5ingle +5V) 17,95 2650 MPU 16,95 2732 intel (2512) T1 32K EPROM 49,95	INECTORS
MM5290J-2 (MK4116/UPD416) \$6.95 each 16K DYNAMIC RAM (150NS) (8 EACH \$49.95) (100 EACH \$550.00/lot) MM5298J-3A\$3.25 each		ubminiature Plug \$2.95
8K DYNAMIC RAM (LOW HALF OF MM5290J) 200NS (8 EACH \$23.95) (100 EACH \$250.00/lot) MM2114-3 \$5.95 each 4K STATIC RAM (300NS)	InvSation CPU w/Basic Micro Interpreter 21.6 ROM'S DB51226 Cow Plate CPU IS.6 25.15 25.15 Character Generator (Upper Case) 1.6 22/44SE P.C. INSER0 CPU-Is-Bit 25.95 25.11(201) Character Generator (Lower Case) 1.6 22/44SE P.C. TMSR00JC MPU-Is-Bit 49.85 2510 Character Generator 10.65 UG88/U BNG SHIFT REGISTERS MM5230N 2048-Bit Reat Only Memory 1.6 UG89/U BNG	er for DB25P/S
(8 EACH \$43.95) (100 EACH \$450.00/lot) MM2114L-3 \$6.25 each 4K STATIC RAM (LOW POWER 300NS) (8 EACH \$44.95) (100 EACH \$475.00/lot)	MM/503H Dual 50-Bit Dynamic MO MMOS READ ONLY MEMORIES SO239 UHI MM/503H Dual 100-Bit Static .50 MC M60710P 128x9x7 ASCH Shifted w/Greek 13.50 PL258 UHI MM/503H Dual 64-Bit Accumulator .50 MC M60710P 128x9x7 ASCH Shifted w/Greek 13.50 PL258 UHI MM/503H Dual 64-Bit Accumulator .50 MC M60750P 128x9x7 Asch Symbol & Pictures 13.50 PL258 UHI MM/503H 256-Bit Dynamic .3% MC M60750P 128x9x7 Alpha Control Char, Gen. 13.90 PL259 UHI MM/503H 109-Bit Dynamic .3% MICROPROCESSOR MANUALS UG260/U BNO	Adapter \$.49 Panel Recp. \$ 1.29 Adapter \$ 1.60 Plug \$ 1.60 Plug \$ 1.79
EPROM Erasing Lamp	MMSDBN Octal 89-Bit 5.8 M-COP3800 User Manual 7.80 000109470 BNC MMSDBN Octal 89-Bit 5.8 M-COP3800 User Manual 5.8 000109470 BNC SSMV(186A) 109-Bit Dynamic 3.8 M-SS0 User Manual 5.9 1.9 SSMV(186A) 109-Bit Dynamic 3.8 M-SS0 User Manual 5.9 1.9 1.9 1.9 1.9 1.9 1.9 1.9 1.9 1.6 1.6 1.6 1.6 1.9 1.9 1.9 1.6	RS-80 Nversion Kit
	ZS27V Dual 256-Bit Static 2.95 IN52651N Communication Chip 19.95 ZS28V Dual 250-Bit Static 4.00 MMS8167N Microprocessor Real Time Clock 8.95 Expand your 4K TR ZS29V Dual 260-Bit Static 4.00 MMS81HN Microprocessor Real Time Clock 8.95 Expand your 4K TR ZS29V Dual 240-Bit Static 4.00 MMS81HN Microprocessor Compatible Clock 11.95 Kit comes complete	S-80 System to 16K. with: IPD416/4116) 16K Dyn. Rams (*NS)
 Erases 2708, 2716, 1702A, 5203Q, 5204Q, etc. Erases up to 4 chips within 20 minutes. Maintains constant exposure distance of one inch. Special conductive foam liner eliminates static build-up. 	AF320-1C7x Universal Active Filter 2.55 5.85 AF120-1C7 Universal Active Filter 2.55 5.85 AF120-1C7 Universal Active Filter 18.55 AF120-1C7 Touch Tone Low Pass Filter 18.55 AF120-1C7 Filter 18.55	SNS \$49.95 SNS \$39.95
 Built-in safety lock to prevent UV exposure. Compact - only 7.5/8" x 2.7/8" x 2" Complete with holding tray for 4 chips. 	LM382 Constant Current Source L.8 AV-5-900 CMOS Clock Generator 4.35 LM382 Temperature Transducer L40 AV-5-900 CMOS Clock Generator 4.35 LF36Ps JFET Input Op Amp ² L10 HD09555 Keyboard Encoder (Mikeys) 12.95	10 ASCII



DIRECTORY

San Jose CA

Bay area's newest Amateur Radio store. New & Waveguide & coaxial microwave components used Amateur Radio sales & service. We feature & equipment. Laboratory grade test instru-Kenwood, ICOM, Azden, Yaesu, Ten-Tec, Santec & many more. Shaver Radio, Inc., 1378 So. Bascom Ave., San Jose CA 95128, 998-1103.

San Leandro CA

Specializing in Amateur Radio Test Guides. We publish the most accurate F.C.C. exam preparation material in the country according to letters on file from hams nationwide. General, Advanced, and Extra Class manuals available. Bash Educational Services, 519 Estudillo Avenue, P.O. Box 2115, San Leandro, CA 94577, 352-5420.

Denver CO

Experimenter's paradisel Electronic and mechanical components for computer people, audio people, hams, robot builders, experimenters. Open six days a week. Gateway Electronics Corp., 2839 W. 44th Ave., Denver CO 80211, 458-5444.

Columbus GA

KENWOOD-YAESU-DRAKE The world's most fantastic amateur showroom! You gotta see it to believe it! Radio

Phila. PA/Camden NJ

ments, power supplies. Buy, sell & trade all popular makes, HP, GR, FXR, ESI, Sorensen, Singer, etc. Lectronic Research Labs., 1423 Ferry Ave., Camden NJ 08104, 541-4200.

Syracuse-Rome-Utica NY

Featuring: Kenwood, Yaesu, ICOM, Drake, Ten-Tec, Swan, DenTron, Alpha, Robot, MFJ. Tempo, Astron, KLM, Hy Gain, Mosley, Larsen, Cusheraft, Hustler, Mini Products. You won't be disappointed with equipment/service. Radio World, Oneida County Airport-Terminal Building, Oriskany NY 13424, 337-0203.

Winston-Salem NC AMATEUR RADIO REPAIR

Professional service, reasonable rates, all brands, USA KDK repair center. Amateur Radio Repair Center, 1020 Brookstown Ave., Winston-Salem, NC 27101, 725-7500.

Columbus OH

All major brands featured in the biggest and best ham store for miles around. Come in and twist the knobs before you buy. Universal Amateur Radio, Inc., 1280 Aida Dr., Reynoldsburg (Columbus) OH 43068, 866-4267.

PROPAGATION

J. H. Nelson 4 Plymouth Dr. Whiting NJ 08759

EASTERN UNITED STATES TO:

GMT:	00	02	04	06	06	10	12	34	16	18	30	22
ALASKA	14A	14	7	7	7	7	7	7	14	14	14	21
ARGENTINA	21	140	14	14	7	7	14	21	21A	21A	21A	21
AUSTRALIA	21A	14A	::::4	7	78	76	78	14	14	34	21A	214
CANAL ZONE	21	14	24	7	4	ý.	74	144	21	21A	214	21.4
ENGLAND	14	7	. 7	7	7	74	14	21	21A	21	14	14
HAWAII	21.4	1.4	14	7	7	7	7	14	14	21	21A	21A
INDIA	14	74	78	78	28	78	14	14	14A	14A	14	14
JAPAN	.21	:7A	28.	- 78	-78	7	7	7	14	148	34	21
MEXICO	21	14	14	7	2	7	2	14	21	21A	21.A	21
PHILIPPINES	21	7	7	78	28	78	78	28	145	14	14	34A
PUERTO RICO	21	14	3	7	7	7	14	14	21	-21A	21A	21
SOUTH AFRICA	14	74	7	7	78	34	14A	21	21A	21.6	21A	21
U. S. S. R.	78	7	7	1	7	78	14	14	21	21	14	78
WEST COAST	21	14	14	7	7	7	7	14	21	21	21A	21A
CENTR	AL		UN	IIT	E)	ST	A	FE	S	тс):
ALASKA	14.4	34	14	1945	7	14	2	7	14	14	14	21
ARGENTINA	21	14	14	TA.	7	-41	14	21	21A	21A	21A	23
AUSTRALIA	21.A	21	14.6	14	78	78	78	14	14	14	21A	21A
CANAL ZONE	21	14	14	3)	2		74	14.4	21	21A	21A	21A
ENGLAND	14	7	7	9	2	7	7A	14	14.4	21A	14	14
HAWAII	21A	21	1.4	7	9	7	7	14	14	21	21A	21A
INDIA	14	14	7A	78	78	78	7B	78	14	14	14	14
JAPAN	21	34	1.4	78	78	.7.	7	7.	1.4	14	14	21
MEXICO	23	:14	7	7	7	7	7	14	14	21	21.A	21A
PHILIPPINES	21	34	3.4	75	79.	28	72	78.	148	14	14	14.4
PUERTO RICO	21	14A	14	.7	4	7	14	14	21	21A	21A	21
SOUTH AFRICA	14	14	78	7	28	28	14	14.4	21	21A	21A.	21
And the providence of the second seco			and the second se			100 C	and the state of t	10000	1.51	10000000	100 C	100 C
U. S. S. R.	78	7	7	17	7	78	78	14	14	21	14	78

Wholesale, 2012 Auburn Avenue, Columbus GA 31906, 561-7000.

Preston ID

Boss WB7BYZ, has the Largest Stock of Amateur Gear in the Intermountain West and the Best Prices. Call me for all your ham needs. Ross Distributing, 78 So. State, Preston ID 83263, 852-0830.

Terre Haute IN

Your ham headquarters located in the heart of the midwest. Hoosier Electronics, Inc., 43B Meadows Shopping Center, P.O. Box 2001, Terre Haute IN 47802, 238-1456.

Littleton MA

The ham store of N.E. you can rely on. Kenwood, ICOM, Wilson, Yaesu, DenTron, KLM amps, B&W switches & wattmeters, Whistler radar detectors, Bearcat, Regency, antennas by Larsen, Wilson, Hustler, GAM. TEL-COM Inc. Communications & Electronics, 675 Great Rd., Rt. 119, Littleton MA 01460, 486-3040,

St. Louis MO

Experimenter's paradisel Electronic and mechanical components for computer people, audio people, hams, robot builders, experimenters. Open six days a week. Gateway Elec-tronics Corp., 8123-25 Page Blvd., St. Louis MO 63130, 427-6116.

Houston TX

Experimenter's paradise! Electronic and mechanical components for computer people, audio people, hams, robot builders, experimenters. Open six days a week. Gateway Electronics Inc., 8932 Clarkcrest, Houston TX 77063, 978-6575,

San Antonio TX

Complete 2 way service shop. Call Dee, W5FSP. Selling Antenna Specialists, Avanti, Azden, Bird, Hy-gain, Standard, Vibroplex, Midland, Henry, CushCraft, Dielectric, Hustler, ICOM, MFJ, Nye, Shure, Cubic, Tempo, Ten-Tec and others. Appliance & Equipment Co., Inc., 2317 Vance Jackson Road, San Antonio TX 78213, 734-7793.

DEALERS

Your company name and message can contain up to 25 words for as little as \$150 yearly (prepaid), or \$15 per month (prepaid quarterly). No mention of mail-order business or area code permitted. Directory text and payment must reach us 60 days in advance of publication. For example, advertising for the June issue must be in our hands by April 1st. Mail to 73 Magazine, Peterborough NH 03458. ATTN: Nancy Ciampa.

	And a deal	-	-			1		-	1.2	•		
ALASKA	14A	34	14	Ŧ	7	7	7	7	14	14	14	23
ARGENTINA	21A	21	14	14	7	7	74	21	21	21A	21A	214
AUSTRALIA	21A	21A	21	14	14.	14	14	14	14	14	21A	214
CANAL ZONE	21	14A	14	2	7.	7	76	14	14	21	21A	214
ENGLAND	14	78	2	7	7	1	Ť.	14	14	21A	3.4	14
HAWAII	21A	21A	144	14	14	7	7	14	144	21	21A.	21A
INDIA	14	14	14	78	70.	78	78	70	14	14	14	14
JAPAN	21A	-21	14	.3.4	78	.7	7	7	3.4	3.4	1.4	21
MEXICO	21A	14	14	7	7	1	7	14	14	21	21A	214
PHILIPPINES	21.A	21	144	34	79	78	78	78	140	34	14	21
PUERTO RICO	21	14	TA	7	7	7	7	14	21	21A	21A	71A
SOUTH AFRICA	14	14	7	7	70	78	78	14	14	21	21A	21
U. S. S. R.	28	78	7		7	3	78	76	34	14	14	70
EAST COAST	21	14	14	7	7	2	7	14	.21	21	21A	21A

- = Next higher frequency may also be useful
- Difficult circuit this period =
- = Fair

NEST

= Poor

= Chance of solar flares

april

G = Good

sun	mon	tue	wed	thu	trl	sat	
	and south		1	2	3	4	
			G	F	G	G	
5	6	7	8	9	10	11	
G	G	F	G	G	F/SF	F	
12	13	14	15	16	17	18	
F	F	G	G	F	G	G	
19	20	21	22	23	24	25	
P/SF	F	G	G	G	G	G	
26	27	28	29	30		SALUE -	
G	F	F/SF	F	F		100	